ALLERGIC RHINITIS IN CHILDREN

Allergic rhinitis is the most common chronic disorder affecting children.

AHMED ISMAIL MANJRA, MB ChB, FCPaeds (SA), Diploma in Allergology (SA), FAAAAI, MClinPharm (UKZN)

Paediatrician in private practice, Durban

Ahmed Ismail Manjra is the current chairman of the Allergy Society of South Africa. His special interests are asthma, allergic rhinitis, food allergy, atopic eczema, urticaria and drug allergy.

Correspondence to: Ahmed Manjra (manjra@mweb.co.za)

There are good data suggesting that the prevalence of allergic rhinitis is increasing in South African children. The prevalence has increased from 30.4% to 38.5% between 1995 and 2002. No single reason explains this increase, and there may be a multitude of reasons.

Allergic rhinitis is often trivialised because it is not associated with any significant mortality or morbidity. This may be true in the context of South Africa, where we face major challenges such as AIDS, TB and malnutrition. However, allergic rhinitis significantly affects the quality of life of patients. It affects children in the form of learning problems and is also associated with co-morbidities such as sinusitis, otitis media, worsening of asthma and allergic conjunctivitis.

Definition

The old classification of allergic rhinitis which divided it into two types, i.e. seasonal and perennial allergic rhinitis, has now been replaced by a new classification adopted by the World Health Organization (Fig. 1). It is based on the frequency and severity of symptoms.

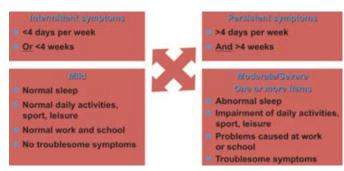


Fig. 1. Revised classification of rhinitis by the World Health Organization.²

Symptoms and signs of allergic rhinitis

Children with allergic rhinitis present with sneezing, rhinorrhoea, nasal obstruction and an itchy nose. Most patients with allergic rhinitis will also have ocular symptoms with red and itchy eyes often associated with a yellow discharge. Many of these patients will have allergic facies which may include allergic shiners, facial pallor, a nasal crease and the allergic salute (Fig. 2). Younger children may also present with snoring and disturbed sleep patterns. In untreated children allergic rhinitis may cause 'long face syndrome' with associated orthodontic problems caused by prolonged mouth breathing. Examination of the nose reveals marked oedema of the inferior turbinates, and a clear watery nasal discharge, which sometimes turns yellow (Fig. 3).

Allergic rhinitis is also associated with co-morbidities such as sinusitis, otitis media, worsening of asthma and allergic conjunctivitis.

A significant number of children with allergic rhinitis experience comorbid conditions such as otitis media, infective sinusitis, uncontrolled asthma, allergic conjunctivitis, learning problems at school and sleep

disturbances. These co-morbid conditions must be actively looked for since they are often under-diagnosed and untreated. A detailed environmental history must also be taken.




Fig. 2. Typical allergic salute.



Fig. 3. Marked oedoma and swelling of the inferior turbinates.

Investigations

The diagnosis of allergic rhinitis is based on a good history, clinical examination and appropriate investigations. It is absolutely essential that allergy testing is done in patients with suspected allergic rhinitis since conditions such as adenoidal hypertrophy, foreign body in the nose, chronic infective sinusitis and nasal polyps may mimic the signs and symptoms of allergic rhinitis.

The skin-prick test is the allergy test of choice in patients with suspected inhalant allergy (Fig. 4). It is safe, inexpensive, sensitive and very specific. The test may have to be differed in patients who are on oral antihistamines. It cannot be done in patients with extensive atopic eczema or dermatographism. In these patients a RAST test can be done. The RAST test is an *in vitro* test that is sensitive, specific but expensive.

Allergic rhinitis



Fig. 4. Skin-prick test.

Requesting large panels of inhalant allergens for RAST testing is inappropriate. The request for individual allergens on RAST testing must be based on the patient's indoor and outdoor environment as well the prevalent allergens in the patient's geographical area. This is why it is important to take a detailed environmental history.

Other tests that may be used to confirm allergy are Hansel's staining of nasal secretions, demonstration of eosinophilia on a full blood count or a Phadiatope test, which is a screening test for fourteen inhalant allergens. These tests are very nonspecific and not helpful in precisely diagnosing a specific allergy.

Management of allergic rhinitis

The management of allergic rhinitis involves a combination of environmental therapy, pharmacotherapy and immunotherapy.

Allergen avoidance

Aero-allergens in the different geographical areas of South Africa are listed in Table I.

Most patients with allergic rhinitis will also have ocular symptoms with red and itchy eyes often associated with a yellow discharge.

Environmental control should be based on the results of the allergy test. This must not be arbitrarily done. There is good evidence that avoidance of allergens resolves symptoms of allergic rhinitis. The problem is that allergen avoidance is very difficult to implement. There have been a number of trials of house dust mite avoidance measures and their effect on allergic rhinitis.3 The results have been disappointing. The problem is that avoidance measures do not completely eliminate allergen exposure. However, when a single avoidable allergen is removed from the patient's environment, e.g. cat allergen, a significant reduction in

Table I. Aero-allergens in different geographical areas of South Africa

All regions of South Africa House dust mites, Bermuda grass, perennial rye grass, mould

allergens

Western Cape Add: oak and plane tree pollen, Blomia tropicalis, Eficaciuim

fungal spores

Gauteng Add: tree pollen (cypress)

Farming areas Add: Zea mays, horse, Blomia tropicalis

symptoms may be experienced. In practice this may prove to be very difficult.

Pharmacotherapy

There are different classes of medications used to treat allergic rhinitis. These are:

• intranasal steroids (INS)

- · oral antihistamines
- intranasal antihistamines
- · intranasal decongestants
- intranasal chromones
- anticholinergics
- · leukotriene receptor antagonists.



Seretide[®] the No.1 prescribed combination in asthma control¹

SISERETIDE® 50/100 ACCUHALER® – 33/21.5.4/0413, SERETIDE® 50/250 ACCUHALER® – 33/21.5.4/0414, SERETIDE® 50/500 ACCUHALER® – 33/21.5.4/0415. Composition: ACCUHALER® – Each blister control (Co. Reg. No. 1948/03013567), Private Bag X173, Bryanston, 2021. Tel +27.11745 6000. Fax +27.11745 700. SE/0810/859, SIIFOXAIR 50/100 ACCUHALER® – 42/21.5.4/0581, FOXAIR 50/250 ACCUHALER propionate (100µg, 250µg or 500µg). Contains lactose as excipient. Applicant: Group Laboratories South Africa (Pty) Limited, T/A GlaxoSmithKline South Africa (Pty) Limited, T/A GlaxoSm

Reference: 1. IMS Data, June 2010. Marketed by Aspen Pharmacare. Building 12, Healthcare Park, Woodlands Drive, Woodmead, 2191. www.aspenpharma.com Medical Information Hotline: 0800 118 (



Table II. Effect of medications on symptoms of allergic rhinitis					
Symptoms	Sneezing	Rhinorrhoea	Nasal obstuction	Itching	Ocular symptoms
Intranasal steroids	+++	+++	+++	+++	++
Oral antihistamines	+++	+++		+++	+
Intranasal antihistamines	+	+		+	
Intranasal decongestants		_	+++		
Anticholinergics		+++			
Leukotriene receptor antagonists	+	+	++	?	++

The effects of these medications are listed in Table II.

Intranasal steroids

This is the most effective form of treatment available to treat allergic rhinitis.⁴ They have potentanti-inflammatoryeffectsandtherefore

have a significant effect on nasal obstruction, sneezing, rhinorrhoea, itching and ocular symptoms. There are many different types of intranasal steroids available in South

Africa. These are beclomethasone dipropionate (Beclate), budesonide (Rhino-cort, Budeflam), triamcinolone (Nasacor), fluticasone dipropionate (Flixonase, Flo-mist), mometasone (Nasonex) and fluticasone furoate (Avamys). They all have very similar effects on nasal symptoms, but mometasone and fluticasone furoate have significant effects on ocular symptoms as well. Beclomethasone dipropionate should be avoided in children because of its potential to cause growth stunting. This sideeffect has not been seen with the other INS. Generally INS have a very favourable safety profile, only occasionally causing epistaxis. They work very fast and provide symptom relief within a few hours. The dosages of INS are listed in Table III.

A significant number of children with allergic rhinitis experience co-morbid conditions such as otitis media, infective sinusitis, uncontrolled asthma, allergic conjunctivitis, learning problems at school and sleep disturbances.

Oral antihistamines

Antihistamines are generally classed as sedating or non-sedating. The classic or first-generation antihistamines also have anticholinergic and antiserotonin effects. They also cross the bloodbrain barrier. These characteristics are responsible for their considerable side-effects.

First-generation antihistamines are primarily overthe-counter preparations and are included in many combination products for cough, colds and allergies. They are often found in





Table III. Dosages of intranasal steroids

Beclomethasone (Beconase, Beclate)

<6 years: Not established

6 - 11 years: 1 - 2 sprays/nostril bid

≥12 years: administer as in adults

Budesonide (Rhinocort, Budeflam)

4 - 11 years: 1 spray/nostril once daily; may increase to 2 sprays/nostril once daily if needed \ge 12 years: administer as in adults

Fluticasone propionate (Flixonase, Flomist)

<4 years: not established

≥4 years: 1 spray/nostril once daily; may increase to 2 sprays/nostril if needed

Fluticasone furoate (Avamys)

<2 years: not established

2 - 11 years: 55 μg intranasally qd (i.e. 1 spray each nostril daily)

 \geq 12 years: administer as in adults

Mometasone (Nasonex, Nexomist)

<2 years: not established

2 - 11 years: 1 spray (50 $\mu g/spray)$ each nostril once daily

≥12 years: administer as in adults

Triamcinolone (Nasacort AQ)

<4 years: not established

6 - 11 years: Nasacort AQ: 1 - 2 sprays/nostril/day; titrate to lowest effect dose

≥12 years: administer as in adults

Table IV. Antihistamines and dosages

Cetirizine (Zyrtec)

Available as a syrup (5 mg/5 ml) and 10 mg tablets

6 - 12 months: 2.5 mg po od; not to exceed 2.5 mg/d

12 - 24 months: 2.5 mg po qod; may increase to 2.5 mg po bid, if needed

2 - 5 years: 2.5 - 5 mg po od or divided bid; not to exceed 5 mg/d

≥6 years: 5 - 10 mg po od or divided bid

Levocetirizine (Xyzal)

An active enantiomer of cetirizine

Available as a 5 mg breakable (scored) tablet

<6 years: not established

6 - 11 years: 2.5 mg (half tab) po od in evening

≥12 years: administer as in adults

Loratadine (Clarityne)

Available as syrup (5 mg/5 ml) and tablets (10 mg)

<2 years: not established

2 - 5 years: 5 mg po qd

≥6 years: administer as in adults

Desloratadine (Deselex)

Major metabolite of loratadine which, after ingestion, is extensively metabolised to active metabolite 3-hydroxydesloratadine. Relieves nasal congestion as well.

Available as syrup (0.5 mg/ml), or tablet 5 mg

6 - 11 months: 1 mg (2 ml syrup) po od

1 - 5 years: 1.25 mg (2.5 ml syrup) po od

6 - 11 years: 2.5 mg po od

≥12 years: administer as in adults

Fexofenadine (Telfast)

Available in 120 mg and 180 mg tablets

<6 years: not established

6 - 11 years: 30 mg po od

≥12 years: administer as in adults

combination with oral decongestants. These include brompheniramine (Dimetapp), chlorpheniramine (Allergex), and diphenhydramine (Benalyn). The first-generation antihistamines should not be used in children because of their sedating effects and other side-effects.

Second-generation antihistamines are loratadine (Clarityne), desloratadine (Dese-

lex), fexofenadine (Telfast), levocetiri-zine dihydrochloride (Xyzal) and certirizine (Zyrtec). These are safe to use in children (5 - 6 years). They selectively inhibit peripheral histamine $\rm H_1$ receptors and therefore do not cause sedation.

Antihistamines are very effective treatments for allergic rhinitis and have very good effects on rhinorrhoea, sneezing and itching. Some of the newer generation (Desloratadine) antihistamines may also reduce nasal obstruction. Table IV lists the antihistamines and their dosages.

Intranasal antihistamines

There is only one intranasal antihistamine available in South Africa (Azalestine). These are not as effective as intranasal steroids and have very weak anti-inflammatory effects and are therefore not very effective in treating the symptoms of allergic rhinitis.

The skin-prick test is the allergy test of choice in patients with suspected inhalant allergy.

Intranasal decongestants

These are oxymetazoline hydrochloride (Drixine, Iliadin). They are available as drops or nasal sprays. They are very potent agents that work by causing potent vasoconstriction of the vessels of the turbinates. They are extremely effective against nasal obstruction; however their effects are short lasting, causing a rebound phenomenon. There may be a tendency to abuse them. Prolonged use can cause rhinitis medicamentosa. They should therefore be used for very short periods only (maximum period 5 days at a time).

Intranasal cromomes (rhinocrome)

These are very weak anti-inflammatory drugs and are not currently available in South Africa.

They need to be used frequently and are not very effective in resolving most of the troublesome symptoms of allergic rhinitis.

It is absolutely essential that allergy testing is done in patients with suspected allergic rhinitis since conditions such as adenoidal hypertrophy, foreign body in the nose, chronic infective sinusitis and nasal polyps may mimic the signs and symptoms of allergic rhinitis.

Intranasal anticholinergics (ipratopium bromide)

These are not available in South Africa in nasal formulation. However, the MDI can be attached to a nasal adapter and used as a nasal spray. This may cause slight burning when used intranasally. They are very effective and relieve nasal secretions but are very short acting. They work primarily in some types of vasomotor rhinitis.

This class of drugs has anti-inflammatory effects on the lung as well as the nose and can be very effective in treating the upper and lower airways simultaneously. However, there have been many studies examining the effects of leukotriene receptor antagonists on allergic rhinitis in children. These studies showed that although montelukast was better than placebo in controlling the symptoms of allergic rhinitis, antihistamines were significantly more effective than montelukast.7

Avoidance measures do not completely eliminate allergen exposure.

Immunotherapy

Allergen immunotherapy is an effective adjunct for the treatment of allergic rhinitis.8 It has an immunomodulatory effect and therefore offers the possibility of a significant alteration of the natural history of allergic rhinitis. There are two types of allergen

immunotherapy available, i.e. subcutaneous (SCIT) or sublingual (SLIT). Both these types of immunotherapy have been found to be effective in patients who are monosensitive to house dust mites or grass pollens.

Summary

Allergic rhinitis is a growing problem in South African children. It is under-diagnosed and under-treated. It causes significant impairment of the quality of life of patients. There are many very effective treatments available which can completely control the symptoms of allergic rhinitis. Patients must be well educated about the disease and the correct use of the medication to ensure compliance.

References available at www.cmej.org.za

IN A NUTSHELL

- · Allergic rhinitis is often trivialised because it is not associated with any significant mortality or
- · Allergic rhinitis is also associated with co-morbidities such as sinusitis, otitis media, worsening of asthma and allergic conjunctivitis.
- The diagnosis of allergic rhinitis is based on a good history, clinical examination and appropriate
- The management of allergic rhinitis involves a combination of environmental therapy, pharmacotherapy and immunotherapy.
- The first-generation antihistamines should not be used in children because of their sedating effects and other side-effects.
- There are many very effective treatments available that can completely control the symptoms of allergic rhinitis.

The ESSENTIAL REFERENCE for every healthcare professional!

The carefully and thoroughly updated 9th edition of the South African Medicines Formulary (SAMF) can now be ordered. It is your essential reference to rational, safe and cost-efficient use of medicines. That is why you should not prescribe without it.

The newly published SAMF provides easy access to the latest, most scientifically accurate information - including full drug profiles, clinical notes and special prescriber's points. The convenient pocket-size design enables you to fit it comfortably into your bag or hospital coat pocket - always at hand for ready reference.

WHY YOU SHOULDN'T BE WITHOUT THE SAMF 9TH EDITION

The new 9th edition of SAMF provides expanded information on key issues facing South African healthcare professionals today, including antiretrovirals, TB treatment guidelines, management guidelines for asthma and chronic heart failure, other common chronic conditions and prescribing in sport.

- It presents practical, new approaches to the management of venomous bites and stings.
- It outlines extensively the acute adverse reactions to drugs of abuse, and their management.
- It features new as well as existing drugs, indexed by both trade and generic names.
- It offers fresh insights into informed prescribing and carries cautionary guidelines on drug interactions and a range of special risk patients and conditions.


And, as always, you can rely on...

- the professional compilation and editing by a team from the Division of Clinical Pharmacology, UCT
- an independent and unbiased guide on prescribing in South Africa today
- the indication of agents included in the SA and WHO essential drug lists
- support of the SA national drug policy
- guidance for prescribing during pregnancy and lactation, and in patients with porphyria, liver disease and renal impairment (including tables with drug dosage adjustments); and
- indexed and page tabs for quick and easy access to each section.



<u> 3 easy order options:</u>

- 1. PHONE EDWARD OR BYRON 021 6817000
- 2. FAX the completed SAMF order form to 0866006218
- 3. EMAIL: edwardm@hmpg.co.za OR byronm@hmpg.co.za



South African

Medicines

Formulary

