

DOI: <u>http://dx.doi.org/10.4314/star.v4i1.19</u> ISSN: 2226-7522(Print) and 2305-3372 (Online) Science, Technology and Arts Research Journal Sci. Technol. Arts Res. J., Jan-March 2015, 4(1): 115-119 Journal Homepage: <u>http://www.starjournal.org/</u>

**Original Research** 

# Mathematical Modelling of Thermal Degradation Kinetics of Ascorbic Acid in *Brassica Carinata*

# Gebrehana Ashine<sup>1\*</sup> and Tadele Andargie<sup>2</sup>

<sup>1</sup>Bahir Dar University, Bahir Dar Institute of Technology, School of Chemical and Food Engineering, P.O. Box 26, Bahir Dar, Ethiopia

<sup>2</sup>Bahir Dar University, Bahir Dar Institute of Technology, School of Chemical and Food Engineering, P.O. Box 26, Bahir Dar, Ethiopia

Abstract	Article Information
Ethiopian green collard (Brassica Carinata) locally named yeabesha gomen is one of the	Article History:
important vegetable for ascorbic acid source in our society. However, adequate study has not been conducted to exploit the potential of this indigenous vegetable. The kinetics of	Received : 06-01-2015
ascorbic acid thermal degradation in yeabesha gomen as well as in pure ascorbic acid	Revised : 23-03-2015
solution over a temperature range of 60–120°C (isothermal temperature process) for up to	Accepted : 25-03-2015
60minutes has been studied. The thermal degradation of ascorbic acid in yeabesha gomen	Keywords:
fitted first-order reaction kinetic model where the rate constant increased from 0.0146 to 0.051min <sup>-1</sup> with an increase in the temperature from 60 to120°C respectively. The	Ascorbic acid
temperature dependence of degradation was adequately modeled by the Arrhenius	Yeabesha gomen
equation with R <sup>2</sup> =0.977 and RMSE=0.0733. Activation energy for ascorbic degradation kinetics of yeabesha gomen was found to be 21.85kJmol <sup>-1</sup> . This lower activation energy	Activation energy
value indicates that ascorbic acid in yeabesha gomen is quite susceptible to thermal	Thermal degradation Kinetics
processes. The outputs this work would be helpful to design and control practical thermal processing situations that minimize the loss of ascorbic acid in Ethiopian green collard as	*Corresponding Author:
well as other leafy green vegetables contained ascorbic acid in Europian green collard as	Gebrehana Ashine
	E-mail:
Copyright@2015 STAR Journal, Wollega University. All Rights Reserved.	gebrehana2000@gmail.con

# INTRODUCTION

Fruits and vegetables undergo various handling, storage and processing steps before they are consumed (Nisha *et al.*, 2005). Mathematical analysis of nutrient changes can give the basis for predicting the effects of varying process variables on end product quality, and therefore the basis for both process design and control. Vitamin C, also known as ascorbic acid, is a water-soluble vitamin found in fruits and vegetables. It is a good indicator of the impact of thermal processing and storage on product quality since it is thermo-labile and sensitive to oxidation (Benzie, 1999; Davey *et al.*, 2000).

Cooking leafy green vegetables at high temperature destroys ascorbic acid since it easily leaches into the cooking water being a water-soluble vitamin. The extent of the loss of ascorbic acid depends upon variations in cooking methods and periods (Khwairakpam B. and Balwinder S., 2014). Kinetic models of thermal destruction are often considered to be essential to design new processes to assure a safe food product and give maximum retention of quality (Avila and Silva, 1999). For the design of an optimized process that can lead to a maximized preservation of phytochemicals, kinetic modeling is necessary to derive basic kinetic information for a system in order to describe the reaction rate as a

function of experimental variables and hence, to predict changes in a particular food during processing (Van Boekel, 2008; Yu *et al.*, 2011).

In general, many scholars conducted researches on quality degradation reactions of foods and concluded as they are modeled by the conventional zero, first, or second order kinetics (Tauokis *et al.*, 1997; Giannakorou and Tauokis, 2003; Rekha Nisha *et al.*, 2004; Zanoni *et al.*, 2005; Nisha *et al.*, 2005; Rodrigo *et al.*, 2007; Sothornvit and Kiatchanapaibul, 2009). However, published literatures were not found on the thermal degradation kinetics of ascorbic acid in Ethiopian green collard (yeabesha gomen). Thus, the goal of this research work was to mathematically model the thermal degradation kinetic of ascorbic acid in Ethiopian green collard over temperature range of 60–120°C helping for further cooking process design and control for maximum ascorbic acid retention.

#### MATERIALS AND METHODS

#### **Chemicals and Reagents**

Meta Phosphoric Acid (MPA), L-Ascorbic Acid, Glacial acetic acid, 2, 6-dichlorophenol-indophenol, Sodium acetate and Xylene, were purchased from Micron Plc, Addis Ababa, Ethiopia. All the chemicals used were of analytical reagent grade.

#### Sample Collection and Transportation

Well known and abundantly consumed green collard (*Brassica Carinata*) was collected from Bahir Dar city local market consulting Adet Agricultural research institute. All samples of raw material were packed in polyethylene bags, placed in Ice-box and transported to BDU, Institute of Technology, School of chemical and Food engineering Laboratories for experimental work.

#### Heat treatments

After proper cleaning of raw material through washing with cold water, experiment was conducted by 6\*5\*3 Full Factorial Design at different temperature levels (60, 70, 80, 90, 100 and 120°C) for 0–60 minutes (0, 15, 30, 45 and 60 min) set according to Nisha *et al* (2005) with little modification. A water-bath was used as a heating device. (For 120°C an autoclave was used). The degradation kinetics of pure ascorbic acid solution was studied taking the same ascorbic acid concentration as that of the initial concentration of the model system (Ethiopian green collard).

Samples (about 10 g) was transferred into a 100ml beaker containing 40 ml of distilled water and pre-heated to the particular temperature at which the studies done. Samples, along with water, was withdrawn periodically and immediately analyzed for ascorbic acid.

#### **Determination of Ascorbic Acid**

Ascorbic acid was determined following the method stated by Nisha et al. (2005). Clearly, Standard indophenol's solution was prepared by dissolving 0.08g 2, 6-dichlorophenol-indophenol in water and diluted to 100ml and filtered. The heat-treated Ethiopian green collard sample, along with the water, was ground to a paste with minimum amount of 3% metaphosphoric acid in a mortar and pestle. Then, it was transferred into a 100ml volumetric flask with the help of a funnel rinsing mortar and pestle several times with small amounts of 3% metaphosphoric acid and added back to the volumetric flask. The volume was made up to 100 ml using 3% metaphosphoric acid, mixed thoroughly, and then filtered through filter paper. The filtrate (2 ml) was placed in a 50ml stoppered conical flask followed by 2 ml of acetate buffer (pH 4.0, prepared by mixing 1 litre of 50% CH<sub>3</sub>COONa 3H<sub>2</sub>O with 1 litre of glacial acetic acid), 3 ml of 2, 6-dichlorophenol-indophenol solution and 15 ml of xylene. It was shaken vigorously for 10 seconds and the solvent was allowed to separate. The lower water layer was pipetted out and the color of the xylene layer was measured at 520nm using a spectrophotometer. All the experiments were done in triplicate.

# Determination of Kinetic Parameters for Ascorbic Acid Degradation

The general reaction rate equation for ascorbic acid degradation kinetic is expressed by (Libuza and Riboh, 1982)

$$\frac{-d[C]}{dt} = k_T[C]^{\prime}$$

Where, [C] is ascorbic acid concentration (mgg-1),  $k_T$  is the reaction rate constant (min<sup>-1</sup>), n is order of the reaction and t is the time (min).

The dependence of  $k_T$  on temperature was described by the Arrhenius model:

Sci. Technol. Arts Res. J., Jan-March 2015, 4(1): 115-119

$$k_T = k_0 exp\left(\frac{-E_a}{RT}\right)$$

Where,  $k_0$  is the frequency factor (min<sup>-1</sup>),  $E_a$  is the activation energy (kJ/mol), R is the ideal gas constant (8.314 J/mol. K), T is the actual temperature (K), and t is the time (min).

Kinetic parameters for ascorbic acid degradation were estimated by a common two-step linear regression method (Esteve *et al.* 1998, 1999). In the first regression, the logarithm of the values of ascorbic acid content was plotted against heat treatment time to obtain  $k_T$  values at each temperature. In the second step, the natural logarithm of the reaction rate constant was regressed against (1/T). The slope of this curve, the Arrhenius plot, is equal to  $R_a$  and allowed calculation of activation energy.

#### Statistical Data Analysis

All experiments were done in triplicate. Data were expressed as means  $\pm$  standard error (SE) of triplicate experiments. All the statistical analysis and data were fitted to models using JMPIN 5.0.1 statistical software Microsoft Office Excel 2007. The coefficient of determination (R<sup>2</sup>) and root mean square error (RMSE) were used as criteria for adequacy of model fit.

#### RESULTS

The initial concentration of ascorbic acid in yeabesha gomen was found to be  $38.14\pm0.19$ mg/100g. The results show the change of ascorbic acid concentration of yeabesha gomen and pure solution of ascorbic acid standard through the duration of 0-60minutes at different temperature values (Figure 1 to 6). It can be seen on the graph that the thermal degradation trend of yeabesha gomen is more or less similar to pure ascorbic acid solutions up to a temperature of  $90^{\circ}$ C. Beyond  $90^{\circ}$ C, ascorbic acid was more stable in yeabesha gomen, indicating the protective effect of other constituents of it. It is also clear from the data that the longer exposure to high temperatures highly destruct ascorbic acid in pure ascorbic acid solutions.

The rate constants were determined from the slopes of the regression lines  $ln(C/C_0)$  with treatment time are presented fitting to first -order equations. The rate constants for ascorbic acid degradation in yeabesha gomen were increased from 0.0146 min<sup>-1</sup> at 60°C to 0.051 min<sup>-1</sup> at 120°C. A similar trend was observed for pure ascorbic acid solution (Table 1).

Activation energies ( $E_a$ ) values were calculated as a product of gas constant (R) and the slope of the graph obtained by plotting lnk versus 1/T after linearizing Arrhenius equation. The computed values of activation energy ( $E_a$ ) and frequency factor ( $k_o$ ) from non-isothermal data of yeabesha gomen and ascorbic acid standard are reported in Table 2 fitting to first and-order kinetics models.

In addition to  $E_{a}$ , decimal reduction time (D) and Halflife time ( $t_{1/2}$ ) values for ascorbic acid in yeabesha gomen and in pure ascorbic acid solution were presented in Table 3. Half-life time is the time required for ascorbic acid to degrade 50% of its original value, was calculated from the rate constant as 0.693/k. Decimal reduction time; the time required to reduce the ascorbic acid concentration by 90% was also calculated from rate constant as k/2.303.



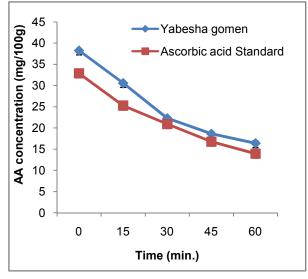


Figure 1: Degradation rate of ascorbic acid concentration at  $60^{\circ}C$ 

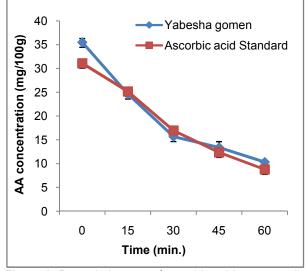


Figure 3: Degradation rate of ascorbic acid concentration at 80°C

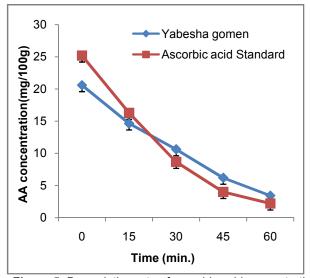


Figure 5: Degradation rate of ascorbic acid concentration at 100°C

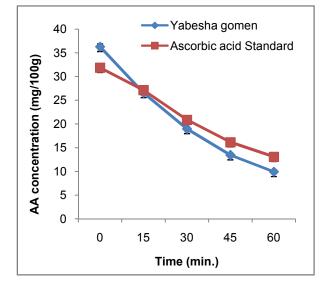


Figure 2: Degradation rate of ascorbic acid concentration at  $70^{\circ}C$ 

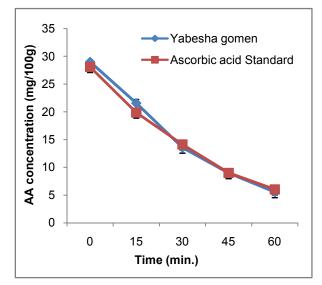


Figure 4: Degradation rate of ascorbic acid concentration at  $90^{\circ}C$ 

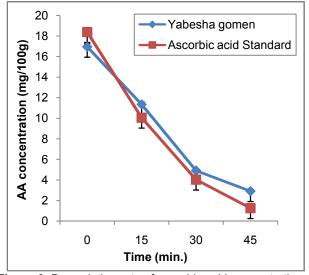


Figure 6: Degradation rate of ascorbic acid concentration at 120°C

# Gebrehana Ashine and Tadele Andargie

Table 1: Goodness of fitting first kinetics models to determine rate constants of ascorbic acid in yeabesha gomen

Treated Sample		Temperature (°C)					
		60	70	80	90	100	120
	k	0.0146	0.0181	0.0212	0.0287	0.0294	0.051
Ethiopian green collard	$R^2$	0.993	0.996	0.973	0.995	0.991	0.997
	RMSE	0.0311	0.03	0.0814	0.0504	0.0725	0.0638
	k	0.0142	0.0167	0.0243	0.02585	0.03465	0.0673
Pure ascorbic acid solution	$R^2$	0.995	0.998	0.998	0.994	0.971	0.984
	RMSE	0.0258	0.0155	0.0263	0.0511	0.1918	0.2212
RMSE- root mean square error, $R^2$ – correlation coefficient, k-rate constant							

 Table 2: Fitting Arrhenius equation to first kinetics models of ascorbic acid degradation in yeabesha gomen and pure ascorbic acid solution

Sample and pure Ascorbic Acid solution	k₀ (min⁻¹)	E <sub>a</sub> (kJ mol <sup>-1</sup> )	R <sup>2</sup>	RMSE
Yeabesha gomen	37.75	21.85	0.977	0.0733
Ascorbic acid standard	533.4	29.54	0.990	0.0805
ko - frequency factor, Ea - activation energy, RMSE- root	ot mean squar	e error, R <sup>2</sup> – corr	elation co	pefficient

 Table 3: Half-life (t<sub>1/2</sub>) and decimal reduction (D) values of ascorbic acid in yeabesha gomen and in pure ascorbic acid solution at different temperature values

Temp.	Yeabesha	a gomen	Ascorbic acid standard		
(°C)	t <sub>1/2</sub> ,(min)	D (min)	t <sub>1/2</sub> (min)	D (min)	
60	47.5	157.7	48.8	162.2	
70	38.3	127.2	41.5	137.9	
80	32.7	108.6	28.5	94.8	
90	31.1	80.2	26.8	89.1	
100	27.5	78.3	20.0	66.5	
120	13.6	45.2	10.3	34.2	

#### DISCUSSION

# Thermal Degradation Kinetic of Ascorbic Acid of Ethiopian Green Collard

The ascorbic acid content decreased significantly (p≤0.05) on heating at different treatment times. However, heating at 120°C for 60min had the most deleterious effect on the AA content of both yeabesha gomen and Ascorbic acid standard with complete destruction. The loss observed when Ethiopian green collard (yeabesha gomen) was subjected to heat is in agreement with the work of Babalola et al (2010) who confirmed that ascorbic acid levels in green leafy vegetables are temperature dependent. Lee and Kader (2000) stated that ascorbic acid is easily oxidized, especially in aqueous solutions and losses are enhances by higher temperatures. Furthermore, Burg and Fraile (1995) showed that the loss of vitamin C at the cooking time was mainly due to the enzymatic destruction. Nicoleta and co-workers (2009) also reported that the rate of degradation of vitamin C depends on the temperature which is a critical factor involved in its destruction and prolonging of the heating time resulted in additional losses by thermal destruction.

#### **Kinetics Analysis and Mathematical Modeling**

The degradation kinetics of most food nutrients are described by fitting zero or first-order kinetic model to the experimental data (Martins *et al.*, 2000; Gonçalves *et al.*, 2010). Regression analysis was applied to calculate the reaction rate constant for each experimental data (isothermal) of both yeabesha gomen and ascorbic acid standard. Root mean square error (RMSE) and Correlation coefficient ( $R^2$ ) were used as statistical measures for comparison of the experimental and model simulated values.

In this research work, first-order kinetic model was fitted the experimental data with higher  $R^2$  value, ranging from 0.971-0.998 with lower RMSE (Table 1) in confirmation of those previously reported (Johnson *et al.* 

1995; Esteve *et al.*, 1999; Lee and Chen 1998). Kabasakalis and co-workers (2000) study also indicated that ascorbic acid degradation follows first-order kinetics in aqueous solutions over a pH range 3.52–7.22.

At specific time and temperature the concentration of ascorbic acid exists in Ethiopian green collard can be determined using the equation:

# $C_A = C_{A0} \exp(-k_T t)$

Where,  $C_{\text{A}}$  is ascorbic acid concentration at treatment t and  $C_{\text{Ao}}$  is the initial ascorbic acid concentration at time t zero.

Dependence of the rate constant on temperature obeyed the Arrhenius relationship ( $R^2 \ge 0.977$ , RMSE  $\le 0.0805$ ) as fitted to first-order kinetic model. The E<sub>a</sub> value of 21.85 kJ mol<sup>-1</sup> obtained in the present study is lower than the values of 81.67kJmol<sup>-1</sup> for pomegranate juice (Ranu Paul and Uma Ghosh, 2012), 47.5 kJmol<sup>-1</sup> for rose hip pulp (Mustafa *et al*, 2003), 75 kJmol<sup>-1</sup> for cupuacu (Vieira *et al*. 2000) and 115.5 kJmol<sup>-1</sup> for orange juice (Johnson *et al*. 1995) but in good agreement with the values of 14.4–47.4 kJmol<sup>-1</sup> for guava fruits stored at 30 and 50°C (Uddin *et al*. 2002).

This lower activation energy indicates that ascorbic acid in yeabesha gomen is quite susceptible to thermal processes. The result is in accordance with Nisha and coworkers (2005) finding of 18.37kJmol<sup>-1</sup> as activation energy of ascorbic acid in drumstick leaves.

Both half-life and D values are lower than those previously reported for rose hip pulp (Mustafa *et al.*, 2003) through temperature ranged from 70 to  $95^{\circ}$ C and drumstick leaves from  $50-120^{\circ}$ C (Nish *et al.*, 2005). Based on the information of half-life time and D values, cooker can predict the retention and loss of ascorbic acid at specific treatment temperature compromising the well cooked and edibility of the green collard.

# Gebrehana Ashine and Tadele Andargie

# CONCLUSION

The study showed that the thermal degradation of ascorbic acid content increases with time and temperature of processing. The degradation of ascorbic acid in cabbage and yeabesha gomen can be well described by an overall first order reaction and the temperature dependency of rate constant was adequately fitted Arrhenius equation with correlation coefficient ( $R^2 = 0.977$ ) and RMSE = 0.0733 for yeabesha gomen and  $R^2 = 0.99$ , RMSE = 0.0805 for pure ascorbic acid solution. Activation energy for ascorbic degradation kinetics of yeabesha gomen was 21.85kJmol<sup>-1</sup>. Ascorbic acid content of yeabesha gomen was decreased under all treatment times of the two cooking methods employed for this study, with greater losses occurring in pressure cooking method. Since cooking of yeabesha gomen is inevitable, it is advisable to add other fruits and vegetables to our daily meal with yeabesha gomen to ensure regular and adequate intake of vitamin C to meet up the US daily reference intake of 75 and 90mg/day for women and men respectively (Szeto et al., 2002). This research outputs would be helpful to design and control practical thermal food processing situations enable to minimize the degradation of ascorbic acid in yeabesha gomen as well as other leafy green vegetables contained ascorbic acid compounds.

#### Acknowledgements

The funding and laboratory facility provided by Bahir Dar Institute of Technology are admiringly acknowledged. The authors would like to express heartfelt gratitude to Adet Agriculture Research Institute for knowing the abundant yeabesha gomen consumed by our society.

# **Conflict of Interest**

Conflict of interest none declared.

# REFERENCES

- Babalola OO,Tugbobo OS, Daramola AS (2010). Effect of processing on the vitamin C content of seven Nigerian green leafy vegetables. *Advanced Journal of Food Science and Technology* 2(6):303-305.
- Benzie I.F F (1999). Prospective Functional Markers for Defining Optimal Nutritional Status: Vitamin C. Proc. Nutr. Soc. 58: 1-8.
- Burg P and Fraile P (1995). Vitamin C destruction during the cooking of a potato dish. *Food Science and Technology* 28: 506- 514.
- Esteve MJ, Frigola A, Martorell L, Rodrigo C (1999). Kinetics of green asparagus ascorbic acid heated in a hightemperature thermoresistometer. Z LebensmittUntersuchForsch A/Food Res Technol 208:144–147.
- Giannakorou M C Taoukis P S (2003). Kinetics modeling of vitamin C loss in frozen leafy vegetables under storage conditions. *Food chemistry* 83:33-41.
- Gonçalves, E. M., Pinheiro, J., Abreu, M., Brandão, T. R. S., & Silva, C. L. M (2010). Carrot (Daucus carota L.) peroxidase inactivation, phenolic content and physical changes kinetics due to blanching. *Journal of Food Engineering* 97: 574–581.
- Johnson JR, Braddock RJ, Chen CS (1995). Kinetics of ascorbic acid loss and non-enzymatic browning in orange juice serum: experimental rate constants. *Journal Food Science* 60: 502–504.

# Sci. Technol. Arts Res. J., Jan-March 2015, 4(1): 115-119

- Kabasakalis V, Siopidou D, Moshatou E (2000). Ascorbic acid content of commercial fruit juices and its rate of loss upon storage. *Food Chemistry* 70: 325–328.
- Khwairakpam Bembem and Balwinder Sadana (2014). Effect of cooking methods on the nutritional composition and antioxidant activity of potato tubers. *International Journal of Food and Nutritional Sciences* 2: 26-30.
- Lee S K & Kader A A (2000). Preharvest and postharvest factors influencing vitamin C content of horticultural crops. *Postharvest Biology and Technology* 20: 207-220.
- Libuza TP and Riboh D (1982). Theory and application of Arrhenius kinetics to the prediction of nutrient losses in foods. *Journal Food Science* 47: 66–74.
- M.W. Davey, M.V. Montagu, D. Inze, M. Sanmartin, A. Kanellis, N. Smirnoff, I.F.F. Benzie, J. J. Strain, D. Favell and J. Fletcher (2000). Plant L-Ascorbic Acid: Chemistry, Function, Metabolism, Bioavailability and Effects of Processing. *Journal of Science of Food & Agriculture* 80: 825-860.
- Martins, S. I. F. S., Jongen, W. M. F., & van Boekel, M. A. J. S (2000). A review of Maillard reaction in food and implications to kinetic modelling. *Trends in Food Science* & *Technology* 11: 364-373.
- Mustafa K, Mehmet A, Nedim T, Irfan T (2004). Kinetic modeling of anaerobic thermal degradation of ascorbic acid in rose hip (Rosa Canina L) pulp. *Journal of Food Quality* 27: 311 319.
- Nicoleta Matei, Alina Soceanu, Simona Dobrinas, and Vasile Magearu (2009). Kinetic study of ascorbic acid degradation from grapes. *Ovidius University Press* 20(1):132-136.
- Nisha PB, Rekha S, Aniruddha B (2005). A study on degradation kinetics of ascorbic acid in drumstick (Moringa Olifera) leaves during cooking. *Journal of the Science of Food and Agriculture* 85: 1953–1958.
- Ranu Paul and Uma Ghosh (2012). Effect of thermal treatment on ascorbic acid content of pomegranate juice. *Indian Journal of Biotechnology* 11:309-313.
- Sothornvit R., Kiatchanapaibul P. (2009). Quality and shelf life of washed fresh-cut asparagus in modified atmosphere packaging. *Food Science and Technology* 42:1484-90.
- Szeto, Y.T., B. Tomlinson and I.F.F. Benzie (2002). Total antioxidant and ascorbic acid content of fresh fruits and vegetables: implications for dietary planning and food preservation. *British Journal of Nutrition* 87: 55-59.
- Tauokis P., Labuza T.P., Saguy I.S. (1997). Kinetics of food deterioration and shelf life prediction. In: K.J. Valentas, E. Rostein, R.P. Singh (eds.), Handbook of food engineering practice. CRC Press, Boca Raton, USA.
- Uddin MS, Hawlader MNA, Luo Ding, Mujumdar AS (2002). Degradation of ascorbic acid in dried guava during storage. *Journal of Food Engineering* 51: 21–26.
- Van Boekel, M. A. J. S. (2008). Kinetic modeling of food quality: A Critical Review. *Comprehensive Reviews in* Food Science and Food Safety 7:144-158.
- Vieira M.C., Teixeira A.A. and Silva C.L.M (2000). Mathematical modelling of the thermal degradation kinetics of vitamin C in cupuacu (Theobroma grandifolum). Nectar. *Journal Food Engineering* 43: 1–7.
- Yu, K., Wu, Y., Hu, Z., Cui, S., & Yu, X. (2011). Modeling thermal degradation of litchi texture: Comparison of WeLL model and conventional methods. *Food Research International* 44(7):1970-1976.
- Zanoni B., Pagliarini E., Galli A., Laureati M. (2005). Shelf-life prediction of fresh blood orange juice. *Journal of Food Engineering* 70:512-517.