Virtual medical plant modeling based on L-system

Dehong Ding^{1,2}, Kui Fang¹, Song Jing¹, Liu Bo¹, Qiao Bo¹, Hexing Yu³

1. College of Information Science and Technology, Hunan Agricultural University, Changsha 410128, China.

2. HeZhou University, College of Computer Science & Information Technology, Hezhou, China, 542800

3. College of Resource and Environment, Hunan Agricultural University, Changsha 410128, China

Abstract

Background: Searching the drug molecules from the medicinal plants become more and more popular given that herbal components have been widely considered to be safe.

In medical virtual plant studies, development rules are difficult to be extracted, the construction of plant organs is highly dependent on equipment and the process is complicated.

Aim: To establish three-dimensional structural virtual plant growth model.

Methods: The quasi-binary tree structure and its properties were obtained through the research of theory on binary tree, then the relationship between quasi-binary tree structure and plant three-dimensional branching structure model was analyzed, and the three-dimensional morphology of plants was described.

Results: A three-dimensional plant branch structure pattern extracting algorithm based on quasi-binary tree structure. By using 3-D L-system method, the extracted rules were systematized, and standardized. Further more, we built a comprehensive L-model system. With the aid of graphics and PlantVR, we implemented the plant shape and 3-D structure's reconstruction.

Conclusion: Three-dimensional structure virtual plant growth model based on time- controlled L-system has been successfully established.

Keywords: Drug R&D, toxicity, medical plants, fractals; L-system; quasi binary-trees. DOI: http://dx.doi.org/10.4314/ahs.v14i4.37

Introduction

to undertake R&D activity increase, but the productivity of drug R&D declines^{1,2}. Recently, the attrition rates have sharply risen, especially in late-phase clinical trials^{3,4}. The toxicity and other adverse effects of new chemical entities (NCEs) remain to be the major causes to limit the R&D of new drugs⁵. High safety of herbs make that the R&D of herbal components become ment. more and more popular⁶.

Understanding of the development of medicinal plants is very important for know what potential drug molecules were contained in medicinal plants. Plant devel-

Corresponding author:

Kui Fang, College of Information Science and Technology, Hunan Agricultural University, Changsha 410128, China. E-mail:pou9874@126.com

opment is a complex process due to influences from For the sciences of drug R&D processes, the incentives external natural conditions, the plant itself, and human interference. Plenty of methods have been proposed by scholars to model the growth processes of plants. In point of their functions and objectives in virtual plant studies, these methods mainly focus on static plant simulation, computer simulation of plant growth process, and functional-structural modeling of plant develop-

> Functional-structural virtual plant development model is an out-growth of co- development of biological plant study and computer. In 1989, Erosion-Productivity Impact Calculator (EPIC) model was introduced7. This model mainly simulates the impacts of soil erosion on crop productivity, and can be used for economic evaluation. Scholars of Wageningen University in the Netherlands d eveloped Elementary Crop Growth Simulator (ELCROS), Basic Crop Growth Simulator (BACROS), and Simple and Universal Crop Simulator (SUCROS). Later on, Penning de. Vries et al. (1989) developed the Modulus for Annual Crop Simulation (ACROS). These models, however, are primarily theoretical.

In this study, based on researches of binary tree, struc- Quasi-binary tree structure is an extension of binary ture and properties of quasi-binary tree are addressed. tree structure. It is composed of binary tree, ternary The paper thoroughly analyzed the relation between tree, and other multi-branch tree structures. Ternary quasi-binary tree structure and three-dimensional plant and multi-branch tree structures can be described with branch structure models, and briefly described the threepertinent properties of binary tree structure. In a comdimensional morphology of plants. On this basis, an plicated structure with multiple types of branching, algorithm to extract the patterns of three-dimensional these branching structures can be described and orplant branch structure based on quasi-binary tree is ganized separately in order to obtain properties of the proposed for the reconstruction of three-dimensional whole structure. plant morphology. At last, a three-dimensional structural virtual plant growth model based on time-controlled Definition 1 Quasi-binary trees have the structure of L-system is established.

Methods and Materials

Three-dimensional Virtual Plant Reconstruction Based On Quasi-binary Tree

To use the L-system, variation patterns and growth features of plants and their organs need to be extracted. ry tree. Furthermore, based on the properties of binary Since L-system can capture the topology of plants and tree, properties of other multi-branch trees, for examconvert it into computer discernible languages, specific ple ternary tree or quaternary tree, can be deduced. Take binary tree as an example, quasi-binary has the folsymbols can be used to denote the organs of plants, axiom (ω) to describe initial state of plants, and prolowing properties: ductions (P) to describe the variation patterns of plants and organs, thereby establishing correlated develop-In a quasi-binary tree with the depth of k, the formula ment rules. However, some defects exist in L-system below calculates its number of nodes. and make its describing process non-intuitive and contain many uncertain factors, for example: L-system uses productions (i.e.: development rules) to establish correlation model, and its description of development It is the product of the number of different branching rules generally base on growth processes. For relatively types and the number of branches, where, muni indicomplex branching plants or plants of certain species, cates the number of different branches. This indicates that properties of a quasi-binary tree are closely related L-system is inefficient in, sometimes incapable of, describing their development rules. to the number of branch types it contains, i.e. the properties of quasi-binary tree are an integration of other In order to construct effective three-dimensional branch-structure trees.

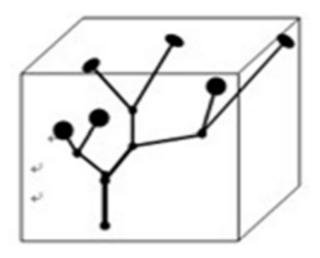
branch structure of plants, on the basis of systematic and thorough study on binary tree-related theories, a **Results and discussion** method of extracting development rules of virtual Relation between quasi-binary tree structure and branching plants based on quasi-binary tree structure three-dimensional plant branch structure model is proposed in this study. It is also a three- dimensional It can be seen from Figure.1 and .2 that three-dimenvirtual plant morphology reconstruction method. In sional model of branching plants is actually a quasithis section when it come into realization, basic morbinary tree structure in 3-D space. A logical one-to-one phology and branching patterns of plants are first anrelationship exist between the nodes of the three-dialyzed from the botany point of view, growing rules mensional model and the nodes of the quasi-binary of plants are addressed using quasi-binary tree theory, tree, which means that three- dimensional model of combining three- dimensional L-system, productions branching plants have pertinent properties of quasi-(grammar) of the development rules are constructed, binary tree structure. In data structure, binary tree is a simulative realization of the method is then performed. two-dimensional structure; when it is used to construct three-dimensional models, only revolve and other op-Three-dimensional plant branch structures of erations are needed in 3-D space, as shown in Figure.1.

quasi-binary tree structure

1056

binary tree, with also a parent node and child nodes, and one parent node can generate more than one child node. Binary tree is composed of one parent node and two child nodes. Thus, quasi-binary tree refers to trees with binary tree structure composed of multiple types of branching. Binary tree is a special case of quasi-bina-

$$Sn = \sum (muni \times i)i = 1 \le 1 \le n \le var$$



Therefore, the basic idea of constructing fractal- and binary tree-based three-dimensional plant growth model is to always keep two branches during iteration.

Three-dimensional plant branch structure pattern extracting method based on quasi-binary tree.

Branching plants generally exhibit branch structures of binary branching, ternary branching, and multi-branching. In order to effectively extract branching topology of plants, the following detailed extracting process is based on the relation between quasi-binary tree structure and three-dimensional plant branch structure model. Step 1: Collect prototypical photos of branching trees

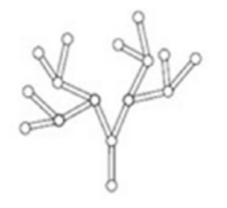
in good illumination conditions using digital camera or other equipment, save in bmp, raw or jpg formats.

Step 2: Extract the general structures of collected prototypical trees and construct corresponding quasi-binary tree structure models, i.e. construct general logical structures of branching plants;

Step 3: After establishing the quasi-binary tree structure models, address branching types, adjust the model and organize each type of branching structures. In this paper, B denotes binary branching and T denotes ternary branching;


Step 4: Simplify the quasi-binary tree structure models until simplest branches as shown in Figure.2 are obtained;

Figure.2 Quasi-binary tree with 3D structure



Step 5: Identify the basic iteration rules of each type of Step 7: Improve the basic iteration rules based on the branching (B and T, etc.) and their axioms w; key factors and establish complete productions; Step 6: Based on binary tree structure and the proto- Step 8: Establish the complete three-dimensional Ltypical branching trees, identify key factors including system model; The iteration process is presented in Figbranch length F (s), initial radius !(w), revolve angle ure.3. (0);

Figure.3 Simplification of quasi-binary tree structures and the iteration rules



With the method introduced above, related indicators, tions) demonstrates that the number and structure of including branching type var and number of layers n, development rules (productions) p are decided by difcan be obtained. According to the properties of quasiferent types of branching trees and the three-dimenbinary trees, the number of nodes is: sional spatial locations of the nodes in each layer. The number of development rules

$$Sn = \sum_{i=1}^{n} (muni \times i)$$

Where, $1 \le n \le var$, and muni indicates the number of different branches, it is the product of the number of different branching types and the number of branches.

Apparently, more types of branches and greater number Therefore, L-system could be defined as: of branches means more development rules (produc-(1) Number of iteration n : the number of layers of the tions). The larger the number of growth units, the more quasi-binary tree structure; (2) Axiom w: the simplest complex the generated three- dimensional structure, branches; vice versa.

(3) Describing process of development rules (productions) p : First, identify basic development rules of each type of branches based on branching type var; for example, for binary tree, development rule is $[+(\partial)]$ B[$-(\partial)$ B], while for ternary trees, $[+(\partial)T][T][-(\partial)$ T], where ∂ indicates the revolve angle in 3-D space. Then, represent the three-dimensional spatial location $var \le p(i) < \infty$ of nodes in each layer with the three vectors [H, L,U] of three-dimensional L-system, and construct development rules (productions) that are reasonable and match the prototypical trees.

Comparing the describing process of development The process of describing development rules (producrules (productions) p with Equation (1) and (3), it can

⇒	Boary branching w. 79 J-+ (1977) (1977)
	Tensary teaching + 79 3+> (wanting-want
⇔	Malis-branching # 78 #~ (withfly citif) ?~ (withfly?) with

can be expressed as:

$$var \le p(i) < 2$$

 $n - 1$
 -1 $(i \square R^*) (1)$

In L-system, the describing of development rules (productions) is closely related to plant growth processes8, and the number of development rules and structural descriptions are uncertain. This can be expressed as:

 $(i \square R^*)$ (2)

rules (productions) or the describing of each rule, the proposed method has good operability and certainty.

Simulation of Three-Dimensional Plant Branch Structures of Quasi-binary Tree Structure

To prove the effectiveness of extraction algorithm on branch plants 3-D topology with quasi- binary tree feature presented above, we selected two sets of data to compare in the contest: take photos for two distinct branching pattern respectively (dichotomous branching and Mixed branching), then extracted plant branching growth rules and transform it into three-dimensional L-System rules(productions) with the method mentioned above in the study, develop simulation system of reconstruction about three-dimensional branching structure of plant, in MFC IDE, and take simulation binary branching structure and multi-branching strucdraw in the system. Contrast the simulation image and

be seen that no matter for the number of development Original image, we found that, this method can describe plants' structural model effectively, extract regulation of plant growth fast and accurately, and take 3-D reconstruction. Additionally, the method couldn't describe the crooked plant branches, which makes the simulation results has something difference compare with the fact, but it won't influence the practicality.

> The C++ definition as below: Typedef struct TreeNode{ unsigned Index; int Lay; // Number of iterations char Axiom; // axiom char rule[num]; // Productions (num means numbers of branches) char Var[n]; // Branching species (Including dichotomous branching, trigeminal branching and multiple Branching)float Angle[n]; // The angle of rotation in three-dimensional space char param[MAXPARAM][256];}; Figure .4(a) and .5(a) are images of two plants (samples) that have ture, respectively.

Figure.4 Plant with binary branching structure and its simulation result. (A) Plant with binary branching structure; (B) Simulation result

	Sample	Branching	Branching	Number of	Number of	Number of	Number of
ID		Type (var)	Branching (num)	Layers (n)	Nodes (Sn)	Productions (i)	_
A	Binary Branching	В	8	5	16	4	-
В	Hybrid Branching	T, B	23	8	47	6	_

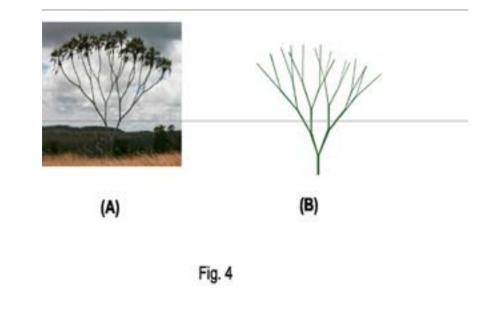
opment rules (productions) of the plants, and effective-Comparison between reconstructed three-dimensional ly describe development rules of plants with specific images and original images indicates that the proposed types of branching and perform three-dimensional remethod could rapidly and accurately extract the develconstruction.

Figure.5 Plant with multi-branching structure and its simulation result. (a) Plant with multi-branching structure(b) Simulation result



(A)

Conclusions which influences the applicability, the next research fo-The present study provides a new method based on cuses on automatic improvement about construction of quasi-binary tree structure of a virtual three-dimenquasi-binary tree model, make it able to distinguish the sional reconstruction of plant branching, which overbranching of plant and establish correct quasi-binary come the existed defective of methods and theories. tree structure automatically. The simulation results indicate that, this method overcomes the non-intuitive and uncertainty about descrip-Acknowledgements tion of plant growth rules and definitions effectively, This work was supported by General scientific research elaborated branching plant growth rule description projects in Hunan Province department of education, operability, provides a new way to describe the plant China (Grant No.14C0542), Graduate student research growth regulation. However, because of the complexity innovation project of Hunan Province (Grant No. of plant growth structure, this method needs artificial CX2014B306) and Guangxi Experiment Centre of Scirecognition when building quasi-binary tree models, ence and Technology (Grant No:LGZXKF201112).



For these two samples, the related data as shown in table 1 the proposed method is applied to extract development rules of the branches and convert to three-

dimensional L-system rules, and then perform three-dimensional reconstruction, and the results are presented in Figure .4(b) and .5(b).

1060

Table 1 Sample data




Fig. 5

References

1. Lanjouw, J. & M. Schankerman (2004) Econ. J. 114: 441-65.

- 2. Jones, B. (2009) Rev. Econ. Stat. 76: 283-317.Q
- 3. Mervis, J. (2005) Science 309: 726.

4. David, E., T. Tramontin, & R. Zemmel (2009) Nature Rev. Drug Discov. 8: 609-10. 5. Li, A.P. (2014) Curr. Top Med. Chem. 14(11):1325-38.

6. Ashiq, S., M. Hussain & B. Ahmad (2014) Fungal. Genet. Biol. 66: 1-10.

7.Williams, J.R., K.G. Renard & P.T. Dyke. (1983) Journal of Soil and Water Conservation 38(5): 381-3.

8. Zhao, C., G. Wang, & X. Guo (2007) China. J. Transactions of the CSAE. 23(9):1-6.