Plasma cholesterol and related lipid levels of seemingly healthy public service employees in Kampala, Uganda.

Bimenya G. S.¹, Okot J. K.², Nangosa H.², Anguma S. A.² and Byarugaba W.¹

1 Pathology Department, Faculty of Medicine, Makerere University, P. O. Box 7072, Kampala-Uganda 2 Clinical Chemistry, Mulago Hospital Complex, P. O. Box 7051, Kampala-Uganda

Abstract

Background: As Uganda's economy improves, many people tend to adopt western diets and sedentary life styles that predispose to cardiovascular diseases including hypertension. These may be in silent danger without any typical symptoms to send early warning signals. In Uganda, cardiovascular diseases (CVD) and diabetes mellitus are rapidly emerging as major causes of morbidity and mortality. **Objective:** This study was conducted to determine spot levels of plasma lipid indicators of CVD in seemingly healthy public service employees in Kampala, Uganda.

The purpose of this study was achieved through analysis of fasting plasma samples for the following: Total cholesterol (TC), Triacylglycerols (TG), High density lipoprotein cholesterol (HDL), Low density lipoprotein cholesterol (LDL), and molar ratios of LDL/HDL, TC/HDL, and TC/TG.

Methods: One hundred and seventy four fasting executives 85 males and 89 females employed in public service in Kampala, Uganda, were investigated to determine enzymatically spot levels of TC, TG, HDL, and LDL from which their mutual ratios were calculated. **Results:** In each of the 7 parameters studied, the samples showed risk factors for CVD at the following rates :HDL 10%, LDL/HDL 12%, TG 47%, LDL 48%, TC/HDL 53% TC 66%, TG/HDL 68%,.

Conclusions: In all the cut off points used, each analyte had a significant percentage of public service employees at risk of CVD. It is therefore concluded that hypercholesterolaemia and other dyslipidemias exist among seemingly healthy public service employees in Kampala, Uganda, and this needs urgent intervention at both individual and national levels.

African Health Sciences 2006; 6(3): 139-144

Introduction

Many epidemiological studies indicate that the incidence of coronary artery disease (CAD) is correlated positively with plasma concentration of TC, LDL, TG and negatively with high HDL ^{1, 2}. Recent clinical trials repeatedly indicate that lowering of cholesterol reduces CAD^{3,4} risk in hypercholesterolaemic patients with and without CAD. Subsequently, guidelines for management of hypercholesterolaemia have been proposed in the US, Europe, Australia and Japan wherein patients are classified into lipid level strata for management ⁵.

The World Health Organization (WHO) and the American National Cholesterol Education Programme recommended blood lipid and glucose concentrations shown in table 1 as cut-off points for patient management ⁶.

As Uganda's economy improves, many people adopt western diet and sedentary life styles that facilitate fat accumulation in blood predisposing to CVD. These people include middle and high-class managers in pu-

Correspondence Author G. S. Bimenya Makerere University, Pathology Department, Faculty of Medicine, P. O. Box 7072, Kampala-Uganda blic service. As CVD may have no overt signs and symptoms, it was deemed important to spot check plasma lipid levels in blood samples from seemingly health public service employees in Kampala, Uganda to predict timely intervention.

Methods

The major expert panel on cholesterol education recommended testing for the total lipoprotein profile including HDL, LDL, and TG instead of merely measuring TC as the latter alone misses specific lipids and blood proteins that are becoming increasingly important in determining an individual's particular risk for heart disease⁷ Additionally, plasma lipid parameters must be evaluated not only for their absolute values as stratified in table 1, but also for their mutual ratios as expression of plasma lipid homeostasis⁸

One hundred and seventy four executives (85 males and 89 females) employed in public service in Kampala, Uganda, were investigated for plasma lipid levels after over night fasting. An explanation of the potential effects of dyslipidaemia was given to each participant who also consented that the biodata obtained be

African Health Sciences Vol 6 No 3 September 2006

used for personal check up and educational purposes provided that the identities of individual and the employment firm were not divulged. It was also agreed that individuals found with risky results would be referred to appropriate physicians for treatment and management. Therefore the sampled executives were studied with their informed consent. The repertoire of lipids analyzed included TG, TC, HDL, and LDL.

Classification	TC (mmol/L)	LDL (mmol/L)	HDL (mmol/L)	TG (mmol/L)	Glucose (mmol/L)
Desirable	<5.17	<3.36	>1.55	<2.26	<6.11
Borderline	5.17-6.18	3.36-4.11	0.91-1.53	2.26-4.50	6.11-6.94
High	>6.21	>4.14		>4.50	>6.94
Low			< 0.91		

Table 1:Internationa	l classification of	of lipid and	glucose profile ^{5,6}
----------------------	---------------------	--------------	--------------------------------

In the analytical procedures the substrate TG^9 , TC^{10} , HDL^{11} or LDL^{12} is made to react under suitable conditions to produce hydrogen peroxide which when combined with a chromogen, a dye is produced. This dye absorbs photons at a given wave length in proportion to the concentration of the substrate^{13,14}. From these measurements, the following molar ratios were derived: LDL/HDL, TC/HDL, and TC/TG.

The results obtained were plotted in histograms and either parametric or nonparametric summary statistics were derived depending on the pattern of distribution¹⁵.

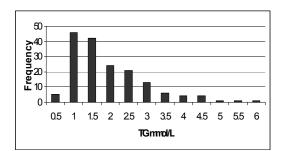
Results

This study therefore reports on lipoprotein profile embedded in TC, HDL, LDL and TG and in their mutual rations of LDL/HDL, TC/HDL, TG/HDL and TG/HDL.

(a) Triacylglycerols

The distribution of TG concentration among the executives ranged from 0.38 to 5.62 mmol/L. The distribution was expectedly leptokurtic and positively skewed as shown in figure 1.

Figure 1. Distribution of TG among public serv ice employees in Kampala, Uganda

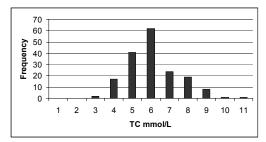


Non parametric summary statistics were derived in mmol/L as median 1.42 and mode 0.73mmol/L giving a central 95^{th} percentile range of 0.30 to 5.40 mmol/L.

(b) Total cholesterol

The spread of TC portrayed in fig. 2 shows the typical near-Gaussian distribution which is slightly positively skewed.

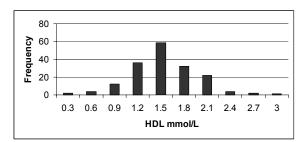
Figure 2: Distribution of TC among public service employees in Kampala, Uganda



Summary parametric statistics in mmol/L include mean (SD) of 5.57 (1.33) and mean \pm 2SD range of 2.91-8.23

(c) High density lipoprotein cholesterol The distribution of HDL shown in figure 3

Figure 3: Distribution of HDL among public service employees in Kampala, Uganda

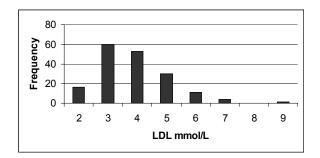


The distribution is near Gaussian with summary parametric statistics that include mean (SD) of 1.32 (0.43) and a range of mean \pm 2SD of 0.51 to 2.23 mmol/L.

(d) Low density lipoprotein cholesterol

The distribution of LDL ranged from 1.06 to 7.40 mmol/L as shown in figure 4.

Figure 4: Distribution of LDL among public service employees in Kampala, Uganda

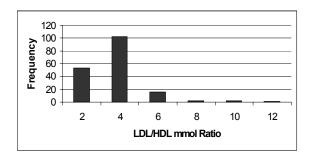


The distribution is near Gaussian. Hence, summary parametric statistics include mean (SD) of 3.38(1.16) and mean ± 2 SD range of 1.06-5.7 mmol/L.

(e) LDL/HDL ratio

The distribution of LDL/HDL ratio ranged from 0.7 to 10.8 as displayed in fig. 5.

Fig. 5: Distribution of LDL/HDL ratio among public service employees in Kampala, Uganda

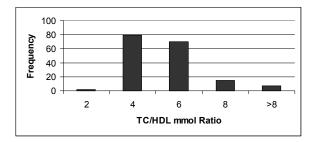


The positively skewed distribution is described by summary non parametric statistics of mode 2.67 and median 2.53 ratio.

(f) TC/HDL ratio

The distribution of TC/HDL ratio is shown in Fig. 6

Figure 6: TC/HDL ratio among public service employees in Kampala, Uganda

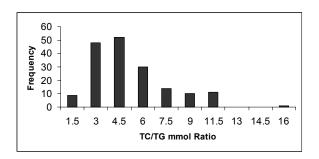


The distribution of TC/HDL mol ratio is positively skewed with non parametric summary statistics of mode 3.06 and median of 4.17.

(g)TC/TG ratio

The distribution of TC/TG ratio is shown in fig. 7

Figure7: TC/TG ratio among public service employees in Kampala, Uganda



The distribution appears unimodal and positively skewed with mode of 3.15 and median of 4.01 ratio

Summary of findings

The percentages of public service employees with abnormal levels of plasma lipid fractions are summarized in table 2.

Table 2: Percentage of public service employeeswith abnormal levels of plasma lipid fractions

Fraction	Cut off level	Percentage of employees affected
HDL	<0.9 mmol/L	10
LDL/HDL	4 mol ratio	12
TG	2.26 mmol/L	47
LDL	3.36 mmol/L	53
TC/HDL	4 mol ratio	48
ТС	5.17 mmol/L	66

Discussion

This work provides preliminary data on public service employees as a group in Kampala, Uganda, to help make recommendations to the government and the public concerning preventive approaches to CVD.

High Density Lipoprotein Cholesterol HDL is the smallest lipoprotein that transports cholesterol from extrahepatic tissues to the liver for excretion. This process is thought to be anti-athero genic and elevated HDL levels have been shown to confer a decreased risk of coronary heart disease on an individual. In this regard HDL is often referred to as the "Good Cholesterol", and the higher the level of it, the better for the individual. Conversely, low levels of HDL are associated with higher incidence of CHD ¹⁶ Levels of HDL below 0.91 mmol/L are considered a major risk factor for CHD¹⁷. In this study 10% of the executives are at risk on account of low levels of HDL alone(table 1).

Increased concentration of LDL are atherogenic¹⁸ whereas increased HDL is cardioprotective¹⁹. LDL/HDL ratio, like that of TC/ HDL, is a better predictor of CVD than any other single lipid marker ²⁰ The best ratio of LDL/HDL is a value below 3 internationally²¹ but in this work 12% of our sample 21/174 have a ratio above 4 thereby disposing to CVD .

Triacylglycerols, TG

According to international classification of lipid and glucose profile shown in table 2, the desirable levels of TG are those below 2.26 mmol/L. In that case then 47% of our sample have TG levels in the danger zone associated with heart disease, insulin resistance and diabetes.

Evidence suggests that TG may be a major trouble maker for the heart because TG react with HDL in such a way that HDL levels fall as TG levels rise and it is well known that low levels of HDL are harmful to the heart. Besides, high TG levels pose other dangers regardless of cholesterol levels: TG may be responsible for blood clots that form and block arteries and high levels of TG are associated with the inflammatory response that can cause considerable damage to cells and tissues including the arteries⁷

Low density lipoprotein cholesterol (LDL)

The primary villain in the cholesterol saga is LDL, the bad cholesterol, which transports about 75% of the body's cholesterol to the body cells. It is normally harmless but when it is oxidized it penetrates and interacts with the walls of the artery, producing a harmful inflammatory response including plaques that lead to coronary artery occlusion. Oxidized LDL also reduces nitric oxide a chemical that relaxes blood vessels⁷.

On international scene, LDL levels above 3.36 mmol/ L are a risk for CVD and in this regard 48% of subjects in this study risk CVD on account of high levels of LDL alone.

Total cholesterol,TC

Studies consistently report a higher risk for death from heart disease with high TC levels, the higher the greater risk, and in general every time a person's TC level drops by a point, the risk of heart disease drops by 2%⁷.

The TC/HDL ratio is a better predictor of atherosclerosis and CVD than any other single lipid ²⁰. People with increased TC/HDL ratio were shown to exhibit resistance to insulin stimulated disposal and to have higher blood pressure, increased TG concentration and hyperinsulinaemia: each of these factors being a part of the metabolic syndrome is an independent risk factor for CVD ²²

As shown in table 2, the recommended levels of TC are those below 5.17 mmol/L which puts 66% of our subjects in danger zone. In combination with HDL, the effects TC get ameliorated and therefore a high TC/HDL ratio spells danger for the individual.

Internationally the aim is to keep TC/HDL less than 4 in which case only 47% of our sample 81/174 have desirable ratio of TC/HDL. Conversely, 53% of the public service-employees in this work risk CVD on account of high ratio of TC/HDL ²²

TG/HDL ratio

In line with Friedwald algorithm²³, the TG/HDL ratio indicates the relative size of the LDL particles and their atherogenic potential in which low TG/HDL ratio indicates primarily large, non atherogenic particles whereas high TG/HDL ratio indicates a greater population of small, dense, pro-atherogenic LDL particles with which prospective studies indicate that TG/HDL ratio highly correlates with reduction in developing CVD. In addition, TG/HDL ratio positively correlates with insulin resistance and is used as a surrogate measure⁷.

In this work as many as 68% of the executives have levels of TG/HDL ratio above 2 which is not only a risk factor for CVD but also a surrogate measure of insulin resistance, a harbinger to diabetes mellitus.

High levels of TC and other lipid disorders can be genetic or associated with fatty diets, diseases such as hypothyroidism, Cushing's syndrome or kidney failure, certain medications including contraceptive pills, corticosteriods, certain diuretics or beta-blockers and life style factors including habitual, excessive alcohol use and lack of exercise, leading to obesity⁷.

The results obtained in this work are not surprising because of sedentary life style and western dietary habits adopted by well-earning executives. These habits are spreading in Africa and rising trends of CVD have been correspondingly reported in South Africa ²⁴, in Tanzania ²⁵and in Kenya ²⁶

Steps that every one can take to improve cholesterol levels and help prevent heart disease and heart attack include: foods low in saturated fat, exercising regularly, losing weight if one is over weight, and routine health check-ups including cholesterol screening. Many drugs such as statins, acid resins, fibrates and nicotinic acid are available to help lower blood cholesterol levels. They work in different ways with some better at lowering the bad cholesterol, LDL, some better at lowering TG , and yet others help raise the good cholesterol, HDL. None the less, it is important to emphasize that cholesterol-lowering medications are used along with healthy style habits. Drugs are not a substitute for healhy diet and life syle⁷

Therefore, urgent intervention measures targeting diet and lifestyles are required by the individuals and the government. In other countries like Japan, the United Kingdom, Australia and USA national cholesterol awareness programs are in place and involve routine body exercise, selective diets and lipid lowering drugs to the effect that CVD death rates have decreased as much as $60\%^{27,8}$

Conclusion

In all the 7 cut off points used, each analyte had a significant percentage of public service employees at risk of CVD. It is therefore concluded that hypercholesterolemia and other dyslipidemias exist among urban, seemingly healthy, Ugandan public service employees and this urgently needs intervention at the individual and national level.

Recommendation

Further studies depicting larger scope of the population, detailed holistic and stratified designs are needed. Preventive and corrective intervention involving reformed diets, physical activity life style, sports and appropriate drug use should be instituted. National cholesterol awareness programmes should be effected.

References

 Brown WV. Cholesterol absorption inhibitors: defining options in lipid management Clin. Cardiol. 2003; 26:259-264.

- Wierzbick AS, Mikhailids D P, Warp R, Schachter M, Simpson WG and Byrne CB. Statin-fibrate combination therapy for hyperlipidemia a review. 2003; 19 (3):155-168.
- Schwandt P. The importance of reaching lipid targets: Statins and prevention of atherosclerosis Int J. Clin. Pract. 2003; 57(4):396-404.
- Wood D, De Backer G, Faergeman O, Graham I, Mancia G, Pyorala K. Prevention of coronary heart disease in clinical practice: recommendations of second joint task force of European and other societies on coronary prevention Atherosclerosis 1998:199-270.
- 5. WHO Technical Report 727, 1985. Report of a WHO study group on diabetes mellitus.
- National cholesterol education programe expert panel on detection, evaluation and treatment of high blood cholesterol in adults (adult treatment panel III) JAMA 2001:285:2486-97.
- Harvey S. Cholesterol and other lipids. <u>http://www.well-connected.com/report.cgi/000023-7.htm</u> reviewed 5/ 8/2005.
- Brizzi P,Tonlo G, Carussilo F, Malaguarnera M, Maioli M,Musumeci S. Plasma lipid composition and LDL oxidation. Clin.Chem.and Lab Med 2003;41(1):56-60
- 9. Fossati P. and Princip'e L. Serum triglycerides determined colorimetrically with an enzyme that produces hydrogen peroxide. Clin. Chem. 1982; 28:2077-2088.
- Schettler G. Niissel E. Pravantimed. Massanahmen zur pravention der Arteriosklerosc. Albeitsmed. Sozialmed. 1975, 10:25.
- Sugiuchi H, UgiY, Okabe H, Irie T, Uekama K, Kayahara N and Miyauchi K. Direct measurement of –High Density lipoprotein cholesterol in serum with polyethylene glycol modified enzymes and sulfated x-cyclodextrin. Clin. Chem. 1995; 41: 717-2723.
- Rifai N, Waruick GR, McNamara JR, Belcher JD, Grinstead GF and Frantz I.D. JR. Measurement of Low density lipoprotein cholesterol in serum a status report. Clin. Chem. 1992;38:150-160.
- 13. Sachiko I, Okada M, Matsui H, Honita Y. A new direct method for measuring HDL-cholesterol which does not produce any biased values.
- Borner K, and Klose S. Enzymatic determination of total cholesterol with the Greiner Selective analyser (GSA-II). J. V clin. Chem. Clin Biochem 1977; 15(3):121-30
- Jones RG and Payne RB. Clinical investigations and statistics in laboratory medicine. Statistics questions and kinds of data, Chapter 1 Page 1-25. ACBVenture publications 1997. Association of Clinical Biochemistry. 2 Carlton House Terrace, London SWIY 5AF.
- Genest JJ, McNamara JR, Salem DN, Schaefer EJ. Prevalence of risk factors in men with premature coronary artery disease. M J Cardiol, 1991;67:1185-1189.
- Grundy SM, Cleeman J, Merz CN, Brewer HB Jr et al., Implications of recent clinical trials for the National Cholesterol Education Program Adult Treatment Panel III Guidelines. Circulation 2004;110(2):227-239.
- 18. Castelli WP, Garrison RJ, Wilson PW, Abbott RD,

Kallousdian S., Kennel W.B. Incidence of Coronary heart disease and lipoprotein levels: The Fremingham Study JAMA 1986;256:2835-2838

- Gordon T, Castelli WP, Hjortland MC, Kannel WB, Dawber TR. High density lipoprotein as a protective factor against coronary heart disease The Fremingham Study Am. J. Med. 1977;62:707-714.
- 20. Kinosian B,Glick H,Garland G, Cholesterol and coronary heart disease: predictive risks by levels and ratios. Ann.Intern.Med.1994;121:641-647.
- 21. Criqui MH and Golomb BA. Epidemilogical aspects of lipid abnormalities. Am. J. Med. 1998;105(1A0:485-575.
- 22. Loock ME and vanStadem DA. Ischaemic heart disease in urban blacks. S.Afr.Med.J.1983;63:635.
- 23. Johnson R, McNuth P, MacMahon S and Robson R. Use of

the Friedwalf formula to estimate LD .L. Cholesterol in patients with chronic renal failure on dialysis. Chin. Chem. Nor. 1^{st} 997 43 (11): 2183 – 2184.

- 23. Njelekera M, Negishi H, NaraY, et al., Cardiovascular risk factors in Tanzania: A revisit. Acta Trop. 2001;79:231-239.
- Kamotho C, Ogola EO, Joshi M, Gikonyo D. Cardiovascular risk factor profile of black Africans undergoing coronary angiography. E.Afr.Med.J.2004;81:82
- 25. Pekka Purka. Health-related life style is the key. Bull. World Health Organization 2001;79:985-986.
- Beaglehole R, Saracci R, Ponico S, Cardiovascular diseases: causes, sueveillance and prevention. Intern. J. Epodemiol. 2001;30:51-54