Full Length Research Paper

The effect of different treatments on improving seed germination characteristics in medicinal species of *Descurainia sophia* and *Plantago ovata*

Tavili Ali^{*1}, Pouzesh Hossein², Farajolahi Asghar¹, Zare Salman¹ and Zare Chahooki Mohammad Ali¹

¹Department of Arid and Mountainous Regions Reclamation, Faculty of Natural Resources, University of Tehran, P.O. Box 31585-4314, Karaj, Iran.

²Member of Young Researchers Club, Islamic Azad University of Yasouj Uni.Iran.

Accepted 6 July, 2010

Creating optimal conditions for germination of medicinal plants seed is essential for their cultivation. Therefore, to evaluate the effect of different treatments on seed germination of two medicinal species, *Descurainia sophia* and *Plantago ovata* collected in 2009 from Tehran Province, an experiment with a factorial randomized complete block design in 6 treatments with 4 replications was conducted. Treatments included KNO₃ with concentrations of 0.1, 0.2 and 0.3%, acetylsalicylic acid with levels of 50 and 100 mg/l, prechilling (4°C for 10 days), thiourea with levels of 0.1 and 0.2%, boiling water for 5 and 10 min. To compare, distilled water was used as control. Results showed that the effect of different treatments on germination percentage of two medicinal species was significantly different (p < 0.05). It was shown that prechilling was the most effective treatment on seed germination of both species.

Key words: Descurainia sophia, Plantago ovata, germination, acetylsalicylic acid, prechilling, thiourea and KNO₃.

INTRODUCTION

In any seed production program, readiness of seed to germinate for further multiplication is much needed (Shanmugavalli et al., 2007). By definition, germination incorporates those events that commence with the uptake of water by the quiescent dry seed and terminate with the elongation of the embryonic axis (Bewley and Black, 1994).

Medicinal plants, since times immemorial, have been used in virtually all cultures as a source of medicine. The widespread use of herbal remedies and healthcare preparations, as those described in ancient texts such as the Vedas and the Bible, and obtained from commonly used traditional herbs and medicinal plants, has been traced to the occurrence of natural products with medicinal properties (Hoareau and Dasilva, 1999).

Descurainia sophia and Plantago ovata are two of the most economically and ecologically important species in Iran. D. sophia from Cruciferae family is an annual or biannual herb with a height of about one meter. This plant was used medicinally by the Navajo and Paiute tribes among others. A poultice of the plant has been used to ease the pain of toothache. The seed is considered to have agents that are a tonic for the heart, that are locally soothing and softening, urine-inducing, inducing the removal (coughing up) of mucous secretions from the lungs, fever-reducing, and a tonic. The seeds form a special remedy for sciatica. A poultice of the ground up seeds has been used on burns and sores. Semi-dried oil is obtained from the seed. The leaves are stored with corn to prevent it from spoiling (Zargari, 2008). P. ovata is a plant from Plantaginaceae, an annual herb that grows to a height of 12-18 in. The seeds are enclosed in capsules that open at maturity. Seeds are translucent and concavocovex.lsagol (Zargari, 2008). Rezaeipoor et al. (2000) indicated that *P. ovata* can suppress the humeral immune responses, especially in the primary immune response. To obtain high percentage of germination, seed should be

^{*}Corresponding author. E-mail: atavili@ut.ac.ir. Tel: +98-261-2223044, +985622950. Fax: +98-261-2249313.

Abbreviations: ABA, Abscisic acid; **GR**, germination rate; **MGT**, mean germination time.

Source of changes	Degrees of freedom	Germination percentage	Mean germination time	Germination rate	
Replication	3	90.182	0.820	0.003	
Species	1	2795.64**	3.102**	0.001 ^{ns}	
Treatment	10	8104**	27.773**	0.310**	
Treatment * species	10	1011.64**	5.018**	0.060**	
Test error	63	128.228	0.787	0.001	

Table 1. Variance effect analysis of treatments on measured characteristics of two medicinal species, D. sophia and P. ovata.

*' ** and ns, 0.1, 0.5% and not significant, respectively.

taken from the crop harvested at the end of the preceding crop season. Old seeds tend to lose viability under ordinary storage conditions. Germina-tion begins in four days after sowing. If delayed, it could be stimulated (Zargari, 2008). Seed of this plant and its products are used in pharmaceutical industries for the production of relaxant compounds. In addition, it is used in blood cholesterol reduction drugs (Dinda and Craker, 1998; Gupta et al., 1994; Trautwein et al., 1997).

In Iran, there is limited information concerning the potential seed germination problems of *D. sophia* and *P. ovata.* Lack of literatures on comprehensive study of improving seed germination characteristics is still lacking.

In order to domesticate and cultivate, information on seed germination and how to improve these plants are needed. Initial germination test indicated that germination percentage was low in both species. Therefore we decided to test different treatment effects on seed germination of the mentioned species.

Association of official seed analysts (AOSA) and the international seed testing association (ISTA) have suggested several methods to break dormancy and stimulate seed germination. The most known of these methods are prechilling, scarification (mechanical and chemical), different solutions (including: abscisic acid (ABA), KNO₃, nitric acid, thiourea, polyethylene glycol, ethanol etc), light alternatives and temperature (KapInd, 1997). Researches show that many of the plant hormones including auxin, gibberelin, cytokinin, ethylene and ABA may control nucleic acids performance stimulation of seed germination and contribute to dormancy (Chiwocha et al. 2005). Shariati et al. (2003) examined the effect of different treatments on dormancy breaking of Achillea millefollum. They found that giberellic acid (GA₃) with concentration of 500 ppm, 0.2% KNO₃, light and alternative temperatures (8/16) were the best treatments for breaking dormancy.

Therefore, the objective of this study was to assess the effects of different treatments on seed germination and devise an effective method for improving seed germination in medicinal species of *D. sophia* and *P. ovata*.

MATERIALS AND METHODS

This study was conducted in the seed laboratory of the Natural Resources Faculty, University of Tehran, Iran, in January, 2009 to

determine the effective methods of improving germination characteristics in two medicinal species, D. sophia and P. ovate. The matured seeds of D. sophia and P. ovata were collected in June, 2008 from rangelands of Tehran province. Immature and damaged seeds were removed. The treatments included 1- pre-treatment with KNO3 (0.1, 0.2 and 0.3%) for 48 h, 2- acetylsalicylic acid (50 and 100 mg/l) 3-prechilling (4°C for 10 days) 4- pretreatment with thiourea (0.1 and 0.2%) for 72 h, 5- boiling water (for 5 and 10 min) and 6-control treatment (irrigation with distilled water). Treatments were arranged in a factorial randomized complete block design with four replications. Seeds were sterilized by carboxin tiram for two minutes and then washed twice with sterilized water before use. For germination test, 25 seeds were sown on one filter paper in sterilized Petri dishes with 10 cm diameter moistened with 6 mL of distilled water. Germination percentage was recorded daily during the study period. Final ger-mination was calculated when no further germination took place for several days (after 14 days). Measured traits included germination percentage, germination rate (GR) and mean germination time (MGT). MGT was calculated to assess the germination rate (Ellis and Roberts, 1981). MGT and GR were calculated as follows:

$$MGT = \frac{\sum D.N}{n}$$
$$GR = \frac{1}{MGT}$$

Where, N is the number of seeds which grow in D day, n the total number of seeds grown and D is the number of days from the date of germination. The data were statistically analyzed using a factorial randomized complete block design with four replications. ArcSin transformation was used for germination percentage before analysis (Khan et al., 2006). Experimental data was analyzed by MSTAT-C program (MSTAT-C, 1990). Treatments means were compared using Duncan's multiple comparison tests at 5% level of probability.

RESULTS

Results showed that the interaction of treatments by species significantly affected germination percentage (Table 1). As Table 2 shows, prechilling, 50 mg/l acetyl-salicylic acid, 0.1, 0.2 and 0.3% KNO₃ for 48 h increased germination percentage of *D. sophia*, but the effect of 50 mg/l acetylsalicylic acid did not show significant difference when compared to the other treatments. It was found that using 0.1 and 0.3% thiourea and 100 mg/l acetylsalicylic acid resulted in reduction of *D. Sophia* germination.

Characteristics	Treatment		D. sophia		P. ovata	
Germination	Boiling water	5 min	0	J	0	J
percentage		10 min	0	J	0	J
	KNO3	0.01	69%	BCD	73%	BCD
		0.02	76%	BC	69%	BCD
		0.03	59%	CDEF	98%	А
	Thiourea	0.01	35%	GH	77%	BC
		0.03	15%	IJ	4%	IJ
	Acetylsalicylic acid	50 mili	57%	DEF	69%	BCD
		100 mili	42%	FG	19%	HI
	Prechilling 10 days		63%	CDE	97%	А
	Control treatment		50%	EFG	84%	AB
Mean	Boiling water	5 min	0	J	0	J
germination		10 min	0	J	0	J
time (MGT)	KNO3	0.01	4.385	BCDEF	4.543	BCDEF
		0.02	4.743	BCDE	4.63	BCDE
		0.03	5.242	В	3.72	CDEFG
	Thiourea	0.01	2.76	GH	4.795	BCD
		0.03	4.4	BCDEF	3.083	FGH
	Acetylsalicylic acid	50 mili	3.27	EFGH	5.132	BC
		100 mili	3.334	DEFGH	7.083	А
	Prechilling 10 days		1.944	HI	1.023	IJ
	Control treatment		3.546	DEFG	3.747	CDEFG
Germination	Boiling water	5 min	0	1	0	T
rate		10 min	0	1	0	1
	KNO₃	0.01	0.2298	EF	0.2206	F
		0.02	0.2111	F	0.2173	F
		0.03	0.1938	F	0.2703	DE
	Thiourea	0.01	0.364	С	0.2088	F
		0.03	0.2366	EF	0.08115	Н
	Acetylsalicylic acid	50 mili	0.3072	D	0.1958	F
		100 mili	0.3113	D	0.1427	G
	Prechilling 10 days		0.5235	В	0.9792	А
	Control treatment		0.2865	D	0.2698	DE

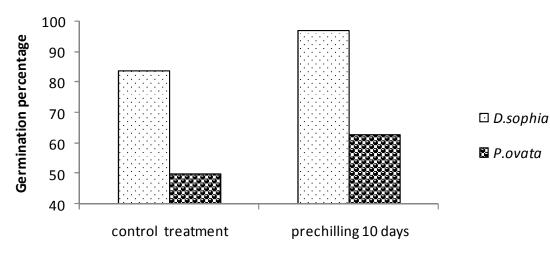
 Table 2. Comparison of mean different treatments on the germination characteristics of two species of medicinal *D. sophia and P. ovata*.

Means sharing the same letters do not differ significantly according to Duncan's multiple range tests at $P \le 0.05$.

In *P. ovate* seeds, prechilling and 0.3% KNO₃ showed positive and significant impact on impro-ving germination of seeds, while the effect of 0.1 and 0.2% KNO₃, 0.1 and 0.3% thiourea, and 50 and 100 mg/l acetylsalicylic acid, induced reduction of seed germi-nation. A significant decrease in germination percentage could be due to the effect of acetylsalicylic acid (100 mg/l) and thiourea (0.3%). Prechilling with KNO₃ 0.3% had the highest effect on improvement of germination percentage in the two medicinal species (Figure 1). It was revealed that boiling water had no effect on germination percentage of *D. sophia* and *P. ovate* (Table 1).

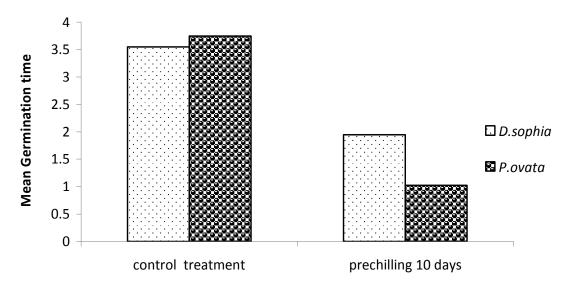
MGT of *D. sophia* increased when prechilling, as well as when 50 and 100 mg/l acetylsalicylic acid and thiourea

0.1% were applied but only MGT of prechilling showed significant difference with the rest. No remarkable decrease or increase in MGT was observed when 0.3% thiourea and 0.1, 0.2 and 0.3% KNO₃ were used but this characteristic decreased significantly when 0.3% KNO₃ was applied. MGT of *P. ovate* decreased due to the use of acetylsalicylic acid (50 and 100 mg/l), thiourea (0.1%) and KNO₃ (0.1 and 0.2%) but MGT of 100 mg/l acetylsalicylic acid showed significant reduction when compared with the rest treatments. Although prechilling, thiourea (0.3%) and KNO₃ (0.3%) influenced MGT, this characteristic significantly increased only when prechilling was used. Prechilling associated with 0.3% KNO3 were the best treatment to decrease MGT of the two medicinal



Treatment

Figure 1. Comparison of control treatment with prechilling in germination stimulation of two medicinal species, *D. sophia* and *P. ovata*. Prechilling treatment with 0.3% KNO₃ was the best treatments to increase germination.



Treatment

Figure 2. Comparison of control treatment with prechilling in the mean germination time of two medicinal species, *D. sophia* and *P. ovata.* Prechilling treatment with 0.3% KNO3 was the best treatments to decrease MGT.

species (Figure 2).

GR of *D. sophia* increased when prechilled, as well as when 50 and 100 mg/l acetylsalicylic acid were applied and only GR that resulted from prechilling showed a significant difference. The treatments, 0.1 and 0.3% thiourea and 0.1, 0.2 and 0.3% KNO₃ had significant positive effects on GR compared with the control treatment. Germination rate of *P. ovate* significantly increased when

prechilled, and when 0.3% KNO₃ was applied. But germination rate of *P. ovate* decreased when acetyl-salicylic acid (50 and 100 mg/l), thiourea (0.1 and 0.2%) as well as KNO₃ (0.1 and 0.2%) were applied. Reduction of germination rate in *P. ovate* under application of these treatments showed a significant difference when compared with control. Figure 3 shows comparison of GR in two understudy species affected by prechilling and control.

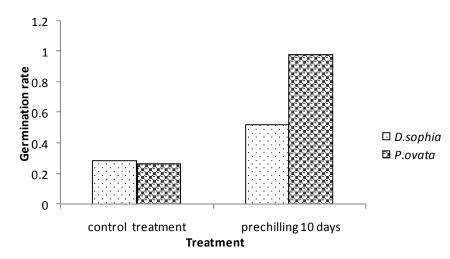


Figure 3. Comparison of control treatment with prechilling in germination rate of two medicinal species of *D. sophia and P. ovata.*

DISCUSSION

Seeds germination status depends on embryo growth potential or inhibitors (Koorneef et al., 2002). This potential depends on seed structure especially embryo structures (endosperm, pericarp and capsules) and affective factors on embryo growth. For example, hormones and environmental factors influence embryo growth (Benech et al., 1998; Mares, 2005). Based on current research results, treatments of prechilling, 0.1, 0.2 and 0.3% KNO₃ and 50 mg/l acetylsalicylic acid were effective in stimulating seed germination of *D. sophia*. Prechilling for 10 days was known to produce the best treatment. Bianco et al. (1984) is of the opinion that low temperatures may have influence on membrane permeability, due to the movement of gibberellin toward their activity places. El-Refaey and El-Dengawy, (2005) found that germination increase in seeds that were prechilled was related to increase of soluble proteins content. Sari et al. (1999) and Davazdah et al. (2005) tested the effect of prechilling on seed germination of some medicinal species like Echinaceae angustifolia, Lallemantia royleana, P. ovata, Plantago psyllium, Silybum mariamum and Cuminum cyminum. The results indicated that prechilling had a positive effect on germination of the mentioned species.

One reasons for the positive effect of chemical stimulators such as KNO_3 on seed germination of studied species is related to creating a balance between hormonal ratios in seed and reducing the growth preventable materials, like ABA.

Using 0.1 and 0.2% (KNO₃) did not have huge effect on germination of *P. ovata*. Derkan and Karssen (1993) explained that seed reaction against KNO₃ is related to sensitivity of seed. *D. sophia* had higher germination compared to *P. ovate* which may be due to its soft coat. Soft coat of *D. sophia* facilitate water absorption and the exchange of gas, thus, enhancing germination. Thiourea

caused reduction of seed germination in both species. This is may be due to the negative effect of osmotic potential of thiourea in high concentrations which could affect the environment. This result agrees with Mirzaei et al. (2009).

The stimulation effect of acetylsalicylic acid or salicylic acid on plant growth was confirmed by El-Wahed et al. (2006) on yellow maize plants and Emongor (2007) on cowpea plants. The effect of acetylsalicylic acid on endogenous phytohormones levels has been mentioned by Tompsett and Schwabe (1974).

El-Shraiybe and Hegazi (2009) reported that plants treated with ABA showed high level of ABA in seeds at harvest. The high levels of ABA induced seeds dormancy and subsequently prevent seeds sprouting in pods. The present results indicated that 100 mg/l acetylsalicylic acid significantly reduced germination percentage in both species.

Totally, according to our results, although KNO_3 (0.1 and 0.2%) and KNO_3 (0.3%) affected *D. Sophia* and *P. ovate,* respectively and increased their germination, prechilling is the best effective stimulator in germination improvement of *D. sophia* and *P. ovate.*

ACKNOWLEDGMENTS

We would like to thank Dr. V. Etemad, Head of the department of Forestry, for his support and help to prepare this work. This research was supported by The Center for Excellence of Sustainable Watershed Management (University of Tehran).

REFERENCES

Abd El-Wahed MSA, Amin AA, El-Sh M, Rashad (2006). Physiological effect of some bioregulators on vegetative growth, yield and chemical constituents of yellow Maize plants. World J. Agric. Sci. 2(2): 149-155.

- Benech RL, Giallorenzi M, Frank J, Rodrigvez V (1998). Termination of hull–imposed dormancy in developing barley grains is correlated with changes in embryonic ABA levels and sensitivity. Seed Sci. Res. 9: 39-47.
- Bewley JD, Black M (1994). Seeds: Physiology of Development and Germination. (N.Y., Plenum Press). 38: 165-193.
- Bianco J, Lassechere S, Bulard C (1984). Gibberellins in dormant embryos of *Pyrus malus* L. CV. Golden delicious. J. Plant Phys. 116: 185-188.
- Chiwocha SDS, Culter AJ, Abrams SR, Ambrose SJ, Yang J, Ross ARS, Kermode AR (2005). The ert1-2 mutation in *Arabidopsis thaliana* affects the abscisic acid, auxin, cytokinin and gibberellin metabolic pathways during maintenance of seed dormancy, moist chilling and germination. Plant J. 42: 35-45.
- Davazdah Emami S, Shahmansouri E (2005). The effect of Cold on seed germination of several species of medicinal, Articles summury of second congress medicinal plants, university of Shahed. p. 297.
- Derkan MPM, Karssen CM (1993). Effect of lighet and temperature on seed dormancy and gibberellins-stimulated germination in *Arabidopsis thaliana*: studies with gibberellins- deficient and in sensitive mutants. Physiol. Plant, 89: 360-368.
- Dinda K, Craker LE (1998). Growers guide to medicinal plants. HSMP press. Pub. Amherst.
- El-Shraiy AM, Hegazi AM (2009). Effect of Acetylsalicylic Acid, Indole-3-Bytric Acid and Gibberellic Acid on Plant Growth and Yield of Pea (*Pisum Sativum* L.). J. Aust. J. Basic Appl. Sci. 3(4): 3514-3523.
- Ellis RA, Roberts EH (1981). The quantification of age ing and survival in orthodox seeds. Seed Sci. Technol. 9: 373-409.
- El-Refaey FA, El-Dengawy (2005). Promotion of seed germination and subsequent seedling growth of loquat (*Eriobotrya japonica*, Lindl) by moist-chilling and GA3 applications. Sci. Horticult.105: 331-332.
- Emongor V (2007). Gibberellic acid (GA) influence on vegetative growth, nodulation and yield of cowpea (*Vigna unguiculata*. (L) walp, J. Agron. 6(4): 509-517.
- Gupta S, Agrrawal GG, Singh GP, Ghatak A (1994). Lipid lowering efficacy of psyllium hydrophilic mucilloid in non insulin dependent diabetes mellitus with hyperlipidemia. Ind. J. Med. Res. 100: 237-241.
- Hoareau L, DaSilva EJ (1999). Medicinal plants: a re-emerging health aid ISSN: 0717-3458, J. Biotechnol. 2: p. 2.
- KapInd AL, AV AM, Makdonald B, Sarmadnia GH (1997). Translation Seed Technology, University of Mashhad Jahad Publications, p. 288.
- Khan MA, Ahmed MZ, Hamid A (2006). Effect of sea salt and L-ascorbic acid on the seed germination of halophytes. J. Arid Environ. 67: 535-540.

- Koorneef M, Bentsink L, Hilhorst H (2002). Seed dormancy and germination. Plant Biol. 5: 33-36.
- Mares DJ (2005). Quarterly reports on plant growth regulation and activities of the PGRSA. 32nd Annual Conference. Plant Growth Regul. Soc. Am. 33(2): 78-89.
- Mirzaei AH, Zainali GH, Fathi A, Bordbar ZR (2009). Investigation of Influence Nitrate and Stratification treatments on *Dorema ammoniacum* (Apiaceae) in conditions of Isfahan.Articles summury of the first National Conference of Science and Technology Iran Seed, university of Gorgan. p. 279.
- MSTAT-C (1990). MSTAT-C a Microcomputer Program for the Design, Management and Analysis of Agronomic Research Experiments. Michigan State University, East Lansing, MI.
- Rezaeipoor R, Saeidnia S, Kamalinejad M (2000). The effect of *Plantago ovata* on humoral immune responses in experimental animals. J. Ethnopharmacol. 72(1-2): 283-286.
- Sari AO, MR Morales, JE Simon (1999). *Echinaceae angustifolia* an emerging medicinal. ASHS Press, Alexandria VA, pp. 490-493.
- Shanmugavalli M, Renganayaki PR, Menaka C (2007). Seed dormancy and germination improvement treatments in fodder sorghum. Journal published by ICRISAT, 3(1).
- Shariati M, Asmane T, Modares Hashemi M (2003). Investigation of The effect of different treatments on the seed dormancy break in *Achillea* plant. J. Res. Constr. 56: 2-8.
- Tompsett PB, Schwabe WW (1974). Growth Hormone Changes in *Chrysanthemum morifolium*. Ann. Bot. 38: 269-285.
- Trautwein EA, Reikhoff D, Erbersdobler HF (1997). The cholestrol lowerin effect of psyillium a source dietry fiber. Ernhrung-Umschau. 44: 214-216.
- Zargari A (2008). Medicinal plants, Tehran University Publications, 1: p. 1000.