Full Length Research Paper

Effects of rhizobia and plant growth promoting bacteria inoculation on germination and seedling vigor of lowland rice

M.A. Baset Mia^{1, 3}, Z.H. Shamsuddin¹ and Maziah Mahmood^{2*}

Accepted 19 May, 2010

Plant growth promoting rhizobacteria (PGPR) stimulate plant growth by producing phytohormone which enhances the growth and physiological activities of the host plant. Recently, legume bacteria (Rhizobium spp.) have been considered as a PGPR for legume as well as non-legumes and have the potential for growth stimulation. A laboratory experiment was conducted to observe the effect of PGPR and Rhizobial inoculation on seed germination, seedling emergence, growth and development of lowland rice variety MR219. The experiment was conducted under laboratory condition using filter paper in Petri dish. The design of the experiment was completely randomized (CRD) with six replicates. The PGPR strains UPMB10 (Bacillus sphaericus), Rhizobium strains SB16, UPMR1006 and UPMR1102 were used in the experiment. Seeds inoculated with those PGPR and Rhizobium strains and the Petri dish were kept in an incubator at 30 ± 2 °C for 120 h. The seeds germination and other related attributes were measured. The results suggested that inoculation significantly increased the seedling emergence, seedling vigor, root growth namely root length, root surface area and volume. Among the strains, UPMB10 performed better in seedling growth and strain UPMR1006 produced profuse hair in the radical. The results concluded that PGPR and Rhizobia strain can promote seed emergence and seedling attributes which benefits the early seedling establishment and consequently the crop growth and development.

Key words: *Rhizobium*, PGPR, seedling vigor, germination, rice.

INTRODUCTION

Rice (*Oryza sativa* L.) is the staple diet of over 40% of the world's population, making it the most important food crop (Hossain and Fischer, 1995). It is difficult to increase the production area as the cultivable lands in many countries are decreasing due to rapid urbanization. Therefore, it is

area which currently requires high input. The seed is one of the most important inputs for higher grain production and the necessity of quality seed is not to be eluded. Quality seed is required for rapid and synchronous seedling emergence, a pre-requisite for successful stand, establishment and uniform plant growth and development. Vigorous seedling growth is important for the successful establishment of rice and other crops. Plant growth promoting rhizobacteria, microbial inoculants have been used for plant growth and development in different leguminous and non-leguminous crops for several decades (Bashan, 1998). Investigations in several

necessary to increase the production capacity per unit

Abbreviations: PGPR, Plant growth promoting bacteria; **GA,** gibberellins; **GEA,** growth enhancing activities; **IAA,** indole-3-acetic acid; **BNF,** biological nitrogen fixation; **CSE,** coefficient of seedling emergence.

¹Department of Land Management, Faculty of Agriculture, Universiti Putra Malaysia ,43400 UPM, Serdang, Selangor DE, Malaysia.

²Department of Biochemistry Faculty of Biotechnology & Bimolecular Sciences Universiti Putra Malaysia 43400 UPM, Serdang, Selangor DE, Malaysia.

³Department of Crop Botany Bangabandhu Sheikh Mujibur Rahman Agricultural University Gazipur 1706, Bangladesh.

^{*}Corresponding author. E-mail: maziahm@biotech.upm.edu.my.

Table 1. Effect of different rhizobial and PGPR inoculation on the percentage of seed germination of lowland rice variety MR219 after 120 h of inoculation.

Treatments	% Germination after 120 h
Control	86.67 a
B. sphaericus (UPMB10)	84.00 a
Rhizobium sp (SB16)	86.67 a
Rhizobium sp. (UPMR1006)	86.00 a
Rhizobium sp.(UPMR1102)	85.33 a

Means having same letter in a column are not significantly different at 5% level of significance.

countries have shown that growth of rice seedling was enhanced by inoculation with plant growth promoting microorganisms which led to increased grain and straw yield and increased the efficiency of fertilizer-N. The capacity of microorganisms to stimulate germination and improve development of plants has been adapted for *in vitro* and *in vivo* conditions of some agricultural and ornamental plants (Ayyadurai et al., 2006; Biswas et al., 2000; Noel et al., 1996; Wilkison et al., 1994; Tsavkelova et al., 2007).

Plant growth stimulators are applied to improve seed germination, seedling vigor and plant development. Investigations in several countries have shown that rice seedling growth was enhanced by following inoculation with plant growth promoting microorganisms, leading to increased grain, straw yield and enhancement of the efficiency of fertilizer-N. The inoculation of seeds or seedlings with microorganisms has been adopted as a method of modifying microbial populations around crop plants to promote both development and yield. The stimulation of seedling development by bacteria has been attributed to the production of biologically active compounds. The major limitation to a more widespread use of seed germination has generally been the variability in effects in both field and laboratory studies.

Some reports have demonstrated the role of rhizobia in promoting growth of non-legumes following inoculation but little is known about the mechanism(s) involved. Probable mechanisms increase root growth that favor higher nutrient uptake. Enhanced seed emergence and consequently vigor seedlings are also influenced by PGPR inoculation. Inoculated PGPR produced IAA in the presence of seed exudates that might have triggered faster germination. Significant increases in crop yields following application of PGPR have been documented under diverse field conditions (Bashan, 1998; Mia et al., 2005). Recent advances in symbiotic Rhizobium-legume interactions at the molecular level and the ability to introduce new genes into rice through genetic transformations have created an excellent opportunity to investigate the possibilities for growth promoting activities in rice. Yanni et al. (2001) and Sheng and Huang (2001) found that the benefits of this association which leads to

greater production of vegetative and reproductive biomass was more likely due to rhizobial modulation of the plant root architecture. Recent research identified the existence of true rhizobial endophytes of rice plants. Research should not ignore the potential to improve rice production through rhizobial inoculation via mechanisms that do not involve biological nitrogen fixation (BNF). It is well-established that many soil and plant-associated bacterial groups are able to synthesize phytohormones (Salmeron et al., 1990; Atzorn et al., 1988; Bastian et al., 1998). Many of these bacteria can produce and excrete in their cultures more than one hormone type; *Rhizobium* isolates synthesize gibberellins (GA) and auxin (Atzorn et al., 1988), Azotobacter spp. synthesizes GA, auxin and cytokinins (Salmeron et al., 1990) and Acetobacter and Herbaspirillum isolates synthesize indole-3-acetic acid (IAA) and GA (Bastian et al., 1998). The growth enhancing activities (GEA) of bacterial inoculants on crop plants may be performed in various ways; as bio-control, induction of the inoculated plant as disease resistance N₂ fixation, solubolization of precipitated chemicals (Subba Rao, 1985) and/or production of phytohormone (Tien et al., 1979). Zahir et al. (2004) found increased root elongation, root dry weight, shoot elongation and shoot dry weight in wheat by the inoculation of Rhizobium. Two endophytic strains of Rizobium leguminosarum bv. Trifolii increased grain yield of rice by 10 - 45% over a wide range of N supply in a field experiment (Yanni et al., 1997). However, research works have not been undertaken on the effect of rhizobial and PGPR inoculation on germination and seedling vigor of rice. Hence, the present study was undertaken to observe the effect of rhizobial and PGPR inoculation on the germination attributes and seedling vigor of rice.

MATERIALS AND METHODS

The experiment was conducted at the Soil Microbiology Laboratory, Department of Land Management, Faculty of Agriculture, Universiti Putra Malaysia, Malaysia. The cultivar of rice (*O. sativa* L.) used in this study was MR219. The seeds were collected from the Malaysian Agricultural Research and Development Institute (MARDI), Malaysia.

Plant growth promoting bacteria

The rhizobial and PGPR strains used were collected from the Soil Microbiology Laboratory, Department of Land Management, Universiti Putra Malaysia, Malaysia. The design of the experiment was completely randomized with six replications (Table 1).

Inocula preparation

Strains were grown in yeast manitol broth (YMB) (Summesegaron and Hoben, 1994) and nutrient broth. Exponentially growing cells in shaken broth culture were inoculated. Rice seeds were surface sterilized by 100% ethanol in an Erlenmeyer flask and were treated with 1% Na hypochlorite (Clorox) for 2 min followed by six times washing with sterile water. After that, the seeds were soaked in various rhizobial or PGPR broths. Seeds soaked in normal broth

were treated as control. Twenty five seeds of both inoculated and controls were put in sterilized Petri dishes containing filter paper (Whatman # 102) and the Petri dishes were kept in an incubator at 30 °C for 120 h.

Seedling emergence test

After soaking, the air-dried seeds were used for germination and the seedling percent emergence was calculated with the following formula:

Speed of germination

Copeland (1976) considered both vigor index and co-efficient of germination as measures for speed of germination. The germinated seedlings were counted at an interval of 24 h for 5 days and the speed of germination of seed was monitored. Vigor index, coefficient of germination and germination index were calculated using following formula (Copeland, 1976):

Coefficient of emergence (%) =
$$\frac{100(A_1 + A_2 + A_3 + \cdots + A_X)}{A_1T_1 + A_2T_2 + \cdots + A_XT_X} \times 100$$

Where, A = number of seed germinated, T = time corresponding to A and x = counting number (1, 2, 3 ...nth).

Where, Ti = ith number of days after sowing, Ni = ith number of seeds emergence, and S = total no. of seed used.

Plumule and radical length were measured by a foot scale and root surface area, root volume and total root length were measured by a root image scanner (Model: WinRhizon-Analysis for Root, Regent Instruments Inc.). The roots and shoots were separated and kept in an electric oven at 48°C for 72 h to get a constant dry weight. Seedling vigor index was measured according to the modification of Baki and Anderson (1973).

Statistical analysis

Treatments were arranged in a randomized design, the mean, standard error analysis of variance and the LSD were calculated by using SAS package, Version 9.0 (SAS Institute Inc., 2006). Means were compared using the Duncan Multiple Range Test at 5% level.

RESULTS

Effect of different inoculation practices on the seed germination and seedling vigor of rice variety MR219 are described and discussed here.

Seedling emergence percentage

Seedlings that emerged protruding around 2 mm were

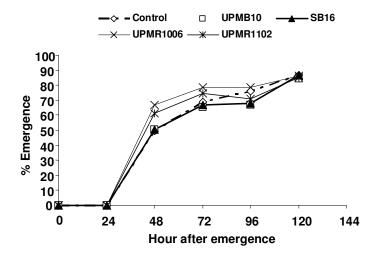


Figure 1. Effect of different rhizobial and PGPR inoculation on % seed emergence of rice.

considered as emergence that was continued for a period of 120 h. It was evident that seedling emergence was influenced by different types of inoculation (Figure 1). Initially, the treatments did not show any differences in emergence however, at 48 to 96 h after inoculation, seeds inoculated with UPMR 1006 and UPMR 1102 showed higher percent emergence compared to others. Finally, both control and inoculated seeds showed similar percent emergence.

Emergence index

The seedling emergence index increased with time (Figure 2). There were no significant differences between inoculated and un-inoculated seeds.

Coefficient of seedling emergence (CSE)

The CSE could not show any differences among the treatments (Figure 3). However, *Rhizobium* strains UPMR1006 and UPMR1102 showed slightly higher CSE values.

Vigor index

The seedling vigor index was calculated based on the dry matter production. Inoculation significantly influenced the seedling vigor and the highest value was found in the seeds when it was inoculated with *B. sphaericus* strain UPMB10 (Figure 4). However, the strain SB16 showed the lowest value.

Seedling growth

Application of PGPR did not influence the seedling shoot

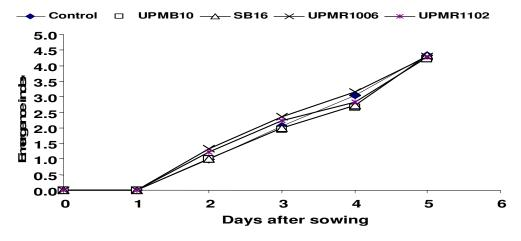


Figure 2. Effect of different rhizobial and PGPR inoculation on seed emergence index of rice.

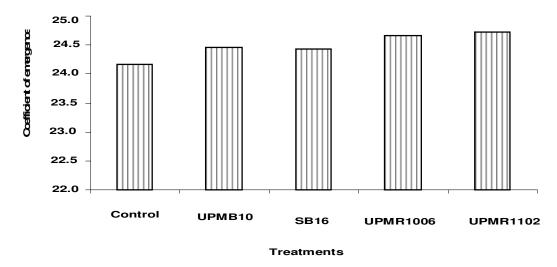


Figure 3. Effect of different rhizobial and PGPR inoculation on coefficient of emergence of rice.

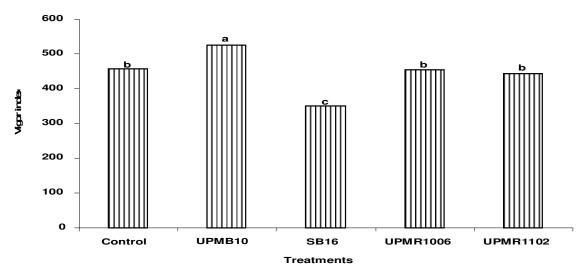


Figure 4. Effect of different rhizobial and PGPR inoculation on seedling vigor of rice.

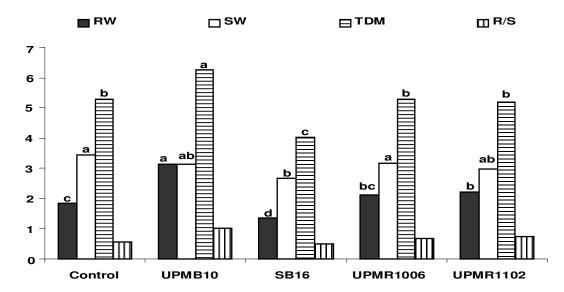


Figure 5. Effect of different rhizobial and PGPR inoculation on root and shoot growth of rice.

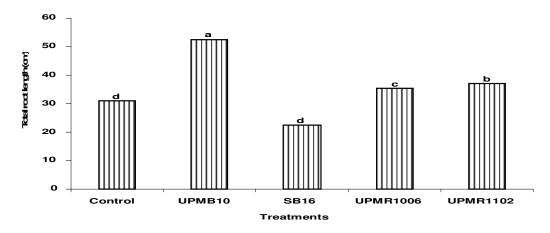


Figure 6. Effect of different rhizobial and PGPR inoculation on total root length of rice.

growth; length and dry weight. The control possessed higher shoot weight compared to strain SB16 (Figure 5). However, root length and weight were significantly influenced due to inoculation by PGPR (Figure 6). Seeds inoculated with UPMB 10 resulted in the highest total root length followed by UPMR 1102 and UPMR1006. Similarly, the earlier strain influenced the production of the highest root weight and consequently the total dry matter content. The ratio of root to shoot was also influenced due to PGPR inoculation where UPMB10 produced the highest root shoot ratio as compared to others.

Root volume and surface area

The root volume and surface area were determined by

root image scanner. The results revealed that inoculation had positive effect on the production of root surface area and volume (Figures 7 and 8). The strain UPMB10 produced the highest surface area and similarly, the root volume. However, the strain SB16 recorded the lowest root volume and surface area.

DISCUSSION

The present study revealed that significant improvement was made on seedling emergence and seedling vigor due to PGPR inoculation. Higher vigor seeds are prerequisite for better establishment of seedling. Seed vigor and viability are important components influencing seedling establishment, crop growth and productivity (McDonald and Copeland, 1997). Although, percent germination was not Influenced but other parameters

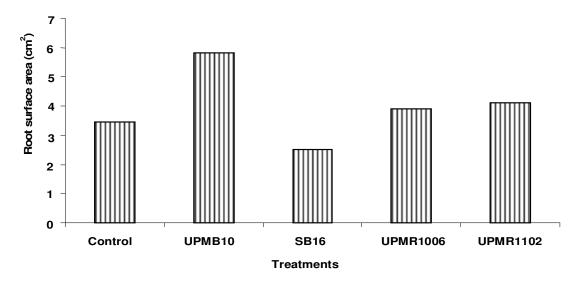


Figure 7. Effect of different rhizobial and PGPR inoculation on root surface area of rice.

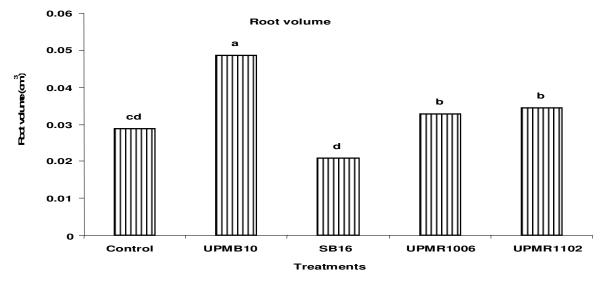


Figure 8. Effect of different rhizobial and PGPR inoculation on root volume.

were affected due to inoculation. The reason behind this is that rice seed actually do not have any germination problem, after a certain period the seeds were germinated with a minimum failure. The increases of seed germination percentage and seedling shoot length were considered typical gibberellins-like responses. They mimic the effect of exogenous GA_3 application. Initially, inoculated plants showed higher emergence which might be due to the production of phytohormone as phytohormone influences seed germination. During cereal seed germination, α -amylase in the aleurone layer plays an important role in hydrolyzing the endosperm starch into metabolizeable sugars, which provide the energy for growth of roots and shoots (Akazawa and Hara-

Mishimura, 1985; Beck and Ziegler, 1989). Physiological and biochemical studies have revealed that α-amylase expression in the aleurone layers occurs as follows: first, active gibberellins (GA) biosynthesis commences in the embryo and the gas is transported from the embryo to the aleurone layer (Fincher, 1989). Consistent with this observation, Barbieri et al. (1991) described the ability of PGPR to modify root growth in grasses through phytohormone production and Burdman et al. (1996) reported a similar effect by inoculation of legume seedlings with *Azospirillum* sp. This interpretation is in line with well-known characteristics of certain phytohormone to elicit stimulatory plant growth response within a narrow window of low concentration, outside of which the plant is

either unresponsive or inhibited (Esashi, 1991; Jackson, 1991). Induction of longer roots with increased number of root hairs and root laterals is a growth response attributed to IAA production by other rhizobacteria. PGPR inoculation produced high quality seedling and ultimately had influence on higher growth and development of rice plant. Noel et al. (1996) reported significant enhancement of early seedling root growth in non-legumes by seed inoculation with R. leguminosarum and attributed this effect to bacterial phytohormone production. The consistently higher DM accumulation by rice seedling due to inoculation with rhizobial strains UPMR1006 and UPMR1102 on rice roots, their longevity is nevertheless adequate to trigger plant growth stimulation and vigor of young seedlings that they carryover to produce more productive plants, resulting in higher yields at maturity (Biswas et al., 2000). It has been demonstrated that strains R. leguminosarum bv. Trifolli strain E-11 has been reported to have a good effect on rice (Yanni et al., 2001) due to production of IAA (Dazzo et al., 2000). Vigor index determines the state of the health of seedling and ultimately the state of the productivity of the plant. The higher the vigor index the better will be the yield of the plant.

Conclusions

The results of this study concluded that PGPR and rhizobial inoculation increased the seed emergence, seedling vigor and seedling root attributes. Seeds inoculated with UPMB10 showed better performance in respect of seedling growth although percent germination was not influenced. Similarly, seeds inoculated with UPMR 1006 produced plenty of root hairs after 48 h of inoculation. In conclusion, the results suggested that simultaneous screening of PGPR for seedling establishment under pot and field experiment is a good tool to select effective PGPR for biofertilizer development biotechnology.

REFERENCES

- Akazawa T, Hara-Mishimura I (1985). Topographic aspects of biosynthesis, extracellular section and intracellular storage of proteins in plant cells. Ann. Rev. Plant Physiol., 70: 441-472.
- Atzorn R, Crozier A, Wheeler CT, Sandberg G (1988). Production of gibberellins and indole-3-acetic acid by Rhizobium phaseoli in relation to nodulation of *Phaseolus vulgaris* roots. Planta., 175: 532-538
- Ayyadurai N, Ravindra Naik P, Sreehari Rao M, Sunish Kumar R, Samrat SK, Manohar M, Sakthivel N (2006). Isolation and characterization of a novel banana rhizosphere bacterium as fungal antagonist and microbial adjuvant in micropropagation of banana. J. Appl. Microbiol. 100: 926-937.
- Baki AAA, Anderson JD (1973). Vigor determination in soybean seed by multiple criteria. Crop Sci., 13: 630-633.
- Barbieri P, Baggio C, Bazzicalupo M, Galli E, Zanetti G, Nuti M (1991). *Azospirillum*-gramineae interaction: effect on indole acetic acid, Dev. Plant Soil Sci., 48: 161-168.
- Bashan Y (1998). Inoculants of plant growth promoting rhizobacteria for

- use in agriculture. Biotechnol. Adv., 16: 729-770.
- Bastian F, Cohen A, Piccoli P, Luna V, Baraldi R, Bottini R (1998). Production of indole-3-acetic acid and gibberellins A1 and A3 by *Acetobacter diazotrophicus* and *Herbaspirillum seropedicae* in chemically-defined culture media. Plant Growth Regul., 24: 7-11.
- Beck E, Ziegler P (1989). Biosynthesis and degradation of starch in higher plants. Annu Rev Plant Physiol. Plant Mol. Biol., 40: 95-117.
- Biswas JC, Ladha JK, Dazzo FB (2000). Rhizobia inoculation improves nutrient uptake and growth of lowland rice. Soil Sci. Soc. Amer. J., 64: 1644-1650.
- Burdman S, Volpin H, Kigel J, Kapulnik Y, Okon Y (1996). Promotion of nodulation and growth of common bean (*Phaseolus vulgaris* L.), Soil Biol. Biochem. 29: 923-929.
- Copeland LO (1976). Principals of Seed Science and Technology. Burgess publishing company, Minnaeapolis, Minnesofa. pp. 164-165.
- Dazzo FB, Yanni YG, Rizk R, De Bruijn FJ, Rademaker J, Squartini A, Corich V, Mateos P, Marti´nez-Molina E, Vela´zquez E, Biswas JC, Hernandez RJ, Ladha JK, Hill J, Weinman J, Rolfe BG, Vega-Herna´ndez M, Bradford JJ, Hollingsworth RI, Ostrom P, Marshall E, Jain T, Orgambide G, Philip-Hollings-worth S, Triplett E, Malik KA, Maya-Flores J, Hartmann A, Umali-Garcia M, Izaguirre-Mayor ML (2000). Progress in multinational collaborative studies on the beneficial association between Rhizobium leguminosarum bv. trifolii and rice. In J.K. Ladha and P.M. Reddy (ed.) The quest for nitrogen fixation in rice. IRRI, Los Banos, Philippines. p.5.
- Esashi Y (1991). Ethylene and seed germination. *In* A.K. Matto and J.C. Suttle (ed) The plant hormone ethylene. CRC Press, Boca Rato, FL. pp. 133-157.
- Fincher GB (1989). Molecular and cellular biology association with endosperm mobilization in germination cereal grains. Plant Mol. Biol. 40: 305-346.
- Hossain M, Fischer SK (1995). Rice research for food security and sustainable agricultural development in Asia: achievements and future challenges. Geo J. 35: 286-298.
- Jackson MB (1991). Ethylene in root growth and development. In Matto AK. Suttle JC (ed) The plant hormone ethylene. CRC Press, Boca Rato, FL. pp. 159-181.
- McDonald MB, Copeland L (1997). Seed production: Principles and Practices. Chapman and Hall, New York, NY. p. 249
- Mia MAB, Shamsuddin ZH, Zakaria W, Marziah M (2005). High-yielding and quality banana production through plant growth promoting rhizobacterial inoculation. Fruits: 60: 179-185.
- Noel T, Sheng C, Yost C, Pharis R, Hynes M (1996). Rhizobium leguminosarum as a plant growth promoting rhizobacterium: direct growth promotion of canola and lettuce, Can J. Microbiol. 42: 279-283.
- Salmeron V, Martinez-Toledo MV, Gonzalez-Lopez J (1990). Nitrogen fixation and production of auxins gibberellins and cytokinins by an *Azotobacter chrococcum* strain isolated from the root of *Zea mays* in the presence of insoluble phosphate. Chemosphere 20: 417-422.
- SAS (2006). Version 9.0. SAS/STAT. *Guide to Personal Computers*. SAS Institute Inc., Cary, North Carolina. Sheng XF, Huang WY (2001). Physiological characteristics of strain NBT of silicate bacterium. Acta Pedologica Senica, 38(4): 569-574.
- Summesegaron P, Hoben HJ (1994). Handbook of Rhizobiua: Methods in Legume-Rhizobium Technology, Springer Verlag, New York, Berlin. pp 1-6, 259-264, 333-341, 366-369.
- Subba Rao NS (1995). Nitrogen fixation in free-living and associative symbiotic bacteria. Soil Microorganisms and Plant Growth. Oxford and IBH Publishing Co. Pvt. Ltd.
- Tien TM, Diem HG, Gaskins MH, Hubbel DH (1979). Plant growth substances produced by *A. brasilense* and their effects on the growth of pearl millet (*Pennisetum americanum* L.). Appl. Environ. Microbiol. 37: 1016-1024.
- Tsavkelova EA, Cherdyntseva TA, Botina SG, Netrusov AI (2007). Bacteria associated with orchid roots and microbial production of auxin. Microbiol. Res., 162: 69-76
- Yanni YG, Rizk RY, Corich V, Squatini A, Ninke K, Philip-Hollingsworth S, Orgambide G, De Bruijin FD, Stoltzfus J, Buckley D, Schmidt TM, Mateos PF, Ladha JK, Dazzo FB (1997). Natural endophytic associations between *Rhizobium leguminosarum* bv. *trifoli* and rice roots and assessment of its potential to promote rice growth. Plant

Soil. 194: 99-114.

Yanni YG, Rizk RY, El-Fattah FKA, Squartini A, Corich V, Giacomini A, de Bruijn F, Rademaker J, Maya-Fores J, Ostrom P, Vega-Hernandez M, Hollingsworth RI, Martinez-Molina E, Mateos P, Velaquez E, Woperis J, Triplett E, Umali-Garcia M, Anarna JA, Rolfe BG, Ladha JK, Hill J, Mujoo R, Ng PK, Dazzo FB (2001). The beneficial plant-growth promoting association of *Rhizobium leguminosarum* bv. Trifolii with rice roots. Aust. J. Plant Physiol., 28: 845-870.

Zahir ZA, Arshad A, Frankenberger WT (2004). Plant growth promoting rhizobacteria: Application and prospectives in agriculture. Adv. Agron. 81: 97-168.