academicJournals

Vol. 13(37), pp. 3797-3804, 10 September, 2014 DOI: 10.5897/AJB2014.14053 Article Number: 090897647390 ISSN 1684-5315 Copyright © 2014 Author(s) retain the copyright of this article http://www.academicjournals.org/AJB

African Journal of Biotechnology

Full Length Research Paper

Sensory, physicochemical and microbiological characteristics of Greek style yogurt flavored with pequi (*Caryocar Brasiliense*, Cambess)

Silva, B. S.¹, Resende, S. R.¹, Souza, A. K¹, Silva, M. A. P.^{1*}, Plácido, G. R.¹ and Caliari, M.²

¹Unit of Animal Science, Federal Institute Goiano - Campus Rio Verde, Rodovia Sul Goiana, Km 01, Caixa Postal 66, CEP 75901-970, Rio Verde, Goiás, Brazil.

²School of Veterinary and Animal Science, Federal University of Goiás, Food Research Center, Campus II da UFG, Rodovia GO-080 (saída para Nova Veneza), CEP 74001-970, Goiânia, Goiás, Brazil.

Received 17 July, 2014; Accepted 2 September, 2014

The aim of this study was to develop Greek yogurt flavored with pequi and to assess its physicochemical and microbiological characteristics, as well as its shelf-life, sensory acceptance and purchase intent. Four yogurt formulations were prepared: no addition of Pequi pulp (control - treatment 1), 1% pequi pulp (treatment 2) 2% pequi pulp (treatment 3) and 3% pequi pulp (treatment 4). The levels of fat, moisture and ash showed no difference between formulations. For protein, Greek style yogurt with 2% pequi pulp showed the highest values. Clear yellowish color was observed in yogurts, with a tendency to red and green. All yogurt samples prepared with up to 22 days of storage showed pH and acidity values in accordance with Brazilian legislation. Microbiologically, yogurts were stable and with satisfactory sanitary conditions for consumption. Greek style yogurt flavored with pequi is a good food alternative, because in addition to market innovation, it has high nutritional value and good acceptance by consumers.

Key words: Fruits from the cerrado region, sensory acceptance, concentrated yogurt, fruit pulp, physicochemical characteristics.

INTRODUCTION

Consumers have shown preferences for healthy and innovative foods due to health concerns. The quality of food products and their influence on human nutrition and health deserve a prominent place in the scientific community (Lazaro Filho et al., 2007).

In this context, yogurt stands out, which is a milk derivative, obtained by fermentation produced by symbiotic cultures such as *Lactobacillus delbrueckii*

*Corresponding author. E-mail: marcotonyrv@yahoo.com.br. Tel: +055 (64) 8122-1172.

Author(s) agree that this article remain permanently open access under the terms of the <u>Creative Commons Attribution License 4.0</u> International License



Figure 1. Pequi fruit (1) and Greek style yogurt (2).

subsp. *Bulgaricus* and *Streptococcus thermophilus* (Leal et al., 2013).

Machado et al. (2012) reported that the consumption of yogurt has increased and attributed this to benefits such as facilitated absorption of calcium, phosphorus, iron and the action of proteins and digestive enzymes.

Considered as an intermediate product between traditional fermented milks and non-matured cheeses with high moisture content such as quark, boursin and petit suisse cheeses, concentrated yogurt is produced in several countries with different names: labneh (East), skyr (Island), shrikhand (India) and Greek style yogurt (Greece and Brazil) (Ramos et al., 2009).

Greek style yogurt is a thick, creamy and semi-solid product due to the high concentration of total solids obtained by coagulation and decrease of milk pH added of soluble solids and other food substances and submitted to acid fermentation through the action of specific microorganisms for periods of time longer than traditional yogurts.

The sensory characteristics of yogurts may be improved by adding flavorings and fruit pulps, providing a distinctive combination of lactic acid flavor and fruit flavor (Miguel et al., 2010). Fruits from the cerrado region of Brazil have become an option for adding value to yogurts due to their high nutritional value and sensory attractives such as, color, flavor and unique and intense aroma (Almeida et al., 2008).

Although the consumption of fruits from the cerrado region has grown substantially in recent times, they are still not commercially exploited, either by lack of knowledge or lack of incentives for their commercialization and market consolidation. Their use in cooking has aroused interest in many segments of society such as farmers, industry, research institutions and health and food agencies (Oliveira et al., 2008).

Caryocar Brasiliense, Cambess is a fruit of high nutritional value, rich in vitamins A, E, C, fatty acids, phosphorus, potassium and magnesium, which are substances responsible for the proper functioning of the body (Sousa et al., 2012).

The golden yellow pulp of pequi provides an attractive color in Brazilian cuisine, enjoyed by much of the population mainly due to the peculiarities of the exotic flavor, and characteristic strong aroma present in the fruit.

The production of concentrated yogurt using fruits from the cerrado region is still inexistent and can add greater value to the final product, allowing an alternative income to producers, also contributing to higher consumption of fruits from this region.

The aim of this study was to develop Greek style yogurt flavored with pequi and to assess its physicochemical and microbiological characteristics, as well as its shelflife, sensory acceptability and purchase intent.

MATERIALS AND METHODS

This project was submitted to the Ethics Research Committee of the Federal Institute of Education, Science and Technology of Goiás, Brazil and approved under Protocol n^o. 020/2013.

Ingredients and cultures

Refrigerated bovine milk, 10% of powdered whole milk per 1000 mL, 12% of sucrose per 1000 mL, starter cultures and cooked pequi pulp (Figure 1) were used for the development of Greek style yogurt (Figure 1). Refrigerated milk was obtained from the

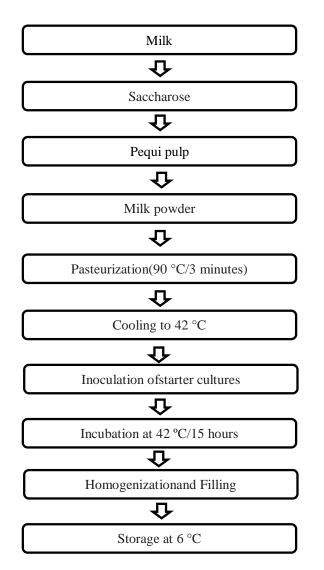


Figure 2. Production flowchart of Greek style yogurt added of pequi pulp.

Department of Livestock, Goiás Federal Institute - Rio Verde Campus - GO, with 2.91% protein, 3.47% fat, 3.99% lactose, 11.35% total dryextract, 7.88% nonfat dryextract, 599 thousands CS/mL somatic cell countand and 781 thousands CFU/mL total bacterial count. Due to the fact that processing involves heat treatment step (pasteurization), which aims to eliminate pathogenic and spoilage microorganisms, it was possible to use milk without any risk to the final product. The fulfillment of this step minimizes the exposure of consumers to high risks of contamination by a variety of pathogenic microorganisms present in the raw material (Fai et al., 2009).

Powdered whole milk and sucrose were purchased at a local market in Rio Verde, GO. The starter culture used was obtained by pricking whole commercial yogurt containing pro-symbiotic cultures of *S. thermophilus* and *L. delbrueckii* subsp. *Bulgaricus*. Pequi pulp was obtained from fruits harvested in farm located at the municipality of Lagoa Santa, MG. The fruits were selected, cleaned in a 200 ppm sodium hypochlorite solution, peeled and manually pulped using previously sanitized stainless knives.

After pulping, pequi pulp was submitted to cooking at a ratio of 1:3 (pequi pulp: mineral water) for 120 min, homogenized in an industrial blender and sieved. The pequi pulp used presented 1.57% protein, 75.15% moisture, 0.32% ash, ether extract 16.76%, total soluble solids 17.00, pH 6.00, acidity 0.08% citric acid, 61.70 luminosity, 13.98 red coloration and 56.81 yellow coloration.

Yogurt processing

Figure 2 shows the production flowchart of Greek style yogurt added of pequi pulp. Four yogurt formulations were prepared: No addition of pequi pulp (control - treatment 1), 1% pequi pulp (Treatment 2), 2% pequi pulp (Treatment 3) and 3% pequi pulp (Treatment 4).

Greek style yogurt was experimentally developed in the Food Engineering Unit, Federal Institute of Goiás - Rio Verde Campus, GO.

Refrigerated milk was added to sucrose, powdered milk and pequi pulp (treatments 2, 3 and 4), homogenized and submitted to pasteurization at temperature of 90°C for 3 min. Then, it was then cooled to 42°C and added to starter culture, followed by homogenization. After the addition of the culture, the milk was kept at 42°C in BOD (refrigerated incubator) for 15 consecutive hours. After the incubation period, the curd was transferred to polyethylene pots (250 mL) and stored under refrigeration at temperature of 6°C for eight days for analyses.

Physicochemical analyses

Pequi pulp was submitted to the following analyses: moisture, pH, titratable acidity, lipids, protein, ash and soluble solids content, which were determined in accordance with the Association of Official Agricultural Chemists (AOAC, 2000) and analysis of color in colorimeter (ColorQuest II, Hunter Lab Reston, Canada) and the results were expressed in L *, a * and b *, where, L * values (brightness) can vary from black (0) to white (100), chroma a * from green (-60) to red (+ 60), and chroma b * from blue (-60) to yellow (+60), as reported by Paucar - Menacho et al. (2008).

The analyses of chemical composition were determined by differential absorption of the infrared waves milk components, using equipment Milkoscan 4000 (Foss Electric A/S. Hillerod, Denmark). Somatic cells count (SCC) whose principle is based on flow cytometry was performed using equipment Fossomatic 5000 Basic (Foss Electric A/S. Hillerod, Denmark) and total bacterial count (TBC) through the device Bactoscan FC (Foss Eletric A/S. Hillerod, Denmark), of refrigerated bovine milk were performed at the Laboratory of Milk Quality, Research Center at the School of Veterinary and Animal Science, Federal University of Goiás.

Greek style yogurt flavored with pequi was analyzed for moisture, protein, ash, and fat by AOAC (2000) and color on the eighth day of storage.

The shelf-life of each yogurt formulation was evaluated in the first day and after 8, 15, 22 and 29 days of storage regarding analysis of pH using a digital potentiometer (Quimis) previously calibrated with pH 4.0 and 7.0 buffer. Titratable acidity was determined according to AOAC (2000) and expressed as percentage (%) of lactic acid. All analyses were performed in triplicate.

Microbiological analyses

Microbiological analyses were performed on pequi pulp and Greek style yogurt flavored with pequi on the fifth day of storage in order to verify the quality of yogurts using plating technique for the count

Parameter	Treatment				OV (0()	E
	1	2	3	4	CV (%)	F value
Protein (%)	5.66 ± 0.21 ^{ab}	5.46 ± 0.29^{ab}	6.14 ± 0.46^{a}	5.34 ± 1.02 ^b	10.40	3.2*
Fat (%)	5.89 ± 0.60^{a}	6.44 ± 0.88^{a}	6.44 ± 0.88^{a}	6.44 ± 0.53^{a}	11.75	1.27 ^{ns}
Moisture (%)	72.60 ± 0.14^{a}	68.3 ± 10.48 ^a	77.86 ± 11.6 ^a	73.46 ± 0.76^{a}	10.71	2.24 ^{ns}
Ash (%)	1.24 ± 0.09^{a}	1.23 ± 0.16 ^a	1.23 ± 0.11 ^a	1.15 ± 0.11 ^a	9.96	1.08 ^{ns}
L*	83.72 ± 0.72^{a}	82.62 ± 0.4^{5b}	82.02 ± 0.22 ^c	81.49 ± 0.58 ^d	0.64	241.27**
a*	-0.67 ± 0.33 ^c	-0.42 ± 0.14^{b}	0.33 ± 0.17 ^a	0.24 ± 0.21^{a}	-171.18	344.38**
b*	5.36 ± 0.95^{d}	9.14 ± 0.21 ^c	11.39 ± 0.55 ^b	12.93 ± 0.50 ^a	6.33	2063.80**

Table 1. Physicochemical analyses of Greek style yogurt flavored with pequi.

Averages in the same row followed by the same letter do not differ. **Significant at 1% probability. *Significant at 5% probability. ^{ns}not significant

of molds and yeasts, as well as mesophilic, psychrotrophic and coliforms at 30°C, according to methodology recommended by Silva and Junqueira (2001).

Sensory analysis

The sensory acceptance of Greek style yogurt flavored with Pequi was assessed at the Laboratory of Sensory Analysis - Food Engineering Unit, Federal Institute Goiás - Rio Verde Campus, GO.

The samples were evaluated by 78 untrained panelists, consumers or not of yogurt and within the age group of 18-53 years. Acceptance testing was carried out in individual booths.

The four samples were served in 50 mL disposable cups previously coded with random three-digit numbers and presented under ambient light. The panelists evaluated the samples using a 5-point hedonic scale, ranging from 1 (dislike) to 5 (liked), indicating how much they liked or disliked samples of Greek style yogurt flavored with pequi.

To better understand the likely consumers of the yogurt developed, panelists were requested to answer a structured questionnaire on the purchase intention of Greek style yogurt with pequi.

Statistical analysis

The results of physicochemical analyses and acceptance test of Greek style yoghurt were obtained using a completely randomized design (CRD), in triplicate with three replicates for all analyses and submitted to analysis of variance (ANOVA) and Tukey's test with significance level of 5% using the Sisvar Software (Ferreira, 2003).

For the results of physicochemical analyses of raw materials (milk and cooked pequi pulp), descriptive statistical analysis was used.

The results of the shelf- life and purchase intent study were submitted to analysis of variance and regression through Microsoft Excel 2010.

RESULTS AND DISCUSSION

The results of physicochemical analyses of Greek style yogurt flavored with pequi are shown in Table 1. As

shown in Table 1, the protein values of yogurts ranged from 5.34 to 6.14%. Greek style yogurt with 2% pequi pulp (treatment 3) had higher protein content (6.14%), significantly differing ($p \le 0.05$) from Treatment 4 (3% pequi pulp). The protein contents in this study were higher than those obtained by Medeiros et al. (2009) in different jackfruit yogurts (4.83 and 4.97%) but in accordance with Brazilian legislation, which establishes minimum protein contents in yogurt of 2.90% (Brasil, 2000).

No significant difference (p > 0.05) in parameters fat, moisture and ash was observed; however, Treatment 1 (Greek style yogurt with no pequi pulp) showed lower fat content compared to the other treatments. Although they have been added in increasing levels of pulp of pequi in treatments 2, 3 and 4, no significant differences in fat content were observed, but treatment 1 without addition of pulp showed lower fat content.

Similar fat and protein results were observed by Özer and Robinson (1999), who studied the behavior of starter cultures in concentrated yoghurt (Labneh) produced using different techniques. In general, Greek style yogurts showed clear yellowish color (high brightness values and positive b * component), with a tendency to red (slightly positive a * component) in treatments 3 and 4 (2% and 3% pequi pulp) and green (negative a * component) in treatments 1 and 2 (0 and 1% pequi pulp). Higher L * value was observed in Treatment 1 (0% pequi pulp) and reduced brightness values (L *) with the addition of different pequi pulp concentrations.

Carniato et al. (2013) studied the development of strawberry yogurt with quinoa and amaranth and found results similar to those of this study, observing brightness values of 78.28 and 68.64, chroma a * values of 1.88 and 2.63 and chroma b * values of 4.0 and 5.41.

The shelf- life results of Greek style yogurt flavored with pequi are shown in Figures 3 and 4. The titratable acidity (Figure 2) of Greek style yogurt flavored with pequi ranged from 1.31 to 1.99% lactic acid. The acidity of

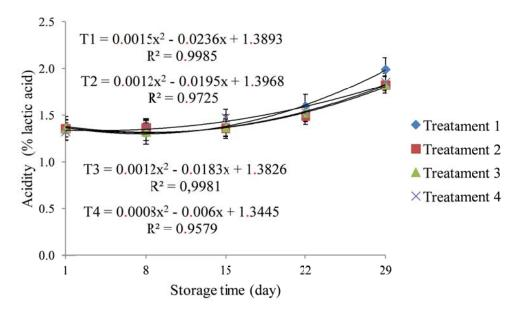


Figure 3. Characteristics of acidity kind of Greek yogurt flavored with pequis (*Caryocar Brasiliense*, Cambess) during refrigeration at 6°C for 29 days storage.

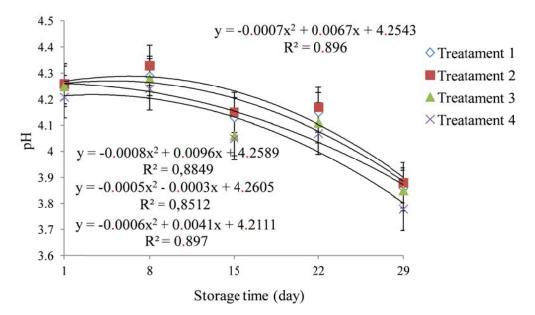


Figure 4. Characteristics of pH of the Greek type yogurts flavored with pequis (*Caryocar Brasiliense*, Cambess) during refrigeration at 6°C for 29 days storage.

yogurts increased during storage, regardless of the addition of Pequi pulp. The increased acidity is related to the continued fermentation process by lactic acid bacteria during the storage period as the result of post-acidification of products with lactic acid production (Aportela - palacios et al., 2005), in which lactose is also converted into lactic acid (Pereira et al., 2012).

Preci et al. (2011) observed the same behavior when developing light yogurt with yerba mate extract (*llex paraguariensis* St. Hil.) with added probiotics and Pimentel et al., (2012) during storage of probiotic yogurt with inulin-type fructan.

The mean pH values (Figure 3) of formulations ranged from 4.29 to 3.78, decreasing during the storage period,

Mieroeraniem	Treatment					
Microorganism —	1	2	3	4		
Total coliforms	aus.	aus.	aus.	aus.		
Mesophilic (log ₁₀)	1.57	1.45	1.26	1.20		
Yeastsandmolds (log ₁₀)	1.46	1.36	1.70	1.18		
Psychrotrophic (log10)	1.86	1.34	1.58	1.58		

 Table 2. Results of microbiological analyses of Greek style yogurts flavored with Pequi carried out on the fifth day of storage.

 Table 3. Acceptance results of Greek style yogurts flavored with pequi.

Parameter		014 (04)	E velve			
	1	2	3	4	CV (%)	F value
Color	5.86 ± 1.06 ^b	6.08 ± 1.0^{ab}	6.47 ± 1.35ª	6.12 ± 1.31 ^{ab}	19.55	3.53*
Aroma	6.18 ± 1.30 ^b	6.62 ± 1.2^{ab}	7.08 ± 1.28^{a}	6.55 ± 1.33 ^b	19.23	6.56**
Texture	5.83 ± 1.10 ^b	6.38 ± 1.1 ^a	6.67 ± 1.26ª	6.23 ± 1.26 ^{ab}	18.56	6.94**
Flavor	5.99 ± 1.28 ^c	6.55 ± 1.3 ^b	7.37 ± 1.28ª	6.79 ± 1.44 ^b	19.78	14.73**

Averages in the same row followed by the same letter do not differ.*Significant at 5% probability. **Significant at 1% probability.

corroborating with the results of Oliveira and Damin (2002), who observed slight decrease in pH studying the viability of yogurt bacteria and probiotic cultures in fermented milk under refrigeration at 4°C during the storage period.

Yogurt cultures such as *L. bulgaricus* and *S. thermophilus* remain active even at refrigeration temperature and are able to produce small quantities of lactic acid through lactose fermentation, resulting in noticeable decrease in pH (Soares et al., 2011). Beal et al. (1999) in a study on the combined effects of culture conditions and storage time on acidification and viscosity of yogurt reported that yogurt will always show a decrease in pH and increase in acidity during storage under refrigeration.

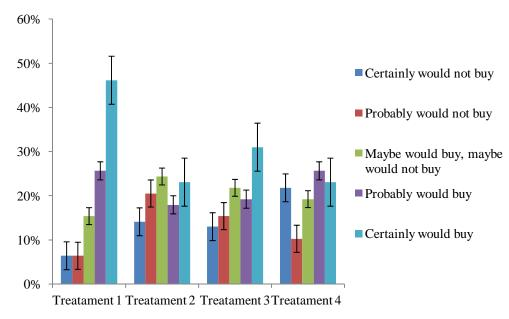
The results indicate that all treatments showed the same behavior throughout the storage period. All samples of Greek style yogurt with or without pequi pulp with storage period of up to 22 days showed pH and acidity values in accordance with Brazilian law (Brasil, 2007), which recommends minimum values of 0.6 and maximum of 15 g of lactic acid per 100 g of product.

Pequi pulp was microbiologically stable, showing total coliform count (absence), mesophilic (< 10^2) and yeasts and molds (< 10^2) below microbiological standards established by Brazilian legislation (10^4 CFU g⁻¹) for ready-to-eat products (Brasil, 2001).

Table 2 shows the results of microbiological analyses of Greek style yogurts flavored with pequi prior to the sensory analysis (fifth day of storage). Microbiological analyses of Greek style yogurts flavored with pequi (Table 2) showed that the counts of yeasts and molds, total coliforms, mesophilic and psychrotrophic bacteria were below the limits established by Brazilian legislation (Brasil, 2007), indicating that the products have satisfactory sanitary conditions for consumption. Oliveira et al. (2008) reported similar microbiological results when studying the development of araticum yogurt.

The sensory acceptance results of Greek style yogurts flavored with pequi are shown in Table 3. The sensory acceptance results for color showed a significant difference (p < 0.05) between samples of Greek style yogurts flavored with pequi. Samples of treatment 3 (2% pequi pulp) had greater acceptance, with significant difference from samples of treatment 1 (0% pequi pulp), which did not differ from samples of treatments 2 and 4 (1 and 3% pequi pulp), respectively. For parameter aroma, treatment 3 showed the highest value (p < 0.01), significantly differing from Treatments 1 and 4 (0 and 3% pequi pulp), respectively.

In relation to texture, treatments 2, 3 and 4 showed higher means than treatment 1 (p < 0.01), indicating good acceptance by consumers. For attribute flavor, treatment 3 showed greater acceptance (p < 0.01) compared to other formulations (0, 1 and 3% pequi pulp). This results indicate greater acceptance by consumers of Greek style yogurt with 2% pequi pulp, showing through the purchase intention test (Figure 5) that over 30% of panelists would buy Greek style yogurt flavored with 2% pequi pulp (treatment 3); however, Rocha et al. (2008) studied the development and evaluation of yogurt flavored with fruits from the cerrado region and reported that yogurt flavored with pequi had low acceptance by judges, but were not rejected.





Conclusion

The Greek yogurt formulated with 2% pequi pulp showed better sensory acceptance and higher protein content. The addition of the pequi pulp decreased Greek yogurt brightness, but increased the intensity of the yellow color, making it a visually attractive for the consumer.

Based on the results of pH and titratable acidity, Greek yogurt enriched with pequi showed consumption the viability in until 22 days of storage. Pequi a typical fruit of the Brazilian savanna, has color, odor and flavor characteristic; it constitutes an alternative for inclusion in firm yogurts, however, work must be performed with the use of pulp at lower concentrations.

Conflict of Interests

The author(s) have not declared any conflict of interests.

ACKNOWLEDGEMENTS

Capes, CNPq and FAPEG are acknowledged for the financial support.

REFERENCES

 Almeida SP, Costa TSA, Silva JA (2008). Frutas nativas do cerrado: caracterização físico-química e fonte potencial de nutrientes. Embrapa Cerrados, Embrapa Informação Tecnológica (1):351-381.
 Aportela-palacios A, Aosa-Morales ME, Vélez-Ruiz JF (2005). Rheological and physicochemical behavior of fortified yogurt, with fiber and calcium. J. Texture Stud. 36(3):333-349.

- Association of Official Agricultural Chemists (AOAC) (2000).Official methods of the Association of the Agricultural Chemists. (2): 1175.
- Beal C, Skokanova J, Latrille, Martin N, Corrieu G (1999). Combined effects of culture conditions and storage time on acidification and viscosity of tirred yogurt. J. Dairy Sci. 82(4):673-681.
- Brasil (2001). Agência Nacional de Vigilância Sanitária. Aprova o Regulamento Técnico Sobre os Padrões Microbiológicos para Alimentos. Resolução RDC nº 12, de 2 de janeiro de 2001.
- Brasil (2007). Ministério da agricultura, pecuária e abastecimento. Regulamento Técnico de Identidade e Qualidade de Leites Fermentados.Instrução Normativa nº 46, de 23 de outubro de 2007.
- Brasil (2000). Ministério de Agricultura, Pecuária e Abastecimento. Oficializa os padrões de identidade e qualidade (PIQ) de leites fermentados. Resolução - RDC nº 5, de 13 de novembro de 2000.
- Carniato KV, Santos JL, Scheik LK, Oliveira VK, Gularte MA (2013). Desenvolvimento de iogurte de morango acompanhado de Quinoa e amaranto e sua aceitação pelos consumidores.XXII congresso de iniciação científica da universidade federal de pelotas.
- Fai AEĆ,Oliveira AM, Soares DS (2009). Avaliação da qualidade de queijos de coalho comercializados no entorno da Cidade Universitária. Higiene Alimentar. 23:160-165.
- Ferreira DF (2003). Sisvar: versão 4.3 (Build 43). Lavras: Departamento de CiênciasExatas, Universidade Federal de Lavras.
- Lazaro Filho GC, Mendes JA, Neto JAR, Souza LBS, Santana WJ (2007). Importância nutricional dos Lactobacillus. Higiene Alimentar. 154(18):39-43.
- Leal NS, Zambrano F, Seraphim LC, Dibbern LS, Almeida LCF, Fernandes S (2013). Aceitabilidade de iogurte de leite de ovelha com adição de alecrim (*rosmarinusofficinalis I.*). Veterinária e Zootecnia. 20(1):131-139.
- Machado MS, Conceição ALS, Santos DB, Belo GO, Cardoso RL (2012). Elaboração, processamento e análise sensorial de iogurte de leite de cabra com pinha (*annonasquamosal.*). Enciclopédia biosfera, Centro Científico Conhecer. 8(15): 842 2012.
- Miguel PR, Marmitt T, Schlabitz C, Hauschild FAD, Souza CFV (2010). Desenvolvimento e caracterização de"iogurte" de soja sabor morango produzidocom extrato de soja desengorduradoenriquecido com cálcio. Alimentos e Nutrição. 21(1):57-63.

- Oliveira KAM, Ribeiro LS, Oliveira GV, Pereira JMATK, Mendonça RCS, Assumpção CF (2008).Desenvolvimento de formulação de iogurte de araticum e estudo da aceitação sensorial. Alimentos e Nutrição. 19(3):277-281.
- Oliveira MO, DaminMR (2002). Efeitos do teor de sólidos e da concentração de sacarose na acidificação e na viabilidade de bactérias do iogurte e das probióticas em leite fermentado. In: Congresso Brasileiro de Ciência e Tecnologia de Alimentos 17:3015-3018.
- Özer BH, Robinson RK (1999). The Behaviour of Starter Cultures in Concentrated Yoghurt (Labneh) Produced by Different Techniques. Lebensm.-Wiss. u.-Technol. 32(7):391-395.
- Paucar-Menacho LM, Silva LHD, Barretto PADA, Mazal G, Fakhouri FM, Steel CJ, Collares-Queiroz FP (2008). Desenvolvimento de massa alimentícia fresca funcional com a adição de isolado protéico de soja e polidextrose utilizando páprica como corante. Ciência e Tecnologia de Alimentos 28(4):767-778.
- Pereira GG, Rafael LM, Gajo AA, Ramos TM, Pinto SM, Abreu LR, Resende JV (2012). Influência do pH nas características físicoquímicas e sensoriais de frozenyogurtde morango. Semina: Ciências Agrárias 33(2):675-686.
- Pimentel TC, GarciaS, Prudencio SH (2012). logurte probiótico com frutanos tipo inulina de diferentes graus de polimerização: características físico-químicas e microbiológicas e estabilidade ao armazenamento. Semina: Ciências Agrárias 33(3):1059-1070.

- Preci D, Cichoski AJ, Valduga AT, Oliveira D, Valduga E, Treichel H, Toniazzo G. Cansian RL (2011). Desenvolvimento de iogurte light com extrato de erva-mate (*ilexparaguariensis*st.Hil) e adição de probióticos. Alimentos e Nutrição 22(1):2011.
- Ramos TM, Gajo AA, Pinto SM, Abreu LR, Pinheiro AC (2009). Perfil de textura de labneh. Revista do Instituto de Laticínio "Cândido Tostes" 64(369):8-12.
- Rocha C, Cobucci RMA, Maitan, VR, Silva OC (2008). Elaboração e avaliação de iogurte sabor frutos do cerrado. Boletim Ceppa 26(2):255-266.
- Silva N, Junqueira VCA, Silveira NFA (2001). Manual de Métodos de Análise Microbiológica de Alimentos.
- Soares DS, Fai AEC, Oliveira AM, Pires EMF, Stamford TLM (2011). Aproveitamento de soro de queijo para produção de iogurte probiótico. Arquivo Brasileiro de Medicina Veterinária e Zootecnia 63(4).
- Sousa FC, Silva LMM, Sousa EP, Lima AKVO, Figueiredo RM (2012). Parâmetros físicos e físico-químicos da polpa de pequi. Revista Verde. 6(1):12-15.