# Full Length Research Paper

# One bath method dyeing of polyester/cotton blend fabric with sulphatoethylsulphonyl disperse/reactive dyes treatment by chitin biopolymer

H. Najafi<sup>1\*</sup>, R. Assefipour<sup>2</sup>, M. Hajilari<sup>1</sup> and H. R. Movahed<sup>1</sup>

<sup>1</sup>Department of Textile, Islamic Azad University, Shahre Rey branch, Tehran, Iran. <sup>2</sup>Young Researchers Club, Islamic Azad University, South Tehran branch, Tehran, Iran.

Accepted 5 February, 2009

In this research, the process of dyeing polyester/cotton fabrics using disperse/reactive dyestuffs in one method dyeing processes was investigated. In the order to improve the adhesion of chitin to the surface of polyester/cotton fibers, pre-treatment in NaOH solutions was performed. The colour and rubbing fastness properties of the chitin-deposited polyester/cotton fabrics were assessed. The colour difference between the dyed blank samples and samples dyed in NaOH and/or different viscosity chitin treatment was estimated. The data obtained shows that it is possible to dye polyester/cotton fabrics finished by chitin with only one disperses/reactive dyestuff. The dyed samples showed good rubbing and washing colour fastness properties within the range of colour change. The colour strength of the dyed samples increased with the increased deposition of chitin on the fabric.

**Key words:** Disperse/reactive dyestuff, one bath method, polyester/cotton fabric, chitin biopolymer, sulphatoethylsulphonyl.

#### INTRODUCTION

Costumers generally will accept polyester/cotton textile fabrics. The selection of these fibres ensured sufficient comfort resulting mainly from the use of cotton fibres, as well as suitable mechanical properties such as the tensile strength characteristic of synthetic fibres. However, the presence of both components (polyester/ cotton) in textiles causes some difficulties in the dyeing process (Geidzicki, 1998).

Polyester fibres show a hydrophobic character, and swell to a very small extent in the water bath. Hence, the access of the dyestuff molecules to the fibres inside is very difficult (Arslan, 2001). This fact, together with an absence of active chemical groups in polyester's macromolecules makes it impossible to apply the majority of dyestuffs apart from disperse dyes (Bhattacharya, 1992). On the contrary, hydrophilic cellulose fibres may easily undergo swelling in water. Owing to this phenomenon, the dyestuff molecules first adsorbed on the fibre surface may diffuse into the fibre interior. Subsequently, the

bonding interactions between the dyestuff and cellulose may be formed (Legrini et al., 1993).

In spite of their advantages, polyester fibres are difficult to dye (Yediler et al., 2000). The often applied pressure method requires a suitable, intricate apparatus which causes great energy consumption. In order to obtain an intensive colour strength of polyester fibres, dispersing or carrier material agents are often added to the dve bath (Perez et al., 2002). These agents can often cause sensitization of the human skin. Moreover, the small amount of them left on the polyester fibres reduces colour fastness to light (Neamtu et al., 2002). It is possible to eliminate disperse dyestuffs and the detrimental auxiliary agents by the application of natural polymer such as chitin in the textile finishing processes (Montazer, 2001). Here, we study the process of dyeing polyester/cotton fabrics using disperse/reactive dyestuffs in one method dyeing processes.

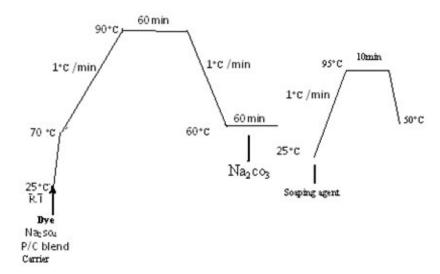
#### **MATERIALS AND METHODS**

#### **Fabrics**

Polyester/cotton fabric its 65/35 blends, enzymatic method with 2

**Table 1.** The chitin samples characteristics; the viscosity was determined for a 1 - 7% solution of chitin in a 1.5% solution of acetic acid at a temperature of 300 ℃, by means of a Brookfield Viscometer at 40 rpm.

Property	Unit	hitin I	Chitin II	Chitin III
Dry mass	%	96.5	88.9	89.4
Ash content	%	1.29	0.28	1.1
Deacetylation degree	%	82	65	77.6
Viscosity	mPas	19.7	1228	240



**Figure 1.** One bath dyeing profile of PE/Co blend with temporarily solubilized disperse/ reactive dyes.

g/l by Baylase AT (Bayer Co. Germany) at 70 °C 40 min and then washing hot water with added 0.5 g/l nonionic soap, scoured and bleaching H<sub>2</sub>O<sub>2</sub> 35% 4 g/l, NaOH 30% 2 g/l, stabilizer 2 g/l, wetting agents 1 g/l in 90 °C at 45 min and then washing hot water and cold water and air dried at room temperature when finishing in pretreatment dyeing with disperse/reactive sulphatoethylsulphonyl dyes.

## Sulphatoethylsulphonyl reactive/disperse dye

Polyester/cotton fabric, PE/CO 65/35 (120 g/m²), containing in warp and weft disperse/reactive ions PE/CO 65/35 yarns of linear density 10 × 2 tex. The samples were washed for 50 min in an aqueous solution containing 2 g/l of wetting agent Diadavin EWN (Product by Bayer. co Germany) with a liquor ratio of 1:30 at 70 ℃, and then rinsed in cold water and dried at 100 ℃. In order to improve the adhesion of chitin to the smooth surface of polyester fibres, an alkaline pretreatment in water solution containing 0, 5, 10 and 15 g/l of NaOH for 25 min at 95 ℃ with a liquor ratio of 1:30 was performed. Subsequently, the samples were rinsed twice in cold water and dried at 100 ℃. Three chitin samples of different viscosity and different deacetylation degree, produced by the Sails Chem. Co Iran were used. The properties of the samples are shown in Table 1.

The chitin flakes were dissolved in an aqueous 1.5% acetic acid, after adding a cross linking agent (glutar aldehyde, 4% w/w, calculated to the weight of pure chitin). The samples were immersed in the chitin solutions in the special laboratory padding

squeezing machine, made by Atlas Co. This process was repeated several times to ensure the even deposition of chitin on the fabric surface. Then the samples were dried at 98 °C for 35 s and subjected to a thermofixation process at 145 °C for 20 s.

The chitin amount deposition on the surface fabric was determined an according to the equation:

$$\rho = \frac{T * a}{d} \tag{1}$$

Where p = chitin amount deposited on the fabric, in %, calculated in relation to the weight of fabrics, a = chitin concentration in the padding solution, in g/l, T = chitin pick-up, in % (80% for polyester/cotton blends), and d = density of the chitin solutions, approximately 1 g/l for all chitin solutions.

A chitin solution of concentration 20 g/l was used for deposition. For example, at T = 80%, a = 20 g/l, and d = 1g/l, the chitin amount p = 1.6%.

### Dyeing of polyester/cotton fabric

For satisfactory dispersion in the dye bath, the dye was initially finished by mortar milling in the presence of a specially selected dispersing agent. Polyester/cotton fabric were dyed in Atlas dyeing machine at a liquor ratio of 1:40 using distilled water. The dye bath were prepared with the dye concentration 2% owf and with 1.5 g/l anionic Carrier (Levegal PEW Bayer Co. Germany). The pH was then adjusted 6.5 and 0.2 mol sodium sulphate solution. Dyeing

Table 2. Changes in dry-rubbing, wet -rubbing (PN-EN ISO 105-X12:1999) and
washing fastness (PN-EN 20105-C01:1997) properties of polyester/cotton fabric
samples dyed using disperse /reactive blue after treatment with chitin (I), 0 - without
alkaline pretreatment, and A <sub>1</sub> -with alkaline pretreatment, NaOH 5 g/l.

Pretreatment	Chitin	Colour fastness to:			
	deposition%	Rabbing		Washing	
		Dry	Wet		
0	0	4	3	4	
	1	4	3	4	
	2	4	3	5-4	
	3	4	3	5-4	
	4	4	3	5-4	
	5	5-4	3	5-4	
	6	4	3	4	
	7	5-4	4-3	5-4	
	0	5-4	3	5-4	
A <sub>1</sub>	1	5-4	3	5-4	
	2	4	3	5-4	
	3	4	3	5-4	
	4	4	4	5-4	
	5	4	4-3	5-4	
	6	4	3	4	
	7	4	3	4	

started at 45°C for 15 min, and then the dye bath temperature was raised at a rate of 1.5 - 2°C /min to 70°C. From 70°C, the dye bath temperature was raised by 1°C /min to 90°C, maintained at this temperature for 60 min and cooled to 60°C. After 30 min at 60°C, 20 g/l of alkali (Na<sub>2</sub>Co<sub>3</sub>) was added to effect fixation of the reactive dye on cotton and maintained at 60°C for further 30 min. The dyeing were rinsed and soaped at 95°C for 10 min with 1.5 g/l soaping agent and then dried at room temperature (Figure 1).

After dyeing, the samples were fixed in an aqueous solution containing 3% Acrafix MF Bayer Co. Germany (without formaldehyde) for 45 min at  $50\,^{\circ}$ C, then rinsed and dried at room temperature.

The colour difference between the dyed blank samples and samples dyed after the alkaline and/or chitin treatment was monitored with a Macbeth Color Eye 3000 diffusion reflectance spectrophotometer, made in the USA, under illuminant D65 using a 10° observer. The colour and rubbing fastness properties were estimated according to Polish standards. The results were assessed in ratings from grade 1 (very poor) to grade 5 (excellent). The colour change was assessed according to the grey scale from grade 1 (much altered) to grade 5 (unaltered).

#### **RESULTS AND DISCUSSION**

Dyeing with disperse/reactive dyestuffs obtained on chitin deposited polyester/cotton fabric samples is even, and independent of earlier alkaline pretreatment. The dyeing uniformity depends on the uniformity of chitin deposition. The dyed polyester/cotton samples are characterized by better dyeing uniformity and mélange effect, which decreases with an increased amount of chitin.

The data obtained shows that after chitin treatment it is

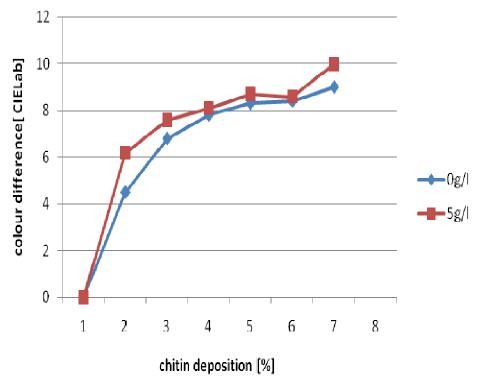
possible to dye polyester/cotton fabric with only one disperse/reactive dyestuff, which shows substantively only to cellulose fibres. The dyed textiles are characterized by good dry rubbing and fastness properties (3 - 4 to 4 - 5 grades), as well as good washing fastness properties in the range of the colour change (4 to 4 - 5 grades), apart from the polyester/cotton fabric samples dyed with the disperse/reactive red dyestuff, for which 3 to 3 - 4 grades were obtained (Tables 2 - 6).

An alkaline pretreatment of fabric samples has practically no essential consequence for changes in colour fastness to rubbing and washing, but causes a slight increase in the depth of shade. In order to improve the adhesion of chitin to the surface of polyester fibres, the pretreatment in an alkaline solution containing 10 g/l of NaOH is permitted.

The colour strength increases with an increase in chitin deposition independent of the degree of deacetylation. The colour difference between the dyed blank samples and the samples with chitin is significant (Figures 2 - 6). The deacetylation degree of chitin does not essentially affect either the strength of colour of textiles or the colour fastness to rubbing and washing. The viscosity of chitin (which depends on the molecular weight) decides its application properties. The stiffness of the chitin deposited samples increases with an increase in the chitin deposition on textile. According to the data obtained, the polyester/cotton fabrics are best finished by means of disperse/reactive dyestuffs after an alkaline pretreatment in solution containing 10 g/l of NaOH and followed by impreg-

**Table 3.** Changes in dry-rubbing , wet- rubbing (PN-EN ISO 105-X12:1999) and washing fastness (PN-EN 20105-Co1:1997) properties of polyester/cotton fabric samples dyed using disperse /reactive blue after treatment with chitin (II), 0 -without alkaline pretreatment, and  $\mathbf{A}_1$ - with alkaline pretreatment, NaOH 5 g/l.

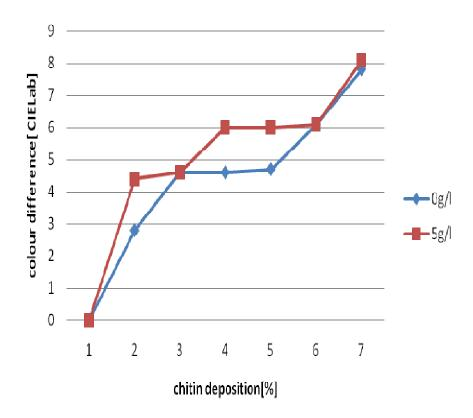
Pretreatment	Chitin	Co	s to:	
	deposition%	Rabbing		Washing
		Dry	Wet	
	0	4	3	5-4
0	1	4	3	5-4
	2	4	3	5-4
	3	4	3	5-4
	4	4	3	5-4
	5	4	3	5-4
	6	5-4	4	5-4
	7	5-4	4	5-4
	0	4	3	5-4
A <sub>1</sub>	1	5-4	4	5-4
	2	5-4	4	5-4
	3	4	3	5-4
	4	4	3	5-4
	5	4	3	5-4
	6	4	3	5-4
	7	4	3	5-4



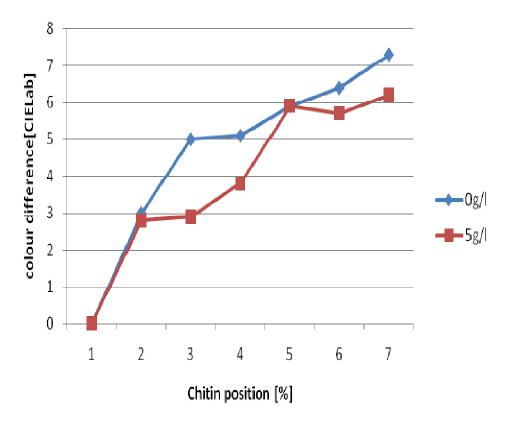
 $\begin{tabular}{ll} \textbf{Figure 2.} & \textbf{Changes in colour difference of polyester/cotton fabric samples dyed using disperse/reactive blue after chitin (I) NaOH concentrations of 0 and 5 g/l. \\ \end{tabular}$ 

**Table 4.** Changes in dry-rubbing, wet-rubbing (PN-EN ISO 105-X12:1999) and washing fastness (PN-EN 20105-Co1:1997) properties of polyester/cotton fabric samples dyed using disperse /reactive blue after treatment with chitin (III),0-without alkaline pretreatment, and  $\bf A_1$ - with alkaline pretreatment, NaOH 5 g/l.

Pretreatment	Chitin	Col	lour fastness to	<b>D</b> :
	deposition%	Rabbing		Washing
		Dry	Wet	
	0	5-4	4	4
0	1	5-4	4	4
	2	5-4	5-4	4
	3	4	4	4
	4	4	4	4
	5	4	4	4
	6	5-4	4-3	5-4
	7	4	4	4
	0	4	4-3	5-4
A <sub>1</sub>	1	5-4	4-3	4
	2	4	4-3	5-4
	3	5-4	4-3	4
	4	5-4	4	5-4
	5	5-4	4	4
	6	5-4	4	4
	7	4	4	4



 $\begin{tabular}{ll} \textbf{Figure 3.} Changes in colour difference of polyester/cotton fabric samples dyed using disperse/reactive blue after chitin (II) NaOH concentrations of 0 and 5 g/l. \\ \end{tabular}$ 



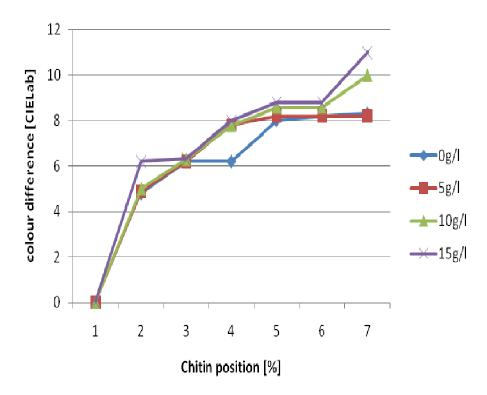
**Figure 4.** Changes in colour difference of polyester/cotton fabric samples dyed using disperse/reactive blue after chitin (III) NaOH concentrations of 0 and 5 g/l.

**Table 5.** Changes in dry -rubbing, wet- rubbing (PN-EN ISO 105-X12:1999) and washing fastness (PN-EN ISO 20105 C01:1997) properties of polyester/cotton fabric samples dyed using disperse /reactive red after treatment with chitin (I), **0**-without alkaline pretreatment, NaOH 5 g/l,  $A_2$ .with alkaline pretreatment, NaOH 10 g/l, and  $A_3$ -withalkaline pretreatment, NaOH 15 g/l.

Pretreatment	Chitin deposition%	Colour fastness to:		
		Rabb	Rabbing	
		Dry	Wet	
	0	5-4	3	5-4
0	1	5-4	3	5-4
	2	5-4	4-3	5-4
	3	5-4	3	5-4
	4	5-4	4-3	5-4
	5	5-4	3	4
	6	5-4	3	4
	7	5-4	4-3	4
	0	5-4	3	4
	1	5-4	3	4
	2	5-4	3	5-4
	3	5-4	4-3	5-4
$A_1$	4	5-4	4-3	4
	5	5-4	3	4
	6	5-4	3	5-4
	7	5-4	3	5-4

Table 5. Contd.

	0	5-4	3	5-4
	1	5-4	3	5-4
	2	5-4	3	5-4
	3	5-4	3	5-4
A <sub>2</sub>	4	5-4	4-3	4
	5	5-4	4-3	5-4
	6	5-4	3	4
	7	5-4	3	4
	0	5-4	3	4
	1	5-4	4-3	4
	2	5-4	3	5-4
	3	5-4	3	5-4
$A_3$	4	5-4	3	5-4
	5	5-4	3	5-4
	6	5-4	4-3	5-4
	7	5-4	3	5-4

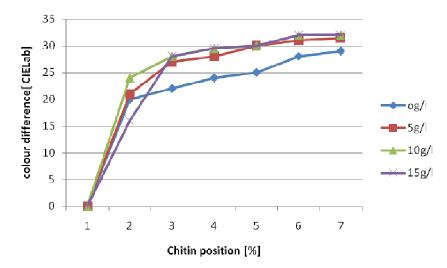


**Figure 5.** Changes in colour difference of polyester/ cotton fabric samples dyed using disperse/reactive red after chitin (I) NaOH concentrations of 0, 5, 10 and 15 g/I.

nation with chitin solution with concentration below 1 - 7% (w/v), independent of the chitin characteristic.

#### Conclusion

It is possible to polyester/cotton fabrics with disperse/ reactive dyestuffs after chitin treatment. Dyed textiles are characterized by good dry rubbing and washing fastness but medium wet-rubbing fastness properties. The alkaline pretreatment affects the greater adhesion of chitin to the surface of polyester fibres, which is manifested by the greater colour strength. Pretreatment in an alkaline solution containing 10 g/l NaOH is permitted. The achievement of good effects depends mainly on the amount of chitin deposited and its characteristic



**Figure 6.** Changes in colour difference of polyester/cotton fabric samples dyed using disperse /reactive blue after chitin (I) NaOH concentrations of 0, 5, 10 and 15 g/l.

**Table 6.** Changes in dry-rubbing, wet- rubbing (PN-EN ISO 105-X12:1999) and washing fastness (PN-EN 20105-C01-1997) properties of polyester/cotton fabric samples dyed using disperse /reactive blue after treatment with chitin (I), **0**-without alkaline pretreatment, and  $A_1$ -with alkaline pretreatment, NaOH 5 g/l,  $A_2$ - with alkaline pretreatment, NaOH 10 g/l, and  $A_3$ - with alkaline pretreatment, NaOH 15 g/l.

Pretreatment	Chitin deposition%	C	Colour fastness to:		
		Rabbing		Washing	
		Dry	Wet		
0	0	4-3	3	4	
	1	4-3	3	4	
	2	4-3	3	5-4	
	3	4-3	4-3	5-4	
	4	3	3	5-4	
	5	3	3	5-4	
	6	4-3	3	5-4	
	7	4-3	4-3	5-4	
	0	4	3	5-4	
	1	3	3-2	5-4	
	2	3	3-2	5-4	
	3	3	3-2	5-4	
A <sub>1</sub>	4	4-3	3	5-4	
	5	4	3	5-4	
	6	4	3-2	5-4	
	7	4	3-2	5-4	
	0	4-3	3-2	5-4	
	1	4	3	5-4	
	2	4	3	4	
	3	4	3-2	5-4	
$A_2$	4	4-3	3	5-4	
	5	4	3	5-4	
	6	4	3	5-4	
	7	4	3-2	5-4	

Table 6. Contd.

	0	4	3	4
	1	4	3	4
	2	4	3	5-4
	3	4	3-2	5-4
A <sub>3</sub>	4	4	3	5-4
	5	4	3	5-4
	6	4	3	5-4
	7	4	3-2	5-4

(deacetylation degree, molecular weight). The greater the molecular weight (viscosity) of chitin used, the worse effects are observed.

#### **REFERENCES**

Arslan I (2001). Treatability of a simulated disperses dye-bath by ferrous iron coagulation, ozonation, and ferrous iron-catalyzed ozonation. J. Hazard. Mat. B85: 229-241.

Bhattacharya SK (1992). Treatment of textile wastes. In: Wang LK, Wang MHS, editors. Handbook of industrial waste treatment, vol.1. New York.

Gejdzicki B (1998). The dyeing process of textile made from polyester/cellulose fiber yarn, proceeding of the conference of dye and colourists, zakopane.

Legrini O, Oliveros E, Braun AM (1993). Photochemical processes for water treatment. Chem. Rev. 93: 671-698.

Montazer M (2001). Alterations in dyeing of wool used in Persian carpet piles, Jan. Feb, p. 4-7.

Neamtu M, Siminiceanu I, Yediler A, Kettrup A (2002). Kinetics of decolourization and mineralization of rective azo dyes in aqueous solution by UV/H2O2 oxidation. Dyes Pigments 53: 93-99.

Perez M, Torrades F, Domenech X, Peral J (2002). Fenton and photo-Fenton oxidation of textile effluents. Water Res. 36: 2703-2710.

Yediler A, Lienert D, Koch M, Kettrup A, Germirili- Babuna F, Karatas O", Insel G, Orhon D (2000). Appropriate technologies for the minimization of environmental impact from industrial wastewaters—textile industry, a case study. AZ. II-72 146.