Full Length Research Paper

Polymorphism in NPY and IGF-I genes associate with reproductive traits in Wenchang chicken

H. F. Li¹*, W. Q. Zhu¹, K. W. Chen¹, X. Wu², Q. P. Tang¹, Y. S. Gao¹, W. T. Song¹, W. J. and Xu, H. L.^{1,2}

¹Institute of Poultry Science, Chinese Academy of Agriculture Science, Yangzhou, 225003, China. ²Fujian Agriculture and Forestry Yniversity, College of Animal Science, Fuzhou, 350002, China.

Accepted 10 August, 2009

Alleles of physiological candidate genes for reproductive traits, insulin-like growth factor-I (IGF-I) and neuropeptide Y (NPY) were assessed to determine the association with total egg production (NE), average days of continual egg-laying (ADCE) and number of double-yolked eggs (DYE) in Wenchang chicken (Chinese indigenous breed). PCR-RFLP method was used for genotypes identification. The frequency of restriction enzyme A/a alleles in the population was 0.46 (A) and 0.54 (a) for NPY. The frequency of restriction enzyme B/b alleles in the population was 0.53 (B) and 0.47 (b) for IGF-I, respectively. Four significant associations were found (P < 0.05): between NPY and NE (300 d) and between IGF-I polymorphism and NE (300 d), NE (400 d) and ADCE. Two significant effects were observed: for NPY and NE (300 d) and for IGF-I and NE (300 d). The current research supports the effects of NPY and IGF-I genes on reproductive traits of chickens.

Key words: Chicken, NPY, IGF-I, reproduction, SNP.

INTRODUCTION

The Wenchang chicken is a special indigenous breed in China. They are small in body size and dual purpose for meat and egg production. The chicken meat with especial flavor and good egg quality are accorded with Chinese consumers' taste. It is, therefore, necessary to study the Wenchang chicken by molecule marker method aimed to improve the reproductive traits quickly which will help to meet the large market demand for increased production.

Most traits with economic importance in farm animals show continuous variation. However, their underlying genetic nature is very complex. Molecular marker-assisted selection is efficient and makes further improvements in production performance. A candidate gene approach is a powerful method for understanding the direct genetic basis involved in the expression of quantitative difference between individuals (Rothschild and Soller, 1997; Nagaraja et al., 2000).

Reproduction is a comprehensive reflection of develop-

ment of various parts of a chicken body and its final expression is the result of interaction among endocrinelogy, genetic, nutritional and environmental factors. Neuropeptide Y (NPY) is known to influence the release of gonadotropin-releasing hormone (GNRH) from the median eminence and is critical in controlling food intake in birds, possibly matching satiety to reproductive activity and the timing of puberty (Kuenzel and Fraley 1995). The NPY gene might produce markers for the age of the onset of lay and through its role in the control of ovulation, influence egg production rate. Numerous studies in mammals and more recently in teleost fish described IGF-I as potent paracrine modulator in a variety of tissues, regulating tissue-specific cell differentiation (Patino and Kagawa, 1999) and proliferation (Kadakia et al., 2005). IGF-I mediated effects in vitro characterize striking steps of the folliculogenesis such as steroidogenesis (Maestro et al., 1997) follicle differentiation (Kagawa et al., 2003) and the accumulation of vitellogenin (Tyler et al., 1987) and seem to be highly conserved differentiation among vertebrates (Lavoie et al., 1999). Based on findings in mammals, Adashi (1995) had therefore proposed IGF-I as paracrine regulator of

^{*}Corresponding author. E-mail: lhfxf_002@yahoo.com.cn. Tel.: +86-514-87207327. Fax: +86-514-87207327.

Table 1. Gene's polymorphic loci and source.

Gene	Location	Diagnostic enzyme	Type of polymorphism
NPY	Transcription Start Site (TSS)	Dral	4 bp deletion
IGF-I	5'-UTR	Pstl	C/T transversion

follicular faith initiating the maturation of a follicle as intraovarian regulator.

Some understanding of the genetic architecture of quantitative traits may be gained by systematically analyzing of genetic markers in major physiological pathways. Several studies have shown that the NPY and IGF-I regulatory system affects reproductive traits (Myers, 1994; Blogowska et al., 2004). Thus, the NPY and IGF-I gene were chosen as candidate genes that might be associated with laying performance, or double-yolked egg.

The objective of the present study was to identify polymorphisms of NPY and IGF-I genes by developing PCR-RFLP methods to detect those DNA polymorphisms in Wenchang chicken (Chinese native breed). In particular, we searched for genotypic interaction between the two genes and analyzed the effects of genotypes on the relationship between these polymorphisms and reproductive traits of Wenchang chicken.

MATERIALS AND METHODS

Experimental chickens and traits

A total of 120 Wenchang chickens, which were purebred introduced from Hainan province, were bred in testing center of poultry quality, Ministry Agriculture of China. Data on egg production including total egg production, continual egg-laying and number of double-yolked eggs were collected daily using trap nests to identify individual birds. The data for individual hens were collected over 8 month of experimental period and recording commenced at 25-weeks age. All birds were raised in the same condition, fed commercial cornsoybean- based diets that met all NRC requirements ad libitum and fresh water access freely. DNA and trait data were obtained from 117 Birds.

Establishment of a PCR assay

Blood was sampled from plumage veins and sampled into test tubes containing an anticoagulant solution. Genomic DNA was isolated from it and eluted into 350 µl of TE. A 240-base pair (bp) fragment of the NPY gene was amplified by polymerase chain reaction (PCR) using forward (5'-TCTCAGAGCTCCAACGTATGA-3') and reverse (5'-ATATTTCTGTGCTGAACAACA-3') primers (IC Dunn et al., 2004). Cycles applied were: denaturation 95 °C, 5 min; followed by 36 cycles. Each cycle consisted of 45 s at 95 °C, 45 s at 59 °C, 60 s at 72 °C and final synthesis 72 °C , 10 min.

A 621-base pair (bp) fragment of the IGF-I gene was amplified by polymerase chain reaction (PCR) using forward (5'-GACTATACA GAAAGAACCAC-3') and reverse (5'-TATCACT CAAGTGGCTCA AGT-3') primer (Nagaraja et al., 2000). Cycles applied were: denaturation 94 °C, 5 min; followed by 35 cycles; Each cycle consisted of 45 s at 94 °C, 45 s at 60 °C, 60 s at 72 °C and final synthesis 72 °C, 10 min.

Statistical analysis

Data for 300-day egg production (NE 300 d), 400-day egg production (NE 400 d), average days of continual egg-laying (ADCE) and the number of double-yolked (DYE), were obtained from the farm records. Statistical calculations were performed using SPSS procedures. Frequencies of distribution of alleles within the lines were compared with Chi-square test. The effects of NPY and IGF-I genotypes on the egg production of chicken were analyzed using GLM procedure. The following model was used:

 $Y_{ijk} = \mu + G_i + I_k + B_{ik} + E_{ijk}$

 Y_{ijk} = Trait analyzed in 2 lines, μ = overall mean, G_i = fixed effect of the NPY marker genotypes, I_k = fixed effect of the IGF-I marker genotypes, B_{ik} = the interaction between the 2 genotypes, and E_{ijk} = random error.

As the interaction term was not significant for any of the traits analyzed, the model was subsequently reduced to Y_{ijk} = μ + G_i + I_k + E_{ijk}

Screening for restriction-enzyme-detectable single nucleotide polymorphisms

A PCR of DNA from each bird was performed according to the conditions described above. For NPY, the PCR product was digested using 5U *Dra* I enzyme at 37 °C overnight. The digestion products were separated by horizontal electrophoresis (50 volts, 60 min) in 2% agarose gels in 1 × TBE and 1.0 μ M ethidium bromide. And for IGF-I gene, 10 U *Pst* I was used to digested at 37 °C overnight and digested products were electrophoresed for 1 h at 100 V on a 3.5% agarose gel. Individual PCR-RFLP fragment sizes for each gene were determined by visualizing the banding pattern under ultraviolet light (Table 1).

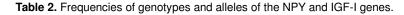
RESULTS

Sequence variation and PCR-RFLP analysis

For NPY, the 240-bp product was sequenced for individuals of Wenchang chicken. The following DNA restricttion fragments were obtained for NPY-*Dra*l polymorphism: 79 bp/161 bp for the aa genotype, 79 bp/161 bp/240 bp and for the AA genotype and 240 bp for the AA genotype (Figure 1). The genotypes were not differerent from the expected Hardy-Weinberg equilibrium (Table 2).

For IGF-I, a 621-bp fragment of 5'-UTR (5'-untranslated region) was obtained. The restriction enzyme *Pst* I - digested PCR products have fragments of 257, 364 bp for the bb genotype and 257, 364, 621 bp for the Bb genotype and 621 bp (no digestion) for the BB genotype (Figure 2). The observed distribution of genotypes was not different from the distribution expected under the assumption of Hardy-Weinberg equilibrium (Table 2).

Genes	Genotype frequencies			Allele frequencies		χ²
NPY	0.21 (AA)	0.50 (Aa)	0.29 (aa)	0.46 (A)	0.54 (a)	45.07
IGF-I	0.32 (BB)	0.41 (Bb)	0.27 (bb)	0.53 (B)	0.47 (b)	3.64



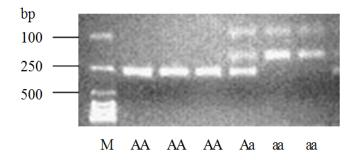


Figure 1. PCR-RFLP pattern for NPY transcription start site region with *Dra*l digestion.

Associations between genotypes and traits

Associations of genotypes with egg production traits were initially analyzed using a linear model that included terms for the NPY genotype, the IGF-I genotype and the interaction between the 2 genotypes. However, the interaction term was not significant (P > 0.05), so, it was removed from the model.

There were no associations between the NPY gene and NE (400 d), DYE, ADCE traits. But, a significant association between NPY polymorphism and the NE (300 d) (P < 0.05) was found (Table 3), as well as an additive effect of NPY on the NE (300 d) (P < 0.05).

There were no associations between the gene and DYE trait. But for NE trait, however, significant (P < 0.05) associations were found between IGF-I polymorphism and NE (300 d), NE (400 d) and ADCE. An additive effect of IGF-I on NE (300 d) was also observed (P < 0.05) (Table 4).

DISCUSSION

Reproduction is a composite of complex developments that result from endocrinology,genetic, nutritional and environmental factors. Although association studies cannot determine if the NPY and IGF-I gene allele markers are responsible for the variation in a particular trait or whether is due to a closely linked locus, we think that 2 genes would influence the traits in chickens.

NPY induces precocious puberty in chicks and controls feeding take (Kuenzel and Fraley, 1995). In mammals, the NPY neuronesare targets for leptin, which may be a mechanism that metabolic factors "gate" entry to puberty (Cheung et al., 1997). NPY also has an established role

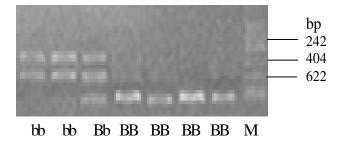


Figure 2. PCR-RFLP pattern for 5'UTR of IGF-1 with *Pst*l digestion.

in controlling GNRH secretion during the preovulatary surge of gonadotrophins (Contijoch et al., 1993). Indications that the IGFs may be involved in avian reproductive performance come from previous in vivo studies that used injections of GH, gonadotrophins, or even IGFs. Hocking et al. (1994) and Bruggeman et al. (1997) found higher levels of IGF-I in the systemic blood of foodrestricted broiler breeder hens during rearing than in those that were ad libitum fed. The injection of IGF-I in sex-linked dwarf chickens, which lack GH receptors, showed increased reproductive performance.

IC Dunn et al. (2004) found a dominance effect of NPY on age at first age in research of markers of alleles for 3 physiological candidate genes for reproductive traits. Nagaraja et al. (2000) reveal a significant influence of the IGF-I genotype on egg weight and specific gravity. Kim et al. (2004) reported that there is a possibility of IGF-I genotypes acting as a genetic marker for egg productivity of Korean Native Ogol Chicken. Ou yang et al. (2003) found that a dominance effect of NPY on 300 NE and 500 NE in Wang Zai Kang Le yellow chicken (Chinese native chicken) was found. In the present study the associations detected by analyzing a single generation of Wenchang hens suggest the the NPY gene plays a role in NE trait and the IGF-I gene afffects NE and ADCE. Differences exist between the results of previous studies and our study which may be due to the SNP identifies different alleles in these unrelated populations. But, the result of IGF-I gene afffecting NE was consistent with Kim and Ou yang's researches.

In summary, the current study found strong evidence of significant and simultaneous beneficial effects of NPY-SNP and IGF-I-SNP associated with chicken reproductive traits. Whether or not the behavior of NPY and IGF-I variants is a paradigm for other genes to be determined. Further, the same genetic variants may have different effects in different genetic backgrounds.

Traits	NPY Genotype			Additive	Dominant	
Traits	AA	Aa	aa	Additive	Dominant	
NE (300 d)	88.95 ^a	84.91 ^{ab}	81.55 ^b	-0.252*	-0.022	
NE (400 d)	137.05	133.19	126.52	-0.158	-0.064	
ADCE	3.26	3.14	2.75	-0.197	-0.071	
DYE	0.24	0.35	0.42	0.102	-0.004	

 Table 3. Correlation analysis between genotypes of NPY and reproductive traits.

^{a,b} Means within a row without a common superscript differ significantly (P < 0.05). *P < 0.05.

Table 4. Correlation analysis between genotypes of IGF-I and reproductive traits.

Traits	IGF-I Genotype			Additive	Dominant
Traits	BB	Bb	bb	Additive	Dominant
NE (300 d)	82.61 ^a	82.94 ^a	89.03 ^b	0.199*	0.106
NE (400 d)	127.82 ^ª	128.56 ^{ab}	137.84 ^b	0.177	0.089
ADCE	2.96 ^ª	2.78 ^ª	3.38 ^b	0.114	0.143
DYE	0.34	0.29	0.42	0.034	0.053

 a,b Means within a row without a common superscript differ significantly (P < 0.05). *P < 0.05.

ACKNOWLEDGEMENT

This research was supported by National Public Sector (Agriculture) Special Research Program of the People's Republic of China (No. nyhyzx07-039) and National Technology Supported Program of the People's Republic of China (No. 2008BADB2B07).

REFERENCES

- Adashi EY (1995). With a little help from my friends-the evolving story of intraovarian regulation. Endocrinology, 136: 4161-4162.
- Blogowska A, Rzepka-Gorska I, Krzyżanowska-Swiniarska B (2004). Is neuropeptide Y responsible for constitutional delay of puberty in girls? A preliminary report. Gynecological Endocrinol. 19: 22-25.
- Bruggeman V, Vanmontfort D, Renaville R, Portetelle D, Decuypere E (1997). The effect of food intake from two weeks of age to sexual maturity on plasma growth hormone, insulin-like growth factor-I, insulin-like growth factor-binding proteins and thyroid hormones in female broiler breeder chickens. Gen. Comp. Endocrinol. 107: 212-220.
- Cheung CC, Thornton JE, Kuijper JL, Weigle DS, Clifton DK (1997). Leptin is a metabolic gat for the onset of puberty in the female rat. Endocrinology, 138: 855-858.
- Contijoch AM, Malamed S, McDonald JK, Advis JP (1993). Neuropeptide Y regulation of LHRH release at the median eminence: immunocytochemical and physiological evidence in hens. Neuroendocrinology, 57: 135-145.
- Dunn IC, Miao YW, Morris A, Romanov MN, Wilson PW, Waddington D (2004). A study of association between genetic markers in candidate genes and reproduction traits in one generation of a commercial broiler breeder hen population. Heredity, 92: 128-134.
- Hocking PM, Bernard R, Wilkie RS, Goddard C (1994). Plasma growth hormone and insulin-like growth factor-I (IGF-I) concentrations at the onset of lay in ad libitum and restricted broiler breeder fowl. Br. Poult. Sci. 35: 299-308.

- Kadakia R, Arraztoa JA, Bondy C, Zhou J (2005). Granulosa cell proliferation is impaired in the igf I null ovary. Growth Horm. IGF Res. 11: 220-224.
- Kagawa H, Gen K, Okuzawa K, Tanaka H (2003). Effects of luteinizing hormone and follicle-stimulating hormone and insulin-like growth factor-I on aromatase activity and P450 aromatase gene expression in the ovarian follicles of red seabream, pagrus major. Biol. Reprod. 68: 1562-1568.
- Kim MH, Seo DS, Ko Y (2004) Relationshipi between egg productivity and insulin- like factor- I genotypes in Korean native ogol chickens. Poult. Sci. 83: 1203-1208.
- Kuenzel WJ, Fraley GS (1995). Neuropeptide Y: its role in the neural regulation of reproductive function and food intake in avian and mammalian species. Poult. Avian Biol. Rev. 6: 185-209.
- Lavoie HA, Garmey JC, Veldhuis JD (1999). Mechanisms of insulin-like growth factor I augment-tation of follicle-stimulating hormone-induced porcine steroidogenic acute regulatory protein gene promoter activity in granulosa cells. Endocrinology, 140: 146-153.
- Maestro MA, Planas JV, Moriyama S, Gutierrez J, Planas J, Swanson P (1997). Ovarian receptors for insulin and insulin-like growth factor I (IGF-I) and 3 ffects of IGF-I on steroid production by isolated follicular layers of the preovulatory coho salmon ovarian follicle. Gen. Com. Endocrinol. 106: 189-201.
- Myers RD (1994). Neuroactive peptides: Unique phases in research on mammalian brain over three decades. Peptides, 15: 367-381.
- Nagaraja SC, Aggrey SE, Yao J, Zadworny D, Fairfull RW, Kuhnlein U (2000). Trait association of a genetic marker near the IGF-I gene in egg-laying chicken. J. Hered. 91: 150-156.
- National Research Council (1994). Nutrient Requirements of Poultry. National Academy Press, Washington, DC.
- Ou yang JH, Huang JH, Sun H, Fan YQ (2003). The association between polymorphism of IGF-I gene and reproductive trais in chicken. J. Jiangxi Vet. (Chinese Journal). 6: 6-8.
- Patino R, Kagawa H (1999). Regulation of gap junctions and oocyte maturational competence by gonadotropin and insulin-like growth factor-I in ovarian follicles of red seabream. Gen. Com. Endocrinol. 115: 454-462.
- Rothschild MF, Soller M (1997). Candidate gene analysis to detect genes controlling traits of economic importance in domestic livestock. Probe, 8: 13-20.

Tyler CR, Sumpter JP, Bromage NR (1987). The hormonal control of vitellogenin uptake into cultured oocytes of the rainbow trout. In: Proceedings of the 3rd International Symposium on Reproductive Physiology of Fish. St. John's, Newfoundland, Canada: Memorial University of Newfoundland. p. 220.