Full Length Research Paper

Influence of metal elements on the evolution of CO and CH₄ during the pyrolysis of sawdust

Hou-Zhang Tan*, Xue-Bin Wang, Yan-Qing Niu and Tong-Mo Xu

State Key Laboratory of Multiphase Flow in Power Engineering, Xi'an Jiaotong University, Shaanxi 710049, People's Republic of China.

Accepted 13 November, 2009

Metal elements in biomass ash have been considered to affect the decomposition of large molecule during the pyrolysis of biomass. In this paper, effect of metal elements on the evolution of carbon monoxide (CO) and methane (CH₄) was investigated during the pyrolysis of sawdust in a fixed bed reactor and species were detected by Fourier Transform Infrared analyzer. Results showed that all the metal additions restrained the yields of CO and CH₄ and the quantity order of production was Fe_2O_3 <ZnO<NaCl<CaO<KCl< Al_2O_3<No-addition. The addition of Al_2O_3, Fe_2O_3 and ZnO shortened the completion time of CO and CH₄. Statistical analysis demonstrated that all the metal additions lowered the reaction rate of biomass pyrolysis dynamically.

Key words: Biomass, pyrolysis, carbon monoxide, methane, metal element.

INTRODUCTION

Researches on biomass-utilization have become a hot spot in recent years, because biomass is considered as a fuel with no emission of carbon (IV) oxide (CO₂). This tends to reduce the problem of greenhouse effect especially as the content of nitrogen and sulphur in biomass is low. The utilization of biomass mainly focuses on the transformation of thermochemistry (Baratieri et al., 2008; Ross et al., 2008; Zabaniotou et al., 2008; Zheng et al., 2008) and the process of pyrolysis is an important step during the process. The ash content in biomass is lower than coal, however, biomass contains much higher alkali element, which has been considered to affect the decomposition of large molecule during the pyrolysis of biomass (Jensen et al., 1998). Therefore, it is necessary to demonstrate how metal elements affect the pyrolysis of biomass and studies have been carried out on this. However, due to the differences in experimental conditions. conclusions are still not uniform. Results of Pengmei et al. (2004) and Desmond et al. (1991) showed that nickelbased catalysts and dolomite can reduce the production of carbon monoxide (CO) and methane (CH₄) during the pyrolysis of biomass; but other results considered nickel to promote the generation of CO and CH₄, with little effect from calcium and potassium (Yang et al., 2006). Experiments under different heating rate showed that the effect of sodium and aluminum on the evolution of gas species during pyrolysis of biomass is different depending on the different heating velocity (Ilknur and Sevgi, 2008).

Consequently, in this study, the influence of metal elements (aluminum (Al), calcium (Ca), iron (Fe), potassium (K), sodium (Na) and zinc (Zn)) on the fast-pyrolysis of sawdust in a fixed bed was investigated and Fourier Transform Infrared (FTIR) analyzer was used to detect the production of CO and CH_4 . Statistical analysis was performed to demonstrate the effect of metal element addition on the pyrolysis of sawdust kinetically.

MATERIALS AND METHODS

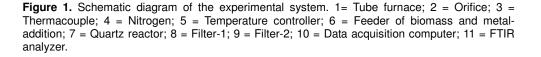
Materials

The sawdust used in the experiment was from a wood factory around Xi'an in Shaanxi Province, china and the elemental analysis and proximate analysis of sawdust is shown in Table 1. The addition of metal elements (AI, Ca, Fe, K, Na and Zn) corresponds to metal-lic compounds (Aluminium oxide (Al₂O₃), Calcium Oxide (CaO), Iron(III) oxide (Fe₂O₃), potassium chloride (KCI), sodium chloride (NaCI) and zinc oxide (ZnO)) with analysis purity. The diameters of sawdust and its addition were less than 148 µm. 20 mg sawdust was put in a reactor with 100 mg metal additions during the experi-

^{*}Corresponding author. E-mail: tanhouzhang@yahoo.cn. Tel: +086-029-82668784. Fax: +86-029-82668703.

Proximate analysis (%, w/w)			Elemental analysis (%, w/w)				
Mar	A _{ar}	V _{daf}	Car	Har	Nar	Oar	Sar
9.87	0.42	76.77	44.75	4.98	0.12	39.85	0.01
	5 4 3 2 1					9	10

 Table 1. Proximate analysis, elemental analysis and calorific value of coal.



mental process.

Experimentation

The experimental system is shown in Figure 1. High-purity (99.999 %) nitrogen was divided into two groups, one of which was sideblown into the reactor directly to keep the reducing atmosphere while the other was added above the reactor by blowing the sawdust and metal addition into the reactor. The sawdust and metal addition mixed well and lands on the orifice to react further. The products of biomass pyrolysis from the reactor, flow through twostage filters to remove the solids and tar in the flue gas and are then detected online in FTIR analyzer. After the reaction, oxygen was blown into the reactor to clear the solid residues and repeated experiments were carried out to keep the experimental repeatability less than 5%. Literatures showed that pyrolysis of biomass was completed at a temperature during the fast pyrolysis of biomass and the flow rate of nitrogen was constant (200 ml.min⁻¹).

The experiment was carried out in a quartz reactor, which was 18 mm in inner diameter and 1000 mm in length. An electric furnace with a siliconcarbide (SiC) tube as electrothermal element supplied heat to the reactor and could work continuously at a temperature as high as 1473K and the constant temperature heating zone was longer than 600 mm. A Pt-Rh/Pt thermocouple was used to mea-

sure the reaction zone temperature controlled by a SHIMADEN FP93 PID regulator. The precision of the temperature control was ±2K.

The concentration of CO and CH₄ in flue gas was detected online by a Helsinki made DX-4000 FT-IR gas analyzer, which has a 1.07 L gas analysis cell with a path of 5 m, resolution of 8 cm⁻¹, response time <120 s, wave-number range of 900 - 4200⁻¹ and scan frequency of 10 spectra/s. The lowest detectable concentration was 1 ppm and the estimated uncertainty limits of measurements were estimated to be within ±2%.

RESULTS AND DISCUSSION

The infrared spectroscopy of flue gas from biomass pyrolysis is shown in Figure 2. The spectroscopy corresponded to the time when the concentration of CO and CH_4 reaches the highest during the reaction process of sawdust. The test condition of sodium-addition (Figure 2a) was selected and compared with the condition with no addition (Figure 2b). From the figures, it could be deduced that when metal compound was added, the characteristic peaks (2000 and 2200 cm⁻¹) of CO₂ and CO were weakened greatly even as the characteristic

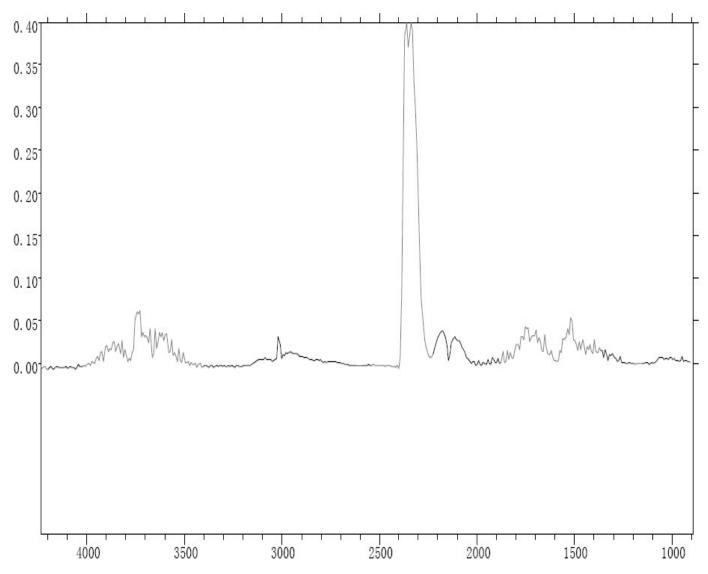


Figure 2a. Comparison of the infrared spectroscopy with Sodium-addition.

peaks (1250 and 3000 cm⁻¹) of CH_4 was also weakened. It demonstrated that the addition of metal compounds has restrained the pyrolysis of sawdust.

In order to quantitatively compare the yields of CO and CH_4 during the different test conditions, a relative yield was defined as:

$$q = \frac{Q_{\tau}}{Q_{total}}$$

Where, τ = the reaction time from the addition of materials; Q_{τ} = the total mass of CO or CH₄ until the time τ , and Q_{total} = the total mass when the pyrolysis was completed.

 Q_{τ} is calculated as follows:

$$Q_{\tau} = \int_0^{\tau} C \times V \times M \times d\tau$$

Where, C = the concentration of CO or CH_4 ; V = the constant flow rate 200 ml.min⁻¹, and M = the molecular weight.

In this research, τ_i is defined as the original time when CO or CH₄ begins to be generated and τ_i as the completion time when the relative yield has reached 0.9.

Effect of metal addition on CO

Figure 3 illustrates the change of CO concentration during the process of sawdust pyrolysis with or without metal addition and the relative yields of different test conditions were also compared.

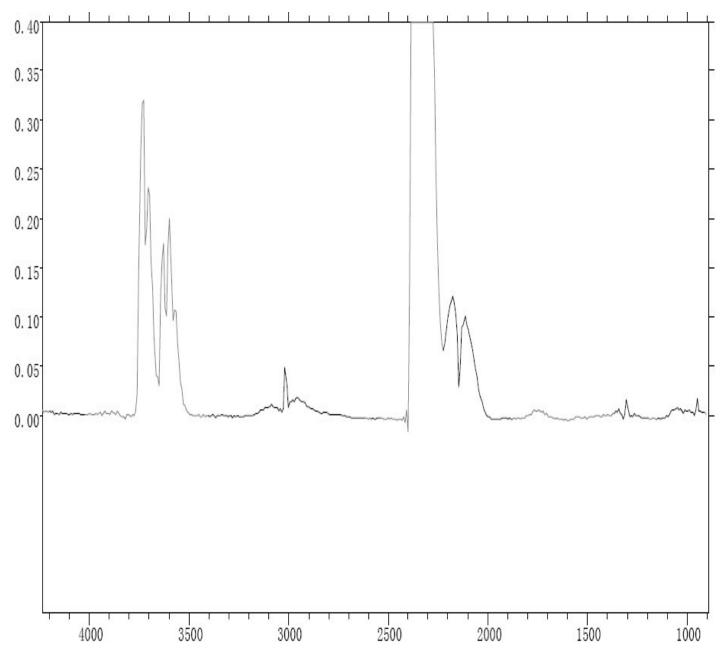


Figure 2b. Comparison of the infrared spectroscopy with no-addition.

It was shown that τ_i for CO was shortened when Al₂O₃/Fe₂O₃/ZnO was added and τ_i changes little when CaO/KCI/NaCI were added. However, the complete time τ_{t_i} could only be significantly shortened with the addition of Fe₂O₃ and with little effect from the addition of other metal. By comparing the peaks of CO concentration with and without metal addition, it could be seen that all the metal addition weakened the intensity of peaks except for Al₂O₃.

Figure 4 demonstrates the effect of metal addition on Q_{total} of CO, which showed that the effect of Fe₂O₃ was the largest and that of Al₂O₃, the smallest.

Effect of metal addition on CH₄

Figure 5 has shown the effects of metal addition on the evolution of CH₄. To agree with the effects on CO, τ_i for CH₄ was also shortened by the addition of Al₂O₃/Fe₂O₃/ZnO while the others had little effect. Compared with the effect on the peaks of CO in Figure 3, the effect of metal addition on the peaks intensity of CH₄ was larger. The addition of Al₂O₃/KCl/NaCl weakened the peaks intensity of CH₄ by 50%. The effect of metal addition on Q_{total} of CH₄ is shown in Figure 6. It could be seen that, with CO, the order of quantity was Fe₂O₃<ZnO<NaCl<CaO<KCl<

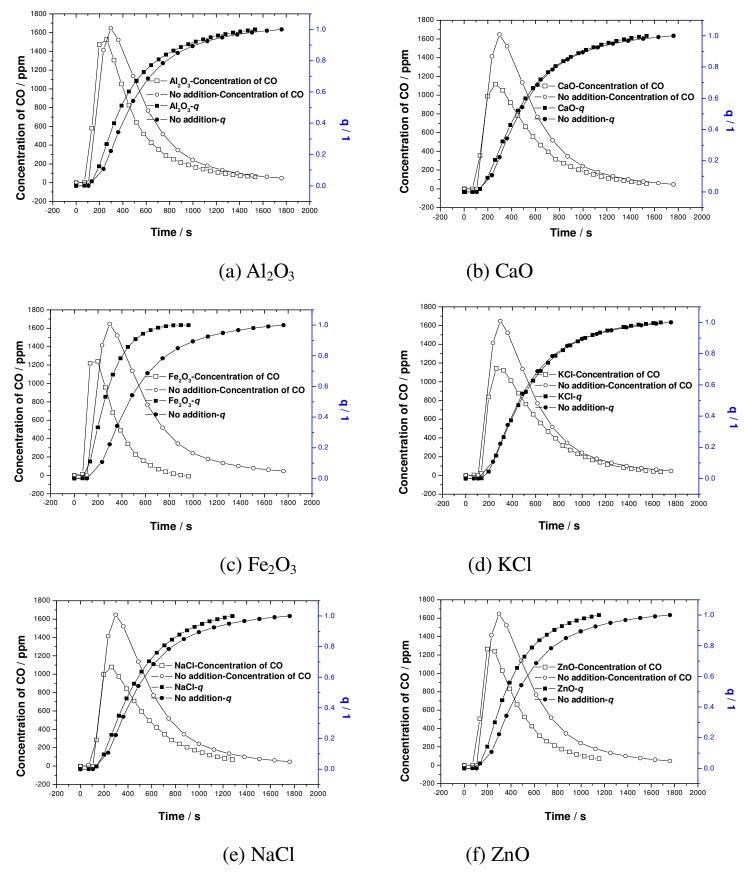


Figure 3. Effect of metal addition on the evolution of CO.

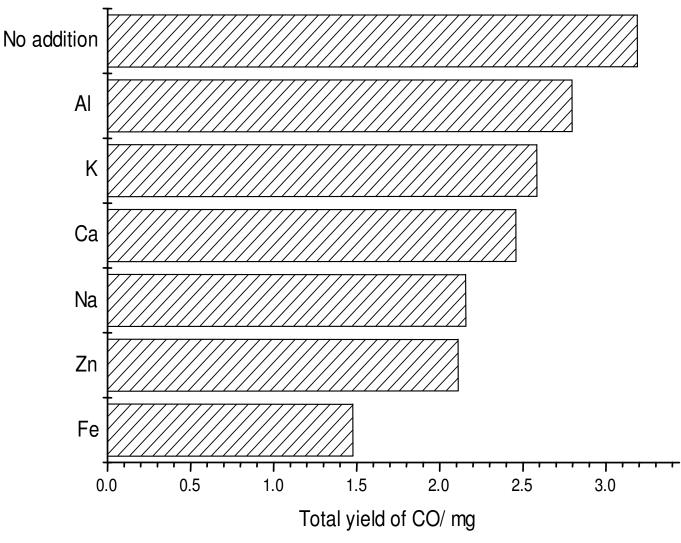


Figure 4. Effect of metal addition on the total yield of CO.

Al₂O₃<No-addition.

Effect of metal addition on reaction rate

The results showed that the yield of CO is much higher than that of CH₄. Therefore, to dynamically illustrate the effect of metal addition on the pyrolysis of sawdust, the average reaction rate ω was defined on the basis of Q_f and τ_f .

$$\omega = \frac{Q_f}{\tau_f}$$

Figure 7 gives the comparison of reaction rate for different metal addition. It showed that the additions lowered the reaction rate. The order of reaction rate was No-

addition>Al₂O₃>Fe₂O₃>ZnO>KCl >CaO>NaCl.

Conclusion

In this paper, the influence of metal elements on the fastpyrolysis of sawdust was investigated and FTIR analyzer was used to detect the yields of CO and CH₄. Statistical analysis was performed to demonstrate the effect of metal element addition on the pyrolysis of sawdust kinetically. The conclusions are summarized as follows: (1) All the metal additions inhibited the yields of CO and CH₄ and the order of inhibiting ability was Fe₂O₃>ZnO> NaCl> CaO >KCl>Al₂O₃; (2) The addition of Al₂O₃/Fe₂O₃/ZnO shortens the completion time of CO and CH₄, especially for Fe₂O₃ while the others have relatively little effect; (3) All the metal additions lowered the reaction rate of biomass pyrolysis and the reaction rate order was noaddition>Al₂O₃>Fe₂O₃>ZnO>KCl>CaO>NaCl.

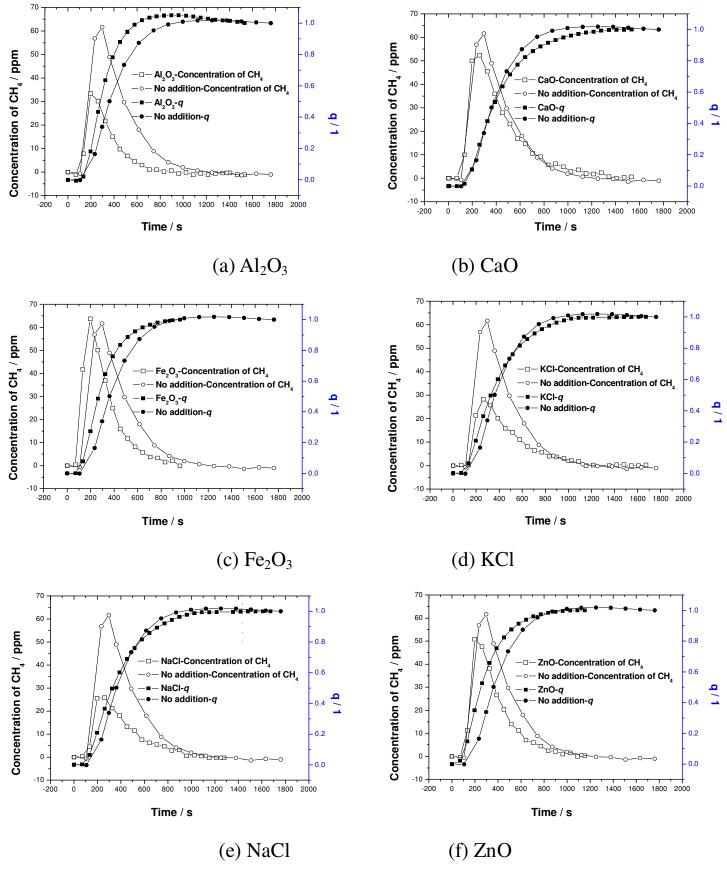


Figure 5. Effect of metal addition on the evolution of CH4.

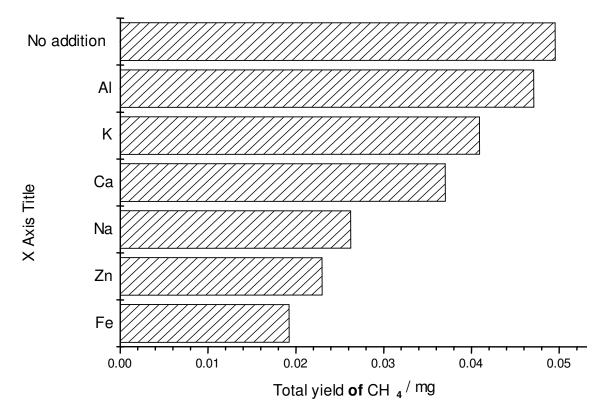


Figure 6. Effect of metal addition on the total yield of CH₄.

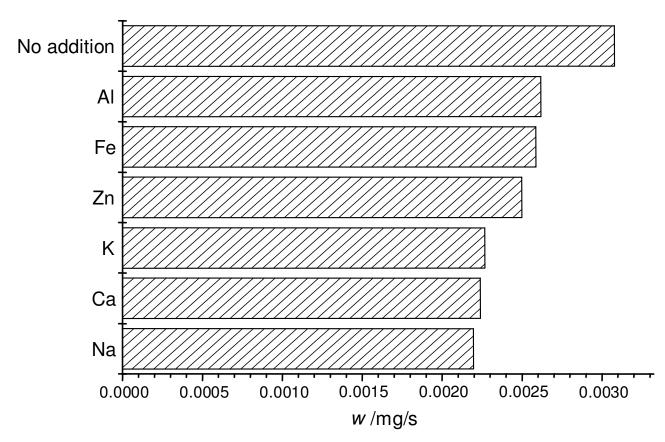


Figure 7. Effect of metal addition on the reaction rate of sawdust pyrolysis.

ACKNOWLEDGEMENTS

The present work is supported by National Natural Science Funds (No. 50976086), Major State Basic Research Development Program (No. 2005CB 221206).

REFERENCES

- Desmond St A, Radlein G, Sarah Mason L (1991). Hydrocarbons from the Catalytic Pyrolysis of Biomass. Energy Fuels, 5: 760-763.
- Jensen A, Dam Johansen K, Wójtowicz MA (1998). TG-FTIR study of the influence of potassium chloride on wheat straw pyrolysis. Energy Fuels, 12(5): 929-938.
- Zabaniotou A, Ioannidou O, Skoulou V (2008). Rapeseed residues utilization for energy and 2nd generation biofuels. Fuel, 87(8): 1492-1502.
- Ross AB, Jones JM, Kubacki ML (2008). Classification of macroalgae as fuel and its thermochemical behaviour. Bioresour. Technol. 99(14): 6494-6504.

- Yang CY, Lu XS, Lin WG (2006). TG-FTIR Study on Corn Straw Pyrolysis-influence of Minerals. Chem. Res. Chinese University, 22(4): 524-532.
- Ilknur D, Sevgi S (2008). The effects of different catalysts on the pyrolysis of industrial wastes (olive and hazelnut bagasse). Bioresour. Technol. 99(17): 8002-8007.
- Zheng JL, Yi WM, Wang NN (2008). Bio-oil production from cotton stalk. Energy Conversion Manage. 49(6): 1724-1730.
- Pengmei L, Jie C, Tiejun W (2004). A Kinetic Study on Biomass Fast Catalytic Pyrolysis. Energy Fuels, 18: 1865-1869.
- Baratieri M, Baggio P, Fiori L (2008). Biomass as an energy source: Thermodynamic constraints on the performance of the conversion process. Bioresour. Technol. 99(15): 7063-7073.