Full Length Research Paper

# Fouling and boring organisms that deteriorate various European and tropical woods at Turkish seas

Selim Sen<sup>1</sup>\*, Huseyin Sivrikaya<sup>2</sup>, Mesut Yalcin<sup>1</sup>, Ahmet Kerem Bakir<sup>2</sup> and Bilal Ozturk<sup>3</sup>

<sup>1</sup>Duzce University, Forest Faculty, Duzce - Turkey. <sup>2</sup>Zonguldak Karaelmas University Bartin Forest Faculty, Bartin - Turkey. <sup>3</sup>Ege University, Fisheries Faculty, Izmir - Turkey.

Accepted 4 March, 2010

This study aims to investigate the diversity of fouling and boring organisms damaging wood material at Turkish coasts. Trials were carried out at six harbour sites throughout the seas surrounding Turkey. Various Euopean and tropical wood samples were hanged down at a depth of six meters in the sea for a period of one year. Identification of the organisms obtained from wood panels revealed the presence of five wood borer and 26 fouling species. Iskenderun harbour had the highest boring organism diversity (five species) and it was followed by Trabzon and Finike harbours (three species) and Bandirma, Eregli and Alacati harbours (two species). The two molluscan boring species, *Teredo navalis* and *Lyrodus pedicellatus* were observed at all harbour sites, but *Nototeredo norvegica* was at Trabzon and Iskenderun harbours only. *Bankia carinata* was obtained only at Iskenderun harbours. All native tree species, except for the olive, were significantly damaged by fouling and boring organisms.

Key words: Wood destroyer organism, mollusca, crustacea, Turkey coasts.

# INTRODUCTION

Wood material is under significant exposure of physical and biological factors in the marine environment (Mouzouras et al., 1990; Johnson et al., 1992). Damage caused by marine borers to wood structures has been subjected to several scientific researches beginning from the early 18th century. Among the pioneering studies, Sellius (1733) investigated species of the family Teredinidae and Linnaeus (1758) gave detailed species accounts of boring organisms in "Systemae Nature". These researches were followed by Adams and Adams (1854 - 1858) and Jeffreys (1860). The boring organisms are classified to the families Teredinidae and Pholadidae (Mollusca), Limnoridae, Sphaeromatidae and Cheluridae (Crustacea), respectively. The first two families are abundant in the marine environment and have a strong influence on wood structures (Ryabchikov, 1957).

Wooden material is being widely used in the sea due to its abundance that means renewable material, elastic properties, low production costs and easy plantation (Eaton, 1985; Cragg et al., 1999). Moreover, mechanical properties of wood make it an ideal structure for marine constructions. Hard wood material is preferred in localities exposed to high levels of physical damage, because of their natural durability and dense formation. In some other applications, preservative treated soft wood may also be used (Oliver, 1974; Plaster and Sawyer, 1998).

Limited number of studies have been conducted with regard to durability of wood as well as biodiversity of boring organisms in Turkey waters. Demir (1954) detected Teredo navalis in deep waters of the Marmara Sea. Berkel (1961) reported that several woods used in waters around Istanbul were rapidly destroyed by boring organisms. Sekendiz (1981) examined T. navalis in the East Black Sea region and found boring organisms in the Turkish waters. Pinar (1977) carried out ecological experiments on fouling and boring organisms and investigated the effectiveness of antifouling paints on wood, metal and glass panels in the harbors of the Amasra, İstanbul, Canakkale, İzmir and Mersin for 12 months. At these stations, T. navalis, Limnoria tripunctata and Chelura terebrans were identified in untreated black pine (Pinus nigra). The boring activity was severe in all harbors except İzmir. Bobat (1994) studied durability of treated wood species (Scots pine, fir, oak and beech)

<sup>\*</sup>Corresponding author. E-mail: selimsen@duzce.edu.tr. Tel: +903805421137 (3301).

with creosote and chromated copper borate (CCB) over 14 months in the harbors of İzmir, Mersin and Trabzon. He found that samples exposed in the Marmara Sea were not degraded, whereas untreated samples, except for oak, were almost destroyed in the Mediterranean and Black Seas. Two mollusks were found in Scots pine and oak treated with CCB (chromated copper borate) and exposed in the Mediterranean and Black Seas. Bobat (2002) studied marine wood-boring organisms in Turkish Eastern Mediterranean and Black Sea Coastal Waters. Sivrikava (2003) investigated marine borers in samples of both sapwood and heartwood of Scots pine, oak and chestnut in Amasra on the Black Sea coast. During the 12-month trial, only T. navalis was identified in the wood samples. In Scots pine samples, sapwood suffered slightly more attack than heartwood.

#### MATERIALS AND METHODS

The study was carried out at six harbours (Trabzon, Eregli, Bandirma, Alacati, Finike, and İskenderun) along the Turkish coasts. Wood samples of 33 tree species (18 European and 15 tropical originated) were located at each sampling station. The European species were Juniper, Walnut, Ash, Mulberry, Fir, Hornbeam, Elm, Austrian pine, Beech, Chestnut, Alder, Cherry, Oak, Scots pine, Cedar, Cypress, Black locust and Olive. The Tropic African Species were Afrormosia, Akajou, Azobe, Bilinga, Bubinga, Douka, Dousse, Gombe, Iroko, Limba, Movingui, Ovengkol, Padauk, Sapelli and Wenge. The wood materials used were 200x75x25 mm in dimensions, prepared according to TS EN 275/2000 standards. Woods were drilled at both ends and lined up over a steel wire with 25 mm of space in between. The wooden panels were then hanged down to a depth of 6 m, during 15 - 30 September 2006 at all study stations. After the panels stayed for one year in the marine environment, they were removed from the sea during 1 - 10 November 2007 and transported to the laboratory of Ege University Faculty of Fisheries for examination. The fouling and boring organisms associated with wooden panels were sorted and identified using a stereomicroscope, following keys of Turner (1966), Schultz (1969), Parenzan (1974) and Cachia et al. (2004).

Evaluation of marine organism attacked on treated and untreated wood samples was evaluated by visual inspection follow the instructions given the standard TS EN 275/2000. Destruction points according to standard are 0 point: no destruction, 1 point: little destruction, 2 point: moderate destruction, 3 point: violent destruction and 4 point: fully destruction.

#### **RESULTS AND DISCUSSION**

#### Fouling organisms

The examination of fouling organisms obtained from wooden panels revealed the presence of 26 species belonging to Porifera, Bryozoa, Polychaeta, Cirripedia, Mollusca and Tunicata (Table 1). The most diverse group was Mollusca with 17 species, followed by Polychaeta (4 species) and Porifera (2 species). The rest of the systematic groups (Bryozoa, Cirripedia and Tunicata) was represented by only one species for each (Figure 1).

According to species distribution among the studied harbour sites, Iskenderun Bay had the highest number of

fouling organisms; a total of 18 species mostly belonging to Mollusca (14 species) were determined. The diversity at other harbours were significantly lower; six species were identified from Alacati and Finike harbours, followed by Bandirma harbour (5 species) and Trabzon and Eregli harbours (4 species) (Figure 2).

### **Boring organisms**

Identification of boring organisms obtained from wood panels resulted in the presence of a total of five species belonging to Mollusca and Crustacea was shown in Table 2. Proportion of boring organisms according to harbour sites was shown in Figure 4. Marine wood borers determined at Trabzon harbour were T. navalis Linné 1758, Lyrodus pedicellatus Quatrefages 1849 and Nototeredo norvagica Spengler 1792. The severity of two marine wood borers, T. navalis and L. pedicellatus, were lower in Eregli harbour, compared to Trabzon harbour (Figure 3). Only two molluscan wood borers, L. pedicellatus and Teredo navalis were deter-mined in Bandirma harbour, the latter causing higher damage. The proportion of damaged wood panels was the lowest in Alacati harbour. The two wood boring species identified in Alacati harbour were T. navalis and L. pedicellatus. Wood boring organisms identified at Finike harbour were Teredo navalis, L. pedicellatus (Mollusca) and L. tripunctata (Crustacea). Highest damage was caused by T. navalis at this site. Boring organisms identified from Iskenderun harbour were L. tripunctata (Crustacea), T. navalis (Figure 5a), L. pedicellatus (Figure 5b), N. norvagica (Figure 5c) and Bankia carinata (Mollusca).

## Marine durability of the wood species

Boring organisms identified on the wood samples and natural durability classification of the tree species were shown in Table 4. Marine durability classification of the tree species was determined according to standard TS EN 275/2000 and that study was published at the previous issue (Sen et al., 2009). After the ratings were determined for the Duncan test, 33 wood species were arranged in 9 natural durability categories in Table 3. The wood species with similar durability are indicated by the same letter in homogenous groups. None attack was observed in test samples treated with chromated copper arsenat (CCA) and copper-chrom-boron (CCB) in the control groups. Table 3 also shows the natural durability of the wood species from the highest to the lowest.

Millettia laurentii and Tieghemella heckelii showed the best performance followed by Lophira alata, Pterocarpus soyauxi and Olea europaea. Olivewood had surprisingly showed high durability in the range of 5. These five species were degraded less than other tropic species. Slightly lower durability was observed by Guibourtia ehie and Nauclea diderichii (group 3), Distemonanthus Table 1. Fouling organisms found on wood samples exposed at six harbour sites.

Organism	Trabzon	Bandirma	Eregli	Alacati	Finike	İskenderun
Porifera						
Sycon raphanus Schmidt, 1862				*		
Porifera (sp.)		*		*	*	*
Bryozoa						
Bryozoa (sp.)	*	*	*	*	*	*
Polychaeta						
Filograna sp.			*			
Pomatoceros triqueter (Linnaeus, 1767)				*		
Spiobranchus tetrocerus (Schmarda, 1861)						*
Serpulidae (sp.)	*	*			*	
Cirripedia						
Balanus amphitrite Darwin, 1854	*	*	*		*	*
Mollusca						
Vermetus triquetrus Bivona Ant., 1832						*
Mytilaster lineatus (Gmelin, 1791)	*				*	*
Brachidontes pharaonis (Fischer, 1870)						*
Mytilus galloprovincialis Lamarck, 1819		*	*			
Septifer forskali Dunker, 1855						*
Pinctada radiata (Leach, 1814)						*
<i>Mimachlamys varia</i> (Linnaeus, 1758)						*
Spondylus gaederopus Linne, 1758						*
Spondylus cf. spinosus Schreibers, 1793						*
Spondylus sp.						*
Anomia epiphium Linne, 1758				*		*
Ostrea edulis Linnaeus, 1758						*
Ostreola stentina (Payraudeau, 1826)					*	*
Ostrea sp.						*
Chama gryphoides Linne, 1758						*
Chama pacifica Broderip 1834						*
Petricola lithophaga (Philippson, 1788)						*
Tunicata						
Tunicata (sp.)				*		*

\*Present in the location.

benthamianus and Chlorophora excelsa (group 4) and Afzelia bipindensis, Pericopsis elata and Entandropra gma cylindiricum (group 5). Juniperus foetidissima showed the highest resistance against marine borers and similar results were also observed with Didelotia africana (group 6). Terminalia superba, Guibourtia tessmannii, Castanea sativa, Juglans nigra, Robinia pseudoacacia, Cupressus sempervirens, Morus alba and Quercus petraea performed moderate durability against marine borers (group 7) with ratings of 2.58 - 3.17. Cedrus libani, Carpinus betulus and Khaya anthotheca showed high degradation (group 8) like Ulmus minor, P. nigra, Pinus sylvestris, Fraxinus excelsior, Prunus avium, Fagus orientalis, Alnus glutinosa and Abies nordmanniana had the same degradation respectively (group 9).

#### Conclusion

This study was conducted to determine the influence of fouling and boring organisms to wood material of various tree species at six harbour sites along Turkish coasts. From a total of five marine wood borers identified, all species were found at Iskenderun harbour. Three species were observed at Trabzon and Finike harbours and only two species were identified in Bandirma, Eregli and Alacati harbours. The marine wood borer crustacean, *L. tripunctata*, was observed only at two harbours (Finike and Iskenderun) located at the Mediterranean coast of Turkey. Among the molluscan boring species, *T. navalis* and *L. pedicellatus* were the organisms most occurring at all the harbour sites. *B. carinata* specimens were obtain-



Figure 1. Distribution of boring organisms identified in the wood panels at the test areas

Table 2. Boring	organisms	identified	at each	harbour site	
Table 2. During	organisms	luentineu	aleach	narbour site.	

Organism	Trabzon	Bandirma	Eregli	Alacati	Finike	İskenderun
Crustacea						
Limnoria tripunctata Menzies, 1951					*	*
Molluca						
Teredo navalis Linné, 1758	*	*	*	*	*	*
Lyrodus pedicellatus Quatrefages, 1849	*	*	*	*	*	*
Nototeredo norvagica (Spengler, 1792)	*					*
Bankia carinata (Gray J.E., 1827)						*

\*Present in the location.

ed only from Iskenderun harbour, whereas, *N. norvegica* only found at Trabzon and Iskenderun harbours The finding of the this study indicated that tree species with nondurable heartwood having low natural durability were mostly damaged by *Teredo navalis*, which is the

dominant marine wood borer in all harbour sites excludeing Iskenderun harbour. An opposing situation was observed in the naturally dense and durable heartwoods, where the damage of *L. pedicallatus* was much more pronounced than *T. navalis*. Despite the fact that only five

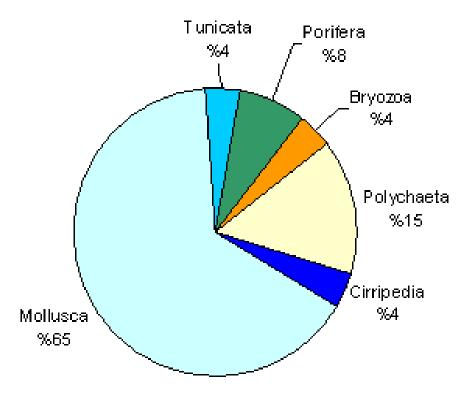


Figure 2. Percentage distribution of fouling organisms according to main systematic groups.

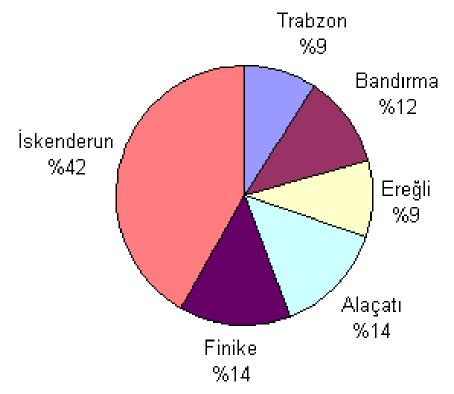


Figure 3. Proportion of fouling species according to harbour sites.

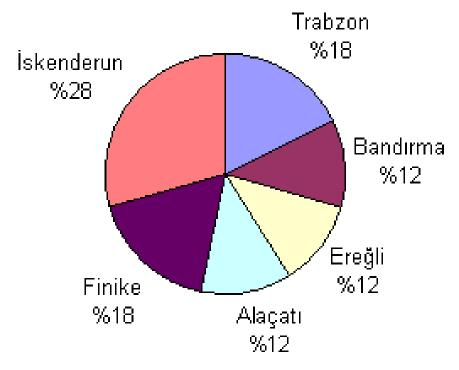


Figure 4. Proportion of boring organisms according to harbour sites.

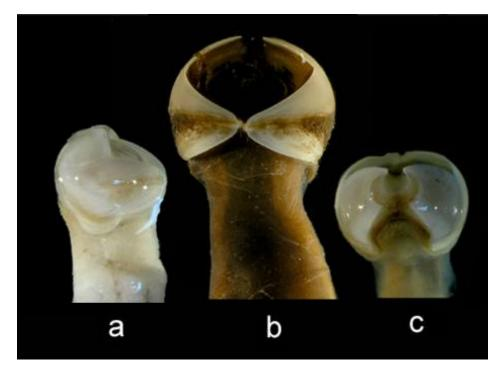


Figure 5. a.) Teredo navalis b.) Lyrodus pedicellatus c.) Nototeredo norvegica

boring species was identified within the framework of this study, a higher number of wood detoriating organism probably occur throughout the study area. An improved methodology and the examination of wood panels that were exposed to marine environment within shorter periods may reveal a more diverse boring organism fauna. Table 3. Boring organisms identified at each harbour site

	Black sea		Marmara	Agean	Mediterranean	
	Trabzon	Ereğli	Bandırma	Alaçatı	Finike	İskenderun
Crustacea						
Limnoria tripunctata (Menzies, 1951)					*	*
Mollusca						
<i>Teredo navalis</i> (Linné, 1758)	*	*	*	*	*	*
Lyrodus pedicellatus (Quatrefages, 1849)	*	*	*	*	*	*
Nototeredo norvagica (Spengler, 1792)	*					*
Bankia carinata (Gray J.E., 1827)						*

**Table 4.** Natural durability classification of European and tropical African tree species in view of destruction points obtained from Duncan test results.

Dura	bility Groups	Tree Species used test	DP	HG	Tn	Lp	Nn	Lt	Bc
	Scots pine	treated with CCA	0,00	s	-	-	-	-	-
	Control Samples	treated with CCB	0,00	s	-	-	-	-	-
1	Wenge	Millettia laurentii	0,29	а		+	+		
	Douka	Tieghemella heckelii	0,33	а		+		+	
	Azobe	Lophira alata	0,58	b		+	+		
2	Paduk	Pterocarpus soyauxii	0,71	b			+	-	
	Olive	Olea europaea	0,79	b	+	+			
3	Ovangkol	Guibourtia ehie	1,00	С	+	+			
	Bilinga	Nauclea diderichii	1,00	с		+	+	+ + + + + + +	
4	Movingui	D. benthamianus	1,42	d	+	+		+	
	Iroko	Chlorophora excelsa	1,75	d		+	+		
	Dousse	Afzelia bipindensis	1,92	е	+	+	+	+	
5	Afrormosia	Pericopsis elata	1,96	е	+	+			
	Sapelli	E. cylindiricum	2,00	е	+	+	+	+	
6	Juniper	Juniperus foetidissima	2,21	f	+	+		+	
	Gombe	Didelotia africana	2,38	f	+	+		+	
	Limba	Terminalia superba	2,58	g	+	+		+	
	Bubinga	Guibourtia tessmannii	2,63	g	+	+		+	
	Chestnut	Castanea sativa	2,67	g	+	+			
7	Walnut	Juglans nigra	2,88	g	+	+		+	
	Black locust R. pseudoacacia		2,94	g					
	Cypress	Cupressus sempervirens	3,04	g	+	+		+	
	Mulberry	Morus alba	3,08	g		+		+	
	Oak	Quercus petraea	3,17	g	+	+			
	Cedar	Cedrus libani	3,29	h	+	+			
8	Hornbeam	Carpinus betulus	3,46	h	+	+			
	Akajou	Khaya anthotheca	3,50	h	+	+	+	+ + + + + + + + + + + + + + + + + + + +	
	Elm	Ulmus minor	3,71	i	+	+		+	+*
	Austrian pine	Pinus nigra	3,75	i	+	+		+	
	Scots pine	Pinus sylvestris	3,75	i					
9	Ash	Fraxinus excelsior	3,75	i	+	+		+	
	Cherry	Prunus avium	3,75	i	+	+		+	
	Beech	Fagus orientalis	3,88	i	+	+		+	
	Alder	Alnus glutinosa	3,92	i					
	Fir	Abies nordmanniana	3,96	i	+	+		+	

HG: Homogeneous groups DP: Destruction Point Results is based on destruction degrades. α=0.05 On: Organism number, Tn: *Teredo navalis*, Lp: *Lyrodus pedicallatus*, Nn: *Nototeredo norvagica*, Lt: *Limnoria tripunctata*, Bc: *Bankia carinata* 

\* It was shown only Iskenderun harbour in Mediterranean

#### REFERENCES

- Adams H, Adams A, Voorst J (1854). The genera of recent Mollusca (3), London.
- Bobat A (1994). The uses and natural durability of impregnated wood material in mine tunnel and marine. Ph. D. Thesis, Black Sea Technical University, Graduate School of Natural and Applied Sciences, Department of Forest Industrial Engineering, Trabzon-Turkey.
- Bobat A (2002). Comparison of marine wood-boring organisms in Turkish Eastern Mediterranean and Black Sea Coastal Waters, Second Int. Conference on Oceanography of the Eastern Mediterranean and Black Sea : Similarities and Differences of Two Interconnected Basins, METU, Ankara.
- Cachia C, Mifsud C, Sammut PM (2004). Caudofoveata, Solenogastres, Bivalvia, Scaphopoda and Cephalopoda. Backhuys Publishers, Leiden, p. 269.
- Cragg SM, Pitman AJ, Henderson SM (1999). Developments in the understanding of the biology of marine wood boring crustaceans and in methods of controlling them. International Biodeterioration and Biodegradation, 43: 197-205.
- Demir M (1954). The Invertebrate marine animals of Bosporus and Island Seashores, Istanbul University, Science Faculty, Hydrobiology Research Institute Publication, Public No:3., Istanbul.
- Eaton RA (1985). Preservation of marine timbers. In: Findley, W.P.K., 1985. Preservation of timbers in the tropics, Adam and Charles Black, London, pp. 157-188.
- Johnson BR, Ibach RE, Baker AJ (1992). Effect of salt water evaporation on tracheid separation from wood surfaces. Forest Prod. J. 42: 57-59.
- Mouzouras R, Jones AM, Jones EBG, Rule MM (1990). Non-destructive evaluation of hull and stored timbers from the tudor ship Mary Rose. Stud. Conserv. 35: 173-188.
- Oliver AC (1974) Timber for marine and freshwater construction. Timber Research and Development Association, High Wycombe, UK, p. 65.

- Parenzan P (1974). Carta d'Identità delle conchiglie del Mediterraneo. Vol. 2. Bios Taras, Taranto, pp. 283-544.
- Pinar E (1997). Fouling and boring organisms of Turkey Harbors, Effects of antifouling – antiboring paints on these organism. DKK Hydrograph Publication, DH-1049/DEBSS, Cubuklu-Istanbul.
- Plaster SEM, Sawyer GS (1998). A survey to assess the current and future usage of timber in British port structures. Institute of Wood Science 146: 287-293.
- Ryabchikov PI (1957). Distribution of Wood Borers in the Seas of the USSR. Moscow: Akaddemia Nauk. SSSR. Inst. Okean. p. 229.
- Schultz GA (1969). How to know the marine isopod crustaceans. Wm. C. Brown Company Publishers, Iowa, p. 359.
- Sellius G (1733). Historia naturalis teredinis seu xlophagi marini tubulochonchoidis speciatim Belgici, Trajecti ad Rhenum, p. 366.
- Sekendiz OA (1981). The investigations on harmful animals technically from division of East Black Sea. The University of Black Sea Technical. Forest Faculty Publications, Trabzon, pp. 127-12.
- Sivrikaya H (2003). The impregnability and durability characteristics of sapwood and heartwood, Ph. D. Thesis, ZK University, Graduate School of Natural and Applied Sciences, Department of Forest Industrial Engineering, Bartin-Turkey, p. 187.
- TS EN 275/2000. Turkish Standards, Wood preservatives Determination of the protective effectiveness against marine borers.
- Turner R (1966). A survey and illustrated catalogue of the Teredinidae (Mollusca:Bivalvia). The Museum of Comparative Zoology. Harward University, Cambridge, p. 265.