Full Length Research Paper

Cultivation of the microalga, *Chlorella pyrenoidosa*, in biogas wastewater

Zheng Jiang¹*, Li Zhongbao¹*, Lu Yinghua², Tang Xuemin¹, Lu Bin¹, Li Yuanyue¹, Lu Zhiqiang¹, Lin Yaojiang³ and Zhou Jixin³

1Key Laboratory of Science and Technology for Aquaculture and Food Safety in Fujian Province University, Fisheries College of Jimei University, Xiamen 361021, China.

²Department of Chemical and Biochemical Engineering, College of Chemistry and Chemical Engineering, Xiamen University, Xiamen 361005, China.

³Shuntian Environmental Technology Limited Company, Longyan 364000, China.

Accepted 1 June, 2011

Biogas wastewater is always a problem as a result of its extremely high concentrations of nitrogen and phosphorus, which is the main reason for the eutrophication of the surrounding water. The microalga, *Chlorella pyrenoidosa*, can utilize the nitrogen and phosphorus in wastewater for its growth. Therefore, the microalga was introduced to be cultivated in the biogas wastewater, which could not only bioremediate the wastewater, but also produce plenty of the microalga biomass that could be used for the exploitation of fertilizers, feed additives and biofuels. This study showed that the microalga, *C. pyrenoidosa* could grow well in the biogas wastewater under optimal condition: initial cell density of 0.15 (OD₆₈₀), pH 8 and illumination intensity of 10000 LX. Under the optimal condition, the dry cell weight of the microalga ereached 0.1 g/L after cultivation in the wastewater for fourteen (14) days; in the meantime, the microalga also removed 71.8% of phosphorus, 100% of ammoniacal nitrogen (NH₄⁺-N), 52.8% of nitrate nitrogen (NO₃-N) and 23.0% of nitrite nitrogen (NO₂-N) from the biogas wastewater, suggesting that the cultivation of *C. pyrenoidosa* in biogas wastewater would be efficient for the treatment of wastewater. This study also provided a low-cost way to produce the microalga and its relevant products.

Key words: Chlorella pyrenoidosa, biogas wastewater, cultivation, phosphorus, nitrogen.

INTRODUCTION

Biogas projects are widely established to deal with the waste produced in the feeding of poultry and animal. The projects greatly reduce the direct pollution caused by the waste, especially in countryside. However, large amount of biogas wastewater produced in the process is always a problem as a result of its high concentrations of nitrogen and phosphorus, which would cause the eutrophication of the environmental water if the wastewater is discharged directly to the environment. Although, many microorganic and chemical technologies have been used to treat the biogas wastewater, the expensive operation cost and large early investment limit their applications.

Microalgae are autotrophic organisms in water that play an important role in the elimination of pollutants in water environment. They have strong survival abilities and can absorb nitrogen and phosphorus in wastewater for their growth. Nowadays, many kinds of microalgae have been widely used in the bioremediation of water environment, especially the treatment of wastewater (Carlos et al., 1997; Luz et al., 2002; Zheng et al., 2011). Chlorella, Cvanobacteria and some diatom species were the microaglae usually used in the treatment of wastewater and Chlorella has relatively higher removal of nitrogen and phosphorus in wastewater (Wang et al., 2010). Therefore, cultivation of the microalga Chlorella in the biogas wastewater cannot only eliminate the excess nitrogen and phosphorus in the wastewater to avoid the eutrophication of the environmental water, but also obtain large amount of the valuable microalga, which can be

^{*}Corresponding authors. E-mail: li2000zb@gmail.com; zhengjiang618@gmail.com.

used for the exploitation of fertilizers and feed additives.

In addition, biomass energy of microalga is one of the most potential renewable energy with the advantages of rapid reproduction, simple pyrolysis process and no environmental pollution (Hu et al., 1999). However, the over expensive material limits the industrial application of the biomass energy (Hu et al., 1999; Ashish et al., 2009). Bioremediation of wastewater by microalgae cannot only provide the microalgae feedstock for their biomass energy, but also greatly reduce the material cost of the biofuel (Zheng et al., 2011). Therefore, cultivation of *Chlorella* in the biogas wastewater also provides a low-cost way for the exploitation of the microalgae biomass energy.

This study examined the growth of *Chlorella pyrenoidosa* in the biogas wastewater and optimized the cultivating condition of the microalga in the wastewater. The bioremediation of the wastewater by the microalga was also discussed, which would be useful for the treatment of the biogas wastewater and the production of the microalga biomass.

MATERIALS AND METHODS

Microalga, culture medium and culture condition

The microalga, *C. pyrenoidosa* was provided by Professor Zhou Lihong in Fisheries College of Jimei University. The culture medium was the f/2 medium which consist of NaNO₃ 74.8 mg/L, KH₂PO₄ 4.4 mg/L, Na₂SiO₃ 10 mg/L, ferric citrate 3.9 mg/L, ZnSO₄ 23 μ g/L, MnCl₂·4H₂O 178 μ g/L, CaCl₂·6H₂O 12 μ g/L, Na₂MoO₄·2H₂O 7.3 μ g/L, CuSO₄·5H₂O 10 μ g/L and Na₂EDTA·2H₂O 4.35 μ g/L. The f/2 medium was sterilized before use. *C. pyrenoidosa* was cultivated in the f/2 medium at the temperature of 21±1°C and under the illumination intensity of 5000 LX for 12 h each day before the microalga was inoculated to the biogas wastewater.

Experimental methods

C. pyrenoidosa of different volumes were centrifugated respectively under 4000 rpm for 10 min. After the microalga sedimentations were washed by distilled water and centrifugated twice, they were inoculated to 50 ml biogas wastewater in a 150 ml flask, respectively, to form different initial densities. Then, they were cultivated at 21°C under the illumination intensity of 5000 LX for 12 h each day, and their growth were determined daily by testing the optical densities at 680 nm as previously described (Yang et al., 2008) in order to study the growth of *C. pyrenoidosa* with different initial densities in the biogas wastewater. The dry cell weight of the microalgae was calculated according to the linear equation between OD₆₈₀ and the dry cell weight of the microalga, which was: dry weight (mg/mL) = 0.207OD₆₈₀ + 0.0022 (the linear-fitting coefficient $R^2 = 0.9984$), which was figured out according to the previous method (Yang et al., 2008).

The cultivation condition of *C. pyrenoidosa* in the biogas wastewater was optimized according to the orthogonal experiment designed in Table 1. The inoculation method and the determination of the growth were the same as earlier mentioned, and the microalga was cultivated in the wastewater for 7 days.

To learn the bioremediation of the biogas wastewater by *C. pyrenoidosa*, the microalga was cultivated in 600 ml wastewater for two weeks under the optimal condition in the previous orthogonal experiment. The growth of the microalga was detected every day as

previously described (Yang et al., 2008) and the concentrations of nitrate nitrogen (NO₃-N), nitrite nitrogen (NO₂-N), ammoniacal nitrogen (NH₄⁺-N) and phosphorus (P) in the wastewater were analyzed every two days using the standard methods (Lei, 2006).

RESULTS AND DISCUSSION

Growth of *C. pyrenoidosa* with different initial densities

As shown in Figure 1, C. pyrenoidosa of different initial densities could grow in the biogas wastewater and their growth increased rapidly in the first three days, then slowed down in the next ten days, and almost stopped in the last five days, which could be due to the gradual consumption of certain nutrient elements like nitrogen and phosphorus in the wastewater. Microalgae have been widely used in the treatment of wastewater for their strong survival abilities and efficient utilization of nitrogen and phosphorus in wastewater (Carlos et al., 1997; Luz et al., 2002; Zheng et al., 2011). This study also proved that the microalga C. pyrenoidosa could grow well in biogas wastewater and might be a good candidate microalga for the treatment of the wastewater. Although, C. pyrenoidosa with all different initial densities could grow well in the wastewater, lower initial density would be preferred for lower cost. Therefore, the initial densities of OD₆₈₀ 0.05, 0.1 and 0.15 were considered in the subsequent orthogonal experiments.

Optimization of cultivation condition for *C. pyrenoidosa* in the biogas wastewater

According to the analysis of orthogonal experiments (Table 2), the optimal condition for the growth of *C. pyrenoidosa* in the biogas wastewater were obtained: initial density (OD_{680}) of 0.15, pH 8 and illumination intensity of 10000 LX. Among the three factors, pH had the largest influence on the growth of the microalga in the biogas wastewater. Under the optimal condition, the microalga, *C. pyrenoidosa* could grow very well in the biogas wastewater (Figure 2) and the production of the microalga was about 0.1 g/L (dry weight) after cultivation in the wastewater for fourteen (14) days, which was more than three times of the initial dry weight.

Chlorella is one of the most important microalgae usually used in the treatment of wastewater. Luz et al. (2002) reported the removal of ammonium and phosphorus ions from synthetic wastewater by the microalgae *Chlorella vulgaris*, Yang et al. (2008) studied the growth of *C. pyrenoidosa* in wastewater from cassava ethanol fermentation and Ashish et al. (2010) studied the cultivation of *Chlorella minutissima* in the municipal wastewater for the biofuel. These researches showed that the microalgae had good growth in the wastewaters, but their growth highly depended on the cultivation modes, conditions and so on. Therefore, it is necessary to

Table 1. Design of the orthogonal experiment.

Level	Factor				
	Initial density (OD ₆₈₀)	рН	Illumination intensity (LX)		
1	0.05	6	2500		
2	0.10	7	5000		
3	0.15	8	10000		

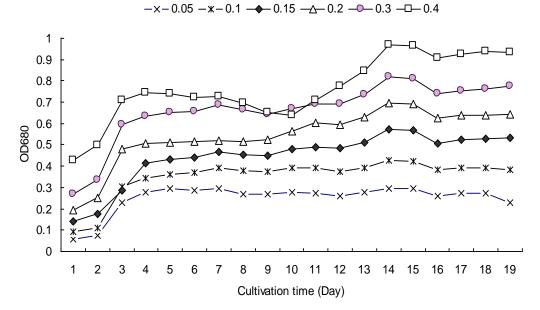


Figure 1. Growth of C. pyrenoidosa with different initial densities in the biogas wastewater.

		Factor				
Level		Initial density (OD ₆₈₀)	рН	Illumination intensity (LX)	Final density (OD ₆₈₀)	
1		0.05	6	2500		
2		0.10	7	5000		
3		0.15	8	10000		
Experiment numbers	1	1	1	1	0.052	
	2	1	2	2	0.322	
	3	1	3	3	0.486	
	4	2	1	2	0.124	
	5	2	2	3	0.423	
	6	2	3	1	0.437	
	7	3	1	3	0.162	
	8	3	2	1	0.375	
	9	3	3	2	0.543	
X1		0.29	0.11	0.29		
X2		0.33	0.38	0.33		
Х3		0.36	0.49	0.36		
Range		0.07	0.37	0.07		

Table 2. Analysis of orthogonal experiment.

X1, X2 and X3: the average values of final density at levels 1, 2 and 3, respectively, and the range is equal to the maximum difference among the three levels.

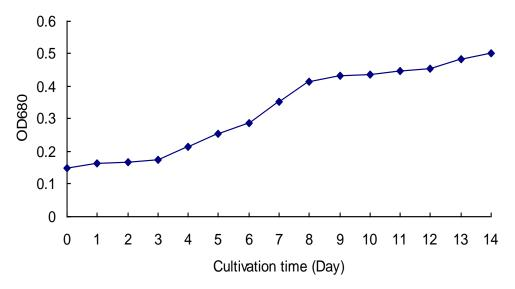


Figure 2. Growth of C. pyrenoidosa in the biogas wastewater under the optimal condition.

optimize the cultivation condition of the microalga in the biogas wastewater, and the results showed that the microalga had much better growth under the optimal condition (Figure 2).

Bioremediation of the biogas wastewater by C. pyrenoidosa

With the growth of C. pyrenoidosa, the concentrations of phosphorus (P), nitrate nitrogen (NO₃-N), nitrite nitrogen (NO_2-N) and ammoniacal nitrogen (NH_4^+-N) in the biogas wastewater decreased gradually (Figures 2 and 3). The P, NO₃-N and NO₂-N in the biogas wastewater were eliminated by 71.8, 52.8 and 23.0%, respectively, within fourteen (14) days, while the NH_4^+ -N in the wastewater was completely eliminated in the first four days after the microalga was inoculated to the wastewater. In the first eight days, with the rapid growth of the microalga, the concentrations of P, NO2-N, NO3-N and NH4+-N in the wastewater decreased very quickly. In the next days, both the growth rate of the microalga and the decreasing rate of the concentration of P in the wastewater slowed down, but the consumption rate of the NO₃-N in the wastewater accelerated remarkably. The rapid growth of C. pyrenoidosa in the first eight days could be due to the rich N and P in the wastewater. The slow growth in the next days could be due to the low concentration of P in the wastewater, so that P became the limiting factor to the growth of the microalga. Therefore, the growth of the microalga in the following days mainly depended on the NO₃-N in the wastewater and the concentration of the NO₃-N decreased rapidly in the following days.

Quite a few researches have been done on the bioremediation of wastewaters by the microalga, *Chlorella* and the results showed that the microalga had good

eliminations of the elements N and P in wastewaters (Luz et al., 2002; Nirupama, 2002; Zheng and Wang, 2010; Ashish et al., 2010). Luz et al. (2002) also found that the microalga C. vulgaris could remove 93% of ammonium from the synthetic wastewater within 2 days and 99% of ammonium within 6 days, which were similar to our results. In addition, the diluted wastewater was often used for the cultivation of microalga in many experiments (Nguyen et al., 1999; Luz et al., 2002) because most mciroaglae could not grow directly in the wastewater with high concentrations of nitrogen and phosphorus. However, our study showed that C. pyrenoidosa could grow directly in the biogas wastewater that had higher concentration of N or P than that of other wastewaters (Nguyen et al., 1999; Luz et al., 2002; Zheng et al., 2011), which suggested that the microalga C. pyrenoidosa had much higher survival in the biogas wastewater and could make better use of nitrogen and phosphorus in the wastewater.

Conclusion

The cultivation of the microalga, *C. pyrenoidosa* in the biogas wastewater was studied. Although, the concentrations of nitrogen and phosphorus in the wastewater were extremely high, the microalga could still grow well in the wastewater. With the orthogonal experiment, the optimal condition for the growth of *C. pyrenoidosa* in the biogas wastewater was obtained: initial density (OD₆₈₀) of 0.15, pH 8 and illumination intensity of 10000 LX. Under the optimal condition, the microalga had good growth in the biogas wastewater and its dry weight reached 0.1 g/L after cultivation for fourteen (14) days, which was more than three times of the initial dry weight. With the rapid growth of *C. pyrenoidosa* in the wastewater, the microalga also removed 71.8% of phosphorus, 100% of ammoniacal

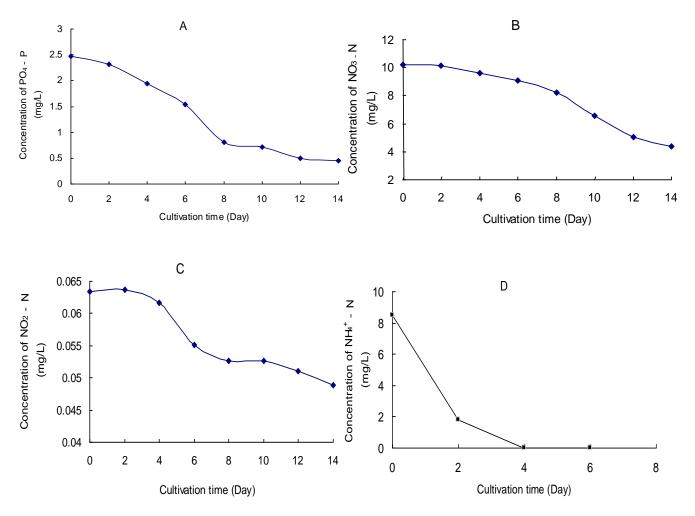


Figure 3. Eliminations of phosphorus (A), nitrate nitrogen (B), nitrite nitrogen (C) and ammoniacal nitrogen (D) in the biogas wastewater by *C. pyrenoidosa*.

nitrogen (NH₄⁺-N), 52.8% of nitrate nitrogen (NO₃-N) and 23.0% of nitrite nitrogen (NO₂-N) from the biogas wastewater within fourteen days, indicating that *C. pyrenoidosa* might be a good candidate microalga for the treatment of biogas wastewater. This study also provides a low-cost way for the exploitation of microalgae biomass for biofuel.

ACKNOWLEDGEMENTS

This study was supported by the Key Scientific and Technological Project of Fujian Province (2010Y0039), the Spark Project of Fujian Province (2010S0068) and the Foundation for Innovative Research Team of Jimei University, China (2010A004).

REFERENCES

Ashish B, Monica B, Senthil C, Das KC (2010). Chlorella minutissima-a promising fuel alga for cultivation in municipal wastewaters. Appl.

Biochem. Biotechnol. 161: 523-536.

- Carlos V, Inés G, Maria VL, JoséM V (1997). Microalgae-mediated chemicals production and wastes removal. Enzyme Microb. Technol., 20(8): 562-572.
- Hu FQ, Hou X, Wu QY (1999). Renewable bioenergy from the production of microalgae pyrolysis: a review. Journal of Liaoning University (Natural Science Edition), 26: 182-187.
- Lei YZ (2006). Chemical experiments for aquiculture water environment. Chinese Agriculture Press, Beijing, China. pp. 42-85.
- Luz ED, Manuel M, Juan PH, Yoav B (2002). Removal of ammonium and phosphorus ions from synthetic wastewater by the microalgae *Chlorella vulgaris* coimmobilized in alginate beads with the microalgae growth-promoting bacterium *Azospirillum brasilense*. Water Res., 36: 2941-2948.
- Luz TV, Claudia MDC, Claudia MR, Luz ED, Yoav B (2002). Treatment of recalcitrant wastewater from ethanol and citric acid production using the microalga *Chlorella vulgaris* and the macrophyte *Lemna minuscula*. Water Res., 36: 4185-4192.
- Nguyen NB, Mohammad IY, Nordin AKB (1999). Combination of *Chlorella vulgaris* and *Eichhornia crassipes* for wastewater nitrogen removal. Water Res., 33(10): 2357-2362.
- Nirupama M (2002). Biotechnological potential of immobilized algae for wastewater N, P and metal removal: a review. BioMetals, 15: 377-390.
- Wang L, Min M, Li YC, Chen P, Chen YF, Liu YH, Wang YK, Ruan R (2010). Cultivation of green algae Chlorella sp. In different

wastewaters from municipal wastewater treatment plant. Appl. Biochem. Biotechnol. 162(4): 1174-1186

- Yang CF, Ding ZY, Zhang KC (2008). Growth of *Chlorella pyrenoidosa* in wastewater from cassava ethanol fermentation. World J. Microbiol. Biotechnol. 24: 2919-2925.
- Zheng J, Hao JM, Wang B, Shui C (2011). Bioremediation of aquiculture wastewater by microalgae *Isochrysis zhanjiangensis* and production of the biomass material. Key Eng. Materials, 460-461: 491-495.
- Zheng J, Wang B (2010). Exploitation of *Chlorella pyrenoidosa*'s biomass energy by aquiculture wastewater. Proceedings of 2010 International Conference on Challenges in Environmental Science and Computer Engineering (CESCE 2010). IEEE CS, Wuhan, China. pp. 488-491.