ISSN 1684-5315 © 2011 Academic Journals

Full Length Research Paper

Comparative morphological and ecological studies of two *Stachys* species (sect. *Eriostomum,* subsect. *Germanicae*) grown in Turkey

Eyüp Erdoğan¹, Ekrem Akçiçek², Selami Selvi³* and Gülendam Tümen¹

¹Department of Biology, Faculty of Arts and Sciences, Çağış Campus, Balıkesir University, 10145 Balıkesir, Turkey.

²Department of Biology Education, Necatibey Education Faculty, Balıkesir University, 10100 Balıkesir, Turkey.

³Medical and Aromatical Plants Department, Altınoluk Vocational School, Balıkesir University,

10870 Altınoluk, Edremit, Balıkesir, Turkey.

Accepted 4 November, 2011

In this study, comparative morphological and ecological studies of *Stachys balansae* and *S. carduchorum* were investigated. Morphologically, general views of taxa and micromorphological features of the trichomes were studied. *S. balansae* differs from *S. carduchorum* in its leaves sericeouspilose on the upper surface and narrow oblong-lanceolate cauline leaves. It was observed that there are some differences in calyx and leaves indumentum in two species. In ecological studies, Stachys species grow on loamy and clayey-loamy soils, with pH of 7.29 to 7.60, with 2.32–6.06% of organic matter,110-172% of total salt content, 8.02 -24.51% phosphorus and 204-254% potassium.

Key words: Morphology, Micromorphology, Ecology, Lamiaceae, Stachys, Turkey.

INTRODUCTION

Stachys L., one of the largest genera of the Lamiaceae, contains about 300 species. It is a cosmopolitan genus centred in the warm temperate regions of the Mediterranean and South West Asia, with secondary centres in North and South America and Southern Africa; it is not present in Australia and New Zealand (Bhattacharjee, 1980). Stachys has 90 species (115 taxa) belonging to 13 subsections, 15 sections and 2 subgenera in Turkey. Of the 115 taxa, 54 (47%) are endemic to Turkey (Bhattacharjee, 1974, 1982; Davis et al., 1988; Sümbül, 1990; Falciani, 1997; Duman, 2000; Dinç and Doğan, 2006; İlçim et al., 2008; Daşkin et al., 2009; Akçiçek, 2010; Yilmaz et al., 2010; Martin et al., 2011; Erdoğan, 2011).

Stachys species are known in Anatolia as Adaçayı and Dağ çayı, and used as sage and in popular medicines to treat genital tumours, sclerosis of the spleen, inflammatory tumours, coughs and ulcers (Potoğlu-Erkaya and Koyuncu, 2007). Teas prepared from the whole plant or leaves are used in phytotherapy, possessing sedative,

as antispasmodic, diuretic and emmenagogue activities (Jovanovic et al., 2008). In addition, its aerial parts are orally used as herbal tea in the treatment of various infections, asthmatic, antibacterial, antioxidant rheumatic and other inflammatory disorders (Couladis et al., 2003; Grujic-Jovanovic et al., 2004; Matkowski and Piotrowska, 2006; Jovanovic et al., 2008; Ebrahimabadi, 2010). Recently, some studies have been conducted on the morphological and ecological of Stachys species (Demissew and Harley, 1992; Falciani et al., 1995; Šilić and Šolić, 2002; Uysal, 2002, 2003; Potoğlu-Erkaya 2007, Dinc and Öztürk 2008; Salmaki et al. 2008a, b, 2009; Dirmenci et al., 2010; Erdoğan, 2011). The aim of this study was to present the morphological and ecological features of two Stachys taxa close to each other and to discuss their taxonomic values.

MATERIALS AND METHODS

Plant specimens of the 2 species were collected from their typelocalities. Information about the plant material is given in Table 1. Species collected were examined in the herbaria and were determined using the relevant literature (Bhattacharjee, 1982; Duman, 2000). The specimens were dried according to standard

^{*}Corresponding author. E-mail: sselvi2000@yahoo.com.

Table 1. Specimens of *S. balansae* and *S. carduchorum* examined in Turkey.

Species

Collection data

Turkey. A4 Kastamonu: between Cide and Doğanyurt, 50 m, Yildiz 16556. A6 Sivas: Serefiye, 1800-2000 m, Yıldız 4922; Camlıkale, 1600–1800 m, Yıldız 6868; Susehri, 1300 to 1500 m, Yıldız 5740. A7 Giresun: Balaban dağları, 2700 m, P.H.Davis 20579, Dodds & Çetik (BM,K). A8 Artvin: Yusufeli, 1500 m, Yıldız 16704; Şavşat, 1400 m, Akçiçek 5227 & Dirmenci; Murgul, 2470 m, A.Düzenli 758 (ANK,E); Murgul, 2600 m, A.Duran 6846. Erzurum: Kop dağı, 2450 m, Akçiçek 5154 & Dirmenci; between Erzurum and İspir, 2000–2200 m, Z.Aytaç 3187 (GAZI); Kop dağı, 2450 m, Yıldız 16851; Kop dağı, 2300 m, Nydegger 12886 (G); between Erzurum and Tortum 1900 m, Nydegger 19293 (G); 23 km N from Aşkale to Trabzon, 2390 m, Uotila 19636 (G). Rize: Çamlihemşin, 1980 m, Akçiçek 5238 & Dirmenci; İkizdere, 2450 m, Akçiçek 5233 & Dirmenci; Çamlıhemşin, 2900 m, Güner 3001 (ANK); Ikizdere, 2400-2500 m, Güner 6594 & Vural (GAZI); Çamlıhemşin, 3000 m, Güner 4499 (ISTE 50227); İkizdere, Başköy, 2200 m, Güner 6075 (GAZI). Bayburt: Kop dağı, 2490 m, Hamzaoğlu 3543 (GAZI); Bayburt, 1500 m, Nydegger 19163 (G). A9 Erzurum: Olur, 2350 m, 05.08.2008, Yıldız 16861. Ardahan: Ulgar pass, 2540 m, 07.08.2008, Yıldız 16883. Kars: Sarikamiş, 2050 m, 15.07.1966, P.H.Davis 46552 (K). Artvin: . Yalnizçam pass 2300 m, 11.07.1959, Hub-Mor. 15273 (G); Ardanuç, 1700 m, 27.06.1957, P.H.Davis 30103 & Hedge (ANK,K). B5 Kayseri: Bakir Da., 2000 m, 29.06.1952, P.H.Davis 19437 Dodds & Çetik (ANK,K). B6 Kahramanmaraş: Göksun, Doğankonak, Binboğa dağı, 1800-2150 m, 02.07.1992, Z.Aytaç, H.Duman, No: 5228, (GAZI); Çardak, Berit Dag, 2800 m, 26.07.1952, P.H.Davis 20349, Dodds & Çetik, (ANK,BM,G,K,W). Sivas: Kunduz Dağ, 1800 m, 13.07.1969, Sorger 69-52-18 (W). B7 Tunceli: Pülümür to Mutu, 1780 m, 07.07.1959, Hub-Mor. 15272 (G).Munzur dağ, Ovacık, 2400 m, 18.07.1957, P.H.Davis 31371 & Hedge (ANK). **Erzincan**: Keşiş Daği, 2500-2600 m, 26.07.1957, P.H.Davis 31668 & Hedge (ANK,G,ISTE,K,W); between Erzincan and Kelkit, 2300 m, 02.07.2006, Hamzaoğlu 4122(BOZOK). B8 Erzurum: 20 km from Hinis to Pasinler, 1900 m, 12.07.1966, P.H.Davis 46343 (ISTE 52337, K); Erzurum, Eğerti village, 13.07.1976, 2200 m, A.Tatli 4644 (E). Muş: Bulanık-Muş, 2000 m, 14.07.1951, Hub-Mor. 11388 (G). B9 Ağrı: Tahir village, 2450 m, 12.08.2007, Dirmenci 3547. Bitlis: Reşadiye, Pelli, 1900 m, 06.07.1954, P.H.Davis 22366, O.Polunin, (ANK,K); Kars: Susuz, 2500 m, 06.09.1993, Y.Altan 5652 (GAZI); Ziyaret Da., 2250 m, 29.06.1957, P.H.Davis 30302 & Hedge (ANK,BM,G). C5 Adana: Bakir Da., 2000 m, 29.06.1952, P.H.Davis 19437 (ANK). C6 Kahramanmaraş: Engizek Dağı, 2000 m, 22.07.1987, H.Duman 3640 (GAZI); Ahır Dağ, 1830-2135 m, 07.1907, Haradjian 1663 (G,W); Cardak, Berit Dağ, 2800 m, 26.07.1952, P.H.Davis 20349, Dodds & Cetik (G, ISTE, W).

S. balansae

S. carduchorum

Turkey. B9 Bitlis: Karz Dağ, above Kotum, 6500 ft., 28.06.1954, P.H.Davis 22230 & Q.Polunin (K); ibid., 2200 m, 24.08.1954, P.H.Davis 24593 & Q.Polunin (ANK,BM,G,K); Van: Çatak, Kavuşşahap mountain, Karapet pass, 2750 m, 24.07.2009, Akçiçek 5335 & Dirmenci (ISTE); ibid., 3100 m, 23.07.1954, P.H.Davis 23214 & Q.Polunin (ANK,BM,K); ibid., 22.07.1954, P.H.Davis 23032 & Q.Polunin (BM,K); Artos Da., 3000 m, 02.09.1956, McNeill 751 (K); Bitlis / Van: 10 km S.E. of Belli, 9000 ft., 08.07.1954, P.H.Davis 22571 & Q.Polunin (K). **C9** Hakkari: Cilo Da, 2438 m, 10.08.1954, P.H.Davis 24265 & Q.Polunin (Isotypes: ANK, BM, K); Cilo Tepe, ca. 3100 m, 08.08.1954, P.H.Davis 24076 & Q.Polunin (ANK,BM,K). **C10** Hakkari: Sat Dağı, 1750-1900 m, 30.06.1966, P.H.Davis 45733 (K).

herbarium techniques and stored in the Herbarium of Necatibey Education Faculty, Balikesir University, Turkey.

General view of species were demonstrated by illustrations and biometrical measures of whole plant were taken. An Olympus SZX12 stereomicroscope with drawing tube was performed for morphological examinations and illustrations. The dried plant samples were mounted on standard SEM pin mount stubs using a double-sided conductive carbon tape. The samples were then coated with a thin layer of gold-palladium using a Cressington 108 Auto sputter coater to reduce charging. The coated samples were imaged using a Hitachi S-4800 Scanning Electron Microscope (SEM) at an accelerating voltage of 5-15 KV and working distances ranging from 20-22 mm at University of Toledo, Ohio, USA. The SEM micrographs were then analyzed.

For ecological studies, soil samples were taken from type

localities. The chemical analysis of soil samples were made in the laboratory of Basic Sciences Research and Applied Center, Balikesir University. Soil texture, EC, pH, CaCO₃, P₂O₅, K₂O, various elements (Zn, Fe, Cu and Mn) and organic matter were analyzed and the results have been evaluated (Anonymus, 1990 a,b,c,d, 1995; Tüzüner, 1990; Dönmez, 2004).

RESULTS

Morphological characteristics

Stachys balansae Boiss. & Kotschy (Figure 1)

It is a perennial mesophytic herb, usually with basal

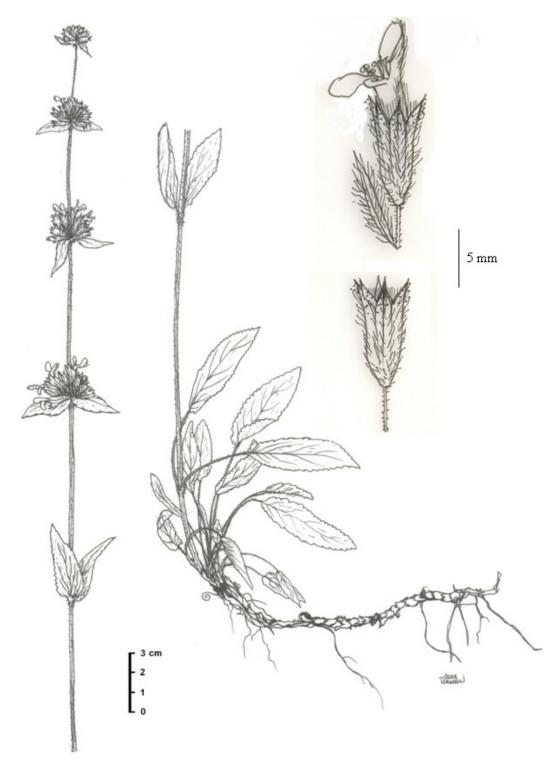


Figure 1. General view of S. balansae (EA 5227).

sterile rosettes. Flowering stems are 25 to 100 cm in length, simple or rarely branched, erect, tomentose-villous to villous or pilose with eglandular and glandular hairs. Basal leaves are oblong to ovate-oblong, 2.5 to 11 \times 1 to 3.5 cm, margin crenate-serrate, apex obtuse to

acute, cordate to subcordate at base, petiole 3 to 11 cm. Cauline leaves are usually narrowly oblong to oblong-lanceolate, rarely broadly ovate to ovate-lanceolate, 2 to 10 x 1 to 3(-5) cm, gradually becoming smaller above, margin crenate-serrate, rarely serrate, apex acute, rarely

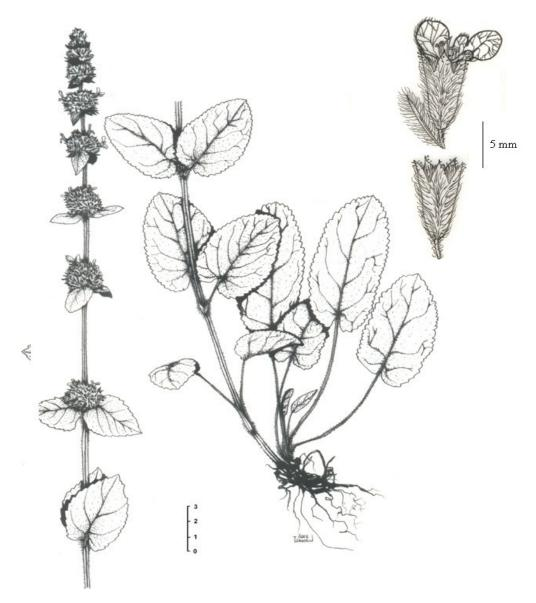


Figure 2. General view of *S. carduchorum*. (EA 5335).

obtuse, cordate to subcordate at base, subsessile or petiolate to 7 cm. All leaves are usually sericeous-pilose on upper surface, softly villous beneath. Floral leaves are ovate-lanceolate to lanceolate, rarely ovate, sessile, as long as or longer than verticillasters. Verticillasters are 2 to 10, remote throughout or the lower (2 to 8) is remote, distant to 8 cm, the upper is (2 to 6) approximate, 17 to 25 flowered.

Bracteoles lanceolate to linear, 4 to 18 mm, herbaceous, tip not spinescent. Pedicels are 1.5 to 7.5 mm. Calyx is sub-bilabiate, subcampanulate, 8 to 12 mm, sparsely sericeous, mouth with hair ring; teeth subequal, ovate to ovate-lanceolate, ½ to 1/3 x tube, erect to slightly recurved in fruit, glandular hairy, tip spinescent, mucro 0.5 to 1 mm. Corolla rose-pink, 14 to 18 mm, tube subincluded, bilabiate, upper lip entire, lower lip 3-lobed,

middle lobe much larger than 2-lateral lobes, upper lip densely sericeous-tomentose on outside, hairs usually exceeding the lip. Style does not exceed the upper lip, 2 branched, branches are equal. Stamens are 4, including thecae divaricate, filaments with hairs from base to middle. Nutlets \pm rounded, faintly trigonous, 1.8 to 2.2 x 1.5 to 2 mm, slightly winged near base, blackish-brown at maturity.

Stachys carduchorum (R. Bhattacharjee) Rech.f. (Figure 2)

It is perennial mesophytic herb with basal sterile rosettes. Flowering stems are 40 to 65 cm in length, simple, rarely branched, erect, patent white-villous with sessile

Table 2. Soil characteristics of *S. balansae* and *S. carduchorum* growing regions.

Species	Texture	Total salt (%)	рН	CaCO ₃ (%)	P ₂ O ₅ (%)	K₂O (%)	Organic matter (%)	N	Zn	Fe	Cu	Mn
S. balansae	Loamy	110	7.60	4.91	24.51± 0.52	254.33 ± 21.95	2.32	0.04	0.59± 0.19	7.88 ± 0.96	1.91 ± 0.18	15.27 ± 0.37
S.carduchorum	Clayey-loamy	172	7.29	11.62	8.02 ± 0.52	204.24 ± 21.90	06.06	0.3	0.91 ± 0.19	15.9 ± 0.94	1.42 ± 0.18	9.85 ± 0.37

glands. Basal leaves are ovate-oblong, margin are distinctly crenate-dentate, apex is obtuse to acute, cordate at base, petiole is 3 to 8 cm. Cauline leaves are ovate to broadly elliptic, 3 to 10 x 1 to 5 cm, gradually becoming smaller above, margin is distinctly crenate to serrate, apex rotund or obtuse to acute, cordate to subcordate at base, membranous when dry, green on both surfaces, distinctly reticulate-veined, subsessile or petiolate to 7 cm. All leaves are glabrescent or sparsely (rarely densely) pilose on both surfaces. Floral leaves are ovate to ovate-lanceolate, rarely lanceolate, apex acute, margin sharply serrate to entire, sessile, as long as or longer than verticillasters. Verticillaters are 2 to 8, usually the lower (1 to 5) remote, 1.5 to 9 cm distant, the upper (2 to 4) is congested, rarely remote throughout, 10 to 20 flowered. Bracteoles are numerous, lanceolate to linear or filiform, 5 to 13 mm, herbaceous, tip not spinescent, with shortly glandular hairs. Pedicels is 1 to 4 mm. Calyx is subbilabiate, subcampanulate, 8 to 11 mm, densely sericeous, mouth with hair ring; teeth subequal, ovate-lanceolate, c. 1/3 x tube, erect to slightly recurved in fruit, with shortly glandular hairs, tip spinescent, mucro 0.2 to 0.5 mm. Corolla is purplish-pink, 13 to 15 mm, tube subincluded. bilabiatae, upper lip emarginate, lower lip is 3lobed, middle lobe is much larger than 2-lateral lobes, upper lip is densely sericeous tomentose on outside, hairs are usually exceeding the lip. Style does not exceed the upper lip, 2 branched, branches are equal. Stamens are 4, including thecae divaricate, filaments are with hairs from base to middle. Nutlets are obovoid, faintly trigonous, 2.5 to 3 x 1.8 to 2 mm, distinctly winged near base, glabrous, blackish-brown at maturity.

Ecological characteristics

S. balansae and S. carduchorum have been determined to grow on loamy and clayey-loamy soils, with pH 7.29-7.60, with 2.32-6.06% of organic matter, 110-172% of total salt content, 8.02 - 24.51% phosphorus and 204-254 % potassium. The results obtained from ecological studies are shown in Table 2.

DISCUSSION

In this study, morphological and ecological features on the two *Stachys* species from subsect. Germanicae of sect. Eriostomum were investi-gated. Also, micromorphological characters (trichomes)

were examined.

S. balansae differs from S. carduchorum in its leaves sericeous-pilose on upper surface and narrowly oblong-lanceolate cauline leaves. It was observed that there are some differences in calyx and leaves indumentum in the two species.

In micromorphological studies, selected SEM and LM micrographs of common indumentum types of stem, leaf and petiole of *S. balansae* and *S. carduchorum*, are presented in Figure 3.

Two basic types of trichomes can be distinguished: Glandular and non-glandular trichomes. Nonglandular trichomes are unbranched and unicellular or multicellular. Glandular trichomes are two types: Capitate and peltate. Capitate trichomes consist of short stalked (single cell base, short single cell neck and oval two cell head) and long stalked trichom (extended two cell base, single cell neck and oval two cell head) (Figure 3). Peltate trichomes consist of single cell base, single cell neck and eight cell head (Figure 3).

When analyzed soil structures of Stachys taxa; *S. balansae* prefers loamy, slight alkaline, nonsaline, moderate calcareous, mild humic and fine total nitrogen whereas; *S. carduchorum* generally prefers clayey and loamy, notr, non-saline, many calcareous, many humic and great total nitrogen soils.

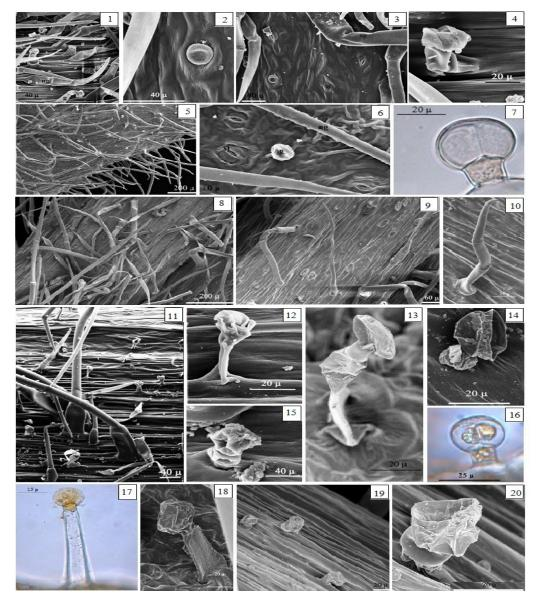


Figure 3. Trichome micromorphologies of stem, leaf and petiole of *S. balansae* (1 to 10) and *S. carduchorum* (11 to 20). Stem (1 to 4; 11 to 12), Leaf (5 to 7; 13 to 18), petiole (8 to 10; 19 to 20). G: glandular hair, ng: nonglandular hair.

ACKNOWLEDGEMENTS

We would like to thank Prof. Dr. Hulusi Malyer and Associate Prof. Dr.Tuncay Dirmenci for their valuable comments, to artist Özer Türkoğlu for the illustrations. We are very grateful to the curators of ANK, BM, BULU, E, EGE, G, GAZI, HUB, ISTE, ISTF, ISTO, K, KNYA, SU, W, and WU for granting permission to examine their Stachys specimens. We would also like to thank TÜBİTAK (The Scientific and Technological Research Council of Turkey) for supporting this research with Grant number 106T489 and SYNTHESYS Program for the financial support (GB-TAF 4797) that provided us with the opportunity to study at valuable herbaria in Europe.

REFERENCES

Anonymus (1990a) Topraklar – Fosfor Tayini (Olsen ve ark. Metodu). Türk Standartları Enstitüsü, TS 8340, Ankara-Turkey.

Anonymus (1990b) Topraklar – Potasyum Tayini (Amonyum Asetat Metodu). Türk Standartları Enstitüsü, TS 8341, Ankara-Turkey.

Anonymus (1990c) Topraklar – Organik Madde Tayini. Türk Standartları Enstitüsü, TS 8336, Ankara-Turkey.

Anonymus (1990d) Topraklar – Toplam Tuz Miktarı Tayini, Türk Standartları Enstitüsü, TS 8334, Ankara-Turkey.

Anonymus (1995) Toprak Kalitesi – PH Tayini, Türk Standartları Enstitüsü, TS 8332 Ankara-Turkey. Akçiçek E (2010). A new subspecies of *Stachys cretica* (section *Eriostomum*, Lamiaceae) from Turkey. Turk J. Bot., 34: 131-136.

Bhattacharjee R (1974). Taxonomic studies in *Stachys* I: New species and infra-specific taxa from Turkey. Notes Roy. Bot. Gard. Edinburgh, 33: 275-292.

- Bhattacharjee R (1980). Taxonomic studies in *Stachys* II: A new infrageneric classification of *Stachys* L. Notes Roy. Bot. Gard. Edinburgh, 38: 65-96.
- Bhattacharjee R (1982). *Stachys* In: Davis PH (ed) Flora of Turkey and the East Aegean Islands, Edinburgh Univ. Press: Edinburgh. 7: 199-262.
- Bouyoucos GJ (1955). A Recalibration of the Hydrometer Method for Making Mechanical Analysis of the Soils, Agron. J., 4(9): 434.
- Couladis M, Tzakou O, Verykokidou E, Harvala C (2003). Screening of Some Greek Aromatic Plants for Antioxidant Activity. Phytother Res. 17: 194-195.
- Daşkın R, Yılmaz Ö, Kaynak G (2009). *Stachys ketenoglui* sp. nov. (sect. *Infrarosularis*) (Labiatae/Lamiaceae) from south Anatolia, Turkey. Nord J. Bot., 27: 238-242.
- Davis PH, Mill RR, Tan K (eds) (1988). Flora of Turkey and East Aegean Islands, (suppl. 1). Edinburgh Univ. Press, Edinburgh. 10: 204-206.
- Demissew S, Harley MM (1992). Trichome, seed surface and polen characters in *Stachys*, Lamioideae (Labiatae) in Tropical Africa. In: Harley RM, Reynolds T (eds) Advances in Labiatae Science. Royal Botanic Gardens, Kew, pp 149-166.
- Dinç M, Doğan HH (2006). Stachys yildirimlii (Lamiaceae), a new species from south Anatolia, Turkey. Ann Bot. Fenn., 43: 143-147.
- Dino M, Öztürk M (2008). Comparative Morphological, Anatomical, and Palynological Studies on the Genus *Stachys* L. sect. *Ambleia* Bentham (Lamiaceae) Species in Turkey. Turk J. Bot., 32:113-121.
- Dirmenci T, Dündar E, Deniz G, Arabacı T, Martin E, Jamzad Z (2010). Morphological, karyological and phylogenetic evaluation of *Cyclotrichium*: a piece in the tribe Mentheae puzzle. Turk J. Bot., 34: 159-170.
- Dönmez M (2004). Anatomical, morfological and ecological studies on some *Stachys* L. (Lamiaceae) taxa in Afyon province and environs.
 M. Sc. Thesis, Afyon Kocatepe University, Instutute of Natural and Applied Sciences, Ayfon, Turkey, p. 225.
- Duman H (2000). *Stachys* L. In: Güner A, Özhatay N, Ekim T & Başer KHC (eds) Flora of Turkey and East Aegean Islands (suppl. 2), Edinburgh Univ. Press, Edinburgh., 11: 204-206
- Ebrahimabadi AH, Ebrahimabadi EH, Djafari-Bidgoli Z, Kashi FJ, Mazoochi A, Batooli H (2010). Composition and antioxidant and antimicrobial activity of the essential oil and extracts of *Stachys inflata* Benth from Iran. Food Chemistry, 119: 452-458.
- Erdogan E (2011). Investigation of Morphological, Anatomical, and Ecological Features of Genus *Stachys* L. (Lamiaceae) Subsection Germanicae R. Bhattachajee Distributed in Turkey. PhD Dissertation, Balikesir University, Balikesir, Turkey.
- Falciani L, Maleci LB, Lippi MM (1995). Morphology and distribution of trichomes in Italian species of the *Stachys germanica* group (Labiatae): a taxonomic evaluation. Bot J. Linn. Soc., 119: 245-256.
- Falciani L (1997). Systematic Revision of Stachys Sect. Eriostomum (Hoffmanns. & Link) Dumort. in Italy. Lagascalia, 19:187-238.
- Grujic-Jovanovic S, Skaltsa, HD, Marin P, Sokovic P (2004). Composition and antibacterial activityoil of six *Stachys* species from Serbia. Flavour Frag. J., 19: 139-144.
- İlçim A, Çenet M, Dadandı, MY (2008). Stachys marashica (Lamiaceae), a new species from Turkey. Ann Bot. Fenn. 45:151-155.
- Jovanovic SG, Marin PD, Dzamic A, Ristic M (2008). Composition of the Essential oil of Stachys germanica from Serbia. Chem Nat. Compd., 44: 670-672.

- Martin E, Çetin Ö, Akçiçek E, Dirmenci T (2011). New chromosome counts of genus Stachys (Lamiaceae) from Turkey. Turk J. Bot., 35: 671-680.
- Matkowski A, Piotrowska M (2006). Antioxidant and free radical scavenging activities of some medicinal plants from the Lamiaceae. Fitoterapia. 77: 346-353.
- Salmaki Y, Jamzad Z, Zarre S, Bräuchler C (2008a). Pollen morphology of *Stachys* (Lamiaceae) in Iran and its systematic implication. Flora, 203: 627-639.
- Salmaki Y, Zarre S, Jamzad Z, Bräuchler C (2008b). Nutlet micromorphology and its systematic implication in *Stachys* L. (Lamiaceae) in Iran. Feddes Repertorium, 119: 631-645.
- Salmaki Y, Zarre S, Jamzad Z, Bräuchler C (2009) Trichome micromorphology of Iranian *Stachys* (Lamiaceae) with emphasis on its systematic implication. Flora, 204: 371-381.
- Šilić C, Šolić ME (2002). The taxonomy, chorology and ecology of *Stachys menthifolia* Vis. (Lamiaceae) in the north-west part of its distribution area. Acta Bot. Croat., 61: 51-56.
- Sümbül H (1990). Two new species from South Anatolia. Turk J. Bot., 22: 359-362.
- Potoğlu-Erkaya İ, Koyuncu O (2007). A Study of the Anatomy and Pollen Morphology of Two Economically Important Species of *Stachys* L. (Lamiaceae) in Turkey. JABS, 1: 49-56.
- Tüzüner A (1990) Toprak ve Su Analiz Laboratuarları El Kitabı. T.C. Tarım, Orman ve Köyişleri Bakanlığı Köy Hizmetleri Genel Müdürlüğü. Ankara, Turkey.
- Uysal I (2002). Stachys cretica L. subsp. smyrnaea Rech f. Endemik Taksonunun Morfolojisi, Anatomisi ve Ekolojisi Üzerinde Araştırmalar. Ecology, 11: 16-20.
- Uysal İ (2003). Stachys thirkei K.Koch (Kekikgiller) türünün morfolojisi, anatomisi ve ekolojisi üzerine araştırmalar. Ot Sistematik Botanik Dergisi., 10: 129-141.
- Yılmaz Ö, Daşkın R, Kaynak G (2010). Stachys pseudobombycina sp. nov. (Lamiaceae) from south Anatolia, Turkey. Nord J. Bot., 28: 341-343