

Factors associated with low levels of Birth & Death Registration in Kieni East District of the Central Province of Kenya

Mathenge G.W.¹, Lehohla P. J.¹, Makokha A.O.¹, Wanzala P.²

- 1. Jomo kenyatta University of Agriculture and Technology, Kenya.
- 2. Kenya Medical Research Institute.

Corresponding Author: Gloria .W. Mathenge, Jomo kenyatta University of Agriculture and Technology in Kenya.

Email: mathengegloria@yahoo.com

SUMMARY

<u>Objective:</u> To determine the factors associated with low levels of registration of births and deaths in Kieni East district.

<u>Methods</u>: This was a cross-sectional study that adopted a convergent parallel mixed method design. The qualitative study was conducted through in-depth interviews held with District Civil Registrar and Assistant Chiefs. The quantitative study was conducted through a semi-structured questionnaire administered to 373 randomly selected heads of households.

Results: Registration of births was found to be significantly associated to the mother's level of educational attainment, age of the child, attendance to early childhood education, and the income level of the household head, while the Age of the deceased predicted death registration. The level of awareness on the need to register events was high; however, knowledge of the required duration for registration, the process of registration and the importance of registration was found lacking. Costs associated with registration and lack of property to inherit were the most cited reasons for failure to register birth and death occurrences respectively. Certain segments of the residents of the district were internally displaced persons of the 2007 post election violence who were facing challenges in the acquisition of the registration documents and replacement of lost registration documents.

<u>Conclusion:</u> The study identified potential areas of intervention in improving birth and death registration in the district.

[Afr J Health Sci. 2013; 26:272-290]

Introduction

Civil registration is the process by which vital events occurring to the population are continuously recorded, thus forming a civil/population registry. The United

Nations defines it as "the continuous, permanent, compulsory and universal recording of the occurrence and characteristics of vital events pertaining to the population as provided through decree or regulation in accordance with the legal requirements of a country".



There are ten vital events recommended for registration as per the United Nations. These primarily include births, deaths, marriages and divorces [12].

In accordance with the United Nations handbooks on Civil Registration and Vital Statistics Systems (CRVS), civil registration is carried out primarily for the purpose of establishing the legal documents provided for by the law. The essential function of the civil registration system is to provide documentation of all vital events, and to maintain a permanent file of these records for legal purposes. Thus, the registration process inter alia, records the civil status of individuals and defines the relationship between individuals in the organization based on: the facts of a birth, from which a person's civil status and other rights and obligations originate; the facts of a death, which extinguishes certain rights of the individual and creates inheritance rights and other obligations; and the facts of a marriage, divorce, separation, adoption, or legitimation, which create, modify, or extinguish civil status or other rights and obligations [6].

Secondly, the civil registration system serves as an important data source for the compilation of national vital statistics [2]. The system provides the most comprehensive and reliable source of information on birth, deaths and causes of deaths pertaining to all members of the population. The continuous recoding of vital events particularly births and deaths provide crucial information on the population, which in the main, cannot be met by other means of data collection such as population censuses and surveys due to their periodic nature [16].

Why civil registration and vital statistics matter for Africa

As of 2009, the African continent was home to about 15% of the world's population. According to World Bank reports [11], a significant number of these populations (48.5% in Sub-Saharan Africa) live on less than 1.25 dollars a day. High levels of morbidity and mortality, especially among women and children, further characterize African countries. Disease outbreaks and epidemics are common phenomena on the continent [15]. Harsh socio-cultural practices exposing children to abduction, child labour, forced enrollment into armed militia, child prostitution, early marriage and other social vices that threaten life are common [7]. Political instability arising from electoral fraud is a regular occurrence and an expectation for most countries undergoing a transition in political leadership [5].

In working to address the above challenges, African Civil governments. Society Organizations, Nongovernmental Organizations, United Nations agencies and other international organizations are all faced with a fundamental constraint of defining the populations they serve, understanding the needs of these populations, and delivering the required services. This is due to the fact that most countries on the continent lack a systematic flow of adequate and timely information of the number and characteristics of their population since Civil Registration and Vital Statistics (CRVS) Systems, the most adequate sources of such data are not functioning properly in majority of countries. The Working Group on Monitoring of Vital events has referred to the later as a 'scandal of invisibility'. The group reports that: "Most people in



Africa and Asia are born and die without leaving a trace in any legal record or official statistics making it difficult for the public sector to manage and monitor its human capital."

The absence of comprehensive CRVS systems has been and is continuously counteracting development efforts on the continent. Most African Governments have committed to the realization of the Millennium Development Goals (MDGs). However measurement of state and progress in these remains a big challenge. Countries are not able to account on any improvement/lack of in reducing Maternal Mortality, Infant Mortality or Child Mortality without a proper record of deaths occurring to the population as well as the Causes of death. Accurate measurement of progress in the other non-health related indicators such as the Eradication of extreme poverty, the attainment of Universal primary education, and gender parity are also dependent on the availability of an all inclusive population base denominator, which is accurate and up-to-date.

Civil registration, vital statistics and the health sector

The health sector is a key role player and beneficiary of the products of the CRVS system [10]. The occurrence of life, sustenance of and the end of life all rest within the health sector. This makes health systems an important avenue for improving the operation of the CRVS systems, particularly the registration of births, deaths and accurate documentation of causes of death. The health sector is also a fundamental user and beneficiary of vital statistics derived from the civil registration system. Health programming and planning

and health related interventions largely depend on accurate vital statistics and records on causes of death [16].

Birth registration records from civil registration are the basis for ensuring that a child and its mother are reached by essential post-natal public programmes which dictate the survival of the child in its early years of life and its mother as well. Such include follow up of; vaccination and immunization for infants and children, low birth weight and pre-mature infants, children born with defects, physically handicapped children and attending to delivery complications. By providing proof of age, identity records and documents derived from birth registration protect children from life and health threatening events resulting from abuse, exploitation, and harmful traditional practices such as forced and early marriage and circumcision of girl children [6].

Records of death and causes of death form the core of life preservation. Accurate records on death and causes of death ensure evidence based planning and action for all public health programmes [13]. With proper records of the dead, a country has the benefit of monitoring and controlling the spread of infectious diseases including taking measures to find cases of epidemics and all possible contacts for intervention purposes. Important also is the ability to monitor whether or not health programmes put in place have made any difference or achieved the desired impact.

Civil registration and vital statistics in Kenya

In Kenya, the CRVS system has been existent since 1904. Unfortunately like in many other countries, this



system has not been adequate in coverage and completeness. Currently, close to half of all birth and death occurrences in Kenya go unregistered. According to the 2010 annual civil registration statistics report, birth and death registration coverage rates nationally, were estimated at 58.9% and 49.5% respectively. Regional differentials in registration coverage range from as low as 21.25% to 86.78% for births and from 0.6% to 18% for deaths, with Nairobi province leading in registration coverage of both events and North Eastern province recording the lowest coverage rates. Though regional differentials rank Central Province as having the second highest birth and death registration coverage rates in the country, the registration levels are still far from satisfactory with 40% and 32% of birth and death occurrences registered respectively. not According to the 2010 annual civil registration statistics report, Kieni East District of Central Province records among the lowest birth and death registration coverage rates in the country (30.7% and 27.8% respectively).

The result of the above is that vital statistics from the civil registration system though important, have not been optimally useful in informing Kenya's health systems. Targets to lower the under–five mortality rate, maternal mortality rates and the reduction of the HIV prevalence rate are among the MDGs that Kenya has committed itself to achieve. The progress on these and many other national targets cannot be monitored in the absence of accurate and timely civil registration data. Furthermore, the establishment of a Kenya's national population register as targeted in Kenya's "Vision 2030" heavily depends on the completeness of the CRVS systems [3].

The general objective of this study is to identify the factors associated with the low levels of birth and death registration in Kieni East District, a district which records low registration levels despite being in Central Province where birth and death registration coverage is known to be relatively high.

Materials and Methods

The study adopted a convergent parallel mixed method design. In this design the qualitative and quantitative strands of research are conducted separately yet concurrently and merged at the point of interpretation. Equal Priority was given to each strand. The rationale for mixing was that both quantitative and qualitative methods complement each other and allow for more complete analysis [8], which is crucial in reviewing the factors influencing the service supply and demand aspects of birth and death registration.

Quantitative research

The study adopted a cross-sectional quantitative study design. The quantitative study used semi-structured questionnaires to collect information from 373 heads of households. The sample size was computed from Fisher's et al., 1998 model adopting a prevalence of 30%. The sample size was broken down to cover five distinct administrative areas (locations) from which the clusters were constructed. One cluster was randomly selected from each of the five locations. An exercise to number households in each of the clusters was conducted. From this list, households to be interviewed were randomly selected. Clusters of an average of 74 dwellings each based on 373/5, were constructed. The data was entered and analysed on SPSS. The chi-



square was used to test for associations between the variables. The binary logistic regression was used to model the dependent variable (registration of births and deaths) using selected independent variables. The level of significance was set at p<0.05. Odds ratios (OR) and adjusted odds ratios together with their 95% confidence intervals were determined.

Qualitative research

The study adopted a cross-sectional qualitative study design. The qualitative study was conducted through key informant interviews held with District Civil Registrar and Assistant Chiefs who serve as local registration agents at community level. Five Assistant Chiefs were randomly selected to participate in the study. The rationale for selecting the five was that a point of saturation was reached in which no new information was collected from every next interview. Key informant guides were used to direct the discussions. The information was collected by note taking and using a tape-recorder. The information collected was transcribed and translated and then summarized into major thematic areas. This was then followed by an analysis to extract key findings as set out by the objectives of the study.

Results

Background characteristics of respondents

A majority of the respondents were female (58.2%). Fifty five percent (55.8%) were mothers, 30.8% fathers, 2.1% were guardians while the rest were heads of single headed households. Age group (25-34 years) had the largest proportion of respondents (34.0%), followed by those in age group (35-44) at 20.9%. Seventeen percent (17.2%) of the respondents were aged between 15 and 24 years. Most respondents, (72.4%) were married/ living together with their 'spouses'. Sixty one percent (61.4%) had attained primary education, 33.8% had attained secondary and 3.4% tertiary education. Forty three percent (43.5%) were earning an income of less than Ksh.2, 400. Forty two percent (42.5%) had an income ranging between Ksh. 2,400 and Ksh. 10,000 while 14% earned above Ksh.10, 000. The respondents were predominantly Christian.

Knowledge and awareness on birth registration

Seventy eight percent of knew that birth registration is only complete upon the acquisition of a certificate. The government pre-defined duration for current registration was known to only 14% of the respondents.



Figure 1: Awareness on birth registration



Figure 2: Source of awareness on birth registration

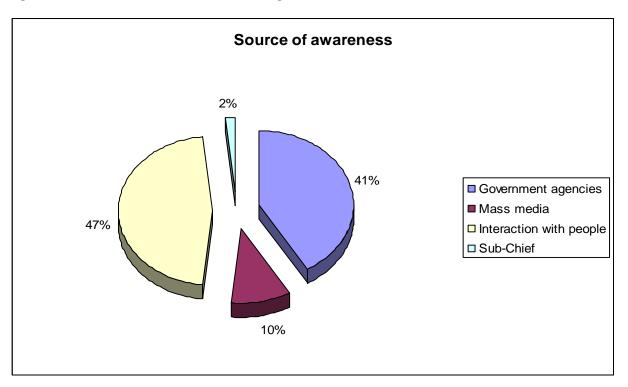
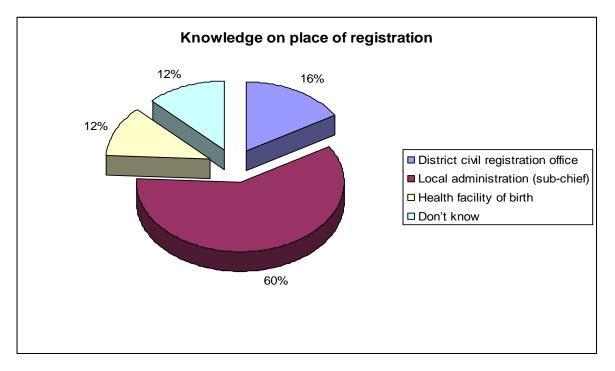




Figure 3: Knowledge on where to register births



Knowledge and awareness on death registration

Fifty nine percent (59.1%) of the respondents were knowledgeable about the complete death registration process. The remaining forty percent (40.9~%) perceived death registration to be complete upon the

acquisition of a burial permit. Only 30% of the respondents were aware of the government pre-defined duration for current registration of deaths.

Figure 4: Awareness on death registration

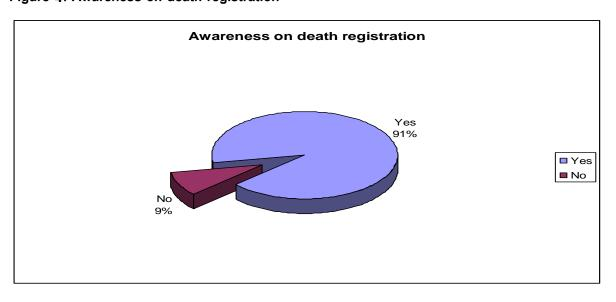




Figure 5: Source of awareness on death registration

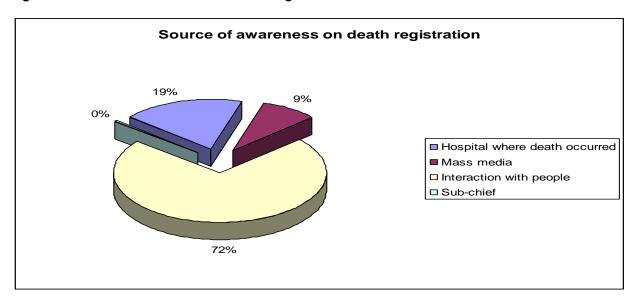


Figure 6: Knowledge on where to register deaths

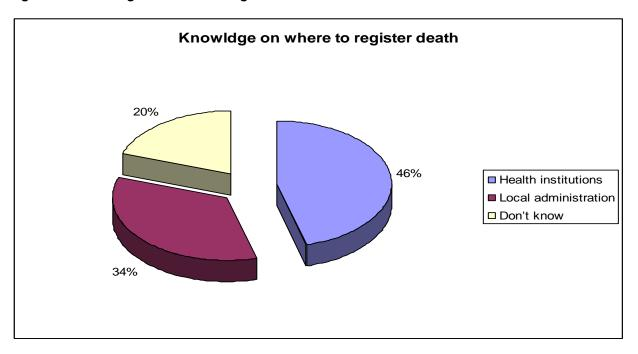




Figure 7: Perceived reasons for birth registration

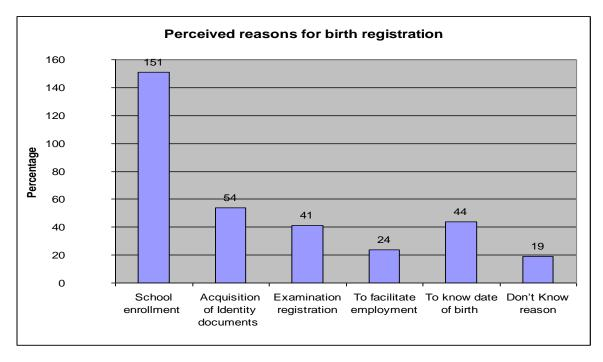
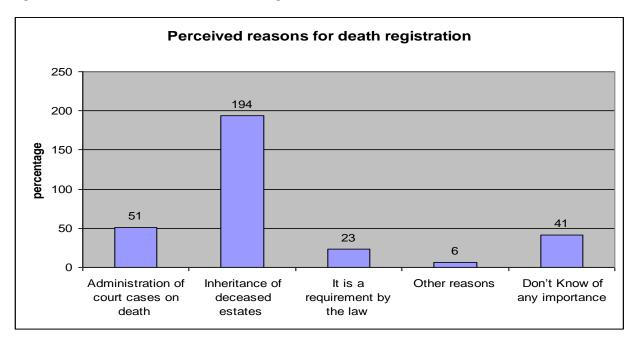


Figure 8: Perceived reasons for death registration



The practice of birth registration

Out of the 373 households interviewed, 268 (71.8%) had children aged below 11 years. Most of the children

were male (55.6%). Twenty eight percent (28.7%) were aged between one and three years. Majority of the children (82.8%) had been born within health



facilities. Eighty six percent had their birth occurrences reported and a birth notification form issued amongst all. However, only 109 (40.3%) of these children had birth certificates at the time of the interview.

Various reasons were given for failure to register births. Forty four percent (44.4%) of parents/guardians cited high costs while 30.6% felt that registration was not of any benefit to them and their children. Long distance traveled to the registration point was cited by 11.3% of the respondents. Other reasons cited for non-registration was the lack of a pressing need for a birth certificate (7.5%). Most of these respondents felt that their children were still very young and would only require a certificate when enrolling at school. Two respondents cited disability of the child, while 5% of the respondents were not aware of the practice of registering births.

Among the persons interviewed were internally displaced persons (IDPs) who had been resettled by the government in Kieni East District (Naromoru location) following the 2007 post election violence in Kenya. The respondents expressed frustration in the efforts to acquire registration documents since they were required to obtain birth notification forms from the place of birth of child as required by the law. The distances, cost involved and fears of returning to their earlier places of residence were considered great disincentives for registration. Those who had lost their documents during the skirmishes were also required to follow a similar process in order to acquire a birth notification form for their children.

The practice of death registration

Ninety-eight households (26.7%) reported to have recorded deaths in the household within the last 10 years. Of these, 92.7% had reported the death occurrence to registration agents and thus had been issued with a burial permit. Only 42.9% of these households had however acquired a death certificate for the event. Twenty five percent (25.5%) of the respondents reported that they failed to acquire a death certificate since the deceased had no property to be inherited. Twenty nine percent failed to register death occurrence since the death had occurred to a young person. The lack of importance of death registration was the reason given by 31.9% of the respondents. High costs associated with the registration process were cited by 6.4% of the respondents. The lack of knowledge of death registration practice was the reason given by 2.1% of the respondents.

Birth registration by selected background characteristics

The registration of a child's birth was found to be significantly associated with the age of child, child's attendance of early childhood education, the mother's age, mother's level of educational attainment and the income level of the child's parent/guardian. These associations were found to be highly significant with the p value being less than 0.05. The proportion of children registered was found to increase among older children, children attending school, children of older mothers, children of mothers with higher levels of education and those from high–income households. Table 1 presents the associations between characteristics of the respondents/their children and the registration of birth.



Table 1: Birth registration by selected characteristics of respondents

Background Characteristic		n (%)	Total
Sex of Child		60 (55.6)	
Male		48 (44.4)	149
Female			119
Chi-square test χ ² =0.030	p=0.545		df=1
Age of Child		19 (17.6)	74
< 1 year		27 (25.0)	77
1−3 years		22 (20.4)	45
3−5 years		40 (37.0)	72
5 years +			
Chi-square test χ ² =15.800	p=0.001		df=3
Place of birth of child		95 (88.0)	
Hospital		13 (12.0)	222
Home			46
Chi-square test χ2=3.345	p=0.067		df=1
Early Childhood education		64 (59.3)	
Yes		44 (40.7)	118
No			150
Chi-square test χ ² =17.026	p=0.000		df=1
Mothers Age		21 (19.4)	64
15-24		38 (35.2)	100
25-34		33 (30.6)	63
35-44		16 (14.8)	41
45+			
Chi-square test χ ² =8.947	p=0.030		df=3
Mothers Education level		5 (4.60)	10
No formal education		48 (44.5)	163
Primary education		55 (50.9)	95
Secondary+			
Chi-square test χ ² =20.255	p=0.000		df=2



Background Characteristic		n (%)	Total
Parents /guardian's income level			
<2400		32 (29.6)	117
2,400-10,000		52 (48.2)	105
10,000+		24 (22.2)	46
Chi-square test χ2=14.564	p=0.001		df=2
Location of residence		31 (28.7)	65
Thigu		18 (16.7)	54
Gakawa		16 (14.8)	48
Naromoru		25 (23.1)	63
Kabaru		18 (16.7)	38
Kiamathaga			
Chi-square test χ2=4.219	p=0.377		df=4
Living arrangements		97 (89.8)	243
Child living with both parents		11 (10.2)	25
Child living with single parent/guardia	n		
Chi-square test χ2=0.157	p=0.424		df=i

Death registration by selected background characteristics

As presented in table 9, the registration of deaths was found to be significantly associated with the sex of the deceased and the age of the deceased at death. Registration of death among males was higher (68.6%) as compared to female deaths registered (38.4%). Deaths occurring to older persons were also more likely

to be registered as compared to those of younger persons. Registration was lowest among persons aged below 20 years (9.8%) and highest among those aged 40 years and above (56.8%). These findings were significant as the p value for the respective variables read below 0.05.



Table 2: Death registration by selected characteristics of respondents

Background Characteristic	n%	TOTAL	
Sex of deceased			
Male	35 (68.6)	40	
Female	16 (31.4)	58	
Chi-square test χ2=3.826	p=0.048	df=4	
Age at death			
< 20 years	5 (9.8)	22	
20-30 years	6 (11.8)	22	
30-40 years	11 (21.6)	14	
40 years +	29 (56.8)	40	
Chi-square test χ2=23.638	p=0.000	df=3	
Education level (Household head)			
Primary education	23 (59.0)	47	
Secondary+	16 (41.0)	32	
Chi-square test χ2=0.009	p=0.926	df=1	
Respondent's income level			
<2400	18 (35.3)	42	
2,400-10,000	22 (43.1)	36	
10,000+	11 (21.6)	20	
Chi-square test χ2=2.676	p=(p=0.262	
df=2			

Multivariate analysis

Multivariate analysis using a binary logistic regression model was performed to predict birth and death registration from selected predictors that were found significant during bivariate analysis. Five predictor variables included in the birth registration model were: Age of child, place of birth of child, attendance of early childhood education, mother's age, mother's level of education the income level of the household head. The results of the logistic regression analysis show that the

full model which considered all the six independent variables together was statistically significant χ^2 = 670.58, p=0.000. The analysis revealed that the likelihood of birth registration in the District significantly increased with the age of the child, attendance of children to some level of schooling, higher levels of mothers education and with higher levels of income. This finding was also highly significant at p<0.01.



Table 3: Logistic Regression predicting Likelihood of Birth Registration

Due diete ve	Odds Ratios	95% Confidence Interval for Exp (β)		
Predictors	(Exp (β))	Lower	Upper	
Age of child				
< 1year				
1-3 years	***6.060	1.802	20.381	
4-5 years	2.843	0.858	6.125	
5 years+	2.076	0.704	1.016	
Attendance of Early Childhood				
Education				
Yes				
No	*0.325	0.104	1.106	
Mother's Age				
15-19				
20-24	0.223	0.027	1.842	
25-29	1.156	0.265	5.046	
30-34	1.162	0.234	5.770	
35-39	0.592	0.139	2.522	
40-44	0.655	0.129	3.326	
45-49	0.782	0.158	3.869	
49+	2.665	0.498	14.250	
Mother's education				
No education				
Primary education	1.008	0.199	5.103	
Secondary education	***2.720	1.342	5.513	
Income				
Less 2400				
2,400-10,000	***3.560	1.190	10.656	
10,000+	**1.220	0.425	3.502	
KEY				
Level of significance	***p<0.00	**P<0.01	*P<0.05	
Reference category				



For death registration, three variables were included in the model namely: the sex of the deceased, age of deceased at death, and the respondent's income level. The model was statistically significant with a $\chi 2$ = 40.645, and p= .000. Table 4 presents a summary of

the findings. The likelihood of a death being registered was observed to increase with the age of the deceased at death. Though the findings were not statistically significant, deaths occurring to males were more likely to be registered as compared to female deaths.

Table 4: Logistic Regression Predicting Likelihood of Death Registration

Predictors	Odds Ratios	95% Confidence	ce Interval for Exp (β)	
	(Exp (β))	Lower	Upper	
Age of deceased				
Below 20 years				
20-30 years	3.641	0.234	5.653	
30-40 years	**14.369	1.258	20.311	
40+	***22.920	2.786	30.219	
Sex of deceased				
Female				
Male	1.275	0.930	1.855	
Respondents income level				
Less than2,400				
2,400-10,000	0.278	0.027	2.523	
10,000-20,000	0.453	0.158	3.326	
KEY				
Level of significance	***p<0.00	**P<0.01	**P<0.05	
Reference category				

Findings of the qualitative study

The qualitative study sought to establish the service organizational factors that are likely to influence registration of births and deaths in the district. These were mainly;

a) Inadequate staff versus a relatively large clientele: The assessment found the district civil registration offices not adequately staffed to perform its duties. The office serves a population of close to 175,812 people as per the 2009 Kenya Population and Housing census, within a radius of approximately 86 Kilometers. This number is inclusive of residents of Kieni West District who do not have a Civil Registration office in their District. The office registration services are performed by two staff namely the Deputy registrar and a Clerk besides the District Civil Registrar.



- b) Inadequately trained and non-motivated registration agents: The study found registration agents not motivated to perform their duties. This was mainly due to the fact that they are charged with undertaking other mainstream duties, being civil servants. Most of their duties entailed settling disputes within their sub-locations, a duty that is quite involving and time consuming. The second reason for their low motivation was the fact that they do not receive special remuneration for performing registration services. In addition to their low motivation, the registration agents were also found to be inadequately trained to perform their duties.
- Lack of a well established health facility in the district: The low levels of registration were mainly attributed to the lack of well-established health facilities in the District. This implies that events occurring to residents of the district are mostly registered in the neighboring districts and thus the expected number of births and deaths for registration is not met. "Kieni East District has got only one well-established hospital. The rest of the health facilities are dispensaries, clinics and health centers. This implies that health service delivery associated with both births and deaths is only available in one hospital in the entire District. Residents of the District thus have a tendency to seek health care in well-established health facilities in the neighboring Districts. Births and death occurrences are therefore often registered to have taken place in the neighboring District s and not in

Kieni East." (Officer at the District Civil Registration office).

Discussion

Registration of births and deaths is associated to selected demographic and socio-economic characteristics of the residents of Kieni East District. These are: the level of education of the mother, the age of child, the child's attendance to any form of schooling, the income level of the household, the age of the mother and the age of the deceased at death. The Low registration levels are associated with the low demand for the registration documents. Besides school enrollment and the administration of the properties of the deceased for inheritance, registration of births and deaths is not found urgent. Most of the residents of the district prefer postponing the registration process until they find an immediate need for use of the certificates.

The Low registration levels are also associated with the low levels of knowledge of the government's predefined duration for registration, knowledge of the complete registration process and the importance of registration. However, knowledge on the requirement to register is close universal. The lack of adequate staff and infrastructure at the District civil registration office has a possible negative impact on the efficiency of delivery of registration services. The findings of this study are similar to those of many other studies such as UNICEF's study on birth registration conducted in 2005, Safa Ibrahim et al., 2007. Vapattanawong, 2011 and Akande and Jewkes et al among others. These studies found registration of either births or deaths to be associated with most of the above-defined characteristics of the population and



similarly a number of incentives linked to whether or not an event was registered.

Recommendation

Programmatic response towards improvement of the levels of registration in Kieni East District should target persons that are not likely to be registered as identified in the study. Community awareness campaigns on the processes of registration, place of registration, importance of registration and the required timing for registration should be prioritized. It may be important to provide mobile registration services to reach persons who live a long distance away from the registration points and to cater for those with special needs such as the IDPs. There is need to strategize on how to increase the demand for registration, particularly for children below school going age and for deaths occurring to persons who do not own any properties. Such may involve collaborating with other institutions to ensure that registration documents are required for service delivery. In addition it is important to ensure that registration services are delivered as efficiently as possible to eliminate any hindrances to registration. There is need to provide: additional staff to the office, a vehicle to facilitate supervisory visits by the registrar, regular training of registration agents and an adequate office space.

Conclusion

The study identified potential areas of intervention in improving birth and death registration in the district. It may be important to conduct similar studies in other communities in the country, which should serve as sources of knowledge while designing strategies for improvement of registration.

Acknowledgements

The completion of this study would not have been possible without the guidance and close supervision provided by Dr. Peter Wanzala of the Kenya Medical Research Institute and Professor. A.O.Makokha of Jomo Kenyatta University. Thanks also go to Dr. Solomon Mpoke the Director Kenya Medical Research Institute.

I wish to extend my sincere appreciation to Mr. Pali J. Lehohla, Statistician General, South Africa who has since the beginning given his time and resources to guide and improve my work, not stopping at anything to ensure that I deliver an exceptional piece of work.

Lastly, and with a salute of honor, I wish to sincerely thank my Parents, Mr. and Mrs. Mathenge for the everyday pat on the back for encouragement, for the emotional support and prayers. Dad and mum, I cannot thank you enough.

References

- Akande. T, 2006. A Survey on Birth and Death Registration in a Semi-Autonomous Urban Settlement in Middlebelt Nigeria. European Journal of scientific research, 3–10.
- Chalapati Rao, Debbie Bradshaw and Colin D. Mathers, 2004. Improving Death Registration and Statistics in Developing Countries: Lessons from Sub-Sharan Africa. Africa journal of Demography 81-99



- 3. Civil Registration Department (CRD), 2010. Annual Statistics report. 15–20.
- 4. Fisher, L.D. (1998). Self-designing clinical trials. Statistics in Medicine **17**:1551–1562
- Human Rights Watch, 2012. World Report 2013;
 Events of 2012, Human Rights Watch. United
 States of America.
- IIVRS, 1988. Organization and Status of Civil registration in Africa and Recommendations for improvement.International Institute for Vital Registration and Statistics, 9650.Rockville Pike Bethesda, Maryland 20814, U.S.
- 7. Mahua Maharana, Aditi Panda, Claudia Poblaba, Javier Elvira Mathez, 2011. The Kids Voice and Young Journalist Adventure. Providing Adolescents and Adults with Jobs for Advancement in the Future.PAAJAF Foundation.
- 8. Morse, 1991, Qualitative Health Research. Sage Publications
- Safa Ibrahim, Abdelaziz Abdalla,and Siddik Mohamed Ahmed Shaheen, 2007. Completeness of Adult Death Registration in Sudan in 2002. Sudanese Journal of Public Health, 2 (3); 1–5.
- 10. The Task Team for the Global Thematic Consultation on Health in the Post-2015 Development Agenda, 2013. Health in the post 2015 agenda.
- 11. The World Bank, Poverty headcount ratio at \$1.25 a day (PPP) (% of population). Viewed $15^{\rm th}$ June 2013,

- http://www.monash.edu.au/lls/llonline/quickrefs/22-referencing-internet.xml.
- 12. United Nations, 2006. Handbook on Systems. United Nations, New York.
- 13. UNECA, 2010. Policy Document on the Africa Programme on Accelerated Improvement of Civil Registration and Vital Statistics (APAI-CRVS). UNECA.
- 14. UNICEF, 2005. The 'Rights Start to Life: A Statistical Analysis of Birth Registration. New York Innocenti Research Centre.
- 11. UNICEF, Millineum Development Goals; Goal 1 Improve, Maternal Health, Viewed 1st January 2013, http://www.unicef.org/mdg/maternal.html.
- 15. Vapattanawong P, Prasartkul P, 2011. Under– Registration of Deaths in Thailand in 2005–2006: Results of Cross–Matching Data from Two Sources. Bulletin of the World Health Organisation
- 16. WHO, 2013. Strengthening Civil Registratrion and Vital Statistics for Births, Deaths and Causes of Death. A Resource kit. WHO Press.Training on Civil Registration and Vital Statistics.