S. Afr. J. mar. Sci. 24: 185–192 2002

# ASPECTS OF THE POPULATION BIOLOGY OF OCTOPUS VULGARIS IN FALSE BAY, SOUTH AFRICA

## C. D. SMITH\* and C. L. GRIFFITHS<sup>†</sup>

The population biology of the octopus *Octopus vulgaris* was studied from specimens collected by SCUBA in False Bay, South Africa, between 1997 and 1998. In all, 83% of the specimens collected were found in shelter. Small octopuses were more active than large individuals during the day, 37% of the former and 8% of the latter being found outside of shelters. All males >170 g were mature, the smallest male being 136 g. No mature females were found in the study area, and maturing females spanned a broad size range caught (275–3 600 g). Average size at spawning is probably between 1 500 and 2 500 g. Although there were no significant overall differences in mass between sexes (p > 0.05), the average mass of octopus in winter (766 g) was significantly smaller than in summer (1 161 g) and spring (964 g). Fluctuations in the average size of octopus tracked subsurface water temperature. The overall sex ratio was significantly biased towards males (0.6F:1.0M, p < 0.01), largely because fewer females were caught during spring and summer. Spawning likely occurs throughout the year. However, significantly higher (p < 0.01) female gonadal somatic indices of 0.52 and 0.46 found in spring and summer respectively (periods of warmer water in False Bay) may indicate peak spawning during those seasons.

Key words: maturation. morphometrics, Octopus vulgaris, population biology, sex ratio, spawning season

With the worldwide decline in conventional finfish stocks, fishers are redirecting their attention to alternative stocks, in particular invertebrates (Perry et al. 1999). Initiatives towards developing small-scale commercial fisheries, aimed at supporting previously disadvantaged fishers and targeting previously underexploited species, have become important in South Africa. Octopuses appear to be particularly suitable candidates for exploitation, because of their short lifespan, rapid growth, firm texture and high meat recovery (Paust 1985 cited by Paust 1988). Because of the extensive depth and geographic distribution of Octopus vulgaris (South African Museum, unpublished records) and its high commodity value (Anon. 1981), only this species was considered suitable for exploitation by a small-scale fishery in South Africa (Smith 1999). The biology of O. vulgaris has been studied elsewhere (Hatanaka 1979, Ambrose and Nelson 1983, Mangold 1983, Whitaker et al. 1991, Sánchez and Obarti 1993, Quetglas et al. 1998). However, despite its potential as an exploitable species, its biology has not been studied in depth in South Africa (Buchan and Smale 1981).

Given that a local small-scale potfishery for *O. vul*garis is imminent, basic information on its population biology is required. The aims of this study were to describe aspects such as size, activity patterns, morphometrics, maturation, sex ratios and spawning cycle.

# MATERIAL AND METHODS

#### Study sites and sampling techniques

*O. vulgaris* were collected using SCUBA during the day in the kelp beds of three sites (Windmill Beach, Miller's Point and Buffels Bay) on the west coast of False Bay (Fig. 1). Species were collected at depths up to 10 m between February 1997 and January 1998. Additional specimens were collected from Glencairn and Cape Hangklip (Fig. 1). An attempt was made to capture all octopuses observed during the dive, using the technique described by Smale and Buchan (1981). The depth of capture and whether the octopus was in or out of shelter were noted. Water temperatures were obtained hourly using a thermoscript placed at Boordjiesdrift (Fig. 1.)

### **Biological analysis**

*O. vulgaris* were returned to the laboratory and frozen at -20°C. Prior to analysis, individuals were thawed and the following data were collected: total length (*TL*, to the nearest 10 mm), mantle length (*ML*, to the nearest 5 mm), body mass (*BM*), sex, gonad mass (*GM*, to the

\* Formerly Marine Biology Research Institute, University of Cape Town, Rondebosch 7701, South Africa; now Marine & Coastal Management, Department of Environmental Affairs and Tourism, Private Bag X2, Rogge Bay 8012 South Africa. E-mail: csmith@mcm.wcape.gov.za † Marine Biology Research Institute, University of Cape Town.

Manuscript received November 2000; accepted March 2001

185



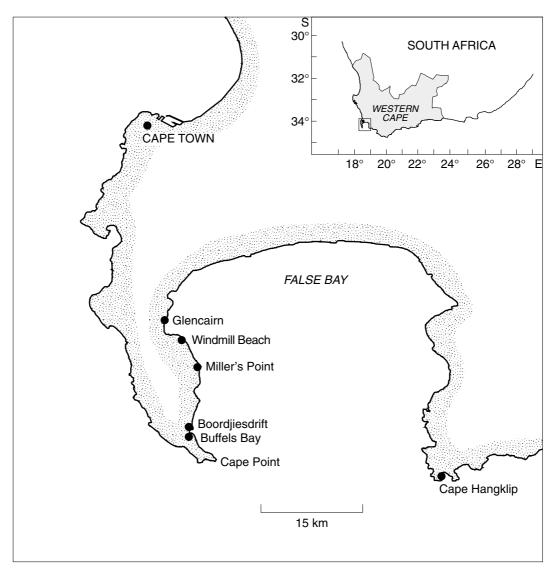


Fig. 1: Map of South Africa and False Bay showing the localities of sampling sites and other places mentioned in the text

nearest 0.01g) and lower beak mass (*LBM*, to the nearest 0.01g), according to Smale and Buchan (1981) and Mangold (1983). Specimens >200 g were weighed to the nearest 25 g and smaller specimens were weighed to the nearest 2 g. *GM* was related to *BM* to calculate the gonadosomatic index (*GSI*). Males were classified as sexually mature by the presence of spermatophores

in the Needham's sac. Female maturity was categorized according to Mangold (1987): Stage 1 (immature), where the ovary is small and white; Stage 2 (maturing), where the ovary is larger and the eggs are off-white; Stage 3 (mature), where loose eggs are present in the ovisac; and Stage 4 (spent), where the ovisac is flaccid and containing few loose eggs present.

2002



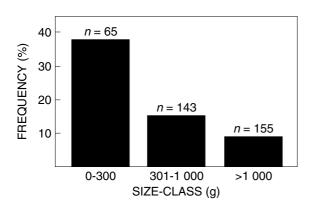


Fig. 2: Proportion of small, medium and large *O. vulgaris* collected outside shelter during the day in False Bay in 0–10 m depth

#### **Statistical analysis**

A  $\chi^2$  contingency table was used to test for significant differences between the proportions of octopuses found outside or inside shelters for small (0-300 g), medium (301-1 000 g) and large (>1 000 g) specimens, based on the null hypothesis that small octopuses should be more active than larger octopuses during the day. Morphometric relationships were analysed by least square regression, using the line or curve of best fit. A two-way ANOVA was used to identify differences in mass between season or sex. Mass data were log-transformed to improve normality and homoscedasticity (Zar 1994), because some samples displayed unequal variances. Post hoc multiple comparisons were performed using a Tukey HSD test for unequal sample size (Zar 1994). The relationship between mean monthly octopus mass and water temperature was analysed by linear regression. A  $\chi^2$  test was used to test whether the overall sex ratios differed. Because of unequal variances between seasons, a Kruskal-Wallis ANOVA by ranks was used to test for significant seasonal differences in GSI.

### RESULTS

A total of 353 *O. vulgaris* was collected over the 12month sampling period. The mean mass was 1 019 g, ranging between 58 and 4 625 g. In all, 83% were found in shelters. The proportion of small ( $0 \le 300$  g), medium (301–1 000 g) and large (>1 000 g) octopuses found outside shelters differed significantly ( $\chi^2 = 29.67$ , p < 0.01), with 37% of small, 15% of medium and 8% large octopuses found outside shelters (Fig. 2).

The relationship between ML and TL was linear, and the relationships between ML and BM and between ML and LBM were described by power curves (Fig. 3). GM increased linearly with BM for males and followed a weak power curve for females (Fig. 4).

All males >170 g were mature; the smallest mature male being 136 g. No mature females were found; however, one spent female was collected in November. Some 63% (n = 19) of females >2 000 g were in the second maturation phase (Fig. 5), the smallest maturing female being 275 g.

There were no significant differences (p > 0.05) in mass between males (976.9 g) and females (1 114 g) over all seasons. However, the combined mean mass in winter (766 g) was significantly lower than in summer (1 161.2 g) and spring (964.3 g). Although the mean mass was highest in autumn (1 193 g), it did not differ significantly from that of winter, probably because of the high sample variance. Also, the proportion of small (<300 g) octopuses caught in spring (8.4%) was lower than in summer (18.5%), winter (20.2%) and spring (16.3%; Fig. 6). Monthly mean mass fluctuations of the inshore population of *O. vulgaris* tracked subsurface water temperature (n = 12,  $r^2 = 0.22$ , p < 0.01; Fig. 7).

Overall, the sex ratio of *O. vulgaris* was significantly biased towards males (0.6F:1.0M,  $\chi^2 = 22.4$ , n = 353, p < 0.01). This could be attributed to females being under-represented in the spring and summer samples. *GSI* was significantly higher in spring and summer, when the water is warmer in False Bay, than in autumn and winter ( $\chi^2 = 15.9$ , df = 3, p < 0.01; Fig. 8).

## DISCUSSION

Adult *O. vulgaris* in False Bay are probably more active at night, as reported elsewhere for the species (Kayes 1974, Mangold 1983, Wells *et al.* 1983). The higher proportion of small octopuses found outside their shelters during the day than at night concurs with observations by Mather and O'Dor (1991), who found juvenile *O. vulgaris* to be more active during the day. These differences in activity between juvenile and adult may be a strategy by juveniles to avoid predation by large octopuses, which are cannibalistic (Smale and Buchan 1981, Villanueva 1993). Predator avoidance could explain the distributional differences between juvenile and adult *O. vulgaris*, *O. dofleini* 

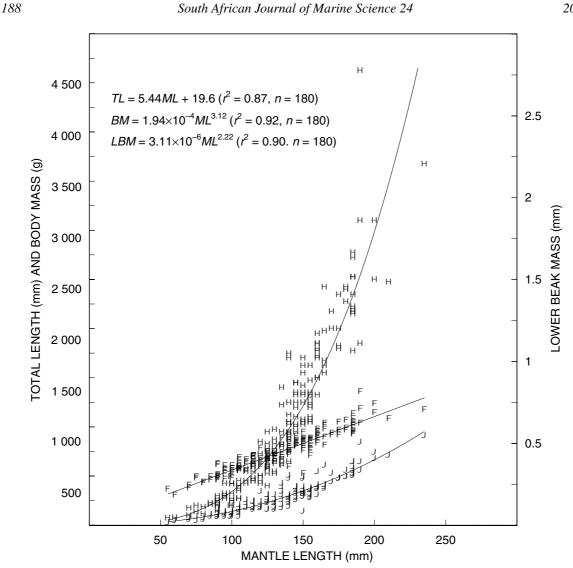


Fig. 3: Morphometric relationships for *O. vulgaris*. ML = mantle length, TL = total length, LBM = lower beak mass, BM = body mass

and *O. tetricus* found by Mather (1994), Hartwick *et al.* (1988) and Anderson (1997) respectively. Although the average depth at which small octopuses were collected (2.9 m) was shallower than that of large specimens (3.8 m) in this study, the differences in depth distribution could not be verified because tidal fluctuations were not considered.

differences in depth d because tidal flucps for *O. vulgaris* in Atlantic and the neotype of *O. vulgaris* from the

False Bay were similar to those reported for the species

by Hatanaka (1979) off the north-west coast of Africa,

by Smale and Buchan (1981) on the east coast of

South Africa and by Sánchez and Obarti (1993) on

The morphometric relationships for O. vulgaris in



Smith & Griffiths: Biology of Octopus vulgaris in False Bay

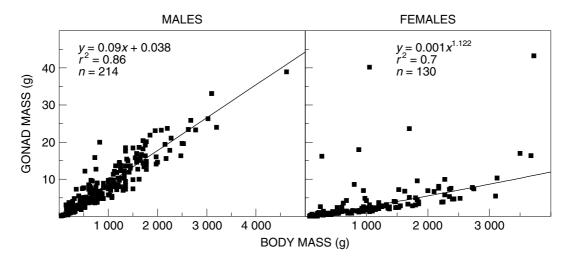


Fig. 4: Relationship between gonad mass and body mass for male and female O. vulgaris from False Bay

Mediterranean Sea are the same species.

Male O. vulgaris matured at a smaller size than females, consistent with most other cephalopods (see review by Mangold 1987). However, male maturation was largely determined by octopus size, and all octopuses >170 g were mature. This size at maturity is comparable to that of O. vulgaris in the Mediterranean (Mangold 1983), but larger than that reported for the species off the east coast of South Africa (Smale and Buchan 1981). Although maturing females were found across a broad size range of 275-3 600 g, the average mass for spawning females is likely to be 1500-2500 g, higher than that reported by Mangold (1983), but lower than that reported by Smale and Buchan (1981). In contrast to males, female maturation may depend on additional factors such as light intensity (Wells and Wells 1959), water temperature (Richard 1966, cited in Mangold 1987, Robinson and Hartwick 1986) and food availability (van Heukelem 1976 cited in Mangold 1987, Robinson and Hartwick 1986). The absence of mature females in this study may be attributable to them being overlooked, because of their spawning behaviour and egg brooding in caves. Alternatively, spawning may have taken place outside the study area, i.e. in depths >10 m. Smale and Buchan (1981) advanced a similar hypothesis for a shallowwater population of O. vulgaris off South Africa's east coast. In support of this, Whitaker et al. (1991) and Sánchez and Obarti (1993) found a high proportion of mature O. vulgaris females between 10 and 30 m deep

along the South Carolina and Spanish Mediterranean coasts respectively.

The low mean mass of octopus in winter could be attributable to fewer large males and females being caught. This may be the result of natural male and female mortality during that period. Alternatively, large octopus may migrate offshore during winter to avoid unsuitable sea conditions, as suggested by Man-

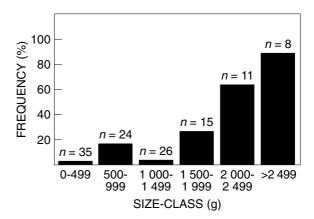


Fig. 5: Porportion of maturing female *O. vulgaris* from False Bay per 500 g size-class. Sample numbers (*n*) are provided

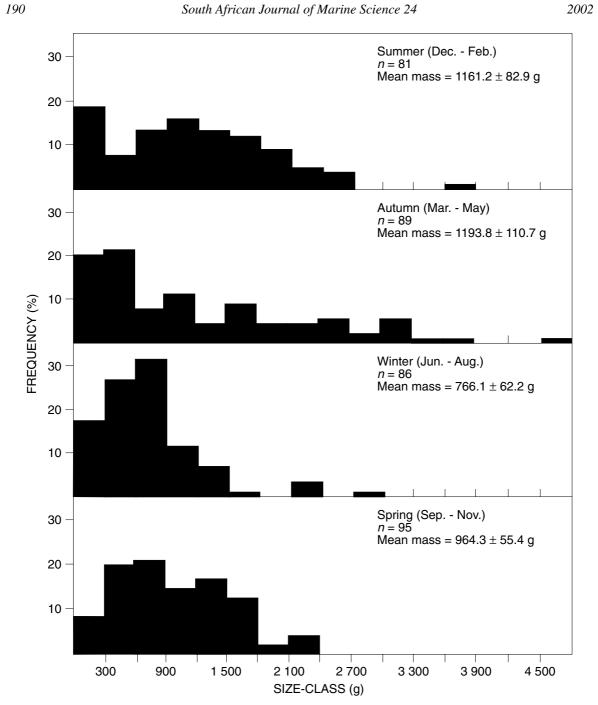
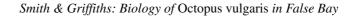


Fig. 6: Size frequency of *O. vulgaris* per season in False Bay, February 1997–January 1998. Seasonal mean mass and associated *SE* are also given

2002

2002



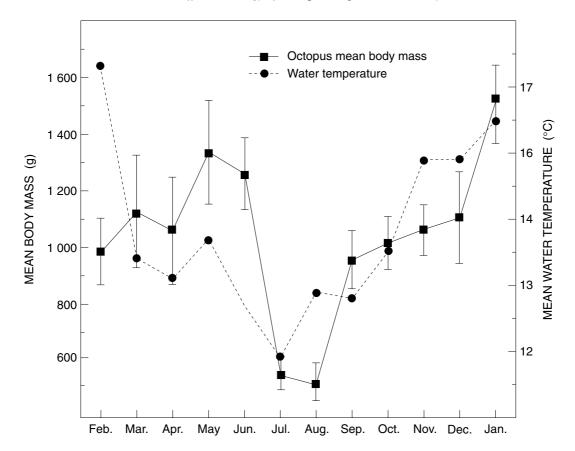
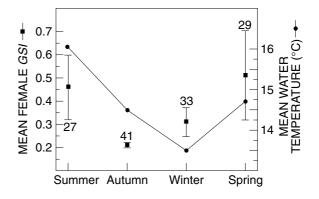
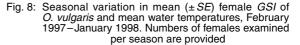


Fig. 7: Monthly variation in mean (± SE) body mass of O. vulgaris collected in False Bay and mean subsurface water temperature, February 1997–January 1998

gold (1983) to explain the greater abundance of *O. vulgaris* in coastal waters during spring and summer than in winter. Offshore-onshore migrations of octopus have been shown elsewhere; *O. vulgaris* (Hatanaka 1979, Guerra 1981, Whitaker *et al.* 1991), *O. dofleini* (Hartwick *et al.* 1984) and *O. tetricus* (Anderson 1997).

*O. vulgaris* likely spawns throughout the year in False Bay, with possible peaks in spring and summer when the water is warmer. However, this suggestion cannot be confirmed here, because spawning octopuses were not caught in those seasons, maybe as a result of mature females moving offshore or retreating into crevices to spawn. Spawning peaks in *O. vulgaris* have been reported for other temperate regions, but they vary seasonally, e.g. in spring off South Carolina (Whitaker *et al.* 1991), in autumn off North-West Africa (Hatanaka 1979) and in summer, autumn and





winter in the Mediterranean (Mangold 1983). Spawning peaks most likely are associated with increasing water temperatures, as shown for False Bay and elsewhere (e.g. Whitaker et al. 1991). In contrast, no spawning peaks have been reported for subtropical and tropical populations of O. vulgaris (Wodinsky 1972, Smale and Buchan 1981).

This study provides some basic biological information for O. vulgaris in False Bay. However, because only the kelp beds were sampled, it is difficult to infer specific management recommendations for a future small-scale octopus fishery, which is intended to operate offshore. Offshore studies are crucial for a better understanding of the population dynamics of O. vulgaris, thereby enabling sound management recommendations to be made.

## ACKNOWLEDGEMENTS

We are grateful to the National Research Foundation for funding and to the University of Cape Town (UCT) for use of their facilities. The committee of the Cape of Good Hope Nature Reserve are thanked for allowing sampling to be conducted at Buffels Bay. We are also grateful to Dr M. A. C. Roeleveld (South African Museum), for providing access to museum records, and former colleague Dr S. Mayfield (now Western Australian Marine Research Laboratories) for his invaluable comments on the manuscript. Dr A. J. Richardson (formerly UCT) provided statistical expertise and Mr D. Padiachee and Ms L. Smith assisted in field sampling.

## LITERATURE CITED

- AMBROSE, R. F. and B. V. NELSON 1983 Predation by Octopus *vulgaris* in the Mediterranean. *Mar. Ecol.* **4**: 251–261. ANDERSON, T. J. 1997 — Habitat selection and shelter use by
- Octopus tetricus. Mar. Ecol. Prog. Ser. 150: 137–148. ANON. 1981 — Three questions on octopus. Yamaha Fish. J. 13:
- BUCHAN, P. R. and M. J. SMALE 1981 Estimates of biomass, consumption and production of Octopus vulgaris Cuvier GUERRA, A. 1981 — Spatial distribution pattern of Octopus vulgaris. J. Zool., Proc. zool. Soc. Lond. 195: 133–146.
  HARTWICK, E. B., AMBROSE, R. F. and S. M. C. ROBINSON
- 1984 Dynamics of shallow-water populations of Octopus
- dofleini. Mar. Biol. 82: 65–72.
   HARTWICK, E. B., ROBINSON, R. F., AMBROSE, R. F., TROTTER, D. and M. WALSH 1988 Inshore-offshore comparison of Octopus dofleini, with special reference to abundance, growth and physical condition during winter.

- Malacologia **29**: 57–68. HATANAKA, H. 1979 Studies on the fisheries biology of common octopus off the northwest coast of Africa. Bull. Far. Seas.
- Fish. Res. Lab. 17: 13–124.
  KAYES, R. J. 1974 The daily activity pattern of Octopus vulgaris in a natural habitat. Mar. Behav. Physiol. 2: 337–343.
  MANGOLD, K. 1983 Octopus vulgaris. In Cephalopod Life Cycles 1. Boyle. P. R. (Ed.). New York: Academic Press: 225–262. 335-363
- MANGOLD, K. 1987 Reproduction. In Cephalopod Life Cycles. 2. Comparative Reviews. Boyle, P. R. (Éd.). London; Academic Press: 157–200.
- MANGOLD, K. 1997 -- Octopus vulgaris: review of the biology. In Proceedings of the Workshop on the Fishery and Market Potential of Octopus in California, August/September 1989. Lang. M. A. and F. G. Hochberg (Eds). Washington: Smithsonian Institution: 85–90. MATHER, J. A. 1994 — "Home" choice and modification by juve-
- nile Octopus vulgaris (Mollusca: Cephalopoda): specialized intelligence and tool use? J. Zool., Proc. zool. Soc. Lond. 233: 359-368.
- MATHER, J. A. and R. K. O' DOR 1991 Foraging strategies and predation risk shape the natural history of juvenile
- PAUST, B. C. 1988 Fishing for octopus: a guide for commercial fishermen. O. vulgaris. Petersburg: University of Alaska Fairbanks. Alaska Sea Grant Rep. 88: 48 pp.
   PERRY, R. I., WALTERS, C. J. and J. A. BOUTILLIER 1999 —
- A framework for providing scientific advice for the man-
- a mentovick to provide scientific advice for the management of new and developing invertebrate fisheries. *Revs Fish Biol. Fish.* 9: 125–150.
   QUETGLAS, A., ALEMANY, F., CARBONELL, A., MERELLA, P. and P. SÁNCHEZ 1998 Biology and fishery of *Octopus vulgaris* Cuvier, 1797, caught by trawlers in Malagement Calabase. Science 2014;1:100-1000. Mallorca (Balearic Sea, Western Mediterranean). Fish.
- *Res.* **36**: 237–249. ROBINSON, S. M. C. and E. B. HARTWICK 1986 Analysis of growth based on tag-recapture of the giant pacific octopus *Octopus dofleini martini. J. Zool., Proc. zool. Soc. Lond.* **209**: 559–572.
- SÁNCHEZ, P. and R. OBARTI 1993 The biology and fishery of Octopus vulgaris caught with clay pots on the Spanish Mediterranean coast. In Recent Advances in Fisheries Biology. Okutani, T., O'Dor, R. K. and T. Kubodera (Eds).
- Tokyo: University Press: 477-487. SMALE, M. J. and P. R. BUCHAN 1981 -- Biology of Octopus vulgaris off the east coast of South Africa. Mar. Biol. **65**(1): 1–12.
- SMITH, C. D. 1999 - Population biology and ecology of octopuses in the south-western Cape: a study towards the establishment of a small-scale octopus fishery. M.Sc. thesis,
- University of Cape Town: vi +111 pp.
   VILLANUEVA, R. 1993 Diet and mandibular growth of Octopus magnificus (Cephalopoda). S. Afr. J. mar. Sci. 13: 121–126.
   WELLS, M. J., O'DOR, R. K., MANGOLD, K. and J. WELLS 1983
- Diurnal changes in activity and metabolic rate in
- Octopus vulgaris. Mar. Behav. Physiol. 9: 275–287.
   WELLS, M. J. and J. WELLS 1959 Hormonal control of sexual maturity in octopus. J. expl. Biol. 36: 1–33.
   WHITAKER, J. D., DELANCEY, L. B. and J. E. JENKINS 1991
- Aspects of the biology and fishery potential for *Octopus* vulgaris off the coast of South Carolina. *Bull. mar. Sci.* **49**: , -493.
- WODINSKY, J. 1972 Breeding season of Octopus vulgaris.
- Mar. Biol. 16: 59–63.
   ZAR, J. H. 1994 Biostatistical Analysis. 2<sup>nd</sup> ed. New Jersey: Prentice Hall: xiii +718 pp.