STATOLITH COMPARISON OF TWO SOUTH-WEST ATLANTIC LOLIGINID SQUID: LOLIGO SANPAULENSIS AND LOLIGO GAHI

S. E. PINEDA*, D. R. HERNÁNDEZ* and N. E. BRUNETTI*

The statoliths of two South-West Atlantic loliginid squid, *Loligo gahi* and *Loligo sanpaulensis*, were studied to determine if they could be a useful tool for species differentiation. Allometric equations were employed to examine differences in statolith shape and growth. Statolith dimensions were standardized by total length and dome length and principal components analysis was employed to compare the shapes. The first component was used as a discriminant function to classify species. There is clear species differentiation in both size and shape of the statoliths. The statoliths of *Loligo gahi* are significantly larger than those of *Loligo sanpaulensis*. *Loligo gahi* statoliths are characterized by the presence of a prominent dorsal dome and a relatively long, thin rostrum, whereas those of *Loligo sanpaulensis* have a rounded dome and short rostrum. The discriminant function correctly separated 92.9% of *Loligo gahi* and 88.5% of *Loligo sanpaulensis* statoliths in additional samples. Relationships between mantle length and statolith length and between total mass and statolith length were determined for both species.

Loligo gahi d'Orbigny, 1835 is found in the eastern Pacific Ocean from southern Peru to southern Chile and in the South-Western Atlantic from Tierra del Fuego to 36°S on the continental slope off Argentina. It is a cold-temperate $(5.5-8.5^{\circ}C)$ neritic species occurring from shallow waters to 400 m water depth (Castellanos and Menni 1968, 1969, Castellanos and Cazzaniga 1977, 1979, Roper *et al.* 1984, Pineda *et al.* 1998). Loligo sanpaulensis Brakoniecki, 1984 is found in the South-West Atlantic from 20°S off Brazil (Roper *et al.* 1984) to 46°S off the San Jorge Gulf (Castellanos 1967). It is a neritic species of coastal temperate waters (12–18°C), living in water 3–120 m deep (Costa *et al.* 1990, Andriguetto and Haimovici 1991).

The two species overlap between 42 and 46°S, over the intermediate shelf off Argentina (Pineda *et al.* 1998). Their general morphology is similar, especially when they are juveniles, making identification quite difficult. The relative growth patterns of some parts of the beak were used recently to identify them (Pineda *et al.* 1996).

Statoliths have been shown to be useful in species identification (Clarke *et al.* 1980, Lipiński *et al.* 1993) and age determination (Hatfield 1991, Natsukari and Komine 1992, Arkhipkin and Nekludova 1993, Arkhipkin 1995, Bettencourt *et al.* 1995) in several species of squid. The objective of this study was therefore to investigate the possibility of distinguishing *Loligo gahi* from *Loligo sanpaulensis* by means of

differences in the statoliths. In addition, the relationships between mantle length and statolith length and between total mass and statolith length are presented.

MATERIAL AND METHODS

Samples of *Loligo sanpaulensis* (n = 280) and *Loligo gahi* (n = 388) were collected during research cruises of the R.V. *Dr. Holmberg* and *Captain Oca Balda* and from commercial landings at Mar del Plata during the years 1992 and 1993 (Fig. 1). An almost complete size range (30-250+340 mm dorsal mantle

Table I: Comparisons of statolith mean morphometric characters of *Loligo gahi* and *L. sanpaulensis*

Variable	Species	Mean	Standard deviation	F
Rostral length	Loligo gahi L. sanpaulensis	0.576 0.367	0.0705 0.0758	1 234.58 HS*
Dome width	Loligo gahi	0.796	0.0986	704.74
Statolith length	L. sanpaulensis Loligo gahi	0.588 1.577 1.254	0.0997 0.1891	HS* 473.60 HS*
Dome length	L. sanpaulensis Loligo gahi L. sanpaulensis	1.234 1.000 0.886	0.1891 0.1310 0.1323	HS* 120.28 HS*

*Highly significant difference HS: p < 0.01

^{*} Instituto Nacional de Investigación y Desarrollo Pesquero (INIDEP), Paseo Victoria Ocampo Nº 1, 7600 Mar del Plata, Argentina. Email: calamar@inidep.edu.ar

Manuscript received: September 1997

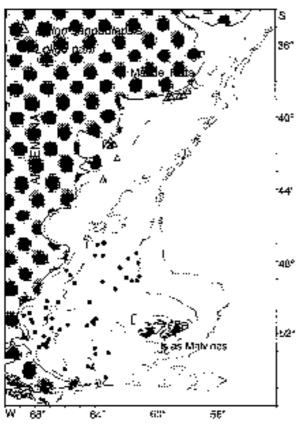


Fig. 1: The distribution of *Loligo gahi* and *Loligo sanpaulensis* sampling stations

length *ML* for *Loligo gahi*, 20-170 mm *ML* for *Loligo sanpaulensis*) and all maturity stages of each species were represented in the samples.

Dorsal mantle length, total mass (*TM*), sex and maturity stage (Lipiński 1979, Vigliano 1985) were also recorded. Statoliths were dissected from fresh squid and stored in 96% ethanol for later analysis. Terminology and statolith measurements were according to those of Clarke (1978). Four measurements were made on the posterior side of the right statolith: total length (*TL*), dome length (*DL*), rostrum length (*RL*) and dome width (*DW*) – Fig. 2. All were made under a binocular microscope, using an eyepiece micrometer with a precision of 0.01 units and transformed to mm.

In order to study statolith morphology of the two species, three approaches were followed:

- (i) The mean values of *TL*, *RL*, *DL* and *DW* were compared (one-way ANOVA) to determine differences in statolith size.
- (ii) After log-transforming the values, an allometric equation was employed to examine differences in statolith growth using four pairs of variables, *DL/TL*, *RL/TL*, *DW/TL* and *DW/DL*. The regression lines were tested between species by a maximum likelihood ratio test that compares the slope (b) and the intercept (ln a) coefficients together (Fomby *et al.* 1984). The slopes were then tested for isometry.
- (iii) The standardized statolith dimensions (*RL/TL*, *DW/TL* and *DW/DL*) were compared to determine differences in statolith shape (Mosimann 1970). Principal components analysis was employed to identify the relative contribution of each index for discrimination between species. From that analysis, the indices were ranked by the proportion of the variation explained by the first component.

The same measurements were taken from additional samples of squid to examine the significance of the results obtained (n = 26 for *Loligo sanpaulensis* and n = 28 for *L. gahi*). The theoretical probability of mistaking one species for the other (misclassification) was calculated.

Finally, relationships between mantle length and statolith length and between total mass and statolith length were determined for each species.

RESULTS

Size differences

Differences between mean morphometric characters for each species are shown in Table I. The means for all characters of *Loligo gahi* were significantly greater (p < 0,01) than those for *Loligo sanpaulensis*. Mean characters per size-class were also greater in *L. gahi* (Fig. 3).

Growth differences

Relationships between statolith characters were approximated by a power function for each species. The differences between the slopes and the intercepts of each regression line between the two species were statistically significant (p < 0.001), demonstrating the

1998

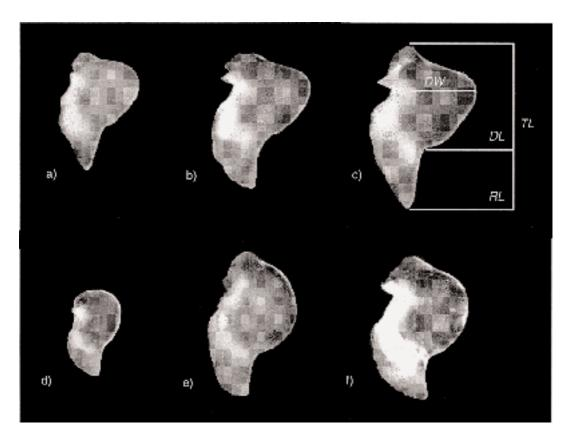


Fig. 2: Posterior views of statoliths of (a–c) *Loligo gahi* and (d–f) *L. sanpaulensis.* Mantle lengths and statolith lengths (mm) were (a) 55 and 1.21; (b) 129 and 1.53; (c) 213 and 1.76; (d) 49 and 1.08; (e) 113 and 1.39 and (f) 181 and 1.50. *DW* = dome width, *DL* = dome length, *RL* = rostral length, *TL* = total length

difference between statolith growth of each species (Table II, Fig. 4). Growth was positively allometric (p < 0.001) in both species for all relationships, the only exception being that of *DW/TL* for *Loligo sanpaulensis*, for which isometry was obtained. The results suggest that shape changes during the process of statolith development in both species.

Shape differences

All statolith dimensions were standardized by statolith length and dome length and principal components analysis was employed to investigate statolith shape.

The principal components analysis revealed positive values on the first component (C1) for *Loligo gahi*

and negative values for *Loligo sanpaulensis*, the two species being clearly separated (Fig. 5). The first two principal axes explained 88.4 and 11.5% of the total variation respectively. Table III lists the weightings on each index for the two principal axes. The correlations between the indices and the first component revealed high, positive values.

Most of the positive C1 values (*RL/TL*, *DW/TL* and *DW/DL*) corresponded to *Loligo gahi* and the majority of the negative ones to *Loligo sanpaulensis* (Figs 4, 5). In other words, *Loligo gahi* had larger standardized dimensions than *Loligo sanpaulensis*. These results also indicate a more prominent rostrum and dome in the *Loligo gahi* statolith than in that of *Loligo sanpaulensis*.

The first component was also used as a discriminant function, classifying positive and negative values as *Loligo gahi* and *Loligo sanpaulensis* respectively.

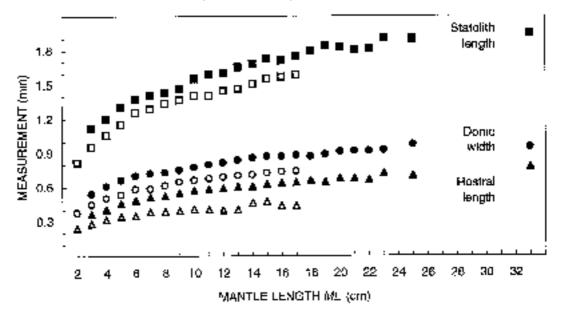


Fig. 3: Mean statolith length, dome width and rostral length calculated per size-class for each species (solid symbols *Loligo gahi;* open symbols *L. sanpaulensis*

The best discrimination between the species was based on the function

 $\begin{aligned} \text{C1} &= \text{Z1}*(RL/TL - MRT) + \text{Z2}*(DW/TL - MDT) \\ &+ \text{Z3}*(DW/DL - MDD), \end{aligned}$

where Z1 = 0.3726, Z2 = 0.3096 and Z3 = 0.8748 are the loadings of the first component, and *MRT*= 0.033528, *MDT* = 0.49019 and *MDD* = 0.74186 are the mean values of the *RL/TL*, *DW/TL* and *DW/DL* indices respectively.

Table II: Isometry test and comparison between statolith relative growth curves for Loligo gahi and Loligo sanpaulensis

Species	п	r^2	SEE	h a	b	Isometry	Likelihood ratio test		
	$\ln DL = \ln a + b* \ln TL$								
Loligo gahi Loligo sanpaulensis	388 280	0.8991 0.9317	$1.0000 \\ 1.0000$	$-0.4304 \\ -0.3616$	0.9457; <i>sb</i> = 0.0161 1.0564; <i>sb</i> = 0.0171	t = -3.37; HS t = 3.30; HS	F = 300.35 df = 2 and 664; HS		
	h RL = h a + b* h TL								
Loligo gahi Loligo sanpaulensis	388 280	0.7966 0.6085	$1.0000 \\ 1.0000$	$-1.0549 \\ -1.1990$	1.1008; $sb = 0.0283$ 0.8548; $sb = 0.0411$	t = 3.56; HS t = -3.53; HS	F = 286.06 df = 2 and 664; HS		
	h DW = h a + b* h TL								
Loligo gahi Loligo sanpaulensis	388 280	0.7533 0.8269	0.0658 0.0719	$-0.6541 \\ -0.7565$	0.9295; sb = 0.0271 0.9849; sb = 0.0270	t = -2.60; HS t = -0.56; NS	F = 72.96 df = 2 and 664; HS		
h DW = h a + b* h DL									
Loligo gahi Loligo sanpaulensis	388 280	0.6968 0.8112	0.0729 0.0752	-0.2316 -0.4249	0.8963; sb = 0.0301 0.8913; sb = 0.0258	t = -3.44; HS t = -4.21; HS	F = 467.75 df = 2 and 664; HS		
	· · · · · · · · · · · · · · · · · · ·								

 r^2 = coefficient of determination, SEE = standard error estimate, sb = standard deviation of the slope, TL = statolith total length, DL = dome length, RL = rostal length, DW = dome width

No significant difference (NS): p > 0.05

Significant difference (S): 0.01

Highly significant difference (HS): p < 0.01

1998

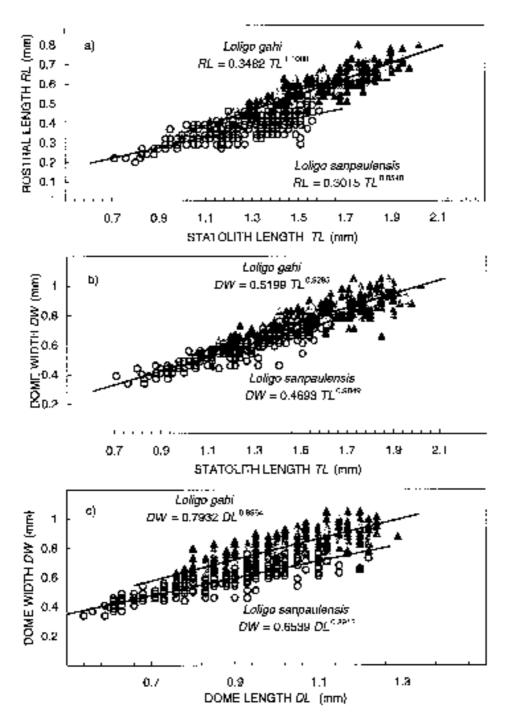


Fig. 4: Relationships between (a) rostral length and statolith length, (b) dome width and statolith length, and (c) dome width and dome length for *Loligo gahi* and *L. sanpaulensis*

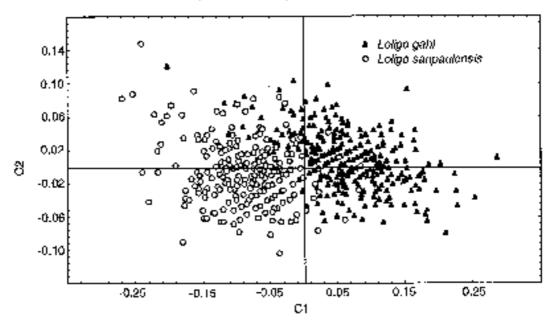


Fig. 5: First two principal axes plot for statolith dimensions of *Loligo gahi* and *L. sanpaulensis*, standardized by statolith and dome length

This discriminant function was validated with additional samples of both species, and 92.86% of *Loligo gahi* and 88.46% of *Loligo sanpaulensis* were correctly classified. positively allometric with growth in statolith length in both species and sexes (Tables IV, V).

Relationships between mantle length and statolith length and between total mass and statolith length

Allometric relationships between mantle length and statolith length and between total mass and statolith length are shown in Tables IV and V. The power function revealed the best fit for both relationships. Statistically highly significant differences were found between the relationships for each sex in both species, and between species when comparing the same sex, with the exception of *TM/TL* in *Loligo sanpaulensis*.

Growth in mantle length and body mass also were

Table III: Weightings on each index for the two principal axes

Indices	C1	C2
RL/TL DW/TL DW/DL	0.7995 0.8087 0.9989	$\begin{array}{c} 0.6000 \\ -0.5862 \\ -0.0453 \end{array}$

DISCUSSION

The long-finned squid *Loligo gahi* and *L. sanpaulensis* are possibly sister species allopatrically distributed and potentially important for the coastal fishery of Argentina. Both species are common on the intermediate shelf off Argentina between 42 and 46°S (Pineda *et al.* 1998), and there is an overlap in almost all of the diagnostic characters (Castellanos and Cazzaniga 1979, Brakoniecki 1984), making identification difficult, especially between the juveniles.

Features and dimensions of statoliths and principal components analysis have been defined as of great value for evaluating differences between closely related species of squid (Clarke *et al.* 1980, Clarke and Maddock 1988). Comparison of statolith characters between species was made with the purpose of determining their practical value as a tool to distinguish between the species in the field. They proved to be a reliable means of distinguishing between the two species of *Loligo* in Argentine waters, permitting accurate identification over the whole size range found.

Parameter	п	r^2	SEE	lh a	b	Likelihood ratio test	
Loligo gahi Loligo sanpaulensis	388 280	0.8533 0.8361	$1.0000 \\ 1.0000$	3.2700 3.7084	3.2307; <i>sb</i> = 0.0682 2.6442; <i>sb</i> = 0.0702	F = 110.84 df = 2 and 664; HS	
Loligo gahi							
Males Females	230 158	0.8497 0.8655	0.1631 0.1627	3.3223 3.2124	3.1726; sb = 0.0883 3.2763; sb = 0.1034	F = 7.41 df = 2 and 384; HS	
Loligo sanpaulensis							
Males Females	135 145	0.8578 0.8191	0.1958 0.1711	3.7029 3.7240	2.8010; <i>sb</i> = 0.0989 2.4460; <i>sb</i> = 0.0961	F = 6.43 df = 2 and 276; HS	
Males							
Loligo gahi Loligo sanpaulensis	230 135	$0.8497 \\ 0.8578$	$1.0000 \\ 1.0000$	3.3222 3.7029	3.1726; sb = 0.0883 2.8010; sb = 0.0989	F = 56.81 df = 2 and 361; HS	
Females							
Loligo gahi Loligo sanpaulensis	158 145	0.8655 0.8191	0.1627 0.1711	3.2124 3.7240	3.2763; <i>sb</i> = 0.1034 2.4460; <i>sb</i> = 0.0961	F = 59.55 df = 2 and 299; HS	

Table IV: Comparison between statolith length TL - mantle length ML relative growth curves for Loligo gahi and Loligo sanpaulensis (n ML = n a + b * n TL)

 r^2 = coefficient of determination, SEE = standard error estimate, sb = standard deviation of the slope

No significant difference (NS): p > 0.05Significant difference (S): 0.01

Highly significant difference (HS): p < 0.01

Statistically significant differences were evident in all morphometric characters and indices selected (Figs 2, 3). The principal components analysis, as a discriminant function, successfully classified Loligo gahi and L. sanpaulensis as positive and negative values respectively, revealing changes in shape. The species

Table V: Comparison between statolith length TL – total mass TM relative growth curves for Loligo gahi and L. sanpaulensis (n TM = na + b * n TL)

Parameter	n	r^2	SEE	h a	b	Likelihood ratio test	
Loligo gahi Loligo sanpaulensis	388 280	0.8700 0.8413	$1.0000 \\ 1.0000$	-0.1209 1.1932	7.8962; <i>sb</i> = 0.1553 6.6539; <i>sb</i> = 0.1733	F = 240.88 df = 2 and 664; HS	
Loligo gahi							
Males Females	230 158	0.8720 0.8773	0.3640 0.3766	0.0039 -0.2555	7.7722; <i>sb</i> = 0.1972 7.9755; <i>sb</i> = 0.2388	F = 9.98 df = 2 and 384; HS	
Loligo sanpaulensis							
Males Females	135 145	0.8511 0.8295	0.4893 0.4375	1.1742 1.2204	$\begin{array}{l} 6.7981; sb = 0.2465 \\ 6.4735; sb = 0.2454 \end{array}$	F = 0.52 df = 2 and 276; NS	
Males							
Loligo gahi Loligo sanpaulensis	230 135	0.8720 0.8511	$1.0000 \\ 1.0000$	0.0039 1.1742	7.7722; $sb = 0.1972$ 6.7981; $sb = 0.2465$	F = 107.17 df = 2 and 361; HS	
Females							
Loligo gahi Loligo sanpaulensis	158 145	0.8773 0.8295	0.3766 0.4375	-0.2555 1.2204	7.9755; <i>sb</i> = 0.2388 6.4735; <i>sb</i> = 0.2454	F = 135.71 Df = 2 and 299; HS	

 r^2 = coefficient of determination, SEE = standard error estimate, sb = standard deviation of the slope

No significant difference (NS): p > 0.05Significant difference (S): 0.01

Highly significant difference (HS): p < 0.01

were distinguished by differences in dome width and length, in rostral length and in statolith length. Dome width showed the best discriminatory value when standardized by dome length. The statoliths of *Loligo gahi* have a prominent lateral dome and a relatively long, thin rostrum, whereas the notable characteristics of *Loligo sanpaulensis* statoliths are a rounded dome and a short rostrum.

Sexual dimorphism in statolith size was observed in both species, as has been reported for other loliginids (Hatfield 1991, Arkhipkin and Nekludova 1993, Lipiński and Durholtz 1994, Arkhipkin 1995, Bettencourt *et al.* 1995).

ACKNOWLEDGEMENTS

We thank the scientists, officers and crew of R.V. *Dr. Holmberg* and R.V. *Captain Oca Balda* for their help in the collection of the samples used for this analysis. We also gratefully acknowledge our colleagues Mr G. Rossi, for assistance during the development of the work, and Mrs M. Tobio, for the photographic work.

LITERATURE CITED

- ANDRIGUETTO, J. M. and M. HAIMOVICI 1991 Abundance and distribution of *Loligo sanpaulensis* Brakoniecki, 1984 (Cephalopoda, Loliginidae) in southern Brazil. *Scientia Mar., Barcelona* 55(4): 611–618.
- ARKHIPKIN, A. [I.] 1995 Age, growth and maturation of the European squid *Loligo vulgaris* (Myopsida, Loliginidae) on the West Saharan shelf. J. mar. biol. Ass. U.K. 75(3): 593–604.
- ARKHIPKIN, A. [I.] and N. NEKLUDOVA 1993 Age, growth and maturation of the loliginid squids Alloteuthis africana and A. subulata on the West African shelf. J. mar. biol. Ass. U.K. 73(4): 949–961.
- BRAKONIECKI, T. F. 1984 A full description of *Loligo* sanpaulensis, Brakoniecki, 1984 and a redescription of *Loligo* gahi d'Orbigny, 1835, two species of squid (Cephalopoda; Myopsida) from the Southwest Atlantic. *Bull. mar. Sci.* **34**(3): 435–448.
- BETTENCÓURT, V., COELHO, M. L. and J. P. ANDRADE 1995

 The use of statoliths in age determination of the long-finned squid, *Loligo vulgaris* (Cephalopoda, Loliginidae). *ICES Doc.* C.M.1995/K:50: 9 pp. (mimeo).

 CASTELLANOS, Z. J. A. DE 1967 — Catálogo de los moluscos
- CASTELLANOS, Z. J. A. DE 1967 Catálogo de los moluscos marinos bonaerenses. An. Com. Invest. cient. Prov. B. Aires 8: 9–365.
- CASTELLANOS, Z. [J.] A. DE and N. [J.] CAZZANIGA 1977 Aportes al conocimiento de *Loligo patagonica* Smith, 1881 (Cephalopoda Decapoda). *Neotropica* 23(70): 123–131.
- CASTELLANOS, Z. J. A. DE and N. J. CAZZANIGA 1979 Aclaraciones acerca de los Loliginidae del Atlántico Sudoccidental (Mollusca Cephalopoda). *Neotropica* 25(73):

59-68.

- CASTELLANOS, Z. J. A. DE and R. C. MENNI 1968 Los cefalópodos de la expedición "Walter Herwig". Notas Com. Invest. cient. Prov. B. Aires. 6(2): 1–31.
- CASTELLANOS, Z. J. A. DE and R. [C.] MENNI 1969 Nota preliminar sobre distribución de los cefalópodos del Atlántico sudoccidental. Lista de especies incluyendo las del sector Antartico. An. Com. Invest. cient. Prov. B. Aires 1(2): 67–83.
- CLARKE, M. R. 1978 The cephalopod statolith an introduction to its form. J. mar. biol. Ass. U.K. 58(3): 701–712.
- CLARKE, M. R., FITCH, J. E., KRISTENSEN, T., KUBODERA, T. and L. MADDOCK 1980 — Statoliths of one fossil and four living squids (Gonatidae: Cephalopoda). J. mar. biol. Ass. U.K. 60(2): 329–347.
- CLARKE, M. R. and L. MADDOCK 1988 —Statoliths from living species of cephalopods and evolution. In *The Mollusca*. 12. *Paleontology and Neontology of Cephalopods*. Clarke, M. R. and E. R. Trueman (Eds). San Diego; Academic Press: 169–184.
- COSTA, P. A. S., MOREIRA, P. and M. HAIMOVICI 1990 A pesca de polvos e lulas no litoral do Rio de Janeiro. *Ciênc. Cult. (Revta Soc. bras. Prog. Ciênc.)* 42(12): 1124–1130.
- FOMBY, T. B., CARTER HILL, Ř. and S. Ř. JOHNSON 1984 Advanced Econometric Methods. Berlin; Springer: 624 pp.
- HATFIELD, E. M. C. 1991 Post-recruit growth of the Patagonian squid Loligo gahi (d'Orbigny). Bull. mar. Sci. 49(1-2): 349-361.
- LIPIŃSKI, M. R. 1979 Universal maturity scale for the commercially-important squids (Cephalopoda: Teuthoidea). The results of maturity classification of the *Illex illecebrosus* (Le Seur, 1821) populations for the years 1973–1977. *Res. Docum. int. Commn NW. Atl. Fish.* **79/II/38**: 40 pp.
- LIPIŃSKI, M. R. and M. D. DURHOLTZ 1994 Problems associated with ageing squid from their statoliths: towards a more structured approach. *Antarctic Sci.* 6(2): 215–222.
- LIPIŃSKI, M. R., ROELÉVELD, M. A. C. and L. G. UNDERHILL 1993 — Comparison of the statoliths of *Todaropsis eblanae* and *Todarodes angolensis* (Cephalopoda: Ommastrephidae) in South African waters. In *Recent Advances in Cephalopod Fisheries Biology*. Okutani, T., O'Dor, R. K. and T. Kubodera (Eds). Tokyo; Tokai University Press: 263–273.
- MOSIMANN, J. E. 1970 Size allometry: size and shape variables with characterizations of the lognormal and generalized gamma distributions. J. Am. Stat. Ass. 65: 930–945.
- NATSUKARI, Y. and N. KOMINE 1992 Age and growth estimation of the European squid, *Loligo vulgaris*, based on statolith microstructure. *J. mar. biol. Ass. U.K.* 72(2): 271–280.
 PINEDA, S. E., AUBONE, A. and N. E. BRUNETTI 1996 —
- PINEDA, S. E., AUBONE, A. and N. E. BRUNETTI 1996 Identificación y morfometría comparada de las mandíbulas de *Loligo gahi y Loligo sanpaulensis* (Cephalopoda, Loliginidae) del Atlántico Sudoccidental. *Revta Invest. Des. Pesq.* 10: 85–99.
- PINEDA, S. E., BRUNETTI, N. E. and N. SCARLATO 1998 Calamares loligínidos (Cephalopoda, Loliginidae), en "El Mar Argentino y sus recursos pesqueros". *Publ. especial INIDEP* 2: 13–36.
- ROPER, C. F. E., SWEENEY, M. J. and C. E. NAUEN 1984 F.A.O. species catalogue. Cephalopods of the world. An annotated and illustrated catalogue of species of interest to fisheries. *F.A.O. Fish. Synop.* **125**(3): 277 pp.
- VIGLIANO, P. H. 1985 Contribución al conocimiento de la biología de *Loligo brasiliensis* Blainville, 1823 (Mollusca, Cephalopoda) en aguas argentinas. Ph.D. thesis, Universidad Nacional de La Plata: 183 pp.