# Breeding biology of the bushveld gerbil *Tatera leucogaster* in relation to diet, rainfall and life history theory

M.R. Perrin\*

Department of Zoology and Entomology, University of Natal, P.O.Box 375, Pietermaritzburg, 3200 Republic of South Africa

P. Swanepoel

Kaffrarian Museum, P.O. Box 1434, King William's Town, 5600 Republic of South Africa

Received 30 October 1985; accepted 27 March 1987

The breeding habits of the bushveld gerbil *Tatera leucogaster* were examined in relation to rainfall and diet. Breeding is seasonal and associated with regular summer rainfall. The duration of the breeding season is variable, which is indicative of a temporally dynamic reproductive strategy. Litter size is large, and the punctuated iteroparity of *T. leucogaster* is associated with a xeric environment. The reproductive tactics of *T. leucogaster* are discussed in relation to other gerbils and rodents exhibiting similar reproductive strategies. Tatera leucogaster is a selective feeder on transient but seasonally available insects and seeds, but feeds on herbage when preferred foods are unavailable.

Die voortplantingsgewoontes van die bosveldnagmuis *Tatera leucogaster* is ondersoek met betrekking tot reënval en dieet. Seisoenale voortplanting is geassosieer met gereelde somerreënval. Die duur van die paartyd is onbestendig, wat 'n tyd-dinamiese reproduktiewe strategie aandui. Die werpsel is groot, en die gepunktueerde, herhaaldelike voortplanting van *T. leucogaster* is geassosieer met 'n dorre omgewing. Die reproduktiewe taktiek van *T. leucogaster* word bespreek met betrekking tot ander nagmuise en knaagdiere met 'n soortgelyke voortplantingsstrategie. *T. leucogaster* voed selektief op insekte en saad wat tydelik in 'n bepaalde seisoen beskikbaar is, maar eet groen gewasse wanneer hulle voorkeurvoedsel onbeskikbaar is.

\*To whom correspondence should be addressed

The species of the genus *Tatera* occur in sub-Saharan Africa, the Middle East and South Asia (Swanepoel, Schlitter & Genoways 1979). Summaries of the existing knowledge on this genus in southern Africa are given by De Graaff (1981) and Smithers (1983). The taxonomy of the genus has been briefly discussed (Swanepoel *et al.* 1979), but a critical need for a revision is evident (Schlitter 1978).

Rodents of the genus *Tatera* are members of the subfamily Gerbillinae. Owing to the disagreement on whether the Cricetidae should be included in the Muridae or not, the Gerbillinae which had generally been considered to be part of the Cricetidae, has been placed with the Muridae by Swanepoel, Smithers, & Rautenbach (1980); with cricetids by Honacki, Kinman, & Koeppl (1982); and again with murids by Carlton & Musser (1984). For an extensive review of the problem see Carlton & Musser (1984). The genus includes nine species, four of which are known to occur in southern Africa (Swanepoel *et al.* 1980; De Graaff 1981).

In southern Africa *Tatera leucogaster* occurs in Southern Savanna Woodland, the Kalahari and parts of the Southern Savanna Grassland biotic zone and the South West Arid biotic zone (Davis 1962, 1974, 1975; Swanepoel *et al.* 1979; De Graaff 1981).

Despite the common occurrence and wide distribution of *Tatera* species and their importance as a permanent and primary reservoir of sylvatic plague in southern Africa (Davis 1946, 1953, 1964), little is known of their ecology. They are considered colonial, nocturnal, burrowing rodents, preferring sandy soil (De Graaff 1981; Smithers 1983). Population dynamics of *T. brantsii* have been studied by Davis (1953) in the northern Orange Free State and De Moor (1969) on the Transvaal highveld, and of *T. leucogaster* by Swanepoel (unpublished data) in the northern Transvaal. Although easily handled in captivity they are difficult to breed in the laboratory (Keogh & Isaacson 1978).

Measroch (1954) and Allanson (1958) have contrasted the reproductive biology of *T. brantsii* and *T. afra* (females and males respectively). The studies were of particular ecological interest since they compared the breeding habits of two closely related rodents of similar size but living in different climatic and physical environments. The reproductive biology of three species of East African gerbils, namely *Tatera nigricauda*, *T. robusta* and *T. valida* have been studied by Neal (1982), while the reproductive biology of the Indian gerbil, *T. indica* has been studied by Prasad (1956) and Bland (1969).

The prime objectives of the present study were (i) to define the breeding season and feeding ecology of the Bushveld gerbil, *T. leucogaster*, (ii) to correlate seasonal changes in reproduction with changes in diet composition/quality and climate (rainfall), and (iii) to interpret the results in relation to previous studies of *Tatera* and current theories on the seasonality of reproduction (Stearns 1976).

#### Methods

A total of 1266 (651  $\delta \delta$ ; 615  $\Im \Im$ ) *T. leucogaster* were collected during the period April 1968 to May 1971 from a 500-ha area situated in the northern Transvaal district of Soutpansberg, 11 km N, 13 km E of Dendron (23°

16' S; 23° 27' E: 2329 AD), 900 m a.s.l. on the farm Amsterdam.

The study area was situated in the Arid Sweet Bushveld type (Acocks 1975). The commonest trees and shrubs were: Acacia tortilis, A. mellifera, A. permixta, Rhigozum brevispinosum, Mundulea sericea, Dichrostachys cinerea, Commiphora pyracanthoides, Maytenus senegalensis, Boscia albitrunca, and Grewia spp; and grasses Eragrostis rigidior, Aristida congesta, Pogonarthria squarrosa, Urochloa mosambicensis, Panicum maximum, P. colaratum, Themeda triandra, and Digitaria eriantha.

A trapline comprising varying numbers (30 to 200) of snap traps, baited with peanut butter and oats, set at irregular intervals depending upon the habitat, for three to four trap nights at a time, was utilized to obtain small mammals from the study area. After such a trapping period, the traps were moved, and no sustained trapping effort was conducted. Therefore, the monthly sample obtained did not necessarily provide an indication of numerical change in the population.

All small mammal carcasses were fixed in 10% formalin, and subsequently identified, sexed, and standard museum measurements were taken. Clean mass was determined by removing the gastrointestinal tract: from the lower end of the oesophagus to the rectum, including the spleen but not the liver. In the case of pregnant females, the uteri and contents were also removed. Subsequently the remaining reproductive tracts, the eye lenses, kidneys, adrenal glands, and gastro-intestinal tracts were removed from the carcass and stored in 10% formalin.

Skulls of all specimens together with a small number of skins were deposited in the Kaffrarian Museum as voucher material.

Mean monthly maximum and minimum temperatures were calculated from standard Stevenson Screen charts obtained from a weather station located on the study area; total monthly rainfall was determined by summing daily precipitation records.

Ten full stomachs from each monthly sample (360 in total) were examined to determine food habits by the macro method of Perrin (1980a). The contents of each stomach were placed in a petri dish beneath a Wild stereo-microscope (6–50 magnification) and divided into plant and insect (and other arthropod) components. For most insects, legs, wings, elytra, mandibles and antennae were conspicuous. Green plant material was isolated from the sample by the subsequent removal of seeds and fruits. Dietary items were placed into three categories, i.e. (i) insects (and other arthropods), (ii) seeds (and fruit) and (iii) green plant matter.

In order to assess diet quality, the proximate con-

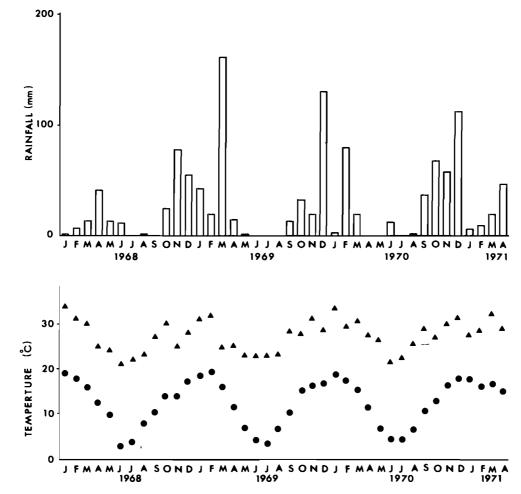


Figure 1 Seasonal changes in total monthly rainfall (mm) and mean monthly minimum ( $\bullet$ ) and maximum ( $\blacktriangle$ ) temperatures (°C) at the study area from January to April 1971.

stituent concentrations of protein and fat were computed; since stomach contents were used for the identification of food items they were not available for chemical analysis. The following previously determined values (see Perrin 1980a) were employed; insects 42% protein, 44% fat; seeds 13% protein, 13% fat; plant matter 16% protein, 2% fat. Fat and protein levels were examined because both are important in rodent reproduction (Richardson, Godwin, Wilkes & Canman 1964) but are relatively scarce as a food resource; fat content can also be used as an index of calorific value in animal tissues/diets (Allen, Grimshaw, Parkinson & Quarmby 1974).

To quantify the seasonality and intensity of reproduction the following procedures were adopted. Testes were examined for spermatogenesis and the mean paired testis mass determined for the entire sample. Males were considered sexually mature if the testes were scrotal and spermatogenic, and if the accessory organs were large. The mean mass of all uteri were determined after being examined for placental scars. Embryos were counted, and their mass determined. Females were considered sexually mature if they were pregnant and/or lactating, or if they possessed a perforate vagina and hypertrophied uterus.

Age classes were established on the basis of eye lens mass employing the method of Perrin (1979). A detailed account of age determination and population age structure of *T. leucogaster* has been prepared (Perrin, Clarke & Swanepoel, unpublished data). Animals placed in age class one or two were classified as juveniles and subadults respectively; all other individuals were regarded as adults. Eye lens mass has been accepted as one of the more accurate and precise methods of age determination in small mammals (Morris 1972).

Comparisons between means were effected using Student's t test and were considered significant when p < 0.05.

#### Results

The study area is located in the summer rainfall area, receiving 400 to 500 mm per annum on average (Weather Bureau, Department of Transport 1972). Rainfall data recorded from the study area are shown in Figure 1. Variation in precipitation among months and seasons was marked during the study, but a definite annual pattern was discernible. Total annual rainfall was considerably higher in 1968/69 (401 mm) than in either 1967/ 8 (206 mm), 1969/70 (313 mm) or in 1970/1 (285 mm). Rainfall, although low, was predictable in summer.

Mean minimum monthly temperature changed rhythmically throughout the year, while the mean maximum monthly temperature was more erratic (Figure 1). Mean change in daily temperature was  $14.7 \pm 2.7^{\circ}$ C (S.D.), and was similar to seasonal change between monthly maxima (13,4°C) and minima (17,7°C). The highest temperature (44°C) was recorded in January 1969 and the lowest (-3°C) in June 1968.

### Reproduction

Table 1 shows the number of specimens caught per month, their sex, and sex ratio. There were no significant departures from parity in the sex ratio in either the wet or dry seasons, and hence overall. Considerable recruitment occurred in the dry seasons of 1969, 1970 and 1971 which followed breeding during the preceding rainy seasons. Little recruitment was apparent during 1968

| Table 1         Number of captures, sex and sex ratio of |
|--|
| Tatera leucogaster sampled over three years in the       |
| northern Transvaal                                       |

| Date       | Number of males | Number of females | Sex ratio<br>♂/♀ | Total<br>numbers |
|------------|-----------------|-------------------|------------------|------------------|
| 1968       |                 |                   |                  |                  |
| May        | 7               | 8                 | 1,14             | 15               |
| June       | 21              | 17                | 0,81             | 38               |
| July       | 5               | 0                 | -                | 5                |
| Sept       | 15              | 15                | 1,00             | 30               |
| Oct        | 13              | 8                 | 0,61             | 21               |
| Nov        | 10              | 12                | 1,20             | 22               |
| Dec        | 3               | 4                 | 1,33             | 7                |
| 1969       |                 |                   |                  |                  |
| Jan        | 10              | 21                | 2,10             | 31               |
| Feb        | 10              | 4                 | 0,40             | 14               |
| Mar        | 31              | 32                | 1,03             | 63               |
| Apr        | 7               | 6                 | 0,86             | 13               |
| May        | -               | -                 | -                | -                |
| June       | 11              | 24                | 2,18             | 35               |
| July       | 15              | 15                | 1,00             | 30               |
| Aug        | 66              | 64                | 0,97             | 130              |
| Sept       | 40              | 39                | 0,98             | 79               |
| Oct        | 21              | 14                | 0,67             | 35               |
| Nov        | 11              | 3                 | 0,27             | 14               |
| Dec        | -               | -                 | -                | -                |
| 1970       |                 |                   |                  |                  |
| Jan        | 16              | 16                | 1,00             | 32               |
| Feb        | 20              | 15                | 0,75             | 35               |
| Mar        | 22              | 22                | 1,00             | 44               |
| Apr        | 47              | 40                | 0,85             | 87               |
| May        | 32              | 31                | 0,97             | 63               |
| June       | 42              | 42                | 0,95             | 84               |
| July       | 42              | 41                | 0,98             | 83               |
| Aug        | 29              | 20                | 0,69             | 49               |
| Sept       | 12              | 9                 | 0,75             | 21               |
| Oct        | 28              | 18                | 0,64             | 46               |
| Nov        | 11              | 10                | 0,91             | 21               |
| Dec        | 6               | 11                | 1,83             | 17               |
| 1971       |                 |                   |                  |                  |
| Jan        | 10              | 8                 | 0,80             | 18               |
| Feb        | 4               | 7                 | 1,75             | 11               |
| Mar        | 5               | 8                 | 1,60             | 13               |
| Apr        | 9               | 7                 | 0,78             | 16               |
| May        | 7               | 4                 | 0,57             | 11               |
| Sub-totals |                 |                   |                  |                  |
| Dry season | 420             | 402               | 0,96             | 822              |
| Wet season | 231             | 213               | 0,92             | 444              |
| Total      | 651             | 615               | 0,94             | 1266             |

which was a dry year.

There was a distinct breeding season in T. leucogaster (Figure 2). The initiation and cessation of breeding activity was synchronized within and between sexes, although males became sexually mature (fertile) earlier than females in the shortened breeding season of 1969/ 70. The duration of the breeding season in 1968/69 and in 1970/1 was eight months (September to April), while it was reduced to five months (November to March) during 1969/70. A biomodal tendency (i.e an early summer peak and a late summer peak) was apparent in the fertility of both male and female T. leucogaster in the 1970/ 1 season, which appears to be correlated with rainfall. The other two breeding seasons show an indication of this bimodality but it is not as obvious as in the 1970/1 season. During the breeding seasons a high proportion of adult males and females were fertile (Figure 2).

Recruitment (i.e. the percentage of the total population comprising juvenile or sub-adult individuals) was pulsed (Figure 3) in that many young-of-the-year were trapped in some months and none in others. This was a likely consequence of synchronized maturation and conception by female *T. leucogaster*, caused by the same cues for development and a constant periodicity between pregnancies during the breeding season.

The tendency for a recession in fertility at the centre of the 1970/1 breeding season (Figure 2) was confirmed

when testis and uterus masses were examined (Figure 3). A biomodal pattern was evident for female T. leucogaster for the other seasons investigated. The overall sex ratio (6513:6159) and those for the wet (2313 : 2139) and dry (4203 : 4019) seasons were not significantly different from parity. Skewing of the monthly sex ratio, usually to favour males, was sporadic, often associated with a small sample size, and aseasonal. Mean litter size determined from embryo counts was 4,38 ( $\pm 1,20$  n = 69), while the mean placental scar count was 4,44 ( $\pm 1,63 n = 148$ ): there was no significant difference between these data. The data did not indicate age-specific fecundity (Figure 4), but fertility appeared to be markedly age-specific (Figure 5). However, this was most likely the consequence of seasonal recruitment and maturation, rather than the result of some sociophysiological mechanism.

#### Diet

Tatera leucogaster is classified as a granivorous insectivore that feeds on herbage when preferred foods are unavailable. The stomach contents of the 360 samples examined, comprised 41,4% ( $\pm$ 7,3) insects, 26,4% ( $\pm$ 5,9) seeds and 32,2% ( $\pm$ 6,7) herbage. There was a marked seasonal change in diet composition (Figure 6); insects and seeds predominated in the breeding season when rainfall and temperatures were high, while herbage

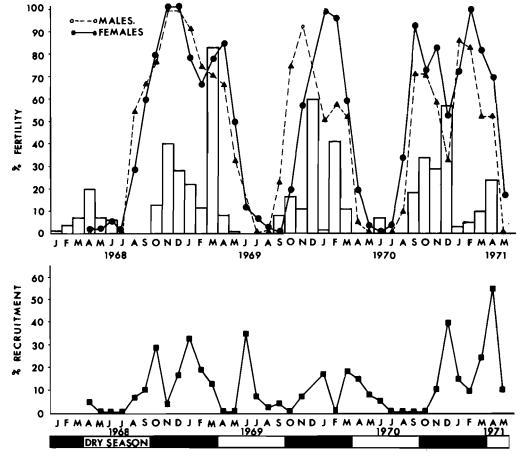
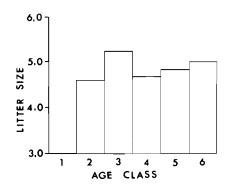


Figure 2 Seasonal changes in the % fertility (sexual maturity / activity) of male  $(\blacktriangle ... \bigstar)$  and female  $(\boxdot ... \diamondsuit)$ , and % recruitment  $(\blacksquare ... \blacksquare)$  of *T. leucogaster* in the study population (n = 846). The black bar represents the wet season and the white bar the dry. season; the histogram indicates monthly rainfall.

x = 3,40g  $\bar{x} = 1, 7$ (n=4) (n=6 1,0 0,9 0,8 (0,7 WASS (9) 0,6 0,5 UTERUS 0,4 0,3 0,2 0,1 0 J FMAMJJ A S O N D J F M A M J J A S O N D J F MAMJJASOND J F MA 1968 1969 1970 1971 4.5 4.0 3,5 3 3,0 SSAM 2,5 2.0 2.0 1.5 1.0 0,5 0 SONDJEMAMJJ 1969 J J A S O N D J F 1970 SONDJFMAM JFMA Α Α м A M ر 86 DRY SEASON

Figure 3 Seasonal changes in mean  $(\pm S.E.)$  uterus mass (g) and mean  $(\pm S.E.)$  paired testis mass (g) of *T. leucogaster* in the study population. The black bar represents the wet season and the white bar the dry season.



Z 40 S 20 W 10 M 0 1 2 3 4 5 6 AGE CLASS

Figure 5 Age-specific fertility (% pregnancy) of T. leucogaster (n = 448).

Figure 4 Age-specific fecundity (litter size) of T. leucogaster (n = 217).

was eaten in large amounts in the non-breeding (dry) season. Fewer insects were present in the diet during the

1969/70 short breeding season; however, the seasonal change in diet composition over the three year study period was remarkably regular.

There were marked changes in the quality (fat and protein content) of the diet of *T. leucogaster* during the



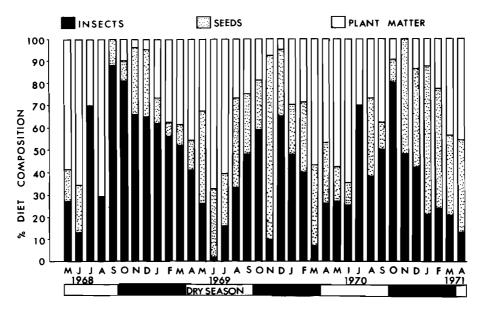
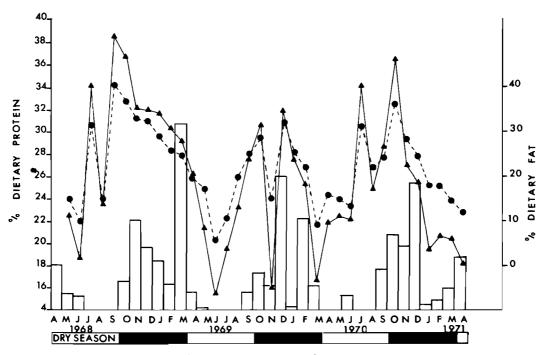


Figure 6 Seasonal changes in (%) diet composition of *T. leucogaster* in the study population (n = 360). The black bar represents the wet season and the white bar the dry season.



**Figure 7** Seasonal changes in the diet quality (protein  $\blacktriangle \dots \blacktriangle$  and fat  $\textcircled{\bullet} \dots \textcircled{\bullet}$ ) of *T. leucogaster* in the study population (n = 360). The black bar represents the wet season and the white bar the dry season.

annual cycle; these were evident each year (Figure 7). Fat and protein levels (were closely correlated, and) were high during summer and low during winter. Changes in diet quality were associated with insect abundance in the diet. During the short 1969/70 breeding season diet quality was low relative to the previous and following seasons. The fat and protein levels of the diet showed the biomodal pattern evident in the reproductive parameters and the climatic data.

#### Discussion

All phases of reproduction are subject to selective pres-

sures; and the final selection of the breeding pattern will ensure the temporal placement of mating, gestation, parturition, lactation and weaning that is most beneficial to the survival of the species (Skinner, Nel & Millar 1977).

Tatera leucogaster is a seasonal breeder in the arid, summer rainfall area of the northern Transvaal. Breeding occurs typically in the high rainfall months between October and March, but may extend into the months of April, May, August and September. This temporal pattern of reproduction is very similar to that reported for many African taterine gerbils (Table 2). Tatera afra breeds after the winter rains in the drier parts

| Species        | Mean | Range | Sample<br>size | Seasonality                                     | Reference            |
|----------------|------|-------|----------------|---|----------------------|
| T. leucogaster | 4,6  | 3–7   | 21             | No pregnancies, April to July                   | Rautenbach (1982)    |
|                | 4,5  | 29    | 53             | Young throughout the year                       | Smithers (1971 & 83) |
|                | 4,0  | 2–7   | 28             | Pregnant Jan. to March, and May<br>to September | Wilson (1975)        |
|                | 4,4  | 29    | 217            | Bimodal, associated with rainfall               | Present study        |
| T. brantsii    | 3,3  | 1–5   | 12             | Pregnant May to Aug. and December               | Smithers (1971 & 83) |
|                | 2,6  | 1–4   | 42             | Young throughout the year except dry months     | Measroch (1954)      |
| T. afra        | 4,0  | 26    | 62             | August to March, after winter rains             | Measroch (1954)      |
| T. valida      | 4,3  | 36    | 16             | Bimodal, during the rains                       | Neal (1982)          |
| T. nigricauda  | 5,2  | 1–8   | 37             | Maximum during the rains, bimodal               | Neal (1982)          |
| T. robusta     | 4,7  | 27    | 13             | Maximum during the rains, bimodal               | Neal (1982)          |

Table 2 Reproductive parameters of African female gerbils of the genus Tatera

of the year in the south-western Cape (Measroch 1954), but occurs in the most temperate climate and has the most extreme latitudinal distribution of all the species considered. Positive correlations between the seasonality of breeding and the occurrence of seasonal rains are now well established for many African arid zone rodents (Field 1975; Perrin 1980b; Neal 1982). The positive association between rainfall and breeding activity does not mean that rainfall directly initiates oestrus and / or spermatogenesis, although this is known to occur in the rabbit in Western Australia (Gooding & Long 1957). It appears that the combined effect of rainfall and resultant changes in food supply / nutrition serve to initiate reproduction (Sadleir 1969).

Reynolds (1960) reported two peaks of breeding in Merriam's kangaroo rat, *Dipodomys merriami*, which corresponded closely with periods of new vegetation growth in spring and late summer. The same association was recorded for cottontail rabbits *Sylvilagus floridanus* by Bothma (1969), who also noted that the onset of breeding was correlated with the initial break in drought, and that high temperature and too low or too high rainfall limited breeding. The onset of reproduction following rains in herbivorous mammals may be attributed to oestrogenic effects derived from the growing tips of sprouting vegetation (Bodenheimer & Sulman 1946; Poole 1969; Myers & Poole 1962; Newsome 1966).

According to Measroch (1954) many equatorial mammals lack seasonal breeding periodicity. The results obtained by various workers (Allanson 1958; Chapman, Chapman & Robertson 1959; Delany 1964a, b; Coetzee 1965; Dieterlen 1967; Delany & Neal 1966, 1969), however, indicate that many species of small rodents have a restricted breeding season in tropical and southern Africa that corresponds with the rainy season.

Variation in the length of the breeding season is a primary factor held responsible for numerical change in many rodent populations (Krebs & Myers 1974; Neal 1982), and in arid environments is likely influenced by the extent and pattern of seasonal rainfall (Sadleir 1969). The length of the breeding season of *T. leucogaster* was shortened during the lower rainfall summer season of 1969/70 and 1970/1. Marked change in the duration of the breeding season is compatible with the concept of a temporally dynamic reproductive strategy (Conley, Nichols & Tipton 1976). This concept was developed following the examination of life history characteristics of certain deserticolous rodents that exhibit shifts in reproductive capacity with time along the *r-k* continuum. In populations of such dynamic strategists, changes in reproductive activity occur within the same individuals in response to variable environmental cues / conditions (Conley *et al.* 1976).

In gerbils with annual breeding seasons, the period of fertility of the two sexes usually corresponds closely although sexual maturation in the male may precede that of the female (Allanson 1958). Such synchrony was clearly evident for *T. leucogaster* during each season. However, during the 1969/70 shortened breeding season, male maturation preceded that of females, whereas during the mid-summer of 1970/1 several adult males became infertile. A similar cessation of breeding activity during mid-summer has been reported for *T. brantsii* in the northern Orange Free State (Davis 1953) and in the seasonally breeding broad niche grassland to semi-arid zone murid *Rhabdomys pumilio* (Perrin 1980c). The cause of the cessation in the present study was not established.

Diet quality was good from June until November but deteriorated from December until April. Since the rodents were fertile from January to April, it is unlikely that a poor diet was the cause of the interruption of reproduction. Brooks (1974), who worked on *R. pumilio* in the Transvaa1, suggested that such negative breeding responses were attributable to high temperatures and drought. However, none of these factors alone appear to be a sufficient explanation of the phenomenon observed in *T. leucogaster*. During the cessation, the diet was unnutritious and the weather was hot and dry. It is possible that protein metabolism was inefficient because of water shortage (Schmidt-Nielsen & Schmidt-Nielsen 1952) which curtailed reproduction (Richardson *et al.* 1964). It is unlikely that a socio-agonistic factor was implicated since breeding recommenced after only a short cessation.

It is meaningful to compare the reproductive-adaptations of T. leucogaster with other taterine gerbils (Table 2), since such adaptations influence their demographies. Since frequency of breeding (Neal 1982), litter size and time from birth to weaning (Millar 1978) are the key adaptive variables of mammalian reproduction, because litter size is the predominant factor determining the energy requirements of breeding female mammals (Millar 1977), and since the development of southern African taterine gerbils are very similar (Measroch 1954), litter size can be used for preliminary comparisons. Litter sizes of the six species of gerbils shown in Table 2 are remarkably similar, with the possible exceptions of T. brantsii where litter size is relatively small and T. nigricauda where litter size is relatively large. The observed differences in litter size do not appear to support a latitudinal gradient explanation, or early theoretical considerations of r and K theory (Pianka 1956). This may well be because the frequency of reproduction varies with species, latitude and ecological conditions. For example, T. valida (from western Uganda) has a litter size of 4,3 which is not dissimilar from that of 5,2 of T. nigricauda (in central Kenya), but the difference in reproductive capacity (i.e. the average number of young produced per adult female per year) is very considerable, at 8,5 versus 25 to 28 (Neal 1982). Such adaptations in reproductive parameters may partially explain the population explosions of taterine gerbils (Davis 1953; Smithers 1971) and the competitive interaction between species (Kern 1981), but other factors such as habitat preference and plasticity in feeding habits must also be significant. (For example, farming activities may create an abundance of food in predator-free space, even when natural rainfall is low).

Tatera leucogaster, previously assumed only to take insects occasionally (Smithers 1983), has been shown to be a predominantly granivorous insectivore. Levels of dietary protein and fat in T. leucogaster were seasonally variable, but higher than in the omnivorous murid R. pumilio (Perrin 1980a). Leatham (1961) has indicated that the optimal level of dietary protein to support reproduction and growth in laboratory rats is 16%, whereas Richardson et al. (1964) found that while 14% dietary protein was sufficient to support gestation, 10% was insufficient to support lactation. Although the protein requirements of breeding T. leucogaster are unknown, it is unlikely that gerbils were prevented from breeding at any season because of an inadequate supply of dietary protein, owing to the elevated levels of this resource. This is evidently a consequence of optimal foraging rather than digestive system adaptation (Perrin & Curtis 1980), and contrasts with the strategies of omnivorous  $R_{.}$ pumilio and herbivorous Otomys irroratus (Perrin 1980b).

Measroch (1954) associated differences in reproductive tactics between closely related species with dif-

ferent climatic and physical environments. However, T. leucogaster and T. brantsii may occupy similar habitats in sympatry (Smithers 1971), and yet their litter sizes are dissimilar. What is the rational explanation of this phenomenon? Clearly the two species evolved under a multitude of selection pressures, but food might be a significant factor. Perrin (1980a,b,c) has reported significant differences in reproductive strategies of coexisting rodents in a semi-arid environment that were caused by differences in feeding habits. Tatera leucogaster consumes a highly nutritious diet during the summer rainfall period and is able to commit much of its energy and protein into progeny by producing large litters. Evidently rainfall influences diet composition and quality, which, through evolutionary time has led to a regular, seasonal breeding pattern and a large litter size. This strategy, which is based on insectivory, has many parallels with that exhibited by R. pumilio in an irregular rainfall area (Perrin 1980a,b,c). It seems likely that although it eats some insects (Smithers 1983) T. brantsii has a less nutritious diet than T. leucogaster and therefore cannot afford sufficient protein for large litters; or explained differently, it has increased longevity and reduced fecundity owing to environmental pressures.

Alternatively the small litter size of T. brantsii may not be caused by habitat per se (Southwood 1977) but by age-specific mortality / predation (Murphy 1968; Schaffer 1974). For example, a fluctuating environment that has its impact on juvenile mortality favours reduced reproductive effort, smaller litters, precocial progeny and long-lived organisms. Thus, animals living in a situation that one would expect to select for an increased reproductive effort actually show a decreased reproductive effort (Stearns 1976). No published work presents data that would allow for discrimination between the alternate explanations of r and K theory and bet-hedging.

### Acknowledgements

The authors wish to express their thanks to Petrus Makwana, Stephen Motlasedi, Comen Shayi, and Rina Swanepoel for assistance with fieldwork and dissecting material; to Ann Best and Julie Cook for typing the manuscript; to all those undergraduate students of the Department of Zoology & Entomology, University of Natal, who assisted with routine autopsies; to Christine Sparling and Karin Joubert for clerical assistance; and to the Department of Agriculture and Fisheries in whose employment one of us (P.Swanepoel) was at the time, for financing the fieldwork.

## References

- ACOCKS, J.P.H. 1975. Veld types of South Afirca. Mem. Bot. Surv. S. Afr. 40: 1-123.
- ALLANSON, M. 1958. Growth and reproduction in the males of two species of gerbil, *Tatera brantsii* (A. Smith) and *T. afra* (Gray). *Proc. Zool. Soc., Lond.* 130: 375–395.
- ALLEN, E.S., GRIMSHAW, H.M., PARKINSON J.A. & QUARMBY, C. 1974. Chemical analysis of ecological materials. Blackwells, Oxford.
- BLAND, K.P. 1969. Reproduction in the female Indian

gerbil (Tatera indica). J. Zool. Lond. 157: 47-61.

- BODENHEIMER, F.S. & SULMAN, F. 1946. The oestrous cycle of *Microtus guentheri* D and A and its ecological implications. *Ecology*. 27: 225–256.
- BOTHMA, J. du P. 1969. Population ecology of the cottontail rabbit, *Sylvilagus floridanus*, on the Welder Wildlife Refuge, South Texas. Ph.D. thesis, Texas A & M University.
- BROOKS, P.M. 1974. The ecology of the four-striped grass mouse, *Rhabdomys pumilio* (Sparrman, 1784), with particular reference to a population on the van Riebeeck Nature Reserve, Pretoria. D.Sc. thesis, University of Pretoria.
- CARLTON, M.D. & MUSSER, G.C. 1984. Chapter 11. Muroid rodents. In: Orders and families of Recent mamma1s of the world. (Eds) Anderson, S. & Jones, J.K. John Wiley and Sons, Inc.
- CHAPMAN, B.M, CHAPMAN, R.F. & ROBERTSON, I.A.D. 1959. The growth and breeding of the multimammate rat, *Rattus (Mastomys) natalensis* (Smith) in Tanganyika Territory. *Proc. Zool. Soc., Lond.* 133: 1–9.
- COETZEE, C.G. 1965. The breeding season of the multimammate mouse *Praomys (Mastomys) natalensis* (A. Smith) in the Transvaal Highveld. *Zool. Afr.* 1: 29–39.
- CONLEY, W., NICHOLS, J.D. & TIPTON, A.R. 1976.
  Reproductive strategies in desert rodents. In: Transaction

  symposium on the biological resources of the
  Chihuahuan Desert region, U.S. and Mexico National
  Park Service, Washington, D.C. (Eds) Wauer, R.H. &
  Riskand, D.H.
- DAVIS, D.H.S., 1946. A plague survey of Ngamiland, Bechuanaland Protectorate, during the epidemic of 1944-45. S. Afr. Med. J. 20: 511-515.
- DAVIS, D.H.S. 1953. Plague in South Africa: a study of the epizootic cycle in gerbils (*Tatera brantsii*) in the northern Orange Free State. J. Hygiene. 51: 427–449.
- DAVIS, D.H.S. 1962. Distribution patterns of southern African Muridae, with notes on some of their fossil antecedents. Ann. Cape Prov. Mus. 2: 56-76.
- DAVIS, D.H.S. 1964. Ecology of wild rodent plague. In: Ecological studies in southern Africa (ed.) Davis,D.H.S., pp. 301-314. Dr W. Junk, The Hague.
- DAVIS, D.H.S. 1974. The distribution of some southern African mammals (Mammalia: Insectivora, Rodentia). Ann. Transvaal Mus., 29: 135–184.
- DAVIS, D.H.S. 1975. Part 6,4. Genera Tatera and Gerbillurus. In: The Mammals of Africa: an identification manual. (Eds) Meester, J. & Setzer, H.W. Smithsonian Institution Press. Washington D.C.
- DE GRAAFF, G. 1981. The rodents of southern Africa. Butterworths, Durban.
- DELANY, M.J. 1964a. A study of the ecology and breeding of small mammals in Uganda. *Proc. Zool. Soc., Lond.* 142: 347–370.
- DELANY, M.J. 1964b. An ecological study of the small mammals in the Queen Elizabeth Park, Uganda. *Rev. Zool. Bot. Afr.* 70: 129–147.
- DELANY, M.J. & NEAL, B.R. 1966. A review of the

Muridae (order Rodentia) of Uganda. Bull. Br. Mus. nat. Hist. Zoology B 13: 297-355.

- DELANY, M.J. & NEAL, B.R. 1969. Breeding season in rodents in Uganda. J. Reprod. Fert. Suppl. 6: 229-235.
- DE MOOR, P.P. 1969. Seasonal variation in local distribution, age classes and population density of the gerbil *Tatera brantsii* on the South African highveld. J. Zool. Lond. 157: 399–411.
- DIETERLEN, F. 1967. Jahreszeiten und Fortpflanzungsperioden bei den Muriden des Kivusee-Gebietes (Congo). Z. Säugetierk. 32: 1-44.
- FIELD, A.C. 1975. Seasonal changes in reproduction, diet and body composition of two equatorial rodents. E. Afr. Wildl. J. 13: 221–235.
- GOODING, C.D. & LONG, J.L. 1957. Some fluctuations within rabbit populations in Western Australia. J. Aust. Inst. Agric. Sci. 23: 334–336.
- HONACKI, J.H., KINMAN, K.E. & KOEPPL, J.W. 1982. Mammal species of the world: a taxonomic and geographic reference. Allen Press, Inc., and the Association of Systematic Collections, Lawrence, Kansas.
- KEOGH, H.J. & ISAACSON, M. 1978. Wild rodents as laboratory models and their part in the study of diseases. J. S. Afr. Vet. Assn 49: 229–231.
- KERN, N.G. 1977. The influence of fire on populations of small mammals of the Kruger National Park. M.Sc. thesis, University of Pretoria.
- KREBS, C.J. & MYERS, J.H. 1974. Population cycles in small mammals. Adv. Ecol. Res. 7: 267–399.
- LEATHAM, J.H. 1961. Nutritional effects on endocrine secretion. In: Sex and internal secretions, (ed.) Young, W.C. Baltimore Press, Baltimore.
- MEASROCH, V. 1954. Growth and reproduction in the females of two species of gerbil, *Tatera brantsii* (A. Smith) and *Tatera afra* (Gray). Proc. Zool. Soc., Lond. 124: 631-658.
- MILLAR, J.S. 1977. Adaptive features of mammalian reproduction. *Evolution* 31: 370–386.
- MILLAR, J.S. 1978. Energetics of reproduction in *Peromyscus leucopus:* the cost of lactation. *Ecology* 59: 1055–1061.
- MORRIS, P.A. 1972. A review of mammalian age determination methods. *Mammal Rev.* 2: 69–104.
- MURPHY, G.I. 1968. Pattern in life history and environment. Am. Nat. 192: 390-404.
- MYERS, K. & POOLE, W.E. 1962. A study of the biology of the wild rabbit, *Oryctolagus cuniculus* (L.), in confined populations. III. Reproduction. *Aust. J. Zool.* 10: 225–267.
- NEAL, B.R. 1982. Reproductive biology of three species of gerbils (Genus *Tatera*) in East Africa. *Z. Säugetierkunde* 47: 287-296.
- NEWSOME, A.E. 1966. The influence of food on breeding in the red kangaroo in central Australia. CSIRO Wildl. Res. 11: 187–196.
- PERRIN, M.R. 1979. Ageing criteria and population age structure in two coexisting rodent species, *Rhabdomys* pumilio and Otomys irroratus. S. Afr. J. Wild1. Res. 9: 84-95.
- PERRIN, M.R. 1980a. The feeding habits of two coexisting rodents, *Rhabdomys pumilio* and *Otomys irroratus*, in

relation to rainfall and reproduction. Acta Oecologica. Oecol. Gener. 1: 71-89.

- PERRIN, M.R. 1980b. Ecological strategies of two coexisting rodents. S. Afr. J. Sci. 76: 487–491.
- PERRIN, M.R. 1980c. The breeding strategies of two coexisting rodents, *Rhabdomys pumilio* and *Otomys irroratus:* with a brief review of some pertinent life history ideas. *Acta Oecologica. Oecol. Gener.* 1: 383-410.
- PERRIN, M.R. & CURTIS B.A. 1980. Comparative morphology of the digestive system of 19 species of southern Africa myomorph rodents in relation to diet and evolution. S. Afr. J. Zool. 15: 22–33.
- PIANKA, E.R. 1956. On r and K selection. Am. Nat. 104: 592–597.
- POOLE, W.E. 1960. Breeding of the wild rabbit, Oryctolagus cuniculus (L.) in relation to the environment. CSIRO Wildl. Res. 5: 21-43.
- PRASAD, M.R.N. 1956. Reproductive cycle of the male Indian gerbille *Tatera indica cuvierii* (Waterhouse). Acta Zoologica. 37: 87–122.
- RAUTENBACH, I.L. 1982. Mammals of the Transvaal. Ecoplan Monograph, 1: 1–211.
- REYNOLDS, H.G. 1960. Life history notes on Merriam's kangaroo rat in Southern Arizona. J. Mammal. 41: 48-58.
- RICHARDSON, L.R., GODWIN, J., WILKES, S. & CANMAN, M. 1964. Reproductive performance of rats receiving various levels of dietary protein and fat. J. Nutr. 82: 257–263.
- SADLEIR, R.M.F.S. 1969. The ecology of reproduction in wild and domestic animals. Methuen, London.
- SCHAFFER, W.M. 1974. Optimal reproductive effort in fluctuating environments. Am. Nat. 108: 783-790.

- SCHLITTER, D.A. 1978. Problems and priorities of research on the taxonomy and ecology of African small mammals. In: Ecology and taxonomy of African small mammals (ed.) Schlitter, D.A. pp. 211–214. Bull. Carnegie Mus. Nat. Hist. 6: 1–214.
- SCHMIDT-NIELSEN, K. & SCHMIDT-NIELSEN, B. 1952. Water metabolism of mammals. *Physiol. Rev.* 32: 135–166.
- SKINNER, J.D., NEL, J.A.J. & MILLAR, R.P. 1977.
  Evolution of time of parturition and differing litter sizes as an adaptation to changes in environmental conditions.
  In: Reproduction and Evolution, eds. Calaby J.H.& Tyndale-Biscoe, C.H. pp. 39-44. Proc. 4th Symp. Comp. Biol. Reprod. Australian Acad. Sci., Canberra.
- SMITHERS, R.H.N. 1971. The mammals of Botswana. Mus. Mem. 4. The Trustees of the National Museums of Rhodesia.
- SMITHERS, R.H.N. 1983. The mammals of the southern African subregion. University of Pretoria Press.
- SOUTHWOOD, T.R.E. 1977. Habitat, the templet for ecological strategies? J. Anim. Ecol. 46: 337-365.
- STEARNS, S.C. 1976. Life-history tactics: a review of the ideas. Q. Rev. Biol. 51: 3-47.
- SWANEPOEL, P., SCHLITTER, D.A. & GENOWAYS, H.H. 1979. A study of nongeographic variation in *Tatera leucogaster* (Mammalia: Rodentia) from Botswana. *Ann. Carnegie Mus.* 48: 7–24.
- SWANEPOEL, P., SMITHERS, R.H.N. & RAUTENBACH, I.L. 1980. A checklist and numbering system of the extant mammals of the southern African subregion. Ann. Transvaal Mus. 32: 155–196.
- WILSON, V.J. 1975. Mammals of the Wankie National Park, Rhodesia. Mus. Mem. 5. The Trustees of the National Museums of Rhodesia.