Bull. Chem. Soc. Ethiop. **2017**, 31(1), 115-126. © 2017 Chemical Society of Ethiopia and The Authors DOI: <u>http://dx.doi.org/10.4314/bcse.v31i1.10</u> ISSN 1011-3924 Printed in Ethiopia

EFFECT OF BIOCIDES AND ANIONIC HOMOPOLYMERIC INHIBITORS ON THE PRECIPITATION BEHAVIOR OF CALCIUM FLUORIDE

Afrasiab Ur Rehman¹, Abbas Khan^{2*}, Muhammad Humayun¹, Gulnaz Bibi³, Keying Shi¹ and Fazal Raziq¹

¹Key Laboratory of Functional Inorganic Material Chemistry, Ministry of Education, Key Laboratory of Physical Chemistry, School of Chemistry and Material Science, Heilongjiang University, Harbin, 150080, China

²Department of Chemistry, Abdul Wali Khan University Mardan 23200, Pakistan ³Biomaterials Research Center, Korea Institute of Science and Technology (KIST), Seoul 136-791, Korea

(Received April 5, 2016; revised May 26, 2017)

ABSTRACT. This paper describes the effect of biocides and of the anionic homopolymeric inhibitors on the precipitation behavior of calcium fluoride (CaF₂). The efficiency of inhibitors in the presence and absence of biocides was calculated using the half-life ($t_{1/2}$) approach, where 50% of the concentration has been precipitated. Conductometric and X-ray diffraction (XRD) analysis have been performed for the calcium fluoride scale minerals using three polymeric inhibitors and three biocides, which are commonly used in industrial processes. The main aim of the study was to investigate the role of anionic homopolymerspoly(acrylic acid) PAA, and of the oxidizing and non-oxidizing biocides such as; sodium hypochlorite, gluteraldehyde, tris(hydroxymethyl) nitromethane). It was found that addition of low concentration (1-10 mg/L) of the polymers (K-752, K-732 and K-702) have great inhibitory effect on the precipitation of calcium fluoride (CaF₂). Their inhibition efficiency was in the order, K-752 > K-732 > K-702. The observed behaviour can be attributed to the effect of molecular weight of the polymer. The polymer having higher molecular weight shows weaker inhibiting ability. However, the oxidizing and non-oxidizing biocides have no appreciable effect on their performance and hence on the overall inhibition process.

KEY WORDS: Calcium fluoride, Precipitation, Inhibition, Homopolymeric inhibitors, Biocides

INTRODUCTION

The precipitation property of calcium fluoride (CaF_2) and its inhibition is of particular interest due to its wide range of applications in electronics, spectroscopy, laser, industrial and environmental precipitation processes [1, 2]. Therefore, the study of precipitation behavior of CaF_2 is not only the main focus of industrial technologists but also of the academic scientists. In the field of water treatment a variety of additives are incorporated into formulation to achieve certain desired performance objectives of the industrial water systems. Typical additives used include polyphosphates, organophophonates, poly(acrtylic acid), poly(maleic acid), and copolymers containing a variety of functional groups such as carboxyl, acrylamide, sulfonic acid, ester, etc., The main function of these additives in the formulation is to prevent the deposition of unwanted residues (i.e., mineral scales, corrosion products, biomass, suspended matter, etc.) on the surface of equipments.

The influence of polymeric and non-polymeric inhibitors on the precipitation and crystallization of alkaline earth metal fluorides has been reported by several investigators [3-5]. These studies reveal that these inhibitors, when present at low concentration, markedly influence the crystallization kinetics. In oral care applications, calcium fluoride plays a key role in the

^{*}Corresponding author. E-mail: abbas053@gmail.com

topical application of fluoride solution to tooth enamel, the hydroxyapaptie, (HAP), Ca₅(PO₄)₃OH, (the main inorganic component of tooth enamel) is converted to fluoroapaptie, (FAP), $Ca_5(PO_4)_3OF$, on the enamel surface resulting in a much more carrier resistant phase [6]. The high concentration of Fluoride ion, CaF_2 forms at the tooth surface in addition to fluoroapitate (FAP). The inhibition of dental caries that results from the topical application of fluoride salts has been related to a surface coating of CaF_2 on enamel which the mineral phase; hydroxyapatite (HAP), from dissolution [7]. Other theories stress the reduced solubility of fluoroapitate (FAP) in contact with the salivary fluoride [8, 9]. A new model suggests that the CaF₂ layer serves as a medium for transporting the reacting ion to the fluoroapitate (FAP) hydroxyapatite (HAP) interface [10]. Currently, a large variety of polymer-based additives are commercially available and they possess a wide range of physical and chemical properties, molecular weights and purity. For example, poly(acrylic acids) or PAAs produced by different manufacturers can have distinctly different properties. Thus, the selection of polymer should be based on technical/business need and customer requirements. Asia (especially Pakistan) and some other parts of world are basically a low fluoride country where 84% of all drinking water sources have less than the optimal (0.7 mg/L) level of fluoride in them. Water resources of 632 (63.8%) locations had very low fluoride levels of below 0.3 mg/L; while in 210 (21.2%) locations this level ranged from low to near optimal, i.e. 0.3 mg/L to 0.69 mg/L. Only 61 (6.15%) locations had a range of 0.7 mg/L to 1.0 mg/L, and 62 (6.25%) location had this mineral in the range of 1.01 mg/L to 2.0 mg/L. 11 (1.1%) locations had fluoride in the range of 2.01 mg/L to 3.0 mg/L and 15 (1.5%) had this level higher than 3 mg/L, the severe affect of higher concentration of fluoride intake have been reported by several investigators [11-17].

The influence of phosphonates and poly(acrylic acid) has also been investigated, although these additives were effective CaF_2 inhibitors, the phosphonates/polymer have a good effect in terms of inhibition CaF_2 crystal growth and surface coating of CaF_2 on enamel [18-21]. The influence of few polymeric and non-polymeric inhibitors on the crystallization of alkaline earth metal fluorides has been reported by using a seeded growth technique [22]. It is also seen that the inhibition of calcium fluoride crystallization by phytic acid, phosphonates, and benzene polycarboxylic acid markedly influence the crystallization kinetics [23].

The kinetics of calcium fluoride crystal growth in the presence of polymeric inhibitors of varying composition was studied using the constant composition technique and a surface adsorption mechanism [24-26]. The inhibitory effect was interpreted in terms of adsorption, following the Langmuir isotherm of poly(acrylic acid) ions at the active growth sites. The kinetic data also suggests that anionic polymers, cationic and non-ionic charged polymers are ineffective calcium fluoride inhibitors. The influence of phosphonate and poly(acrylic acid) were also recently investigated using the constant composition technique [27-31].

EXPERIMENTAL

Materials and methods

The polymers used were poly(acrylic acid) (GOOD-RITE K-702), poly(acrylic acid)(GOOD-RITE K-732) and poly(acrylic acid)(GOOD-RITE K-752) and the biocides used in this experiment were sodium hypochlorite, gluteraldehyde, tris(hydroxymethyl)nitromethane. The detail of polymers is given in Table 1. All the chemicals used were of analytical grade, and used without further purification. The polymers were purchased from Lubrizol (BF Good Rite), while biocides, calcium chloride and sodium fluoride from BDH. All solutions were prepared in deionized and doubly distilled water.

Traditionally, the performance of precipitation inhibitors to control calcium fluoride scale formation in the presence of soluble impurities has been studied [31-32]. However, the effect of various biocides and cationic flocculants on the performance of anionic polymeric and non-

polymeric inhibitors has been mostly overlooked. The present study is concerned with the impact of biocide architecture on the performance of anionic charged homopolymeric inhibitors on the precipitation behavior of calcium fluoride in aqueous medium.

Sample preparation and characterization

The CaF₂ precipitate (ppt) was prepared in supersaturated solution of calcium fluoride in aqueous medium and collected on 0.2 µm filter paper by filtering the solution through Whatman No. 1 filter paper. The ppt was dried at room temperature in the absence of air, and then subjected to characterization by conductometery and XRD for further analysis. The conductance measurements for the formation of CaF2ppt and under the effect of various additives were carried out with the help of a digital Jenway-4310 conductivity meter. The instrument has auto ranging from 1.0×10^{-6} to 1.999×10^{-5} S.m⁻¹ and temperature control accuracy of ± 0.5 °C. The measuring cell was immersed in a water circulating bath (IRMECO I-2400 GmbH Germany) in order to hold a constant temperature. Prior to any measurement, calibration of the conductivity meter was made with KCl aqueous solution by using the normal concentration data keeping the cell constant 1.04. All experiments were performed at 25 °C in a plastic container containing known volume of water while keeping the total volume of supersaturated solution was 150 mL. The calcium fluoride supersaturated solution was prepared by mixing about 30 mL of 0.01 M CaCl₂ solution with 60 mL of 0.01 M NaF solution. The kinetics of calcium fluoride precipitation from supersaturated solution was studied by following the decrease in fluoride ion concentration with fluoride ion sensitive electrode under continuous stirring during the course of experiments. For this purpose, a homemade experimental setup was used.

To inhibit the precipitation of CaF_2 , a known volume of stock solution of inhibitor (Table 1) was added to sample vials before the addition of stock solution of calcium chloride. The pH of CaF_2 supersaturated solution was adjusted around 7-8. Precipitation of calcium fluoride in the supersaturated solution was measured by analyzing aliquots of filtrate (0.2 µm filter paper) with XRD. All homopolymers and biocides solutions were prepared on as-active solids basis. The decrease in fluoride ion concentration during the precipitation experiments was recorded on the chart recorder.

Inhibitor	Structure	Acronym/designation
СООН	-(CH2-CH)n-	PAA/GOOD-RITE K-702
Poly(acrylic acid)		(MW = 345,000 g/mol)
СООН	-(CH2-CH)n-	PAA/GOOD-RITE K-732
Poly(acrylic acid)		(MW = 6,000 g/mol)
СООН	-(CH2-CH)n-	PAA/GOOD-RITE K-752
Poly(acrylic acid)		(MW = 2,000 g/mol)
Biocides	Generic description	Chemical name
Oxidizing	NaOCl	Sodium hypochlorite
Non-oxidizing	Gluteraldehyde	Gluteraldehyde
Non-oxidizing	Trisnitromethane	Tris(hydroxymethyl)nitromethane

Table 1. Summary of polymers and biocides used in this study.

RESULTS AND DISCUSSION

Conductometery

Precipitation of CaF₂ in the absence of inhibitor. The process of dissolving an ionic solid into water to form an aqueous solution requires the ionization of the compound into separate ions. Following the solubility concept, the precipitation behavior of CaF₂ can be well understood from the value of its solubility product (K_{sp}) and ionization pattern. The solubility of CaF₂ can be represented in the terms of a chemical equation. The calculated K_{sp} value for CaF₂ at 25 °C was 4.00 x 10⁻¹¹. By mixing about 30 mL of 0.01 M CaCl₂ solution with 60 mL of 0.01 M NaF solution then the reaction occur can be;

$$\begin{split} & CaCl_{2(aq)}+2NaF_{(aq)}\rightarrow CaF_{2(ppt)}+2NaCl_{(aq)}\\ & CaF_2 \text{ dissociates as;} \quad CaF_{2(ppt)}\rightarrow Ca^{2+}+2F^- \end{split}$$

The value of quotient (Q) was found to be about 2.218×10^{-5} at room temperature. Since $2.218 \times 10^{-5} > 4.00 \times 10^{-11}$ (Q > K_{sp}) in this case, therefore, precipitation can occur for the above reaction under neutral solution conditions and at ordinary temperature. The variation in the concentration of F⁻ ions with passage of time can be seen from Figure 1. It can be observed that with increasing the time period, the F⁻ ions concentration in solution gradually decreases from 0.0190 to 0.00474 g/L. This trend is an indication of precipitation. Figure 1 also shows that the reaction attains equilibrium at and/or after 8.5 h. Consequently, the half life (t_{1/2}), the time period at which 50% of the concentration has been precipitated, is about 4.25 h.

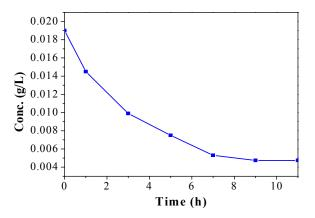


Figure 1. Variation in the concentration of F ions with passage of time in the absence of inhibitor.

*Precipitation of CaF*₂ *in the presence of polymeric inhibitors.* The influence of homopolymeric inhibitors on the precipitation of calcium fluorides has been studied by using three different acrylic acid based polymers which are coded as K-702, K-732 and K-752. The details of the homopolymeric inhibitors are given in Table 1. Figure 2 shows the change in the concentration of F⁻ ions as a function of time in the presence of different amount of K-702 inhibitor. The Figure shows that F⁻ ions concentration gradually decreases with time down the group. The precipitation of CaF₂ was clearly inhibited by the use of polymer K-702 from 1 to 10 mg/L. The reaction reached to equilibrium at almost 11 h with a t_{1/2} of 5.5 h when the polymer K-702 with

1 mg/L was used, 13 h with $t_{1/2} = 6.5$ h when 2 mg/L polymer was used, and 15 h with $t_{1/2}$ of 7.5 h when 3 mg/L of polymer was added to the reaction mixture. Similarly, when 5 mg/L polymer was used in the mixture the equilibrium time was 17 h with a $t_{1/2}$ of 8.5 h while for 10 mg/L polymer the equilibrium time was 19 h with a $t_{1/2}$ equal to 9.5 h. It is important to mention that for the polymer free precipitation solution, the equilibrium time and $t_{1/2}$ was 8.5 and 4.25 h, respectively. The results show that the precipitation is inhibited by addition of polymer from 1 to 10 mg/L in the reaction mixture. Comparing the F⁻ ions concentration-time profile for 1 mg/L with that of 10 mg/L for K-702-CaF₂ mixed system, it can be seen that the concentration of F⁻ ions gradually increases 0.0049 to 0.01 g/L in the solution. This again supports the view that more is the amount of polymer higher is its inhibiting efficiency.

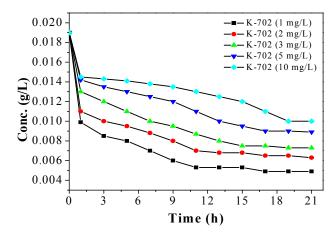


Figure 2. Variation in the concentration of F⁻ ions with the passage of time in the presence of different amount of K-702 inhibitor.

In order to investigate the effect of the nature of the polymer on its inhibition ability, the precipitation behavior of CaF_2 was also studied in the presence of different amount of K-732. Figure 3 represents the variation in the concentration of F ions with the passage of time in the presence of different amount (1 to 10 mg/L) of K-732 inhibitor. It is evident that F concentration gradually decreases down the group with passage of time. Further, it is clear that the precipitation of CaF_2 is also inhibited by the use of different amount of polymer K-732, and shows that F⁻ concentration decreases down the group with time. Figure 3 shows that the time taken by the reaction to reach the equilibrium is varying with changing the amount of polymer. In other words the reaction reach to equilibrium condition at approximately 13 h with $t_{1/2} = 6.5$ h, 15 h with $t_{1/2} = 7.5$ h, 17 h with $t_{1/2} = 8.5$ h, 19 h with $t_{1/2} = 9.5$ h, and 21 h with $t_{1/2} = 10.5$ h when the amount of polymer K-732 used was 1, 2, 3, 5, and 10 mg/L, respectively. Thus, comparing these results with the equilibrium time of 8.5 h and $t_{1/2} = 4.25$ h when no polymer was used, again reflecting the inhibition ability of polymer. Likewise, it can also be noticed that the inhibition power of K-732 further enhanced by increasing its ratio in the reaction mixture. Comparing the F ions concentration-time profile for 1 mg/L with that of 10 mg/L of K-732, it can be seen that the concentration F ions in the solution gradually increases 0.0068 to 0.0134 g/L. This supports the view that more is the amount of polymer higher is its inhibiting efficiency.

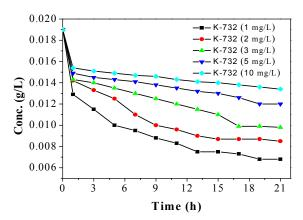


Figure 3. Variation in the concentration of F⁻ ions with the passage of time in the presence of different amount of K-732 inhibitor.

To further highlight the effect of chemical nature of the polymeric inhibitor on CaF_2 precipitation, a third polymer K-752 was also used in addition to the above mentioned polymers K-702 and K-732. Figure 4represents the variation in the concentration of F⁻ ions with the passage of time in the presence of different amount (1 to 10 mg/L) of K-752 inhibitor. The precipitation of CaF_2 was clearly inhibited by the use of polymer K-752 from 1 mg/L to 10 mg/L as F⁻ concentration decreases down the group with time. Figure 4 shows that the reaction reached to equilibrium at approximately 15 h with $t_{1/2} = 7.5$ h when polymer K-752 with 1 mg/L was used, 17 h with $t_{1/2} = 8.5$ h when 2 mg/L was used, 19 h with $t_{1/2} = 9.5$ h when 3 mg/L was used, and more than 21 h for both 5 and 10 mg/L K-752 was used. The trend shows that the inhibition ability of polymer increases gradually with increasing the amount of polymer from 1 to 10 mg/L. The comparison of F⁻ ions concentration-time profile for 1 mg/L with 10 mg/L of K-752 clearly reflects that the concentration F⁻ ions gradually increases from 0.0124 to0.015 g/L in the reaction mixture, showing that inhibiting efficiency of the polymeric inhibitor is linearly dependent on its amount.

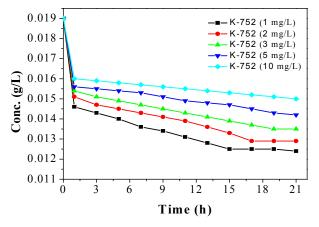


Figure 4. Variation in the concentration of F⁻ ions with the passage of time in the presence of different amount of K-752 inhibitor.

To summarize the effect of homopolymeric inhibitors, it can be said that all of these homopolymers (K-702, K-732 and K-752) significantly inhibit the precipitation processes of CaF₂. This is reflected by increase in the life time of the precipitation equilibrium. It can further be seen that by increasing the amount of polymer from 1 mg/L to 10 mg/L in the reaction mixture, increase the overall efficiency of these ionic polymeric inhibitors. Similarly, the chemical nature of the inhibitor also plays a promising role in the precipitation inhibition. On the basis of results obtained, it can be said that K-702 and K-732 are weaker CaF₂ precipitation inhibitors while the polymer K-752 shows better results. On the average, the inhibition power follows the order K-752 > K-702. This can be attributed to the effect of molecular weight of the polymer. Higher is molecular weight of the polymer lower is its inhibiting ability. This is because a polymer with larger molecular weight, and hence affecting the inhibition of CaF₂ precipitation in a similar fashion. In addition, it can also be thought that the use of anionic homopolymeric inhibitors prominently affect the growth rate and morphology of the CaF₂ precipitate, and the nature of the hydrated phase as well.

Effect of biocides on the precipitation of CaF_2 in the presence of polymeric inhibitors. The effect of various concentrations of both oxidizing and non-oxidizing biocides on the precipitation behaviour of CaF2 in the presence of polymeric precipitation inhibitors was also studied in this project. Sodium hypochlorite (NaOCl) was used as the oxidizing one while the non-oxidizing biocides includedgluteraldehyde, and trisnitromethane (tris-(hydroxymethyl)nitromethane). In addition to the chemical nature, the effect of the amount of biocides was also studied at two different concentrations i.e., 5 mg/L and 10 mg/L. Figure 5 shows the change in the concentration of F ions with time in the presence of 5 mg/L of K-702, K-732, K-752, and when 5 mg/L of sodium hypochlorite (an oxidizing biocide) was used. It can be observed that in the presence of 5 mg/L each of polymers (K-702, K-732, K-752) and sodium hypochlorite biocide, the F concentration gradually increases from 0.0089 to 0.0122 and 0.0142 g/L. Further, the precipitation of CaF_2 was found to be inhibited by the use of polymers such as K-702, K-732, and K-752 and sodium hypochlorite biocide with passage of time. However, a comparison of the biocide added system with the biocide free ones (Figures 2-4) shows that there found no appreciable effect on the performance of these polymeric inhibitors with the inclusion of biocide.

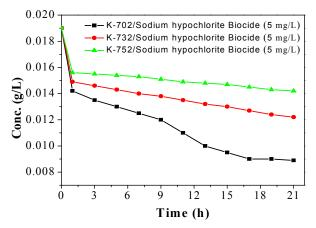


Figure 5. Variation in the concentration of F⁻ ions with the passage of time in the presence of 5 mg/L of K-702, K-732, K-752, and sodium hypochlorite biocide.

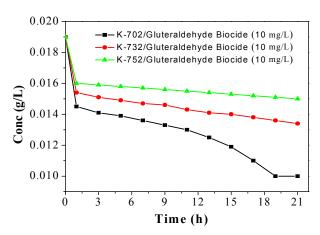


Figure 6. Variation in the concentration of F⁻ions with the passage of time in the presence of 10 mg/L of K-702, K-732, K-752 and gluteraldehyde biocide.

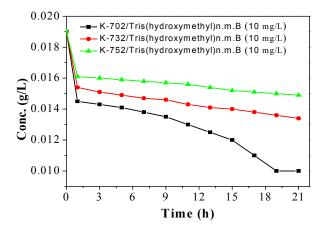


Figure 7. Variation in the concentration of F⁻ ions with the passage of time in the presence of 10 mg/L of K-702, K-732, K-752, and tris(hydroxymethyl)nitro methane biocide.

Further, to investigate the effect chemical nature of biocides on the precipitation of calcium fluoride in the presence of anionic homopolymeric inhibitors (K-702, K-732, K-752), the non-oxidizing biocides such as gluteraldehyde, and trisnitromethane (tris-(hydroxymethyl)-nitromethane) were also used. The concentration of both non-oxidizing biocides used was kept at 10 mg/L each. Figure 6 shows the variation in the concentration of F ions with the passage of time in the presence of 10 mg/L of K-702, K-732, and K-752, when gluteraldehyde biocide at 10 mg/L was used. It can be seen from Figure 6 that in the presence of 10 mg/L each of polymer and biocide the F ions concentration gradually increases from 0.01, to 0.0134, and 0.015 g/L for K-702, K-732, and K-752, respectively. It can be pointed out that gluteraldehyde biocide did not significantly affect the performance of inhibitors in comparison to biocide free systems. Likewise, to further highlight the effect of biocide another oxidizing biocide, the tris(hydroxymethyl)nitro methane, was also employed to the CaF₂ solution containing polymer.

The variation in the concentration of F⁻ ions with the passage of time in the presence of 10 mg/L of K-702, K-732, K-752, and tris(hydroxymethyl)nitro methane biocide is indicated in Figure 7. It can be observed that F⁻ concentration gradually increases from 0.011 to 0.0133 and 0.015 g/Lin the presence of K-702, K-732, K-752, respectively, reflecting the inhibition property of polymers. However, a comparison to other biocides used, tris(hydroxymethyl)nitro methane also has no outstanding effect on the inhibition ability of these polymeric inhibitors. These results are in consistence with the earlier work related to the effects of biocides on deposit control polymers [32]. In simple words, we are of the view that that both the oxidizing as well as the non-oxidizing biocides demonstrate minor effect on the performance of these anionic homopolymeric inhibitors and hence on the overall precipitation process.

X-Rays diffraction (XRD)

In order to investigate the micro-structural and physicochemical properties of CaF_2 precipitate, X-Ray diffraction analysis were also performed. Structure analysis of the samples were carried out by using a PANalytical, (X'pertPRO, Netherlands) X-ray diffractometer (XRD). The main aim of the XRD analysis was to identify the presence of various chemical species in CaF_2 precipitate in the absence and presence of polymeric inhibitors and biocides. Figure 8 represents the typical XRD patterns, taken after 21 h of precipitation process, of CaF_2 precipitate in the absence of homopolymeric inhibitors and biocides. The corresponding composition of the mixture used is also indicated on each spectrum. The various peaks observed in XRD spectra are assigned to various chemical constituents with the help of International Center for Diffraction Data (ICDD).

The spectrum at the bottom of Figure 8 is for CaF_2 in the absence of both inhibitors and biocides. This XRD patterns for precipitation of CaF_2 was taken after 9 h of precipitation reaction. It indicates the presence of constituents A, B, C, D, and E, according to International Center for Diffraction Data (ICDD) NO. 31088, 120056, 340917, 30598, and 511380, wherein A, B, C, D, and E show CaF_2 , NaF, $CaCl_2$, Na and SiO₂, respectively. However, the presence of SiO₂ may arise as impurity due to air or dust contamination. The second spectrum, from the bottom, demonstrates XRD patterns for precipitation of CaF_2 when polymer K-702 with 5 mg/L is used, indicating the presence of constituents A, B, and C. According to ICDD NO. 441938, 411907, and 441588, the A, B, and C, were assigned to $C_6H_{16}N_2O_4$, $C_{33}H_{62}O_6$, and $C_5H_{11}NO_2$, $(CH_2)_2(COOH)_2$, respectively.

Similarly, the XRD patterns for precipitation of CaF₂, when 5 mg/L each of the polymer K-732 and biocide sodium hypochlorite are used, showing the presence of constituents A, B, C, and D; according to ICDD NO. 401630, 381855, 321956, and 472214, in which A, B, C, and D, indicate C₅H₁₀O₅, C₆H₅NO₂, C₃H₆O₃, and (C₂₈H₂₈ Cl₂N₄O₄)_n, respectively. The fourth spectrum, from the bottom side, represents the XRD patterns for precipitation behavior of CaF₂ in the presence of 10 mg/L polymer K-732 and gluteraldehyde each. This spectrum shows the occurrence of constituents A, B, C, and D; and according to ICDD NO: 441938, 211638, 30328, and 391843 the A, B, C, and D represent C₁₀H₂₀N₂O₈, C₂H₆O₂ S, CH₄ and C₆H₁₂N₄, respectively. Likewise, the XRD patterns for precipitation of CaF₂ in the presence of 10 mg/L polymer K-752 plus zero biocide. It indicates the presence of constituents A, B, C, and D, according to ICDD NO: 522057, 211638, 331804, and 130709, where A, B, C, and D indicates C₆₂H₂Cl₆, C₂H₆O₂S, C₉H₁₀ N₂O₂ and C₁₂H₁₈O₂, respectively. Further, the XRD spectrum for CaF₂ precipitate when 5mg/L of polymer K-752 together with gluteraldehyde was used is shown in the topmost spectrum. The spectrum indicates the presence of C₈H₈O₃, C₁₀H₁₆, N₄O₆, C₅H₁₁NO₂, (CH₂)₂(COOH)₂, and C₈H₈N₂OS, respectively. These species corresponding to various peaks position were assigned ICDD NO: (A) 321750, (B) 482324, (C) 441588, and (D) 221548, respectively.

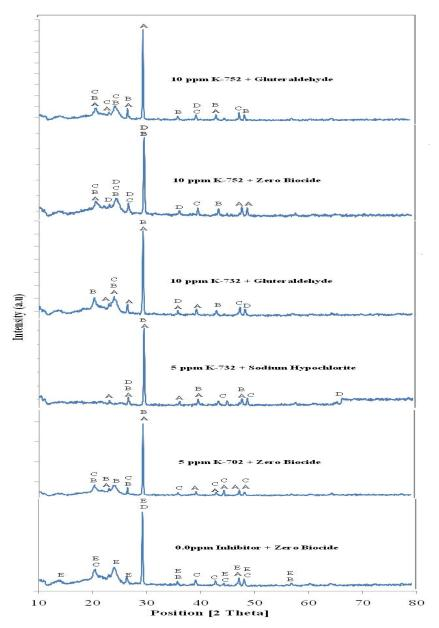


Figure 8. XRD patterns of CaF₂ precipitate in the presence of polymeric inhibitors and biocides.

CONCLUSION

The effect of anionic homopolymeric inhibitors in the absence and presence of both oxidizing and non-oxidizing biocides on precipitation behaviour of calcium fluoride has been studied in

detail. It was seen that these homopolymers (K-702, K-732 and K-752) greatly inhibit the CaF₂ precipitation processes, as the life time in each case is increased. In addition, it can also be said that the use of anionic homopolymeric inhibitors prominently affect the growth rate and morphology of the CaF_2 precipitate, and the nature of the hydrated phase as well. It has been shown that the presence of low levels (1 mg/L to 10 mg/L) of anionic homopolymers influences CaF₂ precipitation and the overall efficiency of these ionic polymeric inhibitors enhanced with changing their amount in the precipitation medium. Likewise, the chemical nature of the inhibitor also plays a promising role in the precipitation inhibition. Keeping this in mind, we are of the view that both K-702 and K-732 are poor CaF₂ (precipitation) inhibitors as compared to K-752 which showed better results. On the average, the inhibition power may follow the order K-752 > K-732 > K-702. This can be attributed to the effect of molecular weight of the polymer. Higher is the molecular weight of polymer lower is its inhibiting ability. It was also found that the oxidizing as well as the non-oxidizing biocides such as sodium hypochlorite, gluteraldehyde, and tris(hydroxymethyl)nitromethane, respectively showed petty effect on the performance of these anionic homopolymeric inhibitors. The present work provides useful information on the precipitation inhibition of calcium fluoride under different water composition commonly in many industrial water systems, and also to effectively control the formation of calcium fluoride as scales and oral care application.

REFERENCES

- McKeever, S.W.S.; Brown, M.D.; Abbundi, R.J.; Chan, H.; Mathur, V.K. Characterization of optically active sites in CaF₂:Ce,Mn from optical spectra. *J. Appl. Phys.* **1986**, 60, 2505-2510.
- Chauhan, S.M.; Chakrabarty, B.S. Synthesis, characterization and optical properties of CaF₂ and Pb doped CaF₂ nanocrystals. *Int. J. Eng. Res. Technol.* 2014, 3, 129-131.
- Amjad, Z. Performance of inhibitors in calcium fluoride crystal growth inhibition. *Langmuir* 1989, 5, 1222-1225.
- Amjad, Z.; Pugh, J.; Zibrida, J.; Zuhl, R.W. Polymer performance in cooling water: The influence of process variables. *Mater. Perform.* 1997, 36, 32-38.
- 5. Shyu, L.J. The solid/solution interface A kinetic study of the crystallization of calcium fluoride and phosphate. PhD Thesis, State University of New York at Buffalo, New York, **1982**.
- Vogel, G.L.; Zhang, Z.; Chow, L.C.; Schumacher, G.E.; Banting, D. Effect of in vitro acidification on plaque fluid composition with and without a NaF or a controlled-release fluoride rinse. J. Dent. Res. 2000, 79, 983-990.
- Rizkallas, E.N. Kinetics of the crystallisation of barium sulphate. effect of additives, stirring rate and barium:sulphate ratio on the rate of precipitation. J. Chem. Soc. Faraday Trans. 1983, 79, 1857-1867.
- Varsanik, R.G. Nature and control of calcium orthophosphate deposition in cooling water systems. *Mater. Perform.* 1975, 14, 16-22.
- Amjad, Z. Constant composition study of the crystal growth of dicalcium phosphate dehydrate. The influence of polyphosphates, phosphonates, and phytate. *Can. J. Chem.* 1988, 66, 2181-2187.
- Amjad, Z. The influence of polyphosphates, phosphonates, and poly(carboxylic acids) on the crystal growth of hydroxyapatite. *Langmuir* 1987, 3, 1063-1069.
- 11. Shimelis, B.; Zewge, F.; Chandravanshi. B.S. Removal of excess fluoride from water by aluminum hydroxide. *Bull. Chem. Soc. Ethiop.* 2006, 20, 17-34.
- Fomon, S.J.; Ekstrand, J.; Ziegler, E.E. Fluoride intake and prevalence of dental fluorosis: Trends in fluoride intake with special attention to infants. *J. Public Health Dent.* 2000, 60, 131-139.

- Shah, M.T.; Danishwar, S. Potential fluoride contamination in the drinking water of Naranji area, North West Frontier Province, Pakistan. *Environ. Geochem. Health* 2003, 25, 475-481.
- 14. Warren, J.J.; Levy, S.M. Current and future role of fluoride in nutrition. *Dent. Clin. North. Am.* **2003**, 47, 225-243.
- 15. Khan, A.A.; Whelton, H.O.; Mullane, D. A map of natural fluoride in drinking water in Pakistan. *Int. Dent. J.* **2002**, 52, 291-297.
- Khan, A.A.; Whelton H.O.; Mullane, D. Determining the optimal concentration of fluoride in drinking water in Pakistan. *Community Dent. Oral Epidemiol.* 2004, 32, 166-172.
- Adeno, F.; Mulugeta, E.; Zewge, F.; Chebude, Y. Adsorptive removal of fluoride from water using nanoscale aluminium oxide hydroxide (ALOOH). *Bull. Chem. Soc. Ethiop.* 2014, 28, 215-227.
- Rosmalen, V.G.M.; Bennema, P. Characterization of additive performance on crystallization: Habit modification. *Cryst. Growth Des.* **1990**, 99, 1053-1060.
- Koutsoukos, P.G.; Amjad, Z.; Naucollas, G.H. The influence of phytate and phosphonate on the crystal growth of fluorapatite and hydroxyapatite. J. Colloid. Interface Sci. 1981, 83, 599-605.
- Dalas, E.; Kallitsis, J.; Koutsoukos, P.G. The growth of sparingly soluble salts on polymeric substrates. *Colloids Surf.* 1991, 53, 197-208.
- 21. Zuhl, R.W.; Amjad, Z. Scale Control Polymers for Industrial Water Systems: The Science and Technology of Industrial Water Systems, CRC Press: Florida; 2010.
- Shyu, L.; Nancollas, G.H. The kinetics of crystallization of calcium fluoride: A new constant composition method. *Croat. Chem. Acta* 1980, 53, 281-289.
- 23. Rahman, A.A.; Salem, M.; Nancollas, G.H. *Mineral Scale Formation and Inhibition*, Plenum Press: New York; **1995**; pp 121-129.
- Amjad, Z. Influence of calcium fluoride crystal growth by polyelectrolytes. *Langmuir* 1991, 7, 2405-2408.
- Amjad, Z. Performance of inhibitor in calcium fluoride crystal growth inhibition. *Langmuir* 1993, 9, 597-600.
- Maniatis, C.; Dalas, E.; Zafiropoulos, T.; Koutsoukos, P.G. Effect of various bis(sulfonamides) on the crystal growth of hydroxyapatite. *Langmuir* 1991, 7, 1542-1545.
- Amjad, Z. Constant composition study of crystal growth of calcium fluoride. *Langmuir* 1991, 7, 600-603.
- Amjad, Z.; Hooley, J.H. Influence of polyelectrolyte on the crystal growth of calcium sulfate dihydrate. J. Colloid Interface Sci. 1986, 111, 496-503.
- Amjad, Z.; Koutsoukos, P.G. Mineral Scales and Deposits: An Overview, in the Science and Technology of Industrial Water Treatment, IWA Publ. and CRC Press: New York; 2010.
- Amjad, Z.; Zuhl, R.W. Factors influencing the precipitation of calcium-inhibitor salts in industrial water systems. *Association of Water Technologies (AWT-2003)*, Annual Convention, September 17-20, **2003**, Phoenix, AZ.
- Klepetsanis, P.G.; Kladi, A.; Koutsoukos, P.G.; Amjad, Z. The interaction of water soluble polymers with solid substrates: Implications on the kinetics of crystal growth. *Prog. Colloid. Polym. Sci.* 2000, 115, 106-111.
- 32. Amjad, Z.; Zuhl, R.W.; Zibrida, J.F. The effects of biocides on deposit control polymers. 12th Annual Convention & Exposition 31 October to 4 November 2000, Hawaii; Association of Water Technologies (AWT-2000), Inc.: The Hilton Hawaiian Village, Honolulu; 2000.

126