ISSN: 2276 - 707X



ChemSearch Journal 10(2): 46 – 53, December, 2019 Publication of Chemical Society of Nigeria, Kano Chapter

Received:20/07/2019 Accepted:27/09/2019 http://www.ajol.info/index.php/csj



## Study on Physico-Mechanical Behaviour of *Acacia nilotica* (Gum Tree) and Glass Fiber Blend Reinforced Epoxy Resin Composite <sup>1,2</sup> Birniwa, A. H., <sup>1</sup>Abdullahi, S. S. and <sup>3</sup>Ekramul Mahmud, H. N. M.

<sup>1</sup>Department of Polymer Technology, Hussaini Adamu Federal Polytechnic Kazaure P.M.B 5004 Jigawa, Nigeria

Nigeria

<sup>2</sup>Department of Pure and Industrial Chemistry, Bayero University Kano PMB 3011 BUK, Kano, Nigeria. <sup>3</sup>Department of Chemistry, Faculty of Science, University of Malaya, 50603, Kuala Lumpur, Malaysia. **\*Correspondence Email:** birniwa01@gmail.com

## ABSTRACT

The mechanical properties of *Acacia nilotica* were investigated by chemical modification of the fiber-reinforced composite. For this, the bast fiber was retted enzymatically, washed, dried, combed and alkali treated using a mixture of benzoyl peroxide and sodium hydroxide. This treatments on the composite material was undertaken in order to achieve improved modification of the interface between the matrix and fiber bond. A portion of the glass fiber was used for enhancing the mechanical properties of the hybrid composite. Epoxy resin and hardener were also used being 60:40 respectively in composition, to fabricate the composite. The results show an improvement in all the properties tested in relation to the alkali and the acid treatments of the *Acacia nilotica*/glass fiber blend composites. Tensile strength of the *Acacia nilotica* treated with the glass fiber by benzolation improved from (40 to 240 MPa) the flexural strength, of the *Acacia nilotica* treated by benzolation also significantly improved from 8 to 28 MPa strength value. FTIR analysis confirmed that the chemical modification of the fiber bond was carried out.

Keywords: Acacia nilotica, Composite, Epoxy, Glass fiber, Natural fiber

### INTRODUCTION

A composite material is a 'material system' composed of a combination of two or more micro or macro constituents that differ in form and chemical composition where the components are essentially insoluble in each other (Sumit et al., 2018; Mathur, 2006). The two phases are the reinforcing phase and matrix phase. Composites are one of the most advanced and adaptable engineering materials known and used for various application (Sahin and Mehmet, 2018). Progress in the field of materials science and technology has given birth to these fascinating and wonderful materials. A composite material can provide superior and unique mechanical and physical properties because it combines the most desirable properties of its constituents while suppressing their least desirable properties (Montenegro, 2019).

At present, composite materials play a key role in the aerospace industry, automobile industry, and other engineering applications as they exhibit outstanding strength to weight and modulus to weight ratio (Azadi, *et al.*, 2019). Composites are essential materials because of their strength and stiffness, yet they can be very light in weight. Therefore, ratios of strength to weight and stiffness to weight can be several times stronger than steel or aluminum. It is also possible to achieve combinations of properties not attainable with metals, ceramics, or polymers alone (Kafi *et al.*, 2006). Interestingly, all these advantages enable composite materials to be widely applicable in aerospace and automobile industries (Azedi *et al.*, 2019) In recent times, there has been a growing interest towards using natural fibres as composite re-enforces (Lei *et al.*, 2018; Xie *et al.*, 2010). This is particularly common in the case of synthetic polymers due to the attractive properties of the resulting materials. For instance, epoxy resin is one of the polymer matrix subjected to such modification due to its high strength, high hardness, chemical stability and its low cost (Dadrasi, *et al.*, 2019; Gang *et al*; 2018).

In this work, a reinforced epoxy resin composite material will be prepare using natural fibre obtained from *Acacia nilotica*. Consequently, change in the physico-mechanical properties of the fiber reinforced composite will be investigated. Prior to the composite preparation, the natural fiber was subjected to chemical treatment in order to enhance its surface chemistry.

#### MATERIALS AND METHODS Materials

The epoxy resin Bis (phenol-A-diglycidylether), crosslinker HY-951 and the glass fiber were obtained from NYCIL Nigeria Limited, Lagos. The resin was used as a matrix material with the grade LM-556 and density of  $1.3 \pm 0.2$  g/cm<sup>3</sup>. The *A. nilotica* fiber was obtained from a local farm in CSJ 10(2): December, 2019 ISSN: Gada village, Kazaure local government, Jigawa state.

#### Fiber Extraction

The A. nilotica fiber was extracted using water retting process. Thus, the bark of A. nilotica fiber which was cut from its tree was soaked in a trough of water at room temperature for seven days. After which the water fed on the pectin, lignin and other impurities contained in the fiber. It produced an unpleasant odor with gummy materials. The fiber appeared fresh and milky in a sheath of networked structure. The resulting fiber were removed by hand scratching and carded with a soft nylon brush. This was then washed with tap water several times and allowed to dry for three days under shade (Gumel and Tijjani 2017; Velmurugan, et al., 2012;). The dried fiber was brushed using a hand nylon brush resulting in a fine strand of the material ready for treatment and composite fabrication.

#### Alkaline Treatment

The fiber was first washed with non-ionic 2% detergent solution several times. It was later immersed in 5% sodium hydroxide solution (NaOH) for three hours at 96 °C, in a thermostat machine. This was to activate the hydroxyl (OH<sup>-</sup>) groups on the cellulose within the fiber and to introduce the sodium ion (Na<sup>+</sup>) on the fiber backbone. At higher concentration above 5%, excess delignification of natural fibers can occur, resulting in a weaker or damaged material. The fiber was then washed thoroughly with distilled water and dried in an air oven at 70°C for 24 hours. The fiber was designated as alkali-treated *A. nilotica* (Sumit *et al* 2018).

#### Peroxidation

The fibre was washed with 2% non-ionic detergent solutions and soaked in 2% NaOH solution for 1 hour. It was subsequently immersed in benzoyl peroxide (around 6% concentration) solution in acetone for 30 minutes. Some portions of the material were immersed in hydrogen peroxide instead of benzoyl peroxide for the purpose of comparisons. Complete decomposition of peroxide was achieved by heating the solution at higher temperature 180°C. The *A. nilotica* fiber was designated as benzoyl treated (Lingtong *et al.*, 2018).

#### **Polymer Matrix**

The epoxy resin belong to a class of thermosetting polymers that undergo cross linking when polymerized in the presence of a hardener and a crosslinker. The matrix material was prepared with a mixture of the epoxy resin and hardener in the volume ratio of 2:1 (Niharika and Acharya, 2013).

## **Composite Preparation**

The hand lay-up technique was used for the preparation of this composite. Thus the epoxy resin and hardener of (60:40 respectively) were carefully mixed with gentle stirring for the purpose of removing air bubbles. For quick and easy removal of the composite sheets, a mold release agent was applied at the inner surface of the mold. After keeping the mold on a glass sheet, a thin layer of the matrix mixture was poured. The required amount of fiber was then distributed on the mixture. The remaining mixture was then poured into the mold. Sonication machine was used to avoid the formation of air bubbles. The mold was then allowed to cure at room temperature for two hours after which the samples were taken out from the mold and kept for further experimentation (Abubakar, 2004).

## **Moisture Absorption Test**

Water absorption is used to determine the amount of water absorbed under specified condition. The test specimen was manufactured as per ASTM standard D570. The water absorption is expressed as increasing weight percent. The high moisture absorption capacity of natural fibers adversely affects adhesion with a hydrophobic matrix and, as a result, it may cause material degradation and loss of strength.

The composite was pre- weight  $(W_1)$  and immersed in their respective cylinder contained distilled water for 24hours. After the sample was dried by pressing both side of the composite with tissue paper and re-weight  $(W_2)$ . The % weight loss/weight gained of the composite was evaluated as reported by Venkateshwaran *et al.* (2011) using equation 1.

% weight = 
$$\frac{w^2 - w_1}{w_1} \times 100\%$$
 (1)

Where  $W_1 = initial$  weight,  $w_2 = final$  weigh of the sample.

#### **Chemical Resistance Test**

The chemical test of the composite was conducted using acid and base ( $H_2SO_4$ , HCl and KOH. The acid and base used was 10% in 90ml of water. In accordance with ASTDM standard D - 570. The composite sample was tested using each chemical, the average value was evaluated, composite was pre-weight ( $w_1$ ) and dipped into the respective cylinders at room temperature for 24 hours. After sample has been washed with distilled water and dried by pressing with side of the sample with tissue paper and re-weighted immediately as ( $w_2$ ).The weight gain/ loss of the samples was similarly calculated from equation 1.

## CSJ 10(2): December, 2019 CHARACTERIZATION OF SAMPLES **Tensile Strength Test**

Samples of the composite were tested for their tensile strength using an Instron Universal Testing Machine, IX, Model 4302, Instron, A crosshead speed of 5mm per minute was used. An ASTM D-638 standard was adopted for this purpose (Gang et al., 2018).

## **Flexural Strength Test**

An Instron IX 4302 machine was also used for the flexural tests, using the 3-point bending fixture according to ASTM D-790. Across-head speed of 5 mm per minute was used. The dimension of test samples was typically 60 x 6 x 2 mm. The average results were obtained from 3 specimens that were tested. The value of flexural strength ( $\sigma$ ) was calculated according to equation 2.

$$\sigma = \frac{3FL}{2dh^3}.$$
 (2)

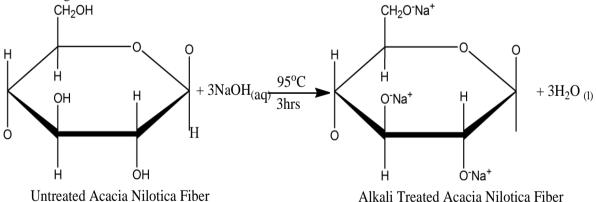
In equation 2, F is the maximum load recorded (N), L is the sample span (mm), d is the sample diameter (mm), and h is the width (mm). (Gang et al., 2018; Bai et al., 1999).

## **FTIR Analysis**

Fourier Transform Infrared spectroscopic (FTIR) analysis was performed on the Acacia nilotica natural fiber using an Agilent infrared spectrophotometer. The unmodified and modified fibers were analyzed over a 650-4000 cm<sup>-1</sup> wave number range at a resolution of 4 cm<sup>-1</sup>.

## **RESULTS AND DISCUSSION**

The chemical treatment of the fibre was aimed at enhancing the surface of the fibre by revealing more reactive groups. This further facilitated the smoothness of coupling between the fiber and the polymer resin. Hence, the resulting material would have improved mechanical properties A .nilotica fiber allowed the formation of molecular cellulose. This is expected to make reactive groups more readily available on the surface of the fiber. As such, interfacial properties can be enhanced, while the mechanical properties of the natural fiber-reinforced polymer composite with better performance will be produced. (Maya and Anandjiwala, 2008). The alkali treatment of the A. nilotica natural fibers gave rise to the development of cellulose-O-Na<sup>+</sup> groups in the material. The H-bonding existing in the network structure is broken while new reactive H-bonds are formed between the cellular, molecular chains, and the natural crystalline structure of the cellulose relaxed. Hence, the addition of aqueous NaOH to the A. nilotica natural fiber stimulated the ionization of the hydroxyl group to the alkoxide (Scheme 1). Washing of the fiber later permitted a reaction of Oxygen with H2O to create more hydroxyl groups on the surface of the fiber. This created hydrogen bond and also allowed a neutral pH to be attained (Montenegro et al., 2019; Caia et al., 2012).





Activation of hydroxyl groups and at the same time cleaning of the surface of the cellulosic fiber was achieved as a result of the alkali treatment (Scheme 1). Removing some percentage of adhesive pectin, hemicelluloses, lignin, waxy epidermal tissue, and oil wrapping, led to reduced fiber diameter and a corresponding increase in aspect ratio. This also increases the operative fiber surface area for excellent adhesion with the matrix (Xue et al., 2007). As reported by (Yakubu et al., 2010), the treatments led to improved surface roughening, hence encouraging mechanical bonding. It can be seen from the result in Figures 1 and 2 that the

# Alkali Treated Acacia Nilotica Fiber

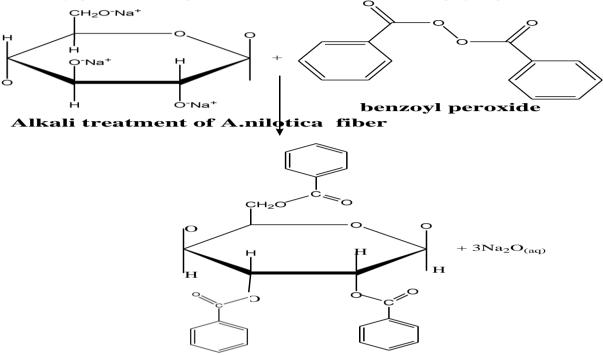
alkali treatment of A. nilotica/epoxy and A. nilotica/glass fiber/epoxy composites showed improved values of mechanical properties (tensile/flexural) by comparing those with the untreated A. nilotica/epoxy composites.

Peroxidation reactions using benzoyl peroxide tend to breakdown easily to form free radicals of the form RO•; RO• with subsequent reactions occurring with the hydrogen group of the cellulose fibers to form cellulose radical. The peroxide initiated free-radical reaction is shown in equation 3 (Sumit et al., 2018; Paul et al., 1997; Joseph, et al., 1996).

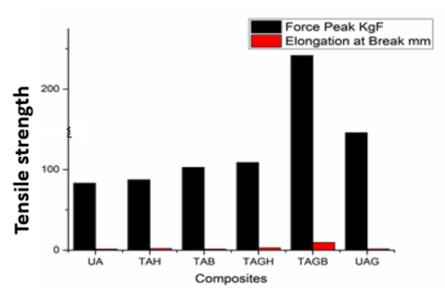
CSJ 10(2): December, 2019ISSN: 2276 - 707XRO  $\rightarrow$  RO  $\rightarrow$  2RO•propRO• + Cellulose-H  $\rightarrow$  ROH + Cellulose•(3) et al.

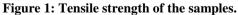
This treatment reduces moisture absorption tendency of the fiber and improves dimensional stability, it was reported that treatment with benzoyl peroxide led to higher mechanical properties of composites Fu *et al.*, 2018: Lingtong *et al.*, 2018 and Wang *et al.*, 2007. It was shown already in respect to Figures 1 and 2 that peroxide treated *A. nilotica*/epoxy composite (Scheme 2) showed increased mechanical properties (Tensile/Flexural) when compared with that of untreated *A. nilotica*/epoxy composites.

Birniwa et al.



**Benzoylated Acacia nilotica fiber** Scheme 2: Benzoyl peroxide treatment of *A. nilotica* fiber





**Key: UN -** Untreated Acacia fiber; **TAH -** Treated Acacia with H<sub>2</sub>O<sub>2</sub>

- **TAB-** Treated Acacia with  $(C_6H_5CO)_{2}$ ; **TAGH-** Treated Acacia + Glass fiber with  $H_2O_2$
- **TAGB** Treated Acacia + Glass fiber with  $(C_6H_5CO)_2$
- UAG Untreated Acacia and glass fiber

#### CSJ 10(2): December, 2019

ISSN: 2276 - 707X

The tensile strength results show that the fiber treated with glass has the highest tensile strength. The fiber morphology also influences the tensile strength of the natural fiber. The fiber with the smooth surface is expected to have good tensile strength, while the fiber with the rough surface finish is expected to possess less strength. The mechanical properties of *A nilotica* composites

reinforced by glass fiber in polyester matrices have been investigated by many researchers. It was shown that the addition of glass fiber into composite resulted in maximum tensile strength. In the same way, it was observed that the *A. nilotica* mixture composites are capable of having a high impact strength (Vimalanathan, *et al* 2017).

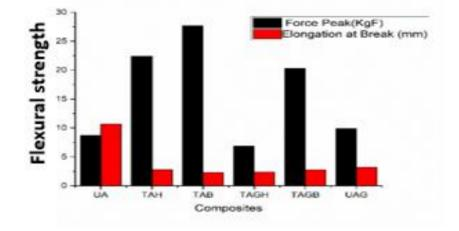


Figure 2: Flexural strength of fabricated composite

S/No	Blend composites	Spectral bands (cm <sup>-1</sup> )	Spectral bands found	Tentative bond.	
1	ТАВР	3200-3400	3341, 3319	OH Alcohol (strech)	
		2800-2860	2853	C-H Alkane (stretch)	
		1640-1810	1657	C=O Ketone (strech)	
2	ТАНР	3200- 3400	3350, 3385	OH Alcohol (strech)	
		2800-2860	2851	C-H Alkane (stretch)	
3	TANH	3200- 3400	3321, 3330	OH Alcohol (stretch)	
		1000-1300	1160	C-O Carbonyl (stretch)	
4	UAF	3200-3400	3332	OH Alcohol (stretch)	
		2800-2900	2883	C-H Alkane (stretch)	

## **Table 1: FTIR Peaks Assignement**

The data from the FTIR experimental analysis given in Table 1 shows the presence of chemical components and chemical bonds in the natural fibers. Molecular orientation is one of the essential parameters, affecting the physical properties of the molecular systems. FTIR is commonly used to determine the composition of natural fibers. FTIR is also used to study the chemical treatment of natural fibers. The spectra data provides information useful to interpret the effect of chemical treatment on natural fibers (Dadrasi *et al.*, 2019). FTIR analysis was carried on the composites and the degraded blends. The FTIR results confirmed the degradability of the polymer (cellulose) by showing chemical changes in terms of appearance and shortening of peaks. (Abubakar *et al.*, 2014).

CSJ 10(2): December, 2019

S/no	Composite	Initial (g)	weight	Final weight (g)	% change in weight (gain)
1	UA	14.36		14. 61	1.74
2	ТАН	15.98		16.11	0.81
3	ТАВ	16.32		16.42	0.6
4	TAGH	19.02		19.7	0.26
5	TAGB	19.1		19.07	0.15
6	UAG	15.17		15.16	0.59

The natural fiber-reinforced composite materials are hygroscopic in nature, thus the composites are considerably affected by the water. The natural fibers absorb water and bulge. Thus the fiber resin interface is damaged, lead to a loss of the mechanical strength. The water is absorbed by the natural fiber thus this leading to breaking of natural fiber into fibrils. Thus, the fiber strength decreased considerably. However, upon modification of the fiber through composite formation, its resistant to water is enhanced, as shown in Table 2.

## **Table 3: Chemical Resistance**

Acids (10%)		Sulphuric Acid (H <sub>2</sub> SO <sub>4</sub> )							
S/No	Composite in (g)	Initial weight	Final weight	% change in weight gain	Initial weight	Final weight	% change in weight		
1	UA	18.35	18.38	0.16	18.45	18.51	0.16		
2	ТАН	17.13	17.16	0.17	17.11	17.13	0.11		
3	TAB	17.07	17.09	0.11	16.75	16.79	0.23		
4	TAGH	15.13	15.18	0.25	14.98	15.12	0.93		
5	TAGB	20.21	20.29	0.38	19.99	20.10	0.50		
6	UAG	16.56	16.57	0.06	16.28	16.38	0.61		

The chemical resistance result in Table 3 show that the treated glass fiber composite had higher resistance to the chemicals treatment. The reinforcing element of the natural fiber is cellulose being contained in a matrix of hemicelluloses and lignin. The failure of the fiber takes place when the matrix cohesion is lost, with the reinforcing fibrils and existing hydrogen bonding in the cellulose also affected. Hence, the lesser the cellulose content, the lower the tensile strength (Tumas, 2003).

### CONCLUSIONS

This work shows that successful fabrication of an A. nilotica fiber reinforced epoxy composites can be undertaken by a simple hand lay-up technique. The medication of the surface of the material is important in order to decrease the hydrophilicity of A. nilotica fibers and to improve the contact force with the lignin matrix, which is hydrophobic in nature. The alkalization, benzolation, and peroxide surface treatments used in this work, modifying the cellulose component of the fiber, have had effects on the mechanical properties of the resulting composites. Those were successfully analyzed using FTIR where the modification was evident. The results indicate that

tensile strength and flexural strength for the treated fiber materials can be determined. The results show that the treated blend composites had a high force peak of 241.7 Kg f with a corresponding elongation at break value of 9.39mm.

#### **REFERENCES:**

- Abubakar, A (2004). Composite Blends and Biodegradable Products of Guna Protein/Cellulose Based Biocomposites Journal of Pure & Applied Chemistry. 6: (4) 182-189.
- Azadi M, Sayar H, Ghasemi-Ghalebahman A, and Jafari SM, (2019).Tensile loading rate effect on mechanical properties and failure mechanisms in open-hole carbon fiber reinforced polymer composites by acoustic emission approach, *Composites Part B*, 158, 448-458.
- Bel Berger, A.J., Mohammed, R.D., Taylor, A.C., Eger, C., Springer, S. and Egan, D, (1999). The Effect of Silica Nano-Particles and Rubber Particles on the toughness of Multiphase thermosetting epoxy polymers. *Journal of Material Science*, 40(18): 5083-5086.

ISSN: 2276 - 707X

- Dadrasi. A Fooladpanjeh S, Alavi and Gharahbagh A. (2019). Interactions between HA/GO/epoxy resin nanocomposites: optimization, modeling and mechanical performance using central composite design and genetic algorithm, *Journal of the Brazilian Society of Mechanical Sciences and Engineering* 41:(2) 63-80 ,doi: 10.1002/pc.20461.
- Fu. J., Zhang J., Jin M., Liu L., and Ao Y. (2019). Enhancing interfacial properties of carbon fibers reinforced epoxy composites via Layer-by-Layer self-assembly GO/SiO2 multilayers films on carbon fibers surface, *Applied Surface Science*,11 (5)168-179.
- Gang W., Lichun M, Xiaobing Y., Xiaoru L., Ping H., Chao Y., Longliang C., Wenzhe S., and Guojun S., (2018). Improving the interfacial and flexural properties of carbon fiber–epoxy composites via the grafting of a hyperbranched aromatic polyamide onto a carbon fiber surface on the basis of solution polymerization, *Journal of Applied Polymer Science*. 45;(2), 47232-47242, doi: 10.1002/APP.47232.
- Gumel, S. M., and Tijiani, A. A., (2017). Effect of Chemical Modifications on the Mechanical Properties of Piliostigma Thonningii Fibre Reinforced Epoxy Composites. *Chemistry* +*Environmental Sciences.* 1: (1) 1-15.
- Joseph, K., Thomas, S., and Pavithran, C., (1996). Effect of chemical treatment on the tensile properties of short sisal fibre reinforced polyethylene composites. *Polymer*, 37: (23), 5139- 5149.
- Kafi, A., Abedin, M.Z., Beg, M.D., Pickering, K.L., and Khan, M.A., (2006). Study on the mechanical properties of jute/glass fiber-reinforced unsaturated polyester hybrid composites: Effect of surface modification by Ultraviolet radiation, *Journal of Reinforced Plastics and Composites*, 25, 575-588.
- Lei S., Mengjie Z., Liu L., Linghan X., Ming L., and Yuhui A., (2018). Improving the interfacial property of carbon fibre/epoxy resin composites by grafting amine-apped cross-linked poly-itaconic acid, *Surface and Interface Analiysis*. 10: (40), 34502-34512, doi: 10.1002/sia.6565.

- Lingtong L, Chun Y., Haibing X., Dong L., Pengcheng S., Yingdan Z., Gang C., Xiaofei W., and Wenqing L., (2018).
  Improving the interfacial properties of carbon fiber–epoxy resin composites with a graphene-modified sizing agent. *Journal* of Applied Polymer Science, 136: (9) 47112-47132, doi: 10.1002/APP.47122.
- Mathur, V.K., (2006). Composite materials from local resources *Construction and Building materials*, 20, 470–477.
- Maya, J. J and Anandjiwala, R. D., (2008) Recent developments in chemical modification and characterization of natural fiber reinforced composite. *Polymer Composite*, 29(2), 187-207.
- Montenegro D.M., Pappas G., Botsis J., Zogg M., and Wegener K. (2019). A comparative study of mode I delamination behavior of unidirectional glass fiber-reinforced polymers with epoxy and polyurethane matrices using two methods, *Engineering Fracture Mechanics* 206:(5) 485-500.
- Paul A, Joseph K, and Thomas S., (1997). Effect of surface treatments of low-density polyrthylene composites reinforced with short sisal fibers. *Composites Science and technology*, 57(1):67-79.
- Şahin Y and Mehmet M. İ., (2018). Stress and Rigidity Comparison and Improved Vibration Control of Flexible Carbon-Fiber and Epoxy-Glass Composite Manipulators Under End-Point Load, *Materials Research Express*, 1:(4), 1705-1712.
- Sumit D. L., Ashish. B., Deoghare and Sushovan C., (2018). Effect of Dual Pre-treatment on Mechanical, Morphological, Electrical and Thermal Properties of Rubber Seed Shell-Reinforced Epoxy Composites. *Arabian Journal for Science and Engineering*, 44; (2)845-856.
- Tumas, H., (2003). Continuous jute fibre reinforced laminated paper composite and reinforcement. *Jordan congress of mechanics*. 3: (2) 2343 – 24451.
- Velmurugan, G., Vadivel, D., Vengalesan, S. P., and Mathiazhagan, A. (2012).Tensile analysis of natural fiber reinforces composite, *International Journal of Mechanical and Industrial Engineering*, 2(4), 2231-6477.
- Venkateshwaran, N., ElayaPerumal A., Alavudeen A.,and Thiruchitrambalam M. (2011) Mechanical and water absorption behaviour of banana/sisal reinforced hybrid composites. *Materials and Design* 32: 4017–4021.

- Vimalanathan, P., Venkateshwaran N., Srinivasan S.P., Santhanam V. ,and Rajesh M. (2017). Impact of surface adaptation and *Acacia nilotica* biofiller on static and dynamic properties of sisal fiber, Composite, *International journal of polymer analysis and characterization* 23;(2) 99-112.
- Wang, B., Panigrahi, S., Tabil, L., and Crerar, W., (2007). Pretreatment of flax fibres for use in rotationally molded biocomposites. Sage publication, *Journal of Reinforced Plastics and Composites*, 26:(5), 447-463.
- Xie, Y. J., Hill, C. A. S., Xiao, Z. F., Militz, H., and Mai, C., (2010). Silane coupling agents used for natural fiber/polymer composites: A review. *Composites Part A: Applied Science and Manufacturing*, 41:(7), 806-819.
- Xue, L., Lope, G.T., and Satyanarayan, P. (2007). Chemical treatment of natural fibre for use in natural fibre-reinforced composites: A review. *Polymer Environment*, 15:(1), 25-33.
- Yakubu, M.K., Gumel, S.M., Umar, A and Metelerkamp, R. (2010). Physicomechanical effects of surface-modified sorgum stalk powder on reinforced rubber. *Journal of reinforced plastic and composites*, 29:(18), 2855-2869.