Ethiopian Journal of Environmental Studies & Management 8(Suppl. 2): 881 – 892, 2015.ISSN:1998-0507doi: http://dx.doi.org/10.4314/ejesm.v8i2.3SSubmitted: May 06, 2015Accepted: November 02, 2015

CHITOSAN GRAFTED MODIFIED MAIZE COB FOR REMOVAL OF LEAD AND CHROMIUM FROM WASTEWATER

*OKOYA, A.A.,¹ AKINYELE, A.B.,¹ AMUDA, O.S.² AND OFOEZIE, I.E.¹

¹Institute of Ecology and Environmental Studies, Obafemi Awolowo University, Ile – Ife, Nigeria

²Ladoke Akintola University of Technology, Ogbomoso, Nigeria

Abstract

Agro wastes are vast abundant raw material whose potential is still under-utilized. Availability and biodegradability are a few features of these materials for utilization. The present study was aimed at exploiting the option of utilizing maize cob for remediation of industrial effluent. Maize cob was collected, pulverized and sieved into $150 - 300 \mu$ m particle size. The carbonized materials obtained were then characterized using Energy Dispersive Xray (EDX) and Scanning Electron Microscope (SEM) for elemental and surface morphology determination. Standard solutions of Cr and Pb ion solution were prepared. The cob were used to treat effluent under the following conditions: agitation time (30 - 150 min), adsorbent dosage (0.5 - 2.5 g), metal ion concentration (5 - 25 ppm) and particle size effect. From the result, 90 % and 38 % removal efficiency were obtained for Pb and Cr ions solution respectively. The potential of maize cob was established for the treatment of lead polluted wastewater.

Key Words: Maize cob; Heavy metals; wastewater; Adsorption isotherms

Introduction

There has been immense impact of man on the environment ever since the scientific and industrial revolution and has failed to realize that these impacts affect the balance of the ecosystem as a whole. Enormous industrial installations and population explosion in cities are the main outcome of the modern civilization (Subramani and Sindhu, 2012). "Population is a consequence of the entire phenomena of civilization" (WHO, 1972). The pollution problem in its present form is therefore as a result of the contemporary population explosion, aggravated by parallel explosion of economic, technical and scientific forces. Rapid increase in industrialization led has to increase

disposal of heavy metals into the environment.

Heavy metals are metals with density above the density of earth (5.2 g/cm^3) . They are a group of elements between Copper and Bismuth on the periodic table of elements. The pollution and toxic effect of these metals has received wide spread attention in the recent years. The most often toxic heavy metals are nickel, chromium, lead, mercury, arsenic, zinc, copper, manganese, iron and cadmium (Nriagu, 1996). These heavy metals are not degradable into non-toxic product, their concentration environment in the the wastewater especially in before discharge therefore needs to be reduced to acceptable level. Removal of these metals

from the environment through conventional methods such as coagulation, ion exchange, membrane separation and precipitation has been established (Nesernejad et al., 2004; Kartal et al., 2008). These methods are limited in their application even though some of them are effective. Precipitation processes generates sludge that needs further treatment. Electrolytic and membrane processes are and require costly high energy consumption and moreover the secondary wastes generated sometimes are difficult to treat. Although the sorption processes using ion exchange resins and activated carbon as sorbents are efficient, they are limited in their application due to the high cost of these most used sorbents (Oliveira et al., 2010). The use of agricultural waste materials, especially those containing cellulose has shown potential biosorption capacity instead of constituting nuisance to the environment (Sud et al., 2008).

This study examined the adsorption and treatment of heavy metal from aqueous solutions using maize cob char. The main focus of the study was to investigate the efficiency of maize cob char (modified and unmodified) for the removal of chromium (VI) and lead (II); and comparing it with commercial activated carbon.

Materials and Methods Preparation of Maize Cob Char

The maize cobs used for this research were collected from Obafemi Awolowo University Teaching and Research Farm. The sample was dried ground and sieved to $150 - 300 \mu$ m particle size. The char of the maize cob was carried as previously described with modification (Amuda and Ibrahim, 2006). Pulverized sample (15 g) was placed in a furnace at 500 °C for 2h and later soaked in liquid nitrogen for 1h. The carbonaceous substance was then washed with distilled water to remove any adherent powder.

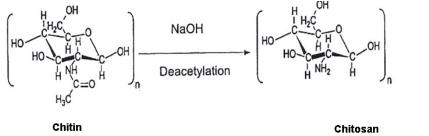
Activation of Maize Cob Char

The carbonaceous samples was treated with 2 % H₂SO₄ (v/v) in an incubator at a temperature of 110 °C for 24 h. The treated carbonaceous sample was then soaked in distilled water until the pH was stabilized. Then, the sample was soaked in 2 % NaHCO₃ till residual acid was removed. The acid-treated maize cob carbon was then dried overnight in an oven (Met-tler, England) at 110 °C, cooled and stored in desiccators until use (Kadirvelu *et al.*, 2001).

Chitosan Preparation

The less than 2 mm size powdered snail shell (50g) was deproteinized by weighing into a 500 ml beaker and 200 ml of 4 % (w/v) KOH was added with constant stirring for 6 h at 80 °C. The residue was washed with distilled water after filteration until it is free of base and then dried at 100 °C for 2 h. The deproteinized snail shell residue was poured into a 250 ml conical flask and 100 ml of 3 % (v/v) 1 M HCl was added and placed on a magnetic stirrer for 3 h at 30 ^oC. This process is called demineralization. The content was later filtered and the residue was washed until it is free of acid. Litmus paper was used to test if the residue is acid free. The acid free residue was then dried at 90 °C for 1 h after which it was decolourized by refluxing in acetone for 3 h at 60 °C. The content was filtered and dried. A snow white residue called chitin was obtained. The chitin was poured into a 250 ml conical flask for deacetylation, 50 % (w/v) NaOH solution was added and stirred at 30 °C for 4 hrs. After filteration. the residue, which is Chitosan (2acetamido-2-deoxy-\beta-D-glucose-N-(acetylglucosamine)), was then washed

(acetylglucosamine)), was then washed and dried at 90 °C for 1 hr (Abdou *et al.*, 2008; Zhen *et al.*, 2013; Okoya *et al.*, 2014).



2-acetamido-2-deoxy-β-D-glucose-(N-acetylglucan) 2-acetamido-2-deoxy-β-D-glucose-(N-acetylglucosamine) Source: (Amuda *et al.*, 2007)

Chitosan Gel Preparation

About 5 g of chitosan was slowly added to 100 ml of 10 % (w/v) oxalic acid with constant stirring. The mixture was also heated to 40-50 °C to facilitate mixing. A whitish viscous gel of chitosanoxalic acid mixture was formed (Amuda et al., 2007 and 2009).

Adsorbent Modification

The chitosan gel (100 ml) was diluted with water (~500 ml) and heated to 40-50 °C. 50 g of maize cob char was slowly added to the diluted gel in separate container, and mechanically agitated using a shaker at 200 osc/min for 24 h. The gel coated adsorbent were then washed with distilled water and dried. The chitosan coated maize cob char was then soaked in 0.5 % (w/v) NaOH solution for 3 h. It was then extensively rinsed with distilled water and dried in an oven at 102 °C for 2 h, cooled at room temperature and stored in desiccator.

Batch Biosorption Studies

Experiments were conducted in 250 mL Erlenmeyer flasks containing known 100 ml Cr (VI) synthetic solutions and 1.5 g of the adsorbent. Flasks were agitated on a shaker at 400 osc/m constant shaking. The following parameters were investigated; Biosorbent dose (0.5, 1.0, 1.5, 2.0 and 2.5 g), Contact time (30, 60, 90, 120 and 150 min) and Metal ion concentration (5, 10, 15, 20 and 25 mg/L). The mixture was filtered using Whatman no.1. and the filtrate was analysed

spectrophotometrically using atomic absorption spectroscopy (AAS).

The removal efficiency (E) of adsorbent on Cr (IV) are measured as follows:

$$E(\%) = \frac{C_{\rm i} - C_{\rm f}}{C_{\rm i}} \times 100, \tag{1}$$

where C_i and C_f are the initial and final concentration of Cr (VI) (mg/L) in wastewater, respectively. The same procedure was repeated for the adsorption of Pb (II).

Data Evaluation

The amount of metal adsorbed by the adsorbent was calculated using a mass balance equation which has been previously used in evaluating the amount of metal ion uptake by maize cob char. The equation is given as

$$Q = v (C_i - C_f)/m$$
(2)

where Q is the metal uptake (mg metal per g biosorbent), v is the liquid sample volume (ml), C_i is the initial concentration of the metal in the solution (mg/L), C_f is the final (equilibrium) concentration of the metal in the filtrate (mg/L) and m is the amount of the added biosorbent on the dry basis (g).

Results and Discussion

Characterisation of the Maize cob char

The maize cob char elemental composition was analysed using Energy Dispersive X-ray Micro Analyzer (EDX) while the morphology was determined using Scanning Electron Microscope (SEM). As shown in figure 1, the spectra showed the elemental presence of C, K, Ca, Mg, Al, Si, P and Cl which has been said to support ion exchange, chelation, coordination and complexation (Alayande *et al.*, 2011; Michaud, 2011). Figure 2 revealed the agglomeration of the maize cob char particles which has been said to aid adsorption of metals (Edwin, 2008; Grabriela *et al.*, 2006).

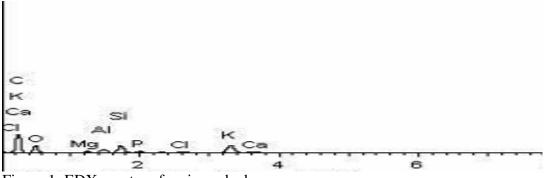


Figure 1: EDX spectra of maize cob char




Figure 2: Maize cob char SEM image

Effect of Initial Metal Ion Concentration

Figures 3 and 4 show the effect of initial metal ion concentration on the adsorption of Cr (VI) using commercial activated carbon, modified maize cob char and unmodified maize cob char. From the figures, it is observed that as the metal ion concentration increases the removal efficiency of commercial activated carbon, modified maize cob char and unmodified maize cob char increased for Pb^{2+} while for Cr^{6+} , the removal efficiency of activated carbon increase as metal ion concentration increases but decrease for unmodified maize cob char as metal ion concentration increases. Modified maize cob char showed fluctuation in the removal efficiency of Pb. These may be due to the

number of vacant site that is yet to be occupied and metal ion are competing for these available sites (Olu-owolabi *et al.*, 2012). The decrease in removal efficiency exhibited by the adsorption of Cr^{6+} is due to the rapid binding of the available active site that occur at the early initial Cr^{6+} concentration which now create a limited active site that attained saturation at increased concentration (AjayKumar *et al.*, 2009).

The adsorption of the two metals (Cr^{6+} and Pb^{2+}) using commercial activated carbon showed higher removal efficiency than maize cob char for the metals but the removal efficiency of Pb (II) by maize cob char is greater than that of Cr^{6+} by the same adsorbent.

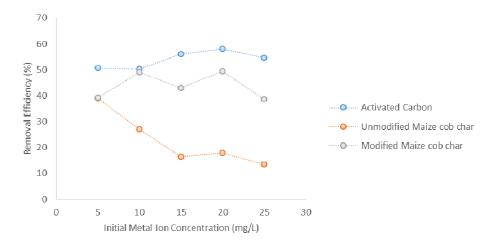


Figure 3: Effect of initial ion concentration on removal efficiency of Cr (VI) by the adsorbents. Agitation time: 45 min; agitation speed: 400 osc/min; dose of each adsorbent: 1.5 g.

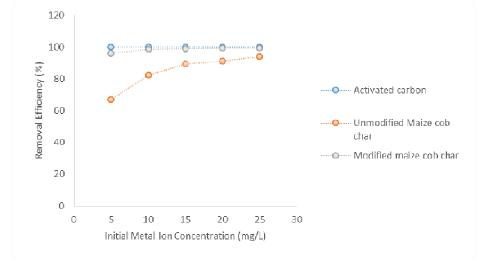


Figure 4: Effect of initial ion concentration on removal efficiency of Pb (II) by the adsorbents. Agitation time: 45 min; agitation speed: 400 osc/min; dose of each adsorbent: 1.5 g.

Effect of Adsorbent Dosage

Figures 5 and 6 exhibit the influence of adsorbent dosage on the sorption of Cr^{6+}

and Pb^{2+} . The removal efficiency of Cr^{6+} increase at first from 19.2 % to 23 % as the dosage increase from 0.5 g to 1 g but later

reduce from 20.9 % to 18 % as dosage increase from 1.5 g to 2.0 g and pick up later to 23.33 % as dosage increased to 2.5 g. In the case of Pb^{2+} , the removal efficiency exhibited by unmodified maize cob char increase from 97.75 % to 99.4 % as adsorbent dosage increases from 0.5 g to 2.5 g. Meanwhile, activated carbon and modified maize cob char showed a decrease in removal efficiency of Cr⁶⁺ as adsorbent dosage increases but activated carbon showed a slight increase in removal efficiency of Pb^{2+} as the dosage increases while modified maize cob char showed initial increase in removal efficiency as the adsorbent dose increase to 1.5 g then decreases. The increase removal efficiency trend shown by the adsorbent is because the number of adsorbent particles increases as the adsorbent dose increases and that makes the greater availability of exchangeable sites adsorption for (Ijagbemi and Dong-Su, 2009; Mahmoud et al., 2012). The decrease in removal efficiency in other case is as a partial overlapping or aggregation of adsorbent surface area available to ion, which occurs at high biomass concentration given rise to a decrease of active sites (Gönen and Serin, 2012).

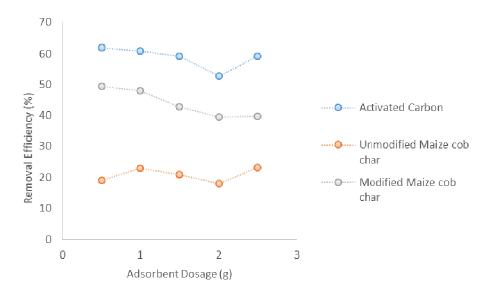
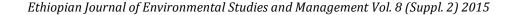


Figure 5: Effect of dose of the adsorbents on the removal efficiency of Cr (VI). Cr (VI) Concentration: 30 mg/L; Agitation time: 60 min; Agitation speed 400 osc/min



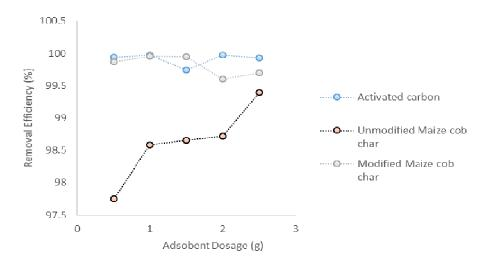


Figure 6: Effect of dose of the adsorbents on the removal efficiency of Pb (II). Pb (II) Concentration: 30 mg/L; Agitation time: 60 min; Agitation speed 400 osc/min

Effect of Agitation time

As seen in Figure 7, the removal efficiency of Cr⁶⁺ by unmodified maize cob char increases from 30 to 60 min which later drop as agitation time increases from 30 to 150 min, meanwhile that of commercial activated carbon and modified maize cob char increase as agitation time increases. In Fig. 8, the removal efficiency of Pb²⁺ using unmodified maize cob char initially increased and then gradually remained constant with increase in agitation time and reached the equilibrium at 120 min but equilibrium was reached at early stage (i.e. 30 min) when using commercial activated carbon and modified maize cob char. These result showed that

initially the number of vacant sites was large which later tailed off as the vacant active site is been saturated (Sugashini and Gopalakrishnan, 2012). Also, the fast adsorption at the initial stage observed with commercial activated carbon and modified maize cob char was probably due initial concentration gradient to the between the adsorbate in solution and the number of vacant sites available on the adsorbent surface at the beginning while the decrease in efficiency may be due to limited mass transfer of the adsorbate molecules from the bulk liquid to the external surface of the adsorbents (Onundi et al., 2011).

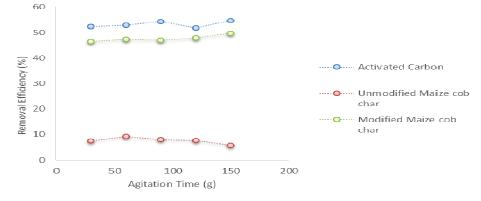
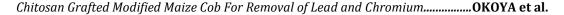


Figure 7: Effect of agitation time on removal efficiency of Cr (VI) by the adsorbents. Cr (VI) Concentration: 20 mg/L; agitation speed: 400 osc/mim; dose of each adsorbent: 1.0 g



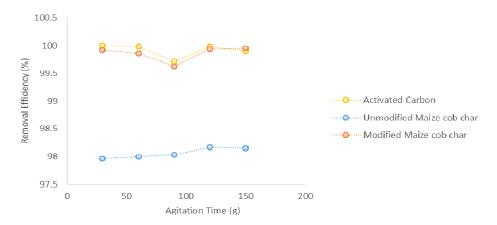
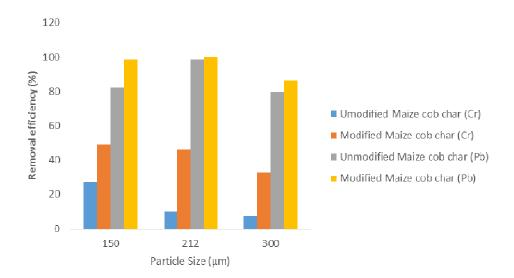


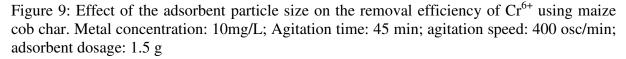
Figure 8: Effect of agitation time on removal efficiency of Pb (II) by the adsorbents. Pb (II) Concentration: 20 mg/L; agitation speed: 400 osc/min; dose of each adsorbent: 1.0 g

Effect of particle size

The effect of particle size on the removal efficiency of Cr and Pb was study in Fig. 9. The particle sizes used were 150, 212 and 300 μ m, respectively. Other parameters such as adsorbent dose, initial ion concentration and agitation time were kept constant; temperature and agitation speed were kept at 25 °C and 400 osc/min, respectively. The removal efficiency Cr decrease as particle size increases. This

may be as a result of the fact that smaller particles give large surface areas. In the case of Pb, removal efficiency increase as particle size decreases but 212 μ m particle size show highest removal efficiency which may be that the particles are spherical in shape. Larger particles with spherical shape, in general, present higher external mass transfer than small particle size (Leusch and Volesky, 1995).





Adsorption Isotherm

Langmuir and Freundlich models are the most commonly used theoretical model to generate adsorption isotherm. Langmuir model assumption state that uptake of metal ions occurs on a homogenous surface by monolayer adsorption without any interaction between adsorbed ions while the assumption of Freundlich model is based on adsorption on heterogenous surface.

The experimental data were analyzed according to the linear form of the Langmuir (Kocaoba *et al.*, 2007) and Freundlich (Sprynskyy *et al.*, 2006) model. The linearized equation of Langmuir model is commonly represented by: $1/Q = 1/Q_{max} (1/b C_f + 1)$ (3)

Where Q_{max} is the maximum metal uptake under the given conditions, b a constant related to the affinity between the adsorbent and sorbate.

The linearized equation of Freundlich model is commonly represented by: $Log Q = Log k + 1/n log C_f$ (4)

Where k and n are Freundlich constant, which correlated to the maximum

adsorption capacity and adsorption intensity, respectively.

Table 1 show the applicability of Langmuir and Freundlich model to the metals using modified and unmodified maize cob char adsorbent. The two models fitted well for the adsorption studies of Cr rather than for the adsorption of Pb. This is because of the higher correlation coefficient depicted by the two models (Table 1). Q_{max} value which is the adsorption capacity determined from the slope of Langmuir indicate a good adsorbing capacities of the adsorbent for Pb than Cr. The 1/n values less than 1 indicate favourable adsorption (Al-Sultani and Al-Seroury, 2012). Going by the value of 1/n for the sorption of Pb (II) ion by the modified and unmodified maize cob char adsorbents in Table 1 which are higher than that of the sorption of Cr (VI) ion by the adsorbents, it indicate favourable adsorption for Pb than Cr. A smaller value indicates better of 1/n adsorption mechanism and formation of relatively stronger bond between adsorbate and adsorbent (Kose et al., 2012; Alfa et al., 2012).

Table 1: Langmuir and Freundlich constants for the adsorption of Cr ⁶⁺ and Pb ²⁺ at 25 °C using
modified and unmodified coconut shell char

	Langmuir constants			Freundlich constants			
	b (L/mg)	$Q_{max}(mg/g)$	R^2	Κ	1/n	R^2	
Unmodifi	ied Cocoa Husk C	har					
Cr	0.409	222.22	0.8013	95.74	0.2819	0.7817	
Pb	-1.023	227.273	0.0088	4193.7	-0.3423	0.0656	
Modified Cocoa Husk Char							
Cr	-20.83	-833.33	0.937	36.88	1.2186	0.9687	
Pb	-0.8428	1694.92	0.5749	3.348	-2.9356	0.6331	
D ²	1						

 R^2 = correlation coefficient

Conclusion

This study showed that the use of agricultural wastes such as maize cob which constitute a nuisance to the environment could be turned to wealth by being processed to serve as cheaper, alternative adsorbents to the commercially available activated carbon for treating heavy metal contaminated wastewater. The removal efficiency was controlled by adsorbent dosage and agitation times, initial ion concentration and particle size. Langmuir Freundlich and models displayed a better fitting for the Cr adsorption than Pb but adsorption data fitted well with the two models. The natural adsorbents exhibit high selectivity for metal ion such as Pb^{2+} than Cr^{6+} . Using maize cob char to produce activated provide carbons potentially less а expensive raw material, a highly effective adsorbent as well as producing activated processed from renewable carbon resources instead of non-renewable ones. Research should be done on how to modify the agricultural waste for better improvement on treatment of wastewater.

References

- Abdou, E.S., Nagy, K.S.A. and Elsabee, M.Z. (2008)Extraction and characterization of chitin and chitosan from local sources. **Bioresource** Technology, 99(5): 1359–1367.
- AjayKumar, A.V., Darwish, N.A. and Hilal, N. (2009). Study of Various Parameters in the Biosorption of Heavy Metals on Activated Sludge. *World Applied Sciences Journal*, 5 (Special Issue for Environment): 32-40.
- Alayande, O., Akinlabi, A., Olalekan, D. and Okesola, B. (2011). Valuable potentials of cowpea husk waste. *International Journal of Chemical Science*, 4(2): 358-361.
- Alfa, Y.M., Hassan, H. and Nda-Umar, U.I. (2012). Agricultural Waste Materials as Potential Adsorbent for Removal of Heavy Metals from Aqueous Solutions. International Journal of Chemical Research, 2(2): 01-13.
- Al-Sultani, K.F. and Al-Seroury, F.A. (2012). Characterization the Removal of Phenol from Aqueous Solution in Fluidized Bed Column by Rice Husk

Adsorbent. *Research Journal of Recent Science*. 1: 145-151.

- Amuda O.S., Adelowo, F.E. and Ologunde, M.O. (2009). Kinetics and equilibrium studies of adsorption of chromium(VI) ion from industrial wastewater using Chrysophyllum albidum (Sapotaceae) seed shells *Coll. Surf B: Biointerfaces*, 68:184– 192.
- Amuda, O.S., Giwa, A.A. and Bello, I.A. (2007). Removal of heavy metal from industrial wastewater using modified activated coconut shell carbon. *Biochechemical Engineering Journal.* 36: 174-181.
- Amuda, O.S. and Ibrahim, A.O. (2006).
 Industrial wastewater treatment for chemical oxygen demand (COD) using natural material as adsorbent, *African J. Biotechnol.*, 5(16): 1483–1487
- Edwin, V.A. (2008). Surface Modification of Activated Carbon for enhancement of Nickel (II) adsorption. *Electronic J. Chem.*, 5(4): 814-819.
- Gönen, F. and Serin, D.S. (2012). Adsorption study on orange peel: Removal of Ni(II) ions from aqueous solution. *African Journal of Biotechnology*, 11(5): 1250-1258.
- Grabriela, H.P., Luciana, M.S., Mauricio, L. T., Gustavo, A., and Saavedra, P. (2006). "Biosorption of Cadmium by green coconut shell powder" *Science Direct Mineral Engineering*, 19: 380-387.
- Ijagbemi, C.O., and Dong-Su, K. (2009). Sorbent Characteristics of Montmorillonite for Ni²⁺ Removal from Aqueous Solution. *Environ. Eng. Res.* 14(1): 26-31
- Kadirvelu, K., Thamaraiselvi, C. and Namasivayam, C. (2001). Adsorption of nickel (II) from aqueous solution onto activated carbon prepared from

coirpith. *Separation and Purification Technology*, 24: 497-505.

- Kartal, S.N., Kose, C., Tarakanadha, B. and Imamura, Y. (2008) Adsorption of copper, chromium and arsenic from chromated copper arsenate (CCA) treated wood unto various adsorbents. *Open Waste Manage. J.*, 1: 11 – 17
- Kocaoba, S., Orhan, Y. and Akyüz, T. (2007). Kinetics and equilibrium studies of heavy metal ions removal by use of natural zeolite. *Desalination*, 214: 1-10.
- Kose, T. D., Gharde, B. D. and Gholse, S.
 B. (2012) Studies on albizia procera legumes for effective removal of Fe (II) and Mn (II) from aqueous solution. J. Chem. Pharm. Res., 4(4): 2021-2028.
- Leusch, A. and Volesky, B. (1995) The influence of film diffusion on cadmium biosorption by marine biomass. Journal of Biotechnology., 43; 1 – 10.
- Mahmoud, N.S., Atwa, S.T., Sakr, A.K. and Abdel Geleel, M. (2012). Kinetic and Thermodynamic Study of the Adsorption of Ni (II) using Spent Activated Clay Mineral. *New York Science Journal*, 5(2): 62-68.
- Michaud C.F. (2011). "Ion Exchange Reaction – A Review" Water conditioning and Purification. Spotlight Article. http://www.wcponline.com/pdf/1104 Michaud.pdf_ Accessed 26 June 2013
- Nesernejad, B., Zadeh, T.E. and Zamani,
 A. (2004). comparison for biosorption modelling of heavy metals (Cr III, Cu II, Zn II) adsorption from wastewater by carrot residues. *Process Biochem.*, 40: 1319 1322

- Nriagu, J. (1996). A history of global metal pollution. *Int. J. Eng. Res. App.*, pp. 1 – 223.
- Okoya, A.A., Akinyele A.B., Ofoezie, I. E., Amuda O.S., Alayande, O. S. and Makinde O.W. (2014). Adsorption of heavy metal ions onto chitosan grafted cocoa husk char. African *Journal of Pure and Applied Chemistry* 8(10): 147-161.
- Oliveira, F.D., Soares, A.C., Freitas, O.M. and Figueiredo, S.A. (2010). Copper, Nickel and Zinc Removal by Peanut Hulls: Batch and Column Studies in Mono, Tri-Component Systems and with Real Effluent. *Global Nest Journal*, 12(2): 206 – 214.
- Olu-owolabi, B.I., Oputu, O.U., Adebowale, K.O., Ogunsolu, O. and Olujimi, O.O. (2012). Biosorption of Cd^{2+} and Pb^{2+} ions onto mango and stone cocoa pod waste: Kinetic and equilibrium studies. Scientific Research and Essays, 7(15): 1614-1629.
- Onundi, Y.B., Mamun, A.A., Al Khatib, M.F., Al Saadi, M.A. and Suleyman, A.M. (2011). Heavy metals removal from synthetic wastewater by a novel nano-size composite adsorbent. *International Journal of Environmental Science and Technology*, 8(4): 799-806.
- Sprynskyy, M., Buszewski B., Terzyk A.P. and Namiesnik J. (2006). Study of the selection mechanism of heavy metal (Pb²⁺, Cu²⁺, Ni²⁺ and Cd²⁺) adsorption on clinoptilolite, Journal of Colloid and Interface Science, 304, 21-28.
- Subramani, T. and Sindhu, S. (2012). Batch Study Experiments and Column Analysis for finding out a Suitable Biosorbent for the Removal of Heavy Metals from Electroplating

Chitosan Grafted Modified Maize Cob For Removal of Lead and Chromium......OKOYA et al.

Industry Effluent. *Int. J. Eng. Res. App.*, 2(4): 172 – 184.

- Sud, D., Mahajan, G and Kaur, N.P. (2008). Agricultural waste material as potential adsorbent for sequestering heavy metal ions form aqueous solutions – A review, *Bioresour. Technol.*, 99: 6017-6027.
- Sugashini, S. and Gopalakrishnan, S. (2012). Studies on the Performance of Protonated cross linked Chitosan Beads (PCCB) for Chromium Removal. *Research Journal of Chemical Sciences*, 2(6): 55-59.
- WHO (1972). Health Hazard to Human Environment, World Health Organisation, 1972.
- Zhen, Y., Hu, Y., Ziwen, J., Tao C., Haijiang L., Haibo, L., Aimin, L. and Rongshi, C. (2013). Flocculation of both anionic and cationic dyes in aqueous solutions by the amphoteric grafting flocculant carboxymethyl chitosan-graft-polyacrylamide. Journal of Hazardous Materials, 254–255: 36–45.