#### PRODUCTION OF BIOGAS FROM COW DUNG, WEEDS AND DOMESTIC WASTES

## ONWUKEME, V.I.,<sup>1</sup> \*ETIENAJIRHEVWE, O.F.<sup>2</sup> AND MOKOBIA, E.K.<sup>2</sup>

<sup>1</sup> Department of Pure and Industrial Chemistry, Nnamdi Azikiwe University, Awka, Anambra State, Nigeria

<sup>2</sup> Chemistry Unit, Department of Science Laboratory Technology, Delta State Polytechnic, Otefe, Oghara, Nigeria

#### Abstract

Biogas production was carried out using cow dung, weeds, orange peelings and corn cob. Four different set of experiments were set up to demonstrate the production of biogas by the anaerobic fermentation of weeds and domestic waste; to determine the ratios of cow dung to weeds, orange peelings, and corn cob which would be required for optimum gas production; to determine the burning characteristic of the gas produced and to determine the time taken for a digester to start biogas production when activated with a slurry from already functioning digester. Results obtained showed that production of biogas by anaerobic fermentation o0f cow dung and wastes began on day 7 with 48cm<sup>3</sup> of gas with a total volume of  $1758 \text{ cm}^3$  at the end of 22 days. The results of various percentage combination of cow dung and weeds, orange peelings and corn cob showed gas production on day 6 in 75% cow dung and 25% weeds with 6cm<sup>3</sup> of gas followed by 50% cow dung and 50% weeds on day 7 while 25% cow dung and 75% orange peelings started on day 8 while 25% cow dung and 75% corn cob started on day 9. 50% cow dung and 50% weeds produced the highest volume of gas (779cm<sup>3</sup>) while 25% cow dung and 75% corn cob produced the lowest  $(474 \text{ cm}^3)$ . The gas produced by a restarted digester began on day 3 with  $41 \text{ cm}^3$  of gas and a total volume of  $3579 \text{ cm}^3$  at the end of 22 days.

#### Key Words: Biogas, Cowdung, Digester and Fermentation

#### Introduction

The process of biogas production by the anaerobic fermentation of organic matter is a technology which is gaining popularity daily and in more widely adopted for use (Karla 1990). This development is due to its ability to provide relief to man from two of the problems encountered in the course of living from day to day; they are the problem of how to acquire energy in sufficient amount for purpose of cooking, heating, lighting and running of machinery on one hand and the problem of proper disposal of waste in manner that is would not cause harm to man or damage its environment (Nianguo, 1987).

There is an unquenchable need for energy for cooking, lighting, heating and running of machineries; the need of energy for purpose of cooking, lighting, and heating has already been a problem

man since primitive man first to fire (Diavwairu. 2003). discovered Though there is a growing concern for a steady, cheap and adequate supply of energy in the world today, there is a wide gap, which has kept increasing in the amount of energy supplied and consumed the developed nations and the in developing nations; the developing nations are plagued by problems of lack of a fully, and poor utilization of resources which was a significant section of the population with no option other than to result to personal provision of energy required for individual consumption (Gutert, 2002).

Fowler and Joshi (1994) studied the anaerobic fermentation of materials such as newspapers, filter, paper, banana skins, etc at the Indian Institute of Science. Bangalore, India. They found materials rich in hemicellulouses to be producers of gas rich in methane. Dynatech Research and Development carried out experiment which demonstrates the continuous conversion of CO, CO<sub>2</sub> and H<sub>2</sub> to CH<sub>4</sub> by anaerobic fermentation. They also demonstrated the production of acetic acid from CO<sub>2</sub> and H<sub>2</sub> by anaerobic fermentation.

The socio economic implication of this is research is that this process can continues as long as cow dung is continued to be generated as a waste which is another way of waste management. This process eliminates waste of fund for the purchase of methane gas and other source of heat for domestic use. Already used material for the production of biogas could also be used as manure (Eruedede, 2012)

This work is therefore aimed to demonstrate the production of biogas by the anaerobic fermentation of domestic waste, to determine the ratio of weeds, and orange peeling and corn cob which would produce optimum amount of gas to test the burning of the gas and its burning characteristics and to determine the time taken for biogas production to begin when restarting a digester.

# Materials and Method

# Collections and Preparation of Samples

Cow dung, orange peeling, and corn cob were the domestic waste used. The weeds used were carpet grass (*Axonopus compresus*) and goose grass (*Eleuisine indica*). The cow dung was obtained from a rearing farm in Oghara, Delta State, Nigeria The waste was obtained dry. It was packed into sack bag before being transported to the site of the experiment. The orange peelings and corn cob were obtained from waste site in Oghara, Delta state Nigeria, they were obtained fresh and put in polythene bags before they were transported to the site of the experiment

The weeds were collected fresh. They were harvested in Oghara community, Delta State, Nigeria. The materials were not dried before use. There was no chemical treatment, the cow dung were used as collected, the orange peelings and were beaten into pulp before used which the weeds were chopped into smaller sizes. The digesters used were made of transparent plastic containers of 500cm<sup>3</sup> and 1500cm<sup>3</sup> capacity. They were wrapped in black polythene bags to keep out of light. This was done since it was not known if the bacterial are sensitive to light. The gas to be produced was designed to leave digester by means of delivery tube and was connected into a measuring cylinder which was used as the gas measuring device. The delivery

tube had a tap for regulating the gas flow. The gas was collected by upward directly over water.

## Experimental set up

#### Set-up 1:

This was done to demonstrate the production of biogas by the anaerobic fermentation of weeds and domestic waste.

## Procedure:

30g of cow dung, 35g of weeds and 35g of orange peeling and corn cob were weighed into the plastic container of capacity 15000cm<sup>3</sup>. 1000cm<sup>3</sup> of tap water was added to the content and was stirred and allowed to stand for 24 hours. The digester was then sealed and the entire set-up arranged.

# Set-up 2:

This was done to determine the ratio of cow dung to weed, and cow dung to orange peelings and corn cob, which would be required for optimum gas production.

# Procedure:

## Set-up 2a:

25% cow dung and75% weed. 10g of cow dung and 30g of weed were weighed into the plastic container of 500cm<sup>3</sup> capacity, 400cm<sup>3</sup> of water was added and the content stirred and arranged.

Set-up 2b: 50% cow dung and 50% weed. 20g of cow dung and 20g of weed were weighed into the plastic container of capacity  $500 \text{ cm}^3$ .  $400 \text{ cm}^3$  of water was added to the content, stirred and arranged Set-up 2c:

75% cow dung and 25% weed. 20g of cow dung and 10g of weeds were weighed into the plastic container of capacity 500cm<sup>3</sup>, 400cm<sup>3</sup> of water was added and the content was stirred and arranged

#### Set-up 2d:

25% cow dung and 75% corn cob.10g of cow dung and 30g of corn cob were weighed into the plastic container; 400 cm<sup>3</sup> of water was added, stirred and arranged.

## Set up 2e

25% cow dung and 75% corn cob. 10g of cow dung and 30g of corn cob was weighed into the plastic container followed by 400cm<sup>3</sup> of water, stirred and was arranged.

## Set-up 3:

This was done to determine the burning characteristics of the gas produced.

## Procedure

100g of cow dung and 200g of weeds were weighed into reasonable container; 1500cm of water was added. The content was agitated covered and sealed. The set up was arranged with a Bunsen burner in place of the measuring cylinder.

## Set up 4:

This was done to determine the time taken for digester to start production when it is activated with slurry form an already functioning digester.

## Procedure

30g of cow dung and 70g of weed were weighed into the plastic container of capacity  $1250cm^3$ ,  $400cm^3$  of used scurry was added followed by  $500cm^3$  of tap water and a delivery tube was connected into a measuring cylinder which served as the gas measuring device. No heat was applied as ambient temperature which was  $29-32^0C$  was used.

## Statistical Analysis

Data obtained from the various experimental set ups were checked by using Minitab statistical package. Descriptive statistical analysis was carried out to check the mean and variance of the collected data. Difference

between	the	contributi	ons	various	production were checked by F - test
experimen	tal	materials	to	biogas	(ANOVA)

#### Results

Result obtained from biogas production using different percentage waste and weeds. (cm<sup>3</sup>).

Days	Gas produced (cm <sup>3</sup> )	Cumulative volume (cm <sup>3</sup> )
1	-	-
2	-	-
3	-	-
4	-	-
5	-	-
6	-	-
7	48	48
8	54	102
9	56	158
10	70	228
11	76	304
12	89	393
13	107	500
14	136	636
15	147	783
16	147	930
17	144	1074
18	145	1219
19	143	1362
20	136	1498
21	132	1630
22	128	1758

Table 1: Volume of gas produced per day by domestic waste a need from set-up 1

Volume of gas produced by anaerobic fermentation of domestic waste and weeds obtained from set up 1

Days	25%CD:75%W	50%CD:50%W	75%CD:25%W	25%CD75%:OP(cm <sup>3</sup> )	25%CD:75%CC(cm <sup>3</sup> )
	$(cm^3)$	$(cm^3)$	$(cm^3)$		
1	-	-	-	-	-
2	-	-	-	-	-
3	-	-	-	`-	-
4	-	-	-	-	-
5	-	-	-	-	-
6	-	-	6	-	-
7	-	4	7	-	-
8	8	23	15	7	-
9	16	32	26	11	9
10	17	37	34	18	11
11	26	40	41	22	16
12	29	43	46	30	18
13	33	50	48	36	25
14	37	55	51	42	38
15	41	56	56	46	38
16	45	60	58	48	43
17	48	62	61	51	45
18	50	64	63	47	46
19	49	66	65	45	44
20	46	65	61	46	48
21	44	63	57	43	48
22	38	59	51	41	45
Total	527	779	746	533	474

Table 2: Volume of gas produced daily by various ratios of cow dung to organic was weed from set up 2A - 2E.

Key: CD – cow dung, W – weed, OP – orange peeling, CC – corn cob.

# Result of time taken for biogas produced to burn

Table 3 characteristics of biogas produced from set-up 3.

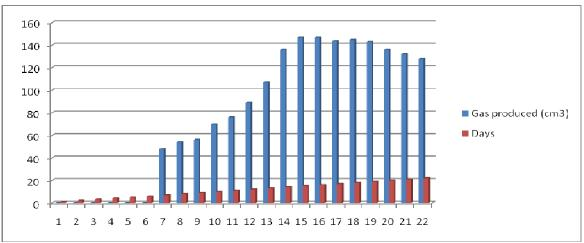
Day of test after gas production biogas	Test for lighting with the aid of match
1 – 5	No burning
6 – 8	Slight burning
9 – 22	Proper burning

Days	Daily Gas Production (cm <sup>3</sup> )	Cumulative volume (cm <sup>3</sup> )
1	-	-
2	-	-
3	41	41
4	70	111
5	81	192
6	93	285
7	112	397
8	130	527
9	141	668
10	145	813
11	156	969
12	156	1125
13	158	1283
14	151	1434
15	159	1593
16	149	1743
17	145	1887
18	144	2031
19	141	2172
20	138	2310
21	136	2440
22	133	2579

**Results of Gas Produced For a Restarted Digester** 

#### Discussion

Table 1 gives the result of production of biogas by anaerobic fermentation of cow dung and other domestic wastes. Here, production of biogas began at day 7 of the experiment with 48cm<sup>3</sup> of gas with a steady increase as the experiment progressed. This set-up lasted for a period of 22 days and the highest volume of gas was produced on day 15 and 16 with equal volume of 147cm<sup>3</sup> each. The lowest gas produced was on day 7 which was the day production of gas begun. Before biogas production began, the micro-organism needed for the biogas production was inactive. This means that the anaerobic bacteria present were using oxygen present in the digester. After this was used up, the acid forming bacteria became active and biogas production began. The volume of gas production each day showed a steady increase until a peak was reached on day 15 and 16 before a decrease was notice till the 22<sup>nd</sup> day. Figure 1 below showed a plot of the rate of production of biogas by cow dung and other wastes.



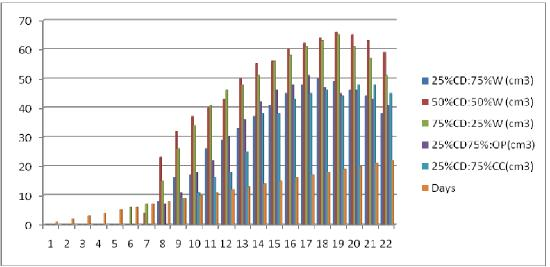
Ethiopian Journal of Environmental Studies and Management Vol. 10 no.4 2017

Figure 1: Rate of production of biogas by cow dung and other wastes

Table 2 above presents the results of biogas production of different percentage combination of cow dung to weed, orange peeling and corn cob. Production of biogas began on the sixth day in 75% cow dung and 25% weed with 6cm<sup>3</sup> of gas produced which could be due to the bacteria loading of this sample combination knowing that the manure is very rich in microbes compared to plant which are almost sterile. Here, the high microbial loading showed that more microbes would be used up in sealing the digester faster. There would also be higher amount of anaerobic bacteria which began fermentation when the environment became oxygen free. This is the reason while gas production started first. The last sample combination to produce gas was 25% cow dung and 75% corn cob which must have occurred as a result of high cellulous content of the corn cob which also have low bacteria loading; this took more time to use up the oxygen in sealing the digester. This means that small amount of anaerobic bacteria present in the combination took

more time to establish themselves before gas production began. Sample combination of 25% cow dung and 75% weed, and 25% cow dung and 75% orange peeling began gas production on  $8^{th}$ day .This showed the some similarities in chemical composition of both the weed and orange peeling. The combination of 50% cow dung and 50% weed produced the highest volume of gas  $(779 \text{cm}^3)$  while the lowest was 25% cow dung and 75% corn cob (474cm<sup>3</sup>). The carbon to nitrogen ratio is regarded as the ratio of elemental carbon present in the material to the elemental nitrogen present in the material. Since different material has different composition, the different mixture therefore altered the overall carbon to nitrogen ration of the total feed stock. This implied that the sample containing 25% cow dung and 75% corn cob have the least designable value of carbon to nitrogen ratio.

Figure 2 below thus give a plot of the rate of gas production per day of the different combination of sample materials.



Production of Biogas from Cow Dung, Weeds and Domestic Wastes.....ONWUKEME et al.

Figure 2: Rate of gas production per day of the different combination of sample materials

The burning character of the biogas is as presented in table 3. Slight burning was observed after 5 days while proper burning began from the 8 day of the set up. During the period of slight burning the content was mostly CO<sub>2</sub>. Since the methane forming bacteria was not active yet, there was more of the acid taking place in the digester. As the fermentation progressed, the methane forming bacteria started establishing themselves and more of the methane forming phase began to occur. This led to increase in the percentage by volume of the gas being produced. As this occurred the tendency of the gas to burning then increased. As the methane forming phase occurred at maximum capacity with the methanogens acting on the substrate produced by the acid forming bacteria for maximum biogas production, this then made the biogas to burn easily. The flame was thus smokeless blue and which is a characteristic of a methane gas.

The results of the gas produced for a restarted digester is presented in table 4 above showed that the production began at day 3, as against day 6 and 7 of the

previous set up. Gas production was noticed to peak earlier compared to the former. This showed that when a digester is set up using slurry from a previous digestion, gas production would begin earlier than expected. This is because the microbes required for the process to occur were already active but only deactivated by the introduction of oxygen. Now the reason why production began on day three is that the oxygen present within the digester was being used by the anaerobic bacteria. As soon as the oxygen was used up, biogas production kicked off fully. Since the set up was reached in bacteria loading, it also took lesser time for the oxygen to be used up. Thus already established bacteria are simply given substrate to act on. They work with shorter time because of their population and reduce the operating time of digester. The increase in volume of gas as shown in table 4 was due to the ease with which the population increased since they were already established. Thus a total of 2579cm<sup>3</sup> of biogas was produced at the end of 22 days. The results obtained from these various

experimental set ups corroborate those Imonite (2009) who used cow dung mixed with poultry droppings and fruit peelings.

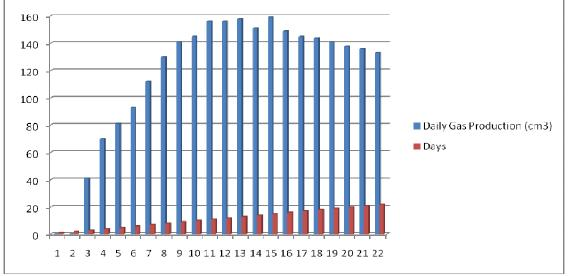


Figure 3: Gas produced for a restarted digester

#### **Conclusion and Recommendation**

Mixtures of cow dung and domestic organic wastes are good source for optimum gas production when they were prepared in varied proportion. The most suitable was 50% cow dung and 50% weed which gave the maximum volume of gas within a period of 22 days. A restarted digester was also found to produce a reasonable quantity of biogas compared to those of several proportions. Biogas produced had the characteristic of methane It is therefore a gas. recommended that various domestic organic wastes could act as good source of biogas and help in solving problem of agricultural waste management.

## Acknowledgment

Dr Sogbaike, E.C (Rector of Delta State Polytechnic, Otefe) and Staff of Science Laboratory Technology Department in Chemistry Laboratory are hereby acknowledged for the use of their laboratory facilities for this experiment.

## References

- Karla, M.S (1990). Anaerobic Digestion of crop residue, Encyclopedia of Environmental Technology, Gulf Publishing Company, Volume 4 Pp 391 – 448.
- Diavwairu, A.D. (2006). Production of Biogas by the Anaerobic Digestion of Domestic Organic Waste and Weeds, HND Final Year Project, Department of Industrial Safety and Environmental Technology, Petroleum Training Institute, Effurun, Nigeria.
- Eruedede, E.T. (2012). Importance and Implications of Production of Biogas from Cow dung and other farm manure. Department of Science Laboratory Technology, Delta State Polytechnic, Otefe, Oghara.

- Fowler, R. and Joshi, W. (1994). Anaerobic fermentation of newspapers, filter, paper, and banana skins. The Indian Institute of Science, Bangalore, India
- Imonitie, I.D. (2009). Comparative analysis of biogas production from mixtures of cow dung and poultry droppings. Department of Chemical

Sciences, Novena University, Ogume, Nigeria

- Nianguo, L.D. (1987). Microbial Technology in the Developing World, Oxford University Press, New York. P
- Winfrey, M.R. (1984). Petroleum Microbiology, Macmillan, New York Pp. 164 – 168