ORIGINAL ARTICLE

Sexual Satisfaction among Married Women in Tiro Afeta District: A Cross-sectional Study

Tigist Abebe Gelashe¹, Aderajew Nigusse Teklehaymanot², Bekelu Teka Worku^{2*}

OPEN ACCESS

Citation: Tigist Abebe Gelashe, Aderajew Nigusse Teklehaymanot, Bekelu Teka Worku. Sexual Satisfaction among Married Women in Tiro Afeta District: A Cross-sectional Study. Ethiop J Health Sci. 2023;33(4):657. doi:http://dx.doi.org/

10.4314/ejhs.v33i4.12 **Received**: March 30, 2023 **Accepted**: May 1, 2023 **Published**: July 1, 2023

Copyright: © 2023 Tigist Abebe Gelashe, et al. This is an open access article distributed under the terms of the Creative Commons Attribution License, which permits unrestricted use, distribution, and reproduction in any medium, provided the original author and source are credited.

Funding: Jimma University funded the first author for data collection.

Competing Interests: The authors declare that this manuscript was approved by all authors in its form and that no competing interest exists.

Affiliation and Correspondence:

¹Dimtu Primary Hospital, Tiru Afeta District, Ethiopia

²Jimma University, Department of Population and Family Health, Ethiopia

*Email: bekelut23@gmail.com, bekelutybh21@gmail.com

ABSTRACT

BACKGROUND: Sexual satisfaction is directly related to marital sustainability and quality of life. This study assessed the magnitude of sexual satisfaction and associated factors among married women.

METHODS: A community-based cross-sectional study was conducted from May 18 to June 8/2021 using mixed data collection methods. The sample was calculated using single population proportion formula for the quantitative part while data saturation was applied for the qualitative part. Simple random and purposive sampling techniques were used to get participants for the quantitative and the qualitative parts respectively. The quantitative data were analyzed using Statistical Package for Social Science (SPSS) version 25, and the qualitative data were analyzed manually. Ordinal logistic regression was applied to explore the model. P-value <0.05 and AOR with a 95%CI were used to identify the statistical significance of the association.

RESULT: About 398 married women participated in the study, making a response rate of 94.3% and 44.7% of them were moderately satisfied with their sexual life. Sexual satisfaction among the married women was significantly associated negatively with attending elementary education 99.9% [AOR=0.1, 95%CI:0.0,0.4)], positively with having social responsibility 19[AOR=19.3, 95%CI: 1.8, 28.3], and negatively with having poor sexual attitude 97%[AOR=0.1, 95%CI: 0.0, 0.3]. The qualitative finding showed that the majority of women engage in sexual intercourse for the satisfaction of their partners, without their needs.

CONCLUSION: Sexual satisfaction among married women was low in the study area. Comprehensive sexual and reproductive health awareness and strengthening of the prevention of harmful traditional practices are recommended.

KEYWORDS: Sexual, sexual satisfaction, married women, mixed method

INTRODUCTION

Sexual satisfaction is an individual or personal assessment of the level to which an individual is satisfied with his/her sexual activity (1). It is an emotional response arising from one's subjective evaluation of the positive and negative dimensions associated with one's sexual relationship (2).

Sexual satisfaction is an indicator used to measure sexual health. It is also directly related to marital sustainability and quality of life (3, 4). On the other hand, sexual health necessitates a constructive and humble technique to sexuality, sexual relationship, and the likelihood of having enjoyable and safe sexual practices. Furthermore, to achieve and sustain sexual health, the sexual rights of individuals must be respected, protected, and pleased. It also requires to be practiced and articulated in feelings, imaginations, wants, beliefs, attitudes, values, performances, roles, and interactions (4).

Sexual satisfaction is important for its various indispensable roles in human life. It is related to emotional satisfaction, mental health and physical health status, general happiness, overall life achievement, prevention of unsafe sexual activities, and good social relationships (5,6). In addition, sexual satisfaction increases the productivity of the women and sustains a marital relationship (7).

On the other hand, evidence shows that sexual satisfaction is the second most challenging issue among a sample of young married couples. Moreover, sexual dissatisfaction is a more frequent problem for women than men. Studies indicated that 15% to 50% of women in the world are not sexually satisfied (8,9). Similarly, sexual health concerns that are most commonly reported by women were related to their level of sexual desire (10). Evidences from different countries show that there is low sexual satisfaction among married women, in general (8,11-13). In Ethiopia, only half (50.4%) of married women enrolled in one study had sexual satisfaction (14).

In general, the literature suggests that sexual health should be managed, not just in the context of the human's age, gender, and general health, but also within their existing sexual relationship (10). Globally, attempts are made to improve sexual health by designing different strategies and programs. For example, one of the focus areas of

sustainable development goal is ensuring the sexuality, sexual, and reproductive health needs of all people through preparing access to professional counseling and treatment for people with sexual dysfunction (15-17). Ethiopia also ratified those strategies and programs and developed guidelines on sexual and reproductive health (18). Despite that, sexual satisfaction and health remained today's women's problems. On the other hand, published articles are scarce on this issue in the study area as well as in Ethiopia among married women. The available studies focused on urban areas, quantitative approach only, and consequences of sexual dissatisfaction without addressing its prevalence. Consequently, this study aimed to assess sexual satisfaction and associated factors among married women in Tiru Afeta District, Ethiopia.

METHODS AND SUBJECTS

Study area and period: The study was carried out in Tiro Afeta District located in the Jimma Zone, Oromia regional state, Southwest Ethiopia, 284 kilometer from Addis Ababa, the capital city of Ethiopia. According to the 2021 data from the woreda health office, the total population of the District is estimated to be 170,641 (87,027 females and 83,614 males). About 41,283 of the female population are estimated to be married women. All available health facilities: one primary hospital and five health centers in the District were providing the packages of reproductive health services. Data collection was carried out from May 18/2021 to June 8/2021.

Study design and population: A community-based cross-sectional study using a quantitative data collection method supplemented with a qualitative method was employed.

Sample size determination and sampling technique for the quantitative part: The sample size was determined using single population proportion formula with the assumption of a 95% confidence level, 5% degree of precision, 50.4% proportion of women's sexual satisfaction in Kewot District (14), and 10% non-response rate. Finally, a sample size of 422 was used. The sample was proportionally allocated to the selected Kebeles depending on the number of married women available in the Kebeles. Participants of the study were selected using a

simple random sampling method. Updated family folders of the Kebeles were used as a sample frame to apply simple random sampling.

Sample size determination and sampling technique for the qualitative part: Participants were selected by purposive sampling techniques for an in-depth interview. The selection was done with the guide of health extension workers and women's affairs in the Kebele based on the selection criteria of having a role in community work, the ability to express their idea, and those who feel free to express their ideas. Twenty married women who were not included in the quantitative part were included in the qualitative part based on the information saturation criterion Data collection tools and procedures for the quantitative part: A structured questionnaire which was adapted from the "new sexual satisfaction scale (NSSS)" was used to collect data (19) for the magnitude of sexual satisfaction. NSSS is a useful tool for assessing sexual satisfaction regardless of a person's gender, sexual orientation, and relationship status (20). The measurement has seven major parts and subparts under each part. The new sexual satisfaction scale short form (NSSS-S) (K=12) has twelve questions on a 5-point scale with the answer for each question ranging from 1-not at all satisfied to 5-extremely satisfied (21). The questionnaire also includes questions related to factors associated with the sexual satisfaction of married women such as individual characteristics, and partners, marriage, social, and cultural related factors, and type of contraceptive used related factors adapted from relevant literature (8,19,22-28). All tools were prepared in English originally and translated into local languages Afan Oromo and Amharic by language experts. It was pretested on 10% of the sample in adjacent Kebele, and necessary modifications and corrections were made before the main data collection. Ouantitative data were collected through a face-to-face interviewer-administered method by trained four female midwives. The data collection process was supervised by the other two female supervisors.

Data collection guide and procedures for the qualitative part: An interview guide with probing questions was prepared by the research team to collect data through an in-depth interview method. Place of an in-depth interview was

prepared in respondents' living areas that can afford a maximum degree of confidentiality and privacy to them.

Quantitative data processing and analysis: questionnaires Filled were checked completeness and missed information. Data were entered into Epi data version 3.1 and exported to SPSS version 25 for analysis. Further cleaning was done by running frequencies for each variable to identify and manage outliers and missing values. Descriptive statistics such as frequencies, percentages, means, and standard deviations were used to describe the findings and characteristics of the participants. To identify statically significant factors, univariable and multivariable ordinal logistic regression was done. Univariable ordinal logistic regression was used to identify factors associated with the dependent variable and fulfill the assumption of ordinal logistic regression analysis. Model Fitting Information (p-value <0.05), Goodness-of-Fit (Pearson p-value >0.05), Pseudo R-Square (Nagelkerke value), Parameter Estimates, and Test of parallel lines (p-value >0.05) were done. A multicollinearity check was done with a variance inflation factor (VIF) and was found to be 4.291. Factor analysis was conducted for the wealth status of the women where a total of 15 items were analyzed using principal component analysis methods. The fulfillment of the assumption for principal component analysis was assessed by Kaiser-Meyer-Olkin (KMO) measure of sampling adequacy =0.698 (>0.5), case to variables ratio 26 to 1 (above the standard 5 to 1), and significance of Bartlett's Test of Sphericity at P-value <0.00: there was a correlation. No variable had >=0.9 with an anti-image correlation matrix indicating there was no multicollinearity. In each step, variables with commonalities less than 0.5 and having a loading (>=0.4) in more than one component (having complex structure) were removed. The total variance explained by four components was 67.4%. A factor score of these components was used to classify women's wealth status into four groups. Reliability analysis was conducted and had a Cronbach's alpha of 0.779.

Finally, to identify the association between the independent and the dependent variables, all independent variables that fulfilled the assumption of the ordinal logistic regression model and were identified as the predictor variables in univariable ordinal regression at pvalue < 0.25 were entered into the multivariable ordinal logistic regression model. The overall model to predict the level of sexual satisfaction of married women was statically significant at (pvalue<0.05), and the overall prediction of the model was 70.8%. In multivariable ordinal logistic regression analysis, the presence of a statically significant association between the predictors and the outcome variables was declared at p-value <0.05 and AOR with 95% CI. Qualitative data processing and analysis: Qualitative data were analyzed manually by using the thematic analysis method to triangulate the result with the quantitative result. Analysis was started by transcribing notes and audio records and translating them into English by the research The interpretation was drawn triangulating both quantitative and qualitative results.

Ethiop J Health Sci.

Ethical approval: Ethical clearance was obtained from Jimma University, Institute of Health

Institutional Review Board with the number of IRB PG/101/2/2021. Study participants were informed of the objectives of the study and its method, and verbal consent was taken. For the participants who were less than eighteen years old, consent was obtained from themselves and the ascent was obtained from their partner. All of the participants' partners were greater than eighteen years old. They were informed that they have the full right to discontinue or refuse to participate at all. Data collection was anonymous, and information was preserved confidentially.

RESULTS

Socio-demographic and economic characteristics of respondents: A total of 398 married women participated in the study making a response rate of 94.3%. The majority of the participants were in the age group of 26-35 years. Less than one-third (28.6%) of the respondents were in the first quintile of the wealth index (Table 1).

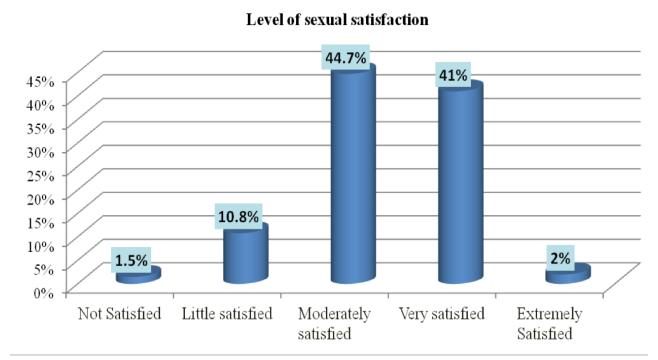


Figure 1: Distribution of level of sexual satisfaction among study participants

Ethiop J Health Sci. Vol. 33, No. 4 July 2023 16

Table 1: Distribution of socio-demographic characteristics of study participants (n=398).

Variable	Category	Frequency	Percent
	15-25	101	25.3
Age category	26-35	255	64.1
	>=36	42	10.6
Educational status of respondents	Unable to read and write	204	51.3
respondents	Able to read and write	105	26.3
	Elementary school	59	14.8
	High school	7	1.8
	Diploma and above	23	5.8
	Unable to read and write	203	51
Educational status of	Able to read and write	91	22.9
husbands	Elementary school	70	17.6
	High school	6	1.5
	Diploma and above	28	7.0
	Housewife	339	85.2
Occupational status	Merchant	18	4.5
of respondents	Daily labourer	5	1.2
	Government employee	36	9.1
	First quintile	114	28.6
Wealth status of respondents	Second quintile	84	21.1
	Third quintile	98	24.6
	Fourth quintile	102	25.6
Number of children	I have no child	33	8
	only one	87	22
	2-5	217	55
	6-10	57	14
	>=10	4	1
Duration of marriage	1-10 years	274	68.8
2 mmon or manning	11-15 years	62	15.6
	>= 15 years	62	15.6
Frequency of sexual	Never	8	2
intercourse in the last month	1-4 days	168	42.2
	•	155	39
	5-15 days		
	15-25 days	67	16.8

Prevalence of sexual satisfaction: Among the 398 women who participated in this study, 178(44.7%) and 163(41%) were moderately and very satisfied with their sexual life respectively. On the other hand, about 1.5% of the women

were not satisfied at all with their sexual life (Figure 1).

Individual characteristics of respondents: About 352 respondents had 0-10 years of age difference from their husbands. Around two

percent of the participants had identified infertility problems. Sixteen respondents (4%) chewed khat at least once a day. More than half of the respondents had poor sexual attitudes and sexual self-esteem (Figure 2).

In the qualitative finding of this study, most of the study participants reported that individual characteristics of the women and their partners can affect women's sexual satisfaction. Many of them said the age difference between husband and wife should not be more than 10 years. As the age difference became more, understanding each other can be more difficult, and they fail to agree on ideas. In addition to this, women are afraid to discuss their feelings and emotions with their husbands.

"My husband is approximately fifteen years older than me. I married him under my family pressure. I never discuss sexual issues with him; we do have sexual intercourse only at a time he wants. I do not think he remembers me while he is enjoying himself. He does not worry about my desire. He expresses his interest only. However, I never blamed him for this issue yet because I have simply accepted this as our culture though I do not have pleasure from having sexual intercourse with him at all." (Participant 5)

"I am about five years younger than my husband. Both of us had attended secondary school. We always discuss different issues which are important to our life without any worry. We love each other, and there is nothing hidden between us. I tell him what I want and he also does. We are happy with all aspects of our life including sexual life." (Participant 7)

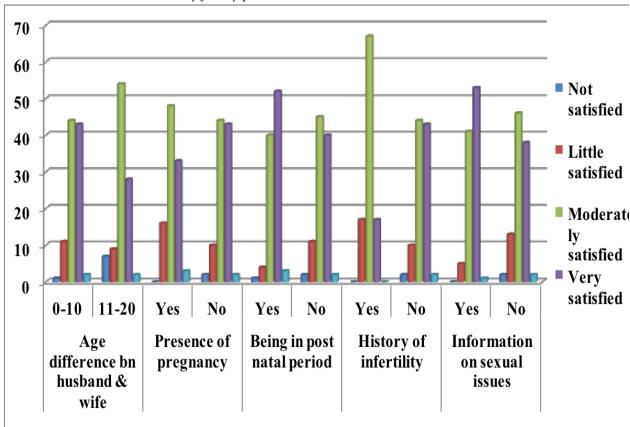


Figure 2: Individual characteristics of married women who participated in the study.

Social partner relationship and contraceptive use characteristics of study participants: About two-thirds (66.3%) and onefourth (26.9%) of the respondents had good and very good social relationships in their community respectively. Among those who had good and very good relationships, 41% and 47% of them were very satisfied with their sexual respectively. Additionally, 17.3% respondents had a social role in the community, and more than half of them were very satisfied with their sexual life (Table 2). The qualitative finding in this study is in line with this result where the majority of the participants raised ideas that support social roles to have a positive connection with sexual satisfaction. They described that social responsibility can help women to be active in all aspects of their life. As the woman participates in different social roles, she develops self-confidence, gets exposure to different types of information, boosts her ability to manage inside and outside of home responsibilities in a better way and become capacitated on the ways of expressing her idea and emotions.

"I can talk to my husband as he talks to me. As I have got experience in different training sessions, I believe I differ from my husband only with my sex. I have a social responsibility in this Kebele. I am trained in leadership as early as I took the responsibility. I have participated in different meetings and training that help me to learn many things from different people. Hence, I am not afraid to talk to my husband who is more relevant to me than anyone else. I am sure this helped me to have a satisfying sexual life." (Participant 11) "I have social responsibility. This work makes me too busy. Consequently, most of the time, I share my relatively free time which is in bed, to enjoy love with my husband. At that time, we do whatever we want to do. Even if it makes me busy, I learn a lot from this responsibility which helps me in my life. I do not want to criticize my

husband at every moment. If there is a problem, we discuss it and solve it smoothly. He understands my interest and tries to make me happy. Hence, I am happy with my sexual life." (Participant 12)

More than half (60%) of the respondents had interpersonal communication, attachment, and sexual function whereas 59% of them were very satisfied with their sexual life. Moreover, the majority of the women who had at least one child reported that this interfered with their sexual life and satisfaction. According to the qualitative finding, many of the participants complained that having many children decreases sexual desire and satisfaction. This could be because as the number of children increases. responsibilities and in-house burdens come to the women. Subsequently, the woman can become exhausted due to many activities at home and taking care of her children. This in turn can decrease her sexual desire and satisfaction (Table

"I have 5 children. I am extremely busy throughout the day. I have many activities to do at home without any rest. At night, I want to sleep. I do not want to have sexual intercourse. Following this, my husband married another younger woman, and most of the time, he spent his time with her and slept there in the night also. There is no resting and recreation time I have. In general, for the last three years, I do not have sexual satisfaction." (Participant 1)

"I am a mother of 7 children. I want to sleep with my children. My sexual desire is decreasing from time to time. I cannot tell you any tangible reason. Nevertheless, I do not want to have sexual intercourse. If I have intercourse, it must be on the need of my husband. I am not happy with that." (Participant 9)

Among the 63% of married women who used any contraceptive method, 46% were moderately satisfied with their sexual life (Table 2).

Table 2: Social relationship, partner relationship and contraceptive use characteristics and level of sexual satisfaction of married women.

Variables Categories		Not satisfied	Little satisfied	Moderately satisfied	Very satisfied	Extremely satisfied
Social relationship	Bad	0	0	1(50)	1(50)	0
•	Neither bad nor good	2 (8)	7(28)	13(52)	3(12)	0
	Good	3(1)	16(6)	133(50)	109(41)	3(1)
	Very good	1(1)	20(18.6)	31(29)	50(47)	5(4.6)
Social role	Yes	1(1.4)	1(1.4)	29(42)	36(52.2)	2(3)
	No	5(1)	42(13)	149(45)	127(39)	6(2)
Being effective in social	Yes	1(2.2)	0	13(28.3)	30(65.2)	2(4.3)
role	No	0	1(4)	16(70)	6(26)	0
Interpersonal	Poor	6 (4)	31 (19)	100 (62)	23 (14)	1 (1)
communication with	Good	0	12 (5)	78 (33)	140 (59)	7 (3)
partner						
Sexual attachment with a	Poor	5 (3)	27 (16)	87 (51)	47 (28)	3 (2)
partner	Good	1(0.4)	16 (7)	91 (40)	116 (51)	5 (2)
Sexual Function with a	Poor	6 (3)	32 (17)	98 (54)	45 (25)	2(1)
partner	Good	0	11 (5)	80 (37)	118 (55)	6 (3)
Sexual self-confidence	Poor	6 (3)	35 (19)	108 (58)	36 (19)	2 (1)
with partner	Good	0	8 (4)	70 (33)	127 (60)	6 (3)
Sexual attitude with	Poor	6 (3)	35 (17)	109 (52)	56 (27)	3 (1)
partner	Good	0	8 (4)	69 (36.5)	107 (56.6)	5 (3)
Sexual self-esteem with	Poor	6 (3)	35 (17)	107 (53)	50 (25)	3 (2)
partner	Good	0	8 (4)	71 (36)	113 (57)	5 (3)
Use of contraceptive	Yes	4(2)	16(6)	116(46)	112(44)	4(2)
_	No	2(1)	27(18)	62(42)	51(35)	4(3)

Cultural characteristics of respondents: More than one-third (32%) of the participants were married at less than 18 years of age, and only 27% of them were very satisfied with their sexual life. The majority of the respondents were circumcised among which 46.7% and 37, 7% were moderately and very satisfied respectively (Figure 3). In the qualitative finding, cultural practices such as female genital mutilation, marriage by family pressure, and early marriage were among the main issues raised repeatedly by participants as the reasons for decreasing sexual satisfaction among married women.

"I was circumcised. Currently, we have two children with my husband. Nonetheless, I am not happy with my sexual life throughout this movement in marriage. I feel pain during sexual intercourse. I usually worry about my life rather than feeling happy during intercourse." (Participant 2)

"I was married by family choice and their pressure. I didn't know my husband previously/before marriage. I have never been in love with him in my life. I cannot sense anything during intercourse. Because of this, I am not happy in my life at all, not only in my sexual life." (Participant 8)

"I was married at 17 years of age. During sexual intercourse, I always feel severe pain. Usually at night, I cry and I have no sexual desire. I have told my problem to my husband several times. However, he ignored my words as he thinks that I am cheating him. After I gave birth to my first child, there is some improvement. Though, I am not satisfied with my sexual life." (Participant 6)

Ethiop J Health Sci. Vol. 33, No. 4 July 2023 16

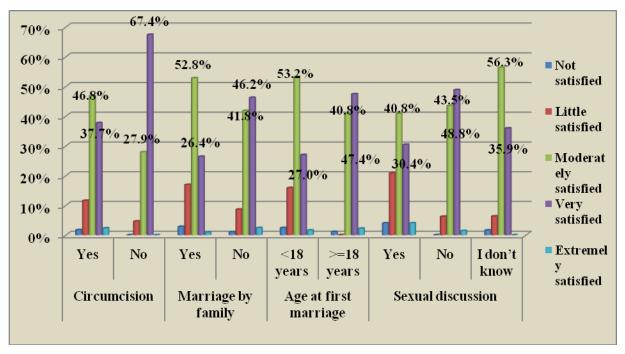


Figure 3: Cultural characteristics and the level of sexual satisfaction of married women.

Factors associated with sexual satisfaction: According to the univariable ordinal logistic result, the age of respondents, educational status of respondents and their husbands, occupation, being in the postnatal period, having information on sexuality, being circumcised, early marriage, marriage by family pressure, age at first marriage, duration of the marriage, carrying out social responsibility, use of contraceptives, sexual selfesteem, sexual-attitude, sexual self-confidence, function. sexual sexual attachment communication with a partner were identified as candidate variables. In multivariable ordinal logistic regression analysis, the educational status of the respondents, having social responsibility/role, and poor sexual attitude were significantly associated with the level of sexual satisfaction among married women in different directions of association.

Accordingly, the odds of moderate sexual satisfaction among married women who had attended elementary school education was 99.9% times [AOR=0.1, 95% CI:(0.0,0.4)] less likely compared to those who had a diploma and above educational level. On the other hand, the odds of moderate sexual satisfaction among married women who had social responsibility was 19 times [AOR=19.3, 95% CI:(1.8, 28.3)] more likely compared to married women who had no

social responsibility. Furthermore, the odds of extreme sexual satisfaction among married women who had poor sexual attitudes were 97% times [AOR=0.1, 95% CI: (0.0, 0.3)] less likely compared to those women who had good sexual attitudes (Table 3).

The qualitative finding shows that many of the participants said that discussing sexual issues with their husbands, self-confidence of women, and good sexual attitude is important for women to have sexual satisfaction. If the woman follows only her husband's interest, she is never satisfied with her sexual life.

"I was married three years ago. I believe that having sexual intercourse can bring happiness to my life. It helps me to have a good relationship with my husband. I am satisfied with my sexual life because as I understand my husband's needs and feelings, he also understands mine." (Participant 30)

"I know that sexual intercourse has advantages to my life. It is the way of getting a child. It helps to decrease stress and makes me happy. It increases the bond between me and my husband. Hence, it is very important for our futurity and the sustainability of our marriage". Believing in this way, I am happy with my sexual life." (Participant 10)

Table 3: multivariable ordinal logistic regression analysis result showing factors associated with the level of sexual satisfaction.

Variable and	Level of sexual satisfaction				COR (95%	AOR (95%	
Category	Not	Little	Moderate	Very	Extreme	CI)	CI)
	(%)	(%)	(%)	(%)	(%)		
Educational status							
of respondents							
Unable to read and write	5(2.5)	25(12.3)	100(49)	72(35.3)	2(0.9)	0.2(0.1, 0.4)	0.1(0.0,7)
Read and write	0	9(8.6)	50(47.6)	45(42.9)	1(0.9)	0.2(0.1, 0.5)	0.01(0.0,6)
Elementary	1(1.7)	7(11.9)	22(37.3)	25(42.4)	4(6.8)	0.3(0.1, 0.7)	$0.1(0.0,0.4)^*$
High school	0	1(14.3)	3(42.9)	3(42.9)	0	0.2(0.1,1.0)	0.2(0.1,1.0)
≥Diploma	0	1(4.3)	3(13)	18(78.3)	1(4.3)	1	1
Social responsibility							
Yes	1(1.5)	1(1.5)	29(42)	36(52.2	2(2.9)	5.9 (2, 18.2)	19.3(1.8,28.3) *
No	5(1.5)	42(12.8)	149(45.3)	127(38.6)	6(1.8)	1	1
Communication with							
partner							
Poor	6(4)	31(19)	100(62)	23(14)	1(1)	0.12(0.1,0.2	3.7(0.2,85)
Good	0	12 (5)	78(33)	140(59)	7(3)	1	1
Sexual attitude							
Poor	6(3%)	35(17)	109(52)	56(27)	3(1)	0.26(0.2,0.4	$0.1(0.0,0.3)^*$
Good	0	8(4)	69(37)	107(57)	5(2)	1	1

^{*} Statically significance at p-value < 0.05

Ethiop J Health Sci.

DISCUSSION

This study identified the level of sexual satisfaction and its associated factors among married women in the Tiro-Afeta District. Sexual satisfaction is crucial for a strong and stable marital relationship as well as for the mental health of women (6,29,30). However, it can be affected by different factors such as the interaction of biotic, psychosomatic, communal, financial, political, traditional, moral, historical, spiritual, and mystical features and local factors which include cultural and social aspects of couples (28,31,32).

Level of sexual satisfaction: The magnitude of moderately sexually satisfied (44.7%, 95% CI: 43.2,45.5) married women in this study is relatively higher as compared with study findings conducted in Nigeria (42%) and Ghana (34%) (12, 33). These differences might be because of the difference in the tools used to assess the magnitude of sexual satisfaction. Moreover, differences in the year of study can also create discrepancies among the results as the ability of

the women to talk about sexuality and report on related issues can be improved from time to time due to increasing accessibility of the information on the subject.

However, sexual satisfaction in this study is relatively lower than the study findings from Iran (57.8%), China (63%), Germany (57%), and Chile (66%) (13, 27, 34, 35). Such considerable differences might be a result of sociocultural differences and differences in accessing sexuality information since all of those studies were conducted in developed countries. Additionally, unlike this study, many of those studies were conducted in institutions and among educated participants which shows that there is variation in educational status among study participants. Moreover, data were collected by self-a administered method in those studies which is a better approach to increase the true report of such a sensitive issue by respondents. In the current study, there may be under-reporting from the presence of cultural sensitivity; it is taboo to express sexual feelings, especially by women in Ethiopia (36,37).

A study conducted among married women in Northern Ethiopia also reported higher (50.4%) sexual satisfaction than the finding of the current study. This lower result might relate to the sociocultural difference between the study areas. In the current study area, khat chewing and polygamy are more common which is not common in the northern part of Ethiopia (38). Khat-chewing and polygamy are among the common factors which can reduce sexual desire and satisfaction by decreasing couples' relationships(39, 40).

Factors associated with sexual satisfaction: This study identified three variables that are statically significantly associated with the level of sexual satisfaction among married women. Accordingly, the educational level of the respondents was significantly associated with the level of sexual satisfaction. This finding is similar to a previous study conducted in Pakistan which explains that education equips a woman to deal with her sexuality in a better way leading to sexual satisfaction in a relationship. Education provides women with a chance of comprehending different aspects of their sexual and reproductive life thereby increasing their sexual satisfaction (4). Furthermore, studies conducted in Iran at different times showed that as the level of education increases, the rate of sexual pleasure also increases. It was also identified that women who attended university education expressed more sexual satisfaction than illiterate women (6,27). This finding can be due to the fact that, as the educational level of women increases, knowledge of sexuality can increase, sexual selfconfidence grows, and sexual self-esteem is enhanced from better access to information. Parallelly, the level of understanding of different aspects of reproductive and sexual health can increase (41). In addition, as the educational level of a woman increases, she can easily communicate with her partner and can have a good interpersonal relationship. In the qualitative study, most of the participants frequently explained that women's education has crucial role to have sexual satisfaction. According to the respondents, uneducated and less educated women do not speak out about their sexual needs and feelings to their partners.

"I had completed elementary school. I was married to a man whom I love by my interest.

During sexual intercourse, I was feeling high pain. I went to my nearby health facility and they gave me some useful advice. I did what they told me. After that, the pain is decreased. Currently, I am having sexual pleasure." (Participant 4)

Furthermore. respondents participated in social activities, a social role, and effective in social roles were more satisfied with their sexual life. Similarly, a study conducted in the United States of America found that having a satisfactory sexual life needs the skill of interpersonal communication, conflict resolution, and social interaction. These skills help the woman to develop self-esteem, self-confidence, and self-concept which can guide her to be happy in her sexual life (25). Sexual satisfaction and having social responsibility have a direct relationship because participating in social activities contribute to the improvement of women's lives in many aspects as they have exposure to different source which can help them to have good life skill. They can get an improved ability to manage challenges and better interpersonal communication skills which helps to discuss sexual issues at a different level and be sexually satisfied.

In this study, sexual attitude had a significant association with the sexual satisfaction of married women. Similar with this finding, in a study conducted in Iran, women with good attitudes toward sexual activity were inclined experience more sexual satisfaction for the reason that a good sexual attitude can increase sexual behaviors, sexual frequency, and ability to deal with the sexual dysfunction of their partners (42). In the same way, a study conducted in the United States of America was in line with the current result showing good sexual attitude results in a better level of sexual pleasure, self-reliance in a sexual relationship, sexual ease, and sexual success that has a strong relation with sexual satisfaction (43). Sexual satisfaction and good sexual attitude can have an association because sexual satisfaction necessitates physical and mental readiness (44). Among the dimensions of mental preparedness, having a positive attitude toward sexuality is the most important one. Women who had very narrowly defined social roles (high satisfaction/high activity women) reported high satisfaction and high activity, as they can successfully fulfill these social roles.

In conclusion, less than half of married women were moderately satisfied whereas few were not satisfied at all with their sexual life. The qualitative finding showed that the majority of women engaged in sexual intercourse for the satisfaction of their partners even without their needs. Having children, more than ten years of the age difference between the couples. circumcision, early, and family-imposed marriage decrease sexual satisfaction while participation in community roles increases the sexual satisfaction of married women. It is recommended to consider sexual satisfaction as one of the public health importance. Also, the authors recommended sexual education intervention in the area particularly, on pre-marriage and within-marriage counseling.

ACKNOWLEDGMENT

The authors thank the study participants for participating in this study and Jimma University for the financial support.

REFERENCES

- 1. Lee CE. Body image and relationship satisfaction among couples: The role of perceived partner appearance evaluations and sexual satisfaction. 2016.
- 2. LAWRANCE KA, Byers ES. Sexual satisfaction in long-term heterosexual relationships: The interpersonal exchange model of sexual satisfaction. *Personal relationships*. 1995;2(4):267-85.
- 3. World Health Organization. Measuring sexual health: Conceptual and practical considerations and related indicators. World Health Organization; 2010.
- 4. Bilal A, Rasool S. Marital satisfaction and satisfaction with life: Mediating role of sexual satisfaction in married women. *Journal of Psychosexual Health*. 2020;2(1):77-86.
- 5. Hajivosough N-S, Tavakolizadeh J, Rajayi A, Atarodi A. The Effect of Cognitive-Behavioral Teaching on Improvement of Women's Sexual Function with Hypoactive Sexual Desire Disorder. *Zahedan Journal of Research in Medical Sciences*. 2012;14(10):100-2.

- 6. Ziaee T, Jannati Y, Mobasheri E, Taghavi T, Abdollahi H, Modanloo M, et al. The relationship between marital and sexual satisfaction among married women employees at Golestan University of Medical Sciences, Iran. *Iranian journal of psychiatry and behavioral sciences*. 2014;8(2):44.
- 7. Tavakol Z, Nikbakht Nasrabadi A, Behboodi Moghadam Z, Salehiniya H, Rezaei E. A review of the factors associated with marital satisfaction. *Galen Medical Journal*. 2017;6(3).
- 8. Nikbina M, Afshari P. The Sexual Satisfaction and Related Factors in Ahvazi Women in 2015. *Shiraz E-Medical Journal*. 2019;20(6).
- 9. RAMEZANI TF, Farahmand M, Mehrabi Y, MALEKAFZALI H, Abedini M. Prevalence of female sexual dysfunction and its correlated factors: a population based study. 2012.
- 10. Lee DM, Nazroo J, O'Connor DB, Blake M, Pendleton N. Sexual health and well-being among older men and women in England: Findings from the English Longitudinal Study of Ageing. Archives of sexual behavior. 2016;45(1):133-44.
- 11. Owiredu WK, Owusu AO, Amidu N, Quaye L, Gyasi-Sarpong CK, Dapare PP, et al. Sexual dysfunction and sexual quality of life among the physically challenged in the Kumasi metropolis, Ghana. *Health and quality of life outcomes*. 2015;13(1):1-8.
- 12. Omotosho R. Sexual satisfaction and associated individual factors among midlife and older people in Ile-Ife, Southwest Nigeria: implications for sexual and reproductive health. *International Journal of Reproduction, Contraception, Obstetrics and Gynecology*.9(10):4046.
- 13. Ji F, Jiang D, Lin X, Zhang W, Zheng W, Cheng C, et al. Sexual life satisfaction and its associated socio-demographic and workplace factors among Chinese female nurses of tertiary general hospitals. *Oncotarget*. 2017;8(33):54472.
- 14. Zegeye B, Woldeamanuel GG, Negash W, Shibre G. Sexual Satisfaction and Its Associated Factors among Married Women in Northern Ethiopia. *Ethiopian journal of health sciences*. 2020;30(2).

- 15. World Health Organization. The WHO Strategic Approach to strengthening sexual and reproductive health policies and programmes. World Health Organization; 2007.
- 16. Europe W. Action Plan for Sexual and Reproductive Health: Towards achieving the 2030 agenda for sustainable development in Europe-Leaving no one behind. 2016.
- 17. WHO WHO. Developing sexual health programmes: a framework for action. World Health Organization; 2010.
- 18. 1Mengistu Asnake Kibret. Sexual and reproductive health National guidelines, documents Ethiopia map. https://www.gfmerch/SRH-Course-2010/national-guidelines/Ethiopiahtm. 2010.
- 19. DeLamater JD, Sill M. Sexual desire in later life. *Journal of sex research*. 2005;42(2):138-49.
- 20. Fisher TD, Davis CM, Yarber WL. Handbook of sexuality-related measures: *Routledge*; 2013.
- 21. Brouillard P, Štulhofer A, Buško V. The New Sexual Satisfaction Scale and Its Short Form. Handbook of Sexuality-Related Measures: Routledge, *Taylor & Francis Group*; 2019. p. 496-9.
- 22. Rosenberg M. Society and the adolescent self-image: *Princeton university press*; 2015.
- 23. Rashidian M, Hussain R, Minichiello V. 'My culture haunts me no matter where I go': Iranian-American women discussing sexual and acculturation experiences. *Culture, health & sexuality*. 2013;15(7):866-77.
- 24. Mahmoud MIH. Effect of female genital mutilation on female sexual function, Alexandria, Egypt. *Alexandria Journal of Medicine*. 2016;52(1):55-9.
- 25. Yoo H, Bartle-Haring S, Day RD, Gangamma R. Couple communication, emotional and sexual intimacy, and relationship satisfaction. *Journal of sex & marital therapy*. 2014;40(4):275-93.
- 26. Ziherl S, Masten R. Differences in predictors of sexual satisfaction and in sexual satisfaction between female and male university students in Slovenia. *Psychiatria Danubina*. 2010;22(3):425-9.
- 27. Amiri M, Khosravi A, Nouri M, Ahmadianfar F, Kebria MH, Raei M. Sexual satisfaction

- and related factors among iranian married women, 2017. *Malaysian Journal of Medicine and Health Sciences*. 2020;16(4):29-33.
- 28. Liao L-M, Conway GS, Ismail-Pratt I, Bikoo M, Creighton SM. Emotional and sexual wellness and quality of life in women with Rokitansky syndrome. *American journal of obstetrics and gynecology*. 2011;205(2):117. e1-. e6.
- 29. Effati-Daryani F, Jahanfar S, Mohammadi A, Zarei S, Mirghafourvand M. The relationship between sexual function and mental health in Iranian pregnant women during the COVID-19 pandemic. *BMC pregnancy and childbirth*. 2021;21(1):1-8.
- 30. Shakerian A, Nazari A-M, Masoomi M, Ebrahimi P, Danai S. Inspecting the relationship between sexual satisfaction and marital problems of divorce-asking women in Sanandaj City family courts. *Procedia-Social and Behavioral Sciences*. 2014;114:327-33.
- 31. Nourani S, Jonaidy E, Shakeri MT, Mokhber N. Sexual satisfaction in fertile and infertile women attending state clinics in Mashad. *Journal of Reproduction & Infertility*. 2010;10(4).
- 32. Gheshlaghi F, Dorvashi G, Aran F, Shafiei F, Najafabadi GM. The study of sexual satisfaction in Iranian women applying for divorce. *International journal of fertility & sterility*. 2014;8(3):281.
- 33. Amidu N, Owiredu WK, Gyasi-Sarpong CK, Woode E, Quaye L. Sexual dysfunction among married couples living in Kumasi metropolis, Ghana. *BMC urology*. 2011;11(1):1-7.
- 34. Velten J, Margraf J. Satisfaction guaranteed? How individual, partner, and relationship factors impact sexual satisfaction within partnerships. *PloS one*. 2017;12(2):e0172855.
- 35. Salazar-Molina A, Klijn TP, Delgado JB. Sexual satisfaction in couples in the male and female climacteric stage. *Cadernos de saude publica*. 2015;31:311-20.
- 36. Kebede MT, Hilden PK, Middelthon A-L. Negotiated silence: the management of the self as a moral subject in young Ethiopian women's discourse about sexuality. *Sex Education*. 2014;14(6):666-78.

- 37. Ephrem B, White AM. Agency and expression despite repression: A comparative study of five Ethiopian lesbians. *Journal of lesbian studies*. 2011;15(2):226-46.
- 38. Demographic CE. Health Survey-2011. Central Statistical Agency Addis Ababa. Ethiopia ICF International Calverton, Maryland, USA. 2012. 2016.
- 39. Mohd Razif NH. "Halal" Intimacy: Love, Marriage and Polygamy in Contemporary Malaysia: *University of Cambridge*; 2017.
- 40. Mwenda J, Arimi M, Kyama M, Langat D. Effects of khat (Catha edulis) consumption on reproductive functions: a review. *East African medical journal*. 2003;80(6):318-23.
- 41. Pourmarzi D, Rimaz S. Sexual and reproductive health educational needs in engaged couples in Tehran in 2010. *Sexuality Research and Social Policy*. 2014;11(3):225-32.

- 42. Soltani F, Azizi R, Sourinegad H, Shayan A, Mohammadi Y, Khodakarami BJBR, et al. Sexual knowledge and attitude as predictors of female sexual satisfaction. 2017;4(12):1874-84.
- 43. Flynn KE, Lin L, Bruner DW, Cyranowski JM, Hahn EA, Jeffery DD, et al. Sexual satisfaction and the importance of sexual health to quality of life throughout the life course of US adults. 2016;13(11):1642-50.
- 44. Chartier KJ. Evaluating the relationship between women's sexual desire and satisfaction from a biopsychosocial perspective: *Utah State University*; 2009.