Comparative Evaluation of Railway Ballast Degradation

*Ashiru Mohammed, Yusuf D. Amartey, Abdulfatai A. Murana and Adamu Lawan Department of Civil Engineering, Ahmadu Bello University, Zaria, Nigeria {mohammeda|adamulawan}@abu.edu.ng|dadaamartey@yahoo.co.uk|fatinoyi2007@gmail.com

ORIGINAL RESEARCH ARTICLE

Received: 11-DEC-2021; Reviewed: 27-JAN-2022; Accepted: 06-MAR-2022 http://dx.doi.org/10.46792/fuoyejet.v7i1.751

Abstract- Ballast bed is one of the most important components of ballasted railway track system. Over a period of service, it undergoes axial deformation due to the accumulation of train cyclic loading. However, there has not been a universally accepted method of evaluating ballast degradation, hence, this study focused on comparing two most common methods namely; Marsal breakage ratio (B_g) and fouling index (FI). The degraded ballast material was prepared using Los Angeles abrasion (LAA) method at an interval of 250 turns of the LAA test drum, from the fresh ballast to degraded ballast at 2000 turns of the LAA test drum. Series of sieve analysis were conducted and the changes in ballast gradations were evaluated. A strong correlation was observed between the results obtained using the two approaches with a coefficient of determination of 99.24%. Based on the results obtained from the ballast degradation analysis both Marsal's breakage ratio and the fouling index can be used for the evaluation of ballast degradation. However, Marsal's breakage index is recommended due to its ability to give the breakdown of the particle size variations.

Keywords- Ballast degradation, breakage ratio, fouling, gradations, Los Angeles Abrasion

____ 🌢

1 INTRODUCTION

The structural performance of traditional railway tracks is profoundly affected by the level of degradation of the ballast particles through attrition and breakage during service operations. Ballast is an essential component of ballasted railway track substructure whose deterioration leads to failure of the track system (Ngo and Indraratna, 2016). Ballast is made up of non-cohesive granular material that is angular in shape and uniformly graded. It is usually placed under and between the sleepers, to provide stability for the sleepers and transfer stresses from the sleepers bearing area to the surface of the supporting ground as well as provide rapid drainage for the ballasted rail track (Lu and McDowell, 2010). It provides stability, resilience, and distribution of stress from the track superstructure to its substructure (Anbazhagan et al., 2012; Danesh et al., 2018a, 2018b; Ngo et al., 2014; Selig, 1994).

For a ballast layer to perform its designed function properly, it must be free from any form of deformations and the voids between its aggregate particles must be clean in order to drain water at any point in time. Ballast degrades due to the accumulation of traffic loadings and maintenance activities. Although, the attrition of angular asperities of ballast particles begins at the construction stage due to tamping which produce pulverized ballast particles. This continues after the railway is open to traffic and subjected to environmental conditions that cause ballast degradation and fouling of the ballast voids (Ionescu, 2004).

*Corresponding Author

Section E- CIVIL ENGINEERING & RELATED SCIENCES Can be cited as:

Mohammed A., Amartey Y.D., Murana A.A., Lawan A. (2022): Comparative Evaluation of Railway Ballast Degradation, *FUOYE Journal of Engineering and Technology* (FUOYEJET), 7(1), 90-95. http://dx.doi.org/10.46792/fuoyejet.v7i1.751 This leads to the rearrangement of the particles and reduction in the volume of voids, hence resulting in settlement of the rail track system (Boler *et al.*, 2012). Fouling refers to the situation in which the voids in the unbound granular layer of the railroad ballast are filled with ballast aggregate broken particles and/or other fouling agents e.g., such as coal dust from coal trains wagon spillage and intrusion of subgrade soil (Qian *et al.*, 2017). Fouling is one of the fundamental factors that affect the performance of the railroad; it is associated with poor drainage and reduces the lateral stability of the rail track system.

The Association of American Railroads (AAR) conducted a field study to assess railway ballast fouling using petrographic assessment method and reported that ballast particles breakage contributed about 75-90% of the fouling material after transporting 300 million gross tonnes (Chrismer, 1990). Similarly, Selig and Waters (1994) stated that ballast particles degradation contributes largely to the fouling of the railway ballast layer by an approximate percentage of 76. However, to assess the behaviour of ballast bed associated with degradation, particle to particle attrition of angular asperities and breakage, a considerable number of experimental studies have been carried out by numerous researchers to generate deteriorated ballast materials from ballast degradation processes in the laboratory (Qian *et al.*, 2014).

Such experiments used standard empirical methods such as the Los Angeles abrasion (LAA) test, micro-Deval abrasion test, Deval abrasion test, mill abrasion test, aggregate crushing test, and impact load test to assess ballast degradation. Researchers (Aursudkij, 2007; Lim, 2004; McDowell *et al.*, 2005; Nålsund *et al.*, 2013; Qian *et al.*, 2014; 2017) reported that the LAA test method correlates well with the real situation in the field, better than all the other test methods. However, the study of ballast degradation has been very complex and to date, there has not been a single method that is universally accepted to quantify ballast degradation. Hence, in an attempt to adequately quantify the degradation of ballast, this work compares two most common methods used for evaluation of ballast degradation; Fouling index (FI) and Marsal's breakage ratio (B_a).

2 MATERIAL AND METHODS

2.1 MATERIAL AND SAMPLE PREPARATION

The ballast material used for this study was 100% crushed granite and the different aggregate sizes were carefully selected, washed with clean water, oven-dried at a temperature of 110°C, and air-dried at room temperature. It is well-known that the new Nigerian standard gauge rail line is designed and constructed by Chinese companies. Hence, the sample was prepared by proportioning the aggregates as per People's Republic of China Railway Industry-standard gradation (TB/T 2328.14-2008) requirements as shown in Figure 1.

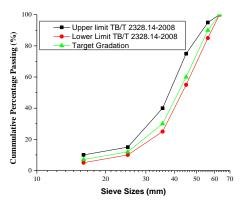


Fig. 1: Gradation of crushed granite ballast material (TB/T 2328.14-2008, 2008)

2.2 METHODS

This study was purely experimental and the methods employed are as highlighted in the following subsections. During testing, strict quality control and quality assurance measures specified by the relevant standard codes of practice were followed to obtain realistic and reliable results.

2.2.1 Ballast Material Characterisation

The sourced ballast material was characterized in terms of their physical and mechanical properties in the laboratories in accordance with the relevant codes of practice. The tests carried out include specific gravity (ASTM C128 – 15, 2015), Abrasion test (ASTM C535, 2012), crushing test (ASTM D5731, 2002), impact test (BS EN 1097-2) and water absorption test (BS EN 1097-2, 2020). The aforementioned tests were conducted to determine the suitability of aggregates for use as ballast materials.

2.2.2 Ballast Degradation

Los Angeles abrasion test was used to assess the wearing resistance and strength properties of granular materials. In this study, the Los Angeles abrasion (LAA) test was conducted to produce the deteriorated ballast in accordance with ASTM C535 (2009) in which 10 kilograms of clean ballast materials and 12 number steel balls were placed in the LAA drum. The drum was set to rotate at an average speed of 33 revolutions per minute, and the test was conducted eight times repeatedly on each sample at an interval of 250 turns of LAA test drum. Afterward, the drum was allowed to stand still for some minutes to let the dust settle before the evacuation of the material. The tested materials were sieved and cleaned thoroughly to collect dust and fine material using a sieve shaker. Material passing each sieve was collected and recorded.

2.2.3 Ballast Degradation Evaluation

Different methods were used in this study to quantify the ballast degradation namely Marsal's breakage ratio (B_g) , LAA value and Fouling index (FI).

A. Marsal's Breakage Ratio

Marsal's breakage ratio (B_g), as proposed by Marsal (1967) is determined as the summation of positive values of the difference in percentage by mass of total material retained on the same sieve size after the test. The differences in percentage retained on each sieve (ΔW_k) was determined as follows;

$$\Delta W_k = W_{ki} - W_{kf} \tag{1}$$

Where W_{ki} and W_{kf} are the percentages by mass retained on sieve with size *k* before and after the test respectively. Marsal's breakage ratio (B_g) was adopted for this study because of its simplicity and accuracy (Indraratna and Salim, 2002).

B. LAA Value

The LAA value is the ratio by mass of material passing sieve 1.7mm to the overall mass of the sample, as expressed in Eq. (2).

$$LAA \, Value = \frac{W_i}{W_{total}} \tag{2}$$

 W_i is the Mass of ballast sample passing sieve size 1.7 mm and W_{total} is the total mass of the sample.

C. Fouling Index (FI)

The commonly used Fouling indices are the fouling index (FI) proposed by Selig and Waters (1994), and the void contamination index proposed by Feldman and Nissen (2002). However, the void contamination index is usually used when the fouling agents are of different material with the ballast. Hence, in this study fouling index by Selig and Waters was adopted because the ballast and fouling material are the same. The fouling index (FI) is express as the summation of ballast material passing sieve No. 4 and No. 200 in percentage by mass, as shown in Eq. (3).

$$FI = P_{0.075} + P_{4.75} \tag{3}$$

 $P_{0.075}$ and $P_{4.75}$; are the percentages by weight of ballast samples passing sieves with sizes 0.075 mm, and 4.75mm respectively.

Eq. (3) was derived based on the fact that most North American railway systems use gradations with particle sizes varying from 4.75 mm to 51 mm. However, Eq. 3 can be modified to suit the railway's ballast gradation requirement of one's country of residence (Anbazhagan et al., 2012; Ionescu, 2004). Therefore, the fouling index for the People's Republic of China Railway Industrystandard gradation (TB/T 2140-2008) requirement for a new track system, with a minimum particle size of 12.5mm can be estimated using Eq. (4). Although, the least sieve size for TB/T 2140-2008 gradation is 12.5mm but considering the aggregate range of size 4.75 mm to 12.5 mm is wide and may have proper permeability and bearing capacity. Therefore, the fouling index for TB/T 2140-2008 ballast is taken as the summation of ballast material passing sieve with size 9.5mm and 0.075mm in percentage by mass of the samples.

$$FI = P_{0.075} + P_{9.5} \tag{4}$$

 $P_{0.075}$ and $P_{9.5}$; are the percentages by weight of ballast samples passing sieves with sizes 0.075 mm, and 9.5 mm, respectively.

3 RESULTS AND DISCUSSION 3.1 BALLAST MATERIAL CHARACTERISATION

The results for the preliminary tests conducted and the standards used on the ballast material are as presented in Table 1. The results show that the aggregates satisfied all the specified requirements, therefore the aggregates are suitable for use as ballast material.

3.2 BALLAST DEGRADATION

The results for the sieve analysis after each of the series of LA abrasion tests are as presented in Figure 2. The results show the degradation trends in terms of change in initial particles size distribution curves. It can be observed that with an increase in the number of LAA test drum cycles the gradation kept changing to well-graded. The change in the initial sample gradation is attributed to the breakage and smoothening of the larger particles to smaller ones. The degree of the ballast degradation is as estimated below using the approaches mentioned in Section 2.2.3.

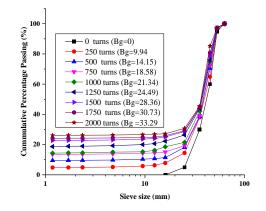


Fig. 2: Gradation changes of ballast specimen after LAA test

3.2.1 Breakage Ratio

The results for the breakage ratio obtained after the series of the LAA tests are presented in Figure 3. The ballast degradation was evaluated based on Marsal's breakage ratio (B_a) . It is clearly shown that with an increase in the number of LAA drum turns, the breakage ratio (B_a) values increased. The increase in breakage ratio can be attributed to the breakage and splitting of larger particles into smaller particles which become rounded due to the abrading of the particles' sharp edges with an increase in the number of LAA drum turns. This consequently decreases the ballast shear strength, particle to particle interlock, and drainage capacity and increased axial deformation of the ballast layer. Therefore, ballast degradation in the field is attributed primarily to the breakage of sharp corners during service. This agrees with the works of Indraratna et al. (2014), Indraratna et al. (2013), and Qian et al. (2017).

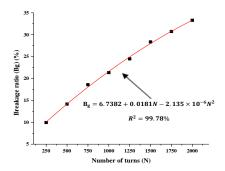


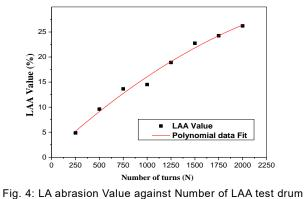
Fig. 3: Breakage ratio values Against Number of LA abrasion tests

Table 1. Results of Preliminary Tests conducted on Ballast Aggregates

Table 1. Results of Freiminary rests conducted on Banastriggregates		
Code Used	Test Result	Code Limit
BS 812 Part 112	21.0	Max. 25
BS 812 Part 111	20.6	Max. 25
ASTM C127	2.66	2.55 – 2.75
ASTM C127	1512	>1450
ASTM C535	14.52	20
	Code Used BS 812 Part 112 BS 812 Part 111 ASTM C127 ASTM C127	Code Used Test Result BS 812 Part 112 21.0 BS 812 Part 111 20.6 ASTM C127 2.66 ASTM C127 1512

3.2.2 LAA Value

The results for the LAA value test are presented in Figure 4. It can be observed that with an increase in LAA test drum turns, the LAA value increased. The increase in the LAA value is attributed to the continuous wearing of ballast particles surface and breakage of the sharp edges of the aggregates. The LAA value indicates the percentage of fines produced through the particles' attrition, hence the value will aid in evaluating the percentage reduction void. Reduction in percentage of voids has an adverse effect on the ballast bed drainage capacity.



turns

3.2.3 Relationship between Ballast Degradation and LAA Value

Figure 5 presents the relationship between the ballast degradation index in terms of Marsal's breakage ratio (B_g) values and LAA value. It can be observed that the two quantities are proportional to each other and are perfectly correlated with a coefficient of correlation of 99.02%. Hence, it can be said that ballast degradation can be estimated from the LAA value of the ballast sample.

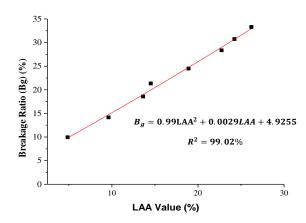


Fig. 5: Breakage index values Against LA abrasion Value

3.2.4 Fouling Index

The fouling index values obtained are as presented in Figure 6. It can be observed that with an increase in the number of LAA drum turns, the fouling index increased. The increase in fouling index is due to continuous abrading of the sharp edges, breakage of the ballast particle and consequently, changes in the ballast initial gradations (degradation) of the ballast samples. Figure 7 shows the relationship between the fouling index and breakage ratio. A strong correlation with coefficient of determination (R^2) of 99.24% can be observed between the two parameters. Hence, it is a clear indication that the two indices can be used to quantify ballast degradation.

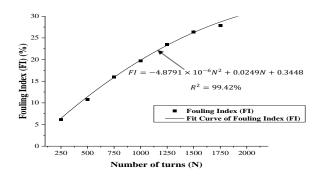


Fig. 6: Fouling Index (FI) against the number of turns of LAA test drum.

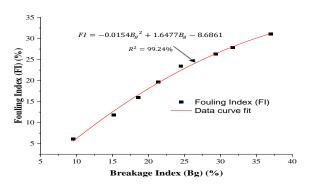


Fig. 7: Relationship between fouling index and breakage index

3.2.5 Relationship between fouling index and LAA Value

The relationship between fouling index (FI) and LAA Value is as presented in Figure 8, it can be observed that the two quantities are proportional to each other and are perfectly correlated with a coefficient of correlation of 99.02%. Hence, it can be said that ballast degradation can be estimated from the LAA value of the ballast sample.

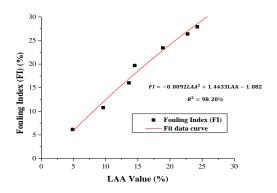


Fig. 8: Relationship between fouling index and LAA Value

4 CONCLUSION

This paper presents an experimental study on railway ballast degradation evaluation. The ballast particle gradations were analysed during the degradation process, from 0-2000 turns at intervals of 250 turns of the LA abrasion test drum. Series of sieve analysis were conducted and the changes in ballast gradations were evaluated.

At the end of the experiment, the following conclusions were drawn: the preliminary test results showed that the material satisfied all the relevant code requirements and hence, the material is suitable for use as ballast material. The ballast degradation in terms of breakage ratio (B_g) , the fouling index and LAA values increased with an increase in the number of LA abrasion drum turns. The increase in the ballast degradation is attributed to the chopping off of sharp edges, surface abrasion, and breakage of larger particles into smaller sizes.

Also, a relationship between ballast degradation and LAA values was developed and it was found to follow a polynomial with a correlation coefficient of 99.02%. The relationship between the ballast degradation index and LAA value can be used to quantify the ballast degradation level from the LAA value of the ballast sample. Lastly, based on results obtained from the ballast degradation analysis, both Marsal's breakage index and the fouling index can be used for the evaluation of ballast degradation. However, Marsal's breakage index is recommended due to its ability to give the breakdown of the particle sizes variations.

REFERENCES

- Anbazhagan P., Bharatha T., and Amarajeevi G. (2012). Study of ballast fouling in railway track formations. *Indian Geotechnical Journal*, 42(2), 87-99.
- ASTM C535-09 (2009). Standard Test Method for Resistance to Degradation of Large Size Coarse Aggregate by Abrasion and Impact in the Los Angeles Machine: Conshohoken, PA: ASTM.
- ASTM C127. (2015). Standard Test Method for Relative Density (Specific Gravity) and Absorption of Coarse Aggregate, ASTM International, West Conshohocken, PA.
- Aursudkij B. (2007). A laboratory study of railway ballast behaviour under traffic loading and tamping maintenance. University of Nottingham.
- Boler H., Wnek, M., and Tutumluer, E. (2012). Establishing linkages between ballast degradation and imaging based aggregate particle shape, texture and angularity indices. Paper presented at the 2nd International Conference on Transportation Geotechnics, ICTG 2012.
- British Standard Institution. (1990) BS 812-110: Testing aggregates Methods for determination of aggregate crushing value (ACV).
- British Standard Institution. (1990) BS 812-112: Testing aggregates Method for determination of aggregate impact value (AIV).
- Chrismer S. M. (1990). Track surfacing with conventional tamping and stone injection (NO R-719 -UNTRACED SERIES). Retrieved from
- Danesh A., Palassi, M., and Mirghasemi, A. A. (2018a). Effect of sand and clay fouling on the shear strength of railway ballast for different ballast gradations. *Granular Matter*, 20(3), 51.

- Danesh A., Palassi, M., and Mirghasemi, A. A. (2018b). Evaluating the influence of ballast degradation on its shear behaviour. *International Journal of Rail Transportation*, 6(3), 145-162.
- Feldman F., and Nissen, D. (2002). Alternative testing method for the measurement of ballast fouling: percentage void contamination. *CORE 2002: Cost efficient railways through engineering*, 101.
- Gates L., Masad, E., Pyle, R., and Bushee, D. (2011). Aggregate Image Measurement System 2 (AIMS2): Final Report. Retrieved from
- Guo Y., Markine, V., Song, J., and Jing, G. (2018). Ballast degradation: Effect of particle size and shape using Los Angeles Abrasion test and image analysis. *Construction and Building Materials*, 169, 414-424.
- Guo Y., Zhao, C., Markine, V., Jing, G., and Zhai, W. (2020). Calibration for discrete element modelling of railway ballast: A review. *Transportation Geotechnics*, 100341.
- Indraratna B., and Salim, W. (2002). Modelling of particle breakage of coarse aggregates incorporating strength and dilatancy. Proceedings of the Institution of Civil Engineers-Geotechnical Engineering, 155(4), 243-252.
- Indraratna B, Khabbaz, M, Salim, W, Lackenby, J and Christie, D, (2004). Ballast characteristics and the effect of geosynthetics on rail track deformation, International Conference on Geosynthetics and Geoenvironmental Engineering, 3-12, Bombay: Quest Publications.
- Indraratna B., Nimbalkar, S., Coop, M., and Sloan, S. W. (2014). A constitutive model for coal-fouled ballast capturing the effects of particle degradation. *Computers and Geotechnics*, 61, 96-107. doi: https://doi.org/10.1016/j.compgeo.2014.05.003
- Indraratna B., Sun, Y., and Nimbalkar, S. (2016). Laboratory assessment of the role of particle size distribution on the deformation and degradation of ballast under cyclic loading. *Journal of geotechnical and geoenvironmental engineering*, 142(7), 04016016.
- Indraratna B., Tennakoon, N., Nimbalkar, S., and Rujikiatkamjorn, C. (2013). Behaviour of clay-fouled ballast under drained triaxial testing. Géotechnique, 63(5), 410-419.
- Indraratna B., Rujikiatkamjorn, C., Vinod, J. S., and Khabbaz, H. (2009). A review of ballast characteristics, geosynthetics, confining pressures and native vegetation in rail track stabilisation. Transport Engineering in Australia, 12(1), 25-36.
- Ionescu D. (2004). Ballast Degradation and Measurement of Ballast Fouling, 7th Railway Engineering Proceedings, 5-6 July. London, UK, 169-180.
- Kahraman S., and Fener, M. (2007). Predicting the Los Angeles abrasion loss of rock aggregates from the uniaxial compressive strength. *Materials Letters*, *61*(26), 4861-4865.
- Koohmishi M., and Palassi, M. (2018). Degradation of railway ballast under compressive loads considering particles rearrangement. *International Journal of Pavement Engineering*, 1-13.
- Lim W. L. (2004). *Mechanics of railway ballast behaviour*. University of Nottingham.
- Lu M., and McDowell, G. (2010). Discrete element modelling of railway ballast under monotonic and cyclic triaxial loading. *Géotechnique*, 60(6), 459.
- Marsal R. J. (1967). Large-scale testing of rockfill materials. *Journal of the Soil Mechanics and Foundations Division*, 93(2), 27-43.
- McDowell G. R., Lim, W. L., Collop, A. C., Armitage, R., and Thom, N. H. (2005). Laboratory simulation of train loading and tamping on ballast. Paper presented at the Proceedings of the institution of civil engineers-transport.
- Moaveni M., Wang, S., Hart, J. M., Tutumluer, E., and Ahuja, N. (2013). Evaluation of aggregate size and shape by means of segmentation techniques and aggregate image processing algorithms. *Transportation Research Record*, 2335(1), 50-59.

- Nålsund R. (2010). Effect of grading on degradation of crushed-rock railway ballast and on permanent axial deformation. *Transportation Research Record*, 2154(1), 149-155.
- Nålsund R., Tutumuler, E., and Horvli, I. (2013). Degradation of railway ballast through large scale triaxial and full scale rail track model tests. Paper presented at the Proceedings of the international conferences on the bearing capacity of roads, railways and airfields.
- Ngo N. T., and Indraratna, B. (2016). Improved performance of rail track substructure using synthetic inclusions: Experimental and numerical investigations. *International Journal of Geosynthetics and Ground Engineering*, 2(3), 1-16.
- Ngo N. T., Indraratna, B., and Rujikiatkamjorn, C. (2014). DEM simulation of the behaviour of geogrid stabilised ballast fouled with coal. *Computers and Geotechnics*, *55*, 224-231.
- Okonta F. (2015). Effect of grading category on the roundness of degraded and abraded railway quartzites. *Engineering Geology*, 193, 231-242.
- Okonta F. N. (2014). Relationships Between Abrasion Index and Shape Properties of Progressively Abraded Dolerite Railway Ballasts. *Rock mechanics and rock engineering*, 47(4), 1335-1344. doi:10.1007/s00603-013-0474-8
- Qian Y., Boler, H., Moaveni, M., Tutumluer, E., Hashash, Y. M., and Ghaboussi, J. (2014). Characterizing ballast degradation through Los Angeles abrasion test and image analysis. *Transportation Research Record*, 2448(1), 142-151.
- Qian Y., Boler, H., Moaveni, M., Tutumluer, E., Hashash, Y. M., and Ghaboussi, J. (2017). Degradation-related changes in ballast gradation and aggregate particle morphology. *Journal of* geotechnical and geoenvironmental engineering, 143(8), 04017032.
- Raymond G. P., and Diyaljee, V. A. (1979). Railroad ballast sizing and grading. *Journal of geotechnical and geoenvironmental* engineering, 105(ASCE 14556 Proceeding).
- Röthlisberger F., J. Cuénoud, L. Chastan, J. Däppen and E. Kuerzen. (2006). Compressive Strength of Aggregates on the Stack. 59 pages.
- Selig, E. T., and Waters, J. M. (1994). Track geotechnology and substructure management. *Thomas Telford, Ltd., London*.
- Sun Y. (2017). Effect of particle angularity and size distribution on the deformation and degradation of ballast under cyclic loading, Doctor of Philosophy thesis, School of Civil, Mining and Environmental Engineering, University of Wollongong. https://ro.uow.edu.au/theses1/9.
- TB/T 2140–2008. Test method for railway ballast. National Standard of the People's Republic of China.
- Tutumluer E., Huang, H., Hashash, Y., and Ghaboussi, J. (2009). AREMA gradations affecting ballast performance using discrete element modeling (DEM) approach. Paper presented at the Proceedings of the AREMA 2009 Annual Conference, Chicago, Illinois, September.
- Wadell H. (1935). Volume, shape, and roundness of quartz particles. *The Journal of Geology*, 43(3), 250-280.