IDENTIFICATION OF ALTERNATIVE METHOD OF TEACHING AND LEARNING THE CONCEPT OF DIFFUSION TO SENIOR SECONDARY CHEMISTRY STUDENTS

BEATRICE ARISA AROP, U. D. AKPABIO AND JAMES O. IBE

(Received 5 June 2010; Revision Accepted 9, June 2010)

ABSTRACT

This study examines alternative method of teaching and learning of the concept of diffusion. An improvised U-shape glass tube called ionic mobility tube was used to observed and measure the rate of movement of divalent metal ions in an aqueous medium in the absence of an electric current. The study revealed that the movement of ions can be effectively measured using ionic mobility tube, and this can be used to effectively teach the concept of diffusion. This study also showed that difficult and abstract concepts in chemistry can be effectively taught using improved instructional materials/apparatus. The study recommended the use of ionic mobility tube for the teaching and learning of the concept of diffusion in senior secondary chemistry curriculum.

INTRODUCTION

Diffusion refers to the process by which molecules spread from areas of high concentration to areas of low concentration. It is the inevitable scattering of particles resulting from natural random movement.

The concept of diffusion as put forward by Graham (1982) involves principally movement of particles in both liquid and gaseous phases and to some extent, the solid phase.

Therefore diffusion occurs in gases, liquids and solids. Two miscible liquids, for instance diffuse throughout the whole mixture until it is homogenous. A solution will diffuse into another solution, or into pure solvent, so long as the pairs of substances used are miscible (Brown, 1973). Brown (1973) further stated that it is possible, with care, to pour a saturated aqueous solution of Cupper (II) tetraoxosulphate (VI) through a tube into a vessel containing water so that the blue saturated solution, with higher density than water, forms a well defined lower layer. He indicated that on standing, the two layers slowly merge, until a homogenous mixture of uniform concentration is obtained. Water diffuses into copper (II) tetraoxoslphate (VI)

solution (CuSO₄) and CuSO₄ diffuses into the water layer. The rate of diffusion is measured as the mass of solute passing per unit time from solution to solvent and increases rapidly with rise of temperature and is directly proportional to the concentration of the solution used. Diffusion also takes place if two solutions of unequal The solvent concentration are in contact. observed will pass from the dilute to the concentrated solution. until equality of concentration is achieved.

Eshiet (1988) observed that it is possible to compare by simple experimental measurements, the relative speeds (diffusion) of different ions in solution.

The kinetic theory postulated that matter is made up of very tiny particles such as atoms, molecules and ions, these particles are continually moving and so possess kinetic energy. However, when subjected to an increase temperature, it causes an increase in the average kinetic energy because in any given sample of a substance, some particles are more energetic, that is they move faster than others. The movement is however directional. The speed of an ion is related to its mobility by the equation.

Beatrice Arisa Arop, Department of Integrated Science Cross River State College of Education Akamkpa, Nigeria

U. D. Akpabio, Department of Chemistry University of Uyo Akwa Ibom State, Nigeria James O. Ibe, Department of Curriculum & Instructional Technology Cross River University of Technology Calabar, Nigeria V = EU. Where V = speed of the ion E = Electric field U = Mobility

Eshiet (1988) further noted that in the absence of external field, ion still move directionally provided there is a difference in chemical potential or concentration between parts of the system. This migration as a result of the difference in chemical potential is diffusion.

Statement of the Problem

Diffusion is an unobservable and abstract concept in chemistry. Because of this, teachers find it difficult to teach while students perceive the concept as abstract and too difficult to comprehend. It therefore becomes imperative to find alternative methods of teaching that would make this unobservable and abstract concept simple to teach and easy to learn. The problem is that chemists as well as teachers of chemistry do not have specific method and materials to teach the concept of diffusion in schools in order to make it simple and observable.

Purpose of the Study

The purpose of this study is to identify alternative methods of teaching the concept of diffusion in schools.

Research Question

To what extent does the use of ionic mobility tube influence the performance of students on the concept of diffusion?

Method and Materials

An improvised apparatus adopted from Eshiet (1988) was used to teach the concept of diffusion. The apparatus is called a U-shaped lonic Mobility Tube (IMT) constructed from glass. The instrument is a 50cm long U-shaped tube of about 1 inch thick with 2 side arms of about 20cm. Attach to each arm is a small tap to control the flow of the solvent. Air Pressure controls are attached below the taps 2cm away from the taps.

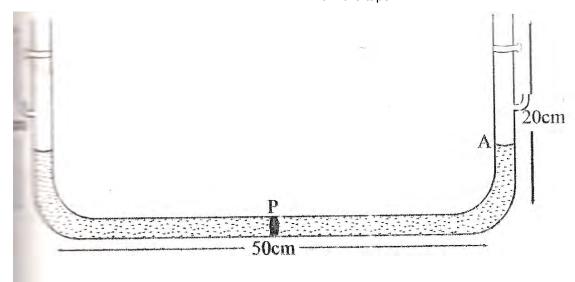


Fig. 1 U – shaped Ionic Mobility Tube

Retord stand, 250cm³ volumetric flask, weighing balance, metre rule, stop watch, thread and razor, distill water, salts of Na₂CO₃, Ba(NO₃)₂, CaCl₂, Pb(NO₃), FeSO₄.

Laboratory Procedure

Weigh each divalent metal salt on a weighing balance to 0.01g accuracy. 6.54g of $Ba(NO_3)_2$, 2.77g of $CaCl_2$, 8.28g of $Pb(NO_3)_2$, 3.89g of $FeSO_4$.

These were first dissolved in a small quantity of water, shaken to dissolve the salt and made up to 250cm³. This forms a 0.1 molar

solution. 26.5g Na_2CO_3 was equally dissolved in the same way and made up to 250m³. This forms a 1 molar solution Na_2CO_3 . Na_2CO_3 solution was used to precipitate the divalent metals in aqueous solution.

The ionic mobility glass tube was rinsed with distilled water then clamped horizontally and securely by both arms to two retort stands and

IDENTIFICATION OF ALTERNATIVE METHOD OF TEACHING AND LEARNING

simultaneously opened while a stop watch was

started. The watch was stopped as soon as a

ring precipitate (P) started forming.

The distance 'AP' that the divalent metal had travelled was measured and the time taken was recorded in seconds. The experiment was repeated three times for each divalent metal ion. The average for both distance (cm) and time (seconds) was calculated. The speed (diffusion) of the ion was determined by dividing distance in cm by time in seconds.

Results

Table 1: Diffusion of divalent metal ions in aqueous solution using Na ₂ CO ₃ as precipitate
(Researchers' Results)

Divalent Metal Ions	Distance AP(cm)	Average Distance	Time (sec)	Average Time	Speed/ Diffusion
		(cm)		(sec)	cm sec ⁻¹
Pb ²⁺					
1 st	28.00		96		0.2949
2 nd	27.50	27.60	95	93.67	
3 rd	27.40		90		
Ba ²⁺					
1 st	30.00		128		
2 nd	29.50	29.47	124	126.00	0.2338
3 rd	28.90		126		
Fe ²⁺					
1 st	28.50		139		
2 nd	29.00	28.63	141	139.33	0.2055
3 rd	28.40	20.00	138	100.00	0.2000
Ča ²⁺	20.10		100		
1 st	22.10		143		
2 nd	22.50	22.27	140	139.67	0.1594
∠ 3 rd		22.21		139.07	0.1594
3	22.20		139		

Table 1 above shows the diffusion rate of divalent metal ions in aqueous solution using Na_2CO_3 as precipitate as obtained by the reserved. The result indicates that the speed (sec) or diffusion rate of divalent metal ions is in the order $Pb^{2+}>Ba^{2+}>Ca^{2+}$.

Divalent Metal Ions	Distance AP(cm)	Average Distance (cm)	Time (sec)	Average Time (sec)	Speed/ Diffusion cm sec ⁻¹
Pb ²⁺					
1 st	29.00		98		
2 nd	28.50	28.30	97	96.67	0.2947
3 rd	27.40		95		
Ba ²⁺					
1 st	30.10		129		
2 nd	29.00	29.20	127	127.33	0.2293
3 rd	28.50		126		
Fe²⁺ 1 st					
	27.90		138		
2 nd	29.00	28.50	140	139.33	0.2046
3 rd	28.60		140		
Ca²⁺ 1 st					
1 st	22.10		140		
2 nd	22.40	22.27	142	140.00	0.1591
3 rd	22.30		138		

Table 2: Diffusion of divalent metal ions in aqueous solution using Na₂CO₃ as precipitate (students' results)

Table 2 revealed that diffusion rate of divalent metals is in the order $Pb^{2^+}>Ba^{2^+}>Fe^{2^+}>Ca^{2^+}$.

Table 3: Comparing Researchers' results with students' results								
Averag	je Distan	се	Average	Time		Speed c	m(sec ⁻¹)	
-			_			-		
RR	SR	DF	RR	SR	DF	RR	SR	DF
(cm)	(cm)		(cm)	(cm)		(cm)	(cm)	
27.60	28.30	+0.70	93.67	96.67	+3.00	0.2949	0.2947	-0.0022
29.40	29.20	-0.20	126.00	127.33	+1.33	0.2333	0.2293	-0.0040
28.63	28.50	-0.13	139.33	139.33	000	0.2055	0.2046	-0.0009
22.27	22.27	0.00	139.67	140.00	-0.33	0.1594	0.1591	-0.0003
	RR (cm) 27.60 29.40 28.63	Average Distant RR SR (cm) (cm) 27.60 28.30 29.40 29.20 28.63 28.50	RR SR DF (cm) (cm)	RR SR DF RR (cm) (cm) (cm) 27.60 28.30 +0.70 93.67 29.40 29.20 -0.20 126.00 28.63 28.50 -0.13 139.33	Average Distance Average Time RR SR DF RR SR (cm) (cm) (cm) (cm) 27.60 28.30 +0.70 93.67 96.67 29.40 29.20 -0.20 126.00 127.33 28.63 28.50 -0.13 139.33 139.33	Average Distance Average Time RR SR DF RR SR DF (cm) (cm) (cm) (cm) 0 0 27.60 28.30 +0.70 93.67 96.67 +3.00 29.40 29.20 -0.20 126.00 127.33 +1.33 28.63 28.50 -0.13 139.33 139.33 000	Average Distance Average Time Speed c RR SR DF RR SR DF RR (cm) (cm) (cm) (cm) (cm) (cm) 27.60 28.30 +0.70 93.67 96.67 +3.00 0.2949 29.40 29.20 -0.20 126.00 127.33 +1.33 0.2333 28.63 28.50 -0.13 139.33 139.33 000 0.2055	Average Distance Average Time Speed cm(sec ⁻¹) RR SR DF RR SR DF RR SR (cm) (cm) (cm) (cm) (cm) (cm) (cm) 27.60 28.30 +0.70 93.67 96.67 +3.00 0.2949 0.2947 29.40 29.20 -0.20 126.00 127.33 +1.33 0.2333 0.2293 28.63 28.50 -0.13 139.33 139.33 000 0.2055 0.2046

RR = Researchers' results

RS = Students' results

DF = Difference between RR and RS

Table 3 shows that students' results were comparable with the researchers' results. The difference in the researcher's and the students' readings in the above table were insignificant, except for Pb^{2^+} . This is because Pb^{2^+} was the heaviest metal and any error in measurement would significantly affect the calculated speed. Thus the students understood diffusion using the new method and material.

To further support the finding of this work, relative atomic masses, ionic radius, speeds of their solvated ions and charge densities were investigated.

Table 4: Relative atomic masses, ionic radii, speeds of their solvated ions and charge densities Divalent Atomic Mass Ionic Radii Speeds of Charge Densities

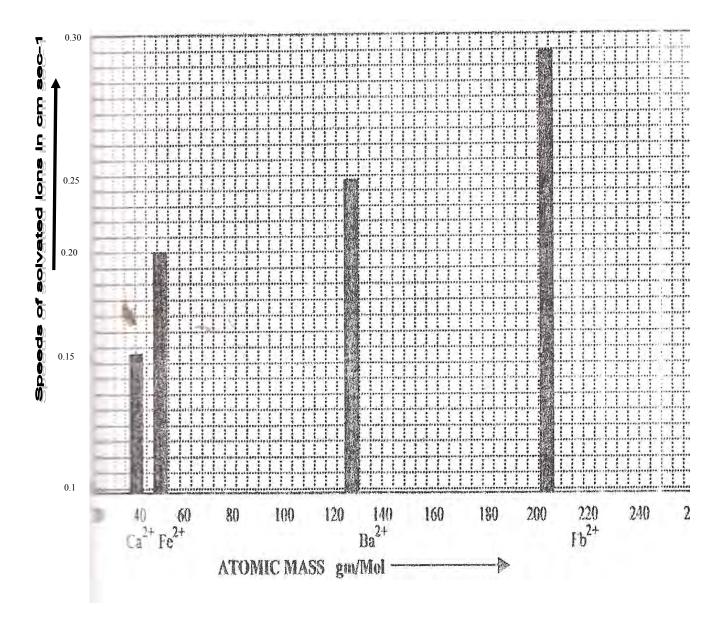
Divalent Metal Ions	Atomic Mass (g/ml)	lonic Radii X10 ⁻⁹	Speeds of Solvent ions in Cm sec ⁻¹	Charge Densities X10 ^{-18m}
Ca ²⁺	40	0.099	0.1594	64.988
Fe ²⁺	56	0.074	0.2055	116.316
Ba ²⁺	137	0.134	0.2333	35.472
Pb ²⁺	207	0.120	0.2940	44.232

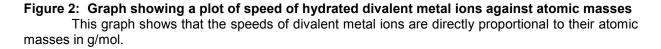
Atomic mass (12C=12 scale) ionic radii divided by nanometer.

One nanometer is equal to 10^{-9} meter.

Source: Sienko and plane (1976, pp.601-603).

Table 4 is used to plot fig 2&3.





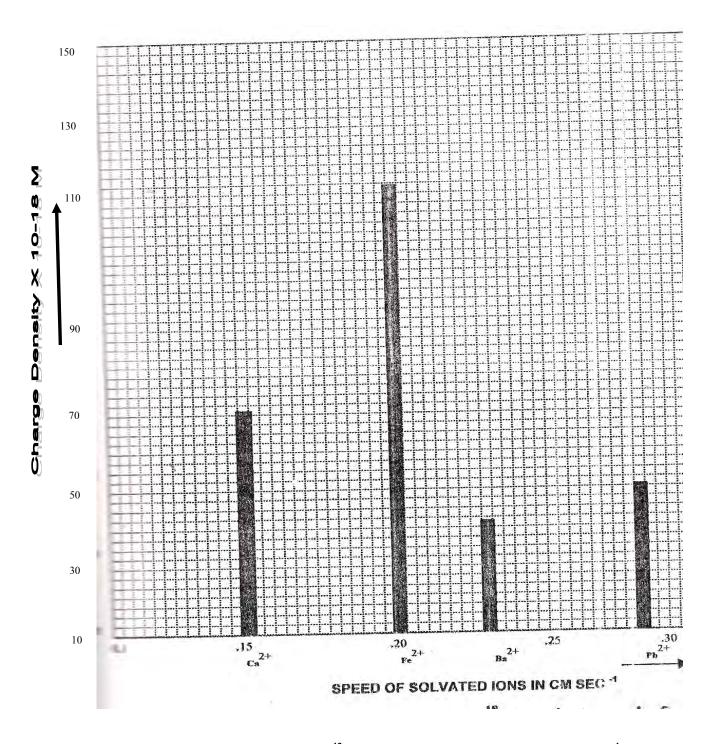


Figure 3: Graph showing charge density x10¹⁸M against speed of solvated ions in cmsec⁻¹ Figure 3 show that Iron (II) ion (Fe²⁺) has the highest charge density than all other divalent metal ions under construction.

DISCUSSION

An improvised instrument called ionic mobility tube was used to measure the speed of divalent metal ions in aqueous medium.

The addition of the divalent metal salt and Sodium trioxocrabonate (Na_2CO_3) in an aqueous medium gave a chemical reaction with the formation of a white precipitate or greenish brown precipitate FeSO₄. The summaries of the reactions that occurred in aqueous medium are as follows:

CaCl _{2(aq)} + Na ₂ CO _{3(aq)}		CaCO _{3(s)} + 2NaCl _{2(aq)}
FeSO _{4(aq)} + Na ₂ CO _{3(aq)}	>	$FeCO_{3(s)} + Na_2SO_{4(aq)}$
$Ba(NO_3)_{2(aq)} + Na_2CO_{3(aq)}$	>	BaCO _{3(s)} + 2NaNO _{3(aq)}
$Pb(NO_3)_{2(aq)} + Na_2CO_{3(aq)}$		PbCO _{3(s)} + 2NaNO _{3(aq)}

Laboratory work carried out by the researchers revealed that speeds of divalent metal ions were in the order $Pb^{2+}>Ba^{2+}>Fe^{2+}>Ca^{2+}$. This is in contrast with the findings of Akins (1979), Brown (1983) and Krestor and Kobenin (1986) who where of the opinion that ions of heavy metals move slower than ions of light metals. The findings of this work is different from normal behaviours of metals where heavy metals move slower than light ones under the influence of the same amount of external force.

When speeds of hydrated divalent metal ions were plotted against atomic masses of the divalent metal ions (Fig. 2), a histogram shows that the speeds of the hydrated divalent metal ions increased as the atomic masses increased, although metals are expected to move in the reverse order where heavy metals like Lead moves slower than Barium and so on.

This observation could be experienced based on the presence of solvent molecules surrounding the central charged atom. Larger atoms have small volumes while smaller atoms have large volumes of the molecules surrounding them. The overall effective masses of hydrated aqueous divalent metal ions are in the order $Ca^{2+}.aH_2O$ >Fe²⁺.bH₂O>Ba²⁺.cH₂O>Pb²⁺.dH₂O where a, b, c and d are the numbers of water molecules surrounding Ca^{2+} , Fe²⁺, Ba²⁺ and Pb²⁺ respectively (a>b<c>d) such that the hydrated Calcium ion moves slower than Iron ion, Barium ion and Lead Ion respectively (Gross and Wiseal, 1979).

Table 2 was further used to plot charge densities against speed of solvated ions in cm/sec^{-1} as shown in Fig. 3. The graph indicates that Iron ion (Fe²⁺) has a high charge density (116.32) than Calcium ion (Ca²⁺) (64.99), than Lead ion (Pb²⁺) (44.23) and than Barium ion (Ba²⁺) (34.47). If strictly on the basis of charge density, Fe²⁺ should move slower than all divalent metal ions under consideration. This reverse behaviour of Fe²⁺ when viewed on the basis of charge density could be explained as

resulting from delocalization of the charge on Fe^{2^+} by the influence of empty 3d – orbitals. Iron being a transition element has unfilled 3d – orbital which could influence the charge on Fe^{2^+} .

The effective charge density could be much less than the calculated, which could lead to the number of H_2O molecules surrounding $Fe^2.bH_2O$ to be less than those surrounding $Ca^2.aH_2O$. This caused the speed of Fe^{2+} to be faster than that of Ca^{2-} (Bayim 2005). This hypothesis is subject to further studies.

RECOMMENDATIONS

Based on the findings of this study the following recommendations were made:

- 1. Teachers of chemistry in both secondary schools and tertiary institutions should adopt experiments on diffusion using the U-shaped ionic mobility tube as a non-electric field.
- 2. Curriculum planners should include experiments using ionic mobility tube among recommended experiments in studying diffusion in senior secondary chemistry curriculum.
- 3. Writers of chemistry textbooks should include experiments in diffusion among the list of experiment for studying solution and mobility of ions.
- 4. Teachers in secondary schools should teach diffusion as a concept that is real and observable.
- 5. Teachers in tertiary institutions should include research in diffusion in the list of research studies that could be undertaken by students.

CONCLUSION

The outcome of this research work shows that experiment involving measuring of speed of ions in aqueous medium can also be conducted in the absence of an electric field. This compares favourably with that conducted in an electric field.

An improvised U – shaped tube called ionic mobility tube is an effective apparatus used in conducting experiment and studying diffusion of ions in aqueous medium.

The study also reveals that ionic mobility tube is an effective instrument used to measure charge densities of ions, their speed as well as distances of ions in aqueous medium.

REFERENCES

- Atkins, P. W., 1979. Physical Chemistry. Oxford: Oxford University Press Walton Street.
- Bayim, B. A., 2005. The mobility of Divalent Metal lons in a Non-electric Field and its Application in the Teaching and Learning of Ionic Mobility in Aqueous Medium. Unpublished Masters Thesis Uniuyo – Uyo.

- Brown, G. I., 1983. Introduction to Physical Chemistry. (S.I. ed.) Liverpool: Longman Group of Coys Ltd.
- Eshiet, I. T., 1988. The Use of Deductive Inquiry Approach in the Experimental Study of the Concept of Solution of Ions. Journal of Science Teachers Association of Nigeria, 26 (1). 21 – 28
- Gross, J. M. and Wiseal, B., 1979. Principles of Physical Chemistry. Suffock: MacDonald and Evans Ltd.
- Krestor, G. A. and Kobenin, V. A., 1986. From Crystal to Solution. Moscow: Mir Publisher.
- Sienko M. J. and Plane, R. A., 1981. Chemistry. (Fifth Edition) London: McGraw – Hill International Book Coy.