

Available online at http://ajol.info/index.php/ijbcs

Int. J. Biol. Chem. Sci. 4(1): 184 -192, February 2010

International Journal of Biological and Chemical Sciences

ISSN 1991-8631

Original Paper

http://indexmedicus.afro.who.int

Characterisation of lipids in okra mature seeds

Edith Adouko AGBO^{1*}, Jean GNOPO NEMLIN², Blanchard KOUTOUA ANVOH¹ and Dago GNAKRI¹

¹ Food Sciences and Technology Department, Abobo-Adjamé University, 02 P.O. Box 801 Abidjan 02, Côte d'Ivoire.

² National Agricultural Research Centre (CNRA), 08 P.O. Box 33 Abidjan 08, Côte d'Ivoire. *Corresponding author, E-mail: ceapadouko@yahoo.fr, Tel: (225) 07 79 03 64, Fax: (225) 22 44 21 08

ABSTRACT

The seeds of six okra varieties namely *Tomi*, *GB2/04Ab*, *GB9/04La*, *GB4/04BB*, *GB8/04KB* and *Indiana* were analysed for their oil content during fruits maturation. Mature seeds of this vegetable were characterized for their masses, density, physical properties and composition of lipids. The results indicated that lipids increased with maturation process. *GB2/04Ab* variety had the most elevated lipid level at maturity (22.55 \pm 0.15%) and *GB4/04BB* the least elevated one (13.52 \pm 0.08%). Mature seeds had a high density. The iodine value increased from 52.67 \pm 1.25 mg I₂/100 g (*Tomi*) to 102.17 \pm 0.49 mg I₂/100 g (*Indiana*). *GB2/04Ab* had the lowest peroxide value of 2.16 \pm 1.92 meq O₂/kg and Indiana, the lowest saponification value (137.7 \pm 2.75 mg/g). The fatty acids identified were capric, lauric, palmitic, myristoleic, stearic, oleic, linoleic and behenic acids. However, saturated fatty acids proportion was more important than unsaturated one varying respectively from 58.07% to 70.96% and from 29.04% to 41.93%. Therefore, okra mature seeds oil is stable to autoxidation. © 2010 International Formulae Group. All rights reserved.

Keywords: Vegetable, okra, varieties, maturation process, stable oil, fatty acids.

INTRODUCTION

Okra is a vegetable largely consumed in WestAfrica. In Côte d'Ivoire, the production is around 115.867 tons (Anonyme 2009). Two okra species *Abelmoschus esculentus* (L.) Moench (common okra) and *Abelmoschus caillei* (A. Chev.) Stevels (West African okra) are cultivated and consumed throughout the year. Okra is primarily grown for its immature pods which are consumed when cooked either alone or in combination with other vegetables (eggplants, tomatoes, onions). Okra fruits provide minerals, vitamins and proteins (Agbo et al., 2008). However, several studies have reported that okra is also useful for its seeds. Indeed, in Turkey, the seeds of mature okra are roasted, ground and used as a coffee substitute (Çalişir et al., 2005). The seed powder has also been used as a substitute for aluminium salts in water purification (Camciuc et al., 1998). Moreover, okra seeds are a good source of protein and oil. The protein content of okra seed is as high as 45% after extraction of oil (Oyenuga 1968) and the oil appears to be as good as cottonseed oil (Aminigo and Akingbala 2004). According to Savello et al. (1980), okra seed oil is rich in unsaturated

© 2010 International Formulae Group. All rights reserved.

fatty acids such as linoleic acid which is essential for human nutrition. Although the oil of okra seeds is inherently edible, the seeds are not being processed for oil in Côte d'Ivoire but only for seedling and regeneration purposes. However, okra fruits are consumed with their seeds in fresh or dried form. This study was carried out to evaluate the level of lipids in okra seeds at different maturity stages and to determine the composition of the oil extracted.

MATERIALS AND METHODS Sampling procedure

Six okra varieties were used for this Tomi. GB2/04Ab. GB9/04La. study: GB4/04BB, GB8/04KB and Indiana. They were cultivated at the experimental station of the National Agricultural Research Centre (CNRA) at Anguédédou (5.5° North Latitude and 5.5° West Longitude). The crops were arranged in a randomized complete blocks design with 3 repetitions. Seeds were sown in October 2004 and in September 2005 in a soil fertilized with 10-18-18 NPK (250 kg/ha) and plots were irrigated when necessary. Harvests began on average 90 days after sowing. As fruits appear after flowering, the first day of fruits growth was determined at this moment. So, on the crops, fruits were identified and picked according to the age requested (3, 5, 7,9 and 11 days). For the experiment, two kinds of sample were taken into account. Firstly, seeds of fresh okra fruits aged of 3, 5, 7, 9 and 11 days and secondly, seeds of dried pods of 45 days. For the analysis, fresh seeds were dried in an oven (Selecta Memmert, Germany) at 45 °C \pm 2 °C for 24 – 36 hours. The mature seeds were also kept in an oven at 45 °C \pm 2 °C. Both kinds of seeds were powdered using an electronic DCFH 48 grinder (Stanmore, England) to pass through a 1.5 - mesh. All samples were stored in airtight containers. Before grinding, the mass of 100 dried mature seeds was determined on an electronic balance (Sartorius AG, BP 310S, Germany) to an accuracy of 0.001 g. The density of 100 dried

mature seeds was also determined by immersing the seeds in water and removing those that floated. The latter were considered as light seeds. Seeds that sank were then immersed in a 20% sucrose solution. Seeds that floated were considered of medium density and seeds that sank were classified as denser.

Analysis

Lipids were extracted with hexane using а Soxhlet apparatus (Soxtherm automatic Gerhardt SE 3M, Ahrensburg, Denmark) during 6 hours. After extraction of lipids solvent was evaporated on a rotavapor at 45 °C. Lipids of dried mature seeds were subject to the determination of acid value, iodine value, peroxide value and saponification value according to AOAC (2005) respectively # 969.17, # 993.20, # 965.33 and # 920.160 methods. The fatty acid composition of the oil was also determined by gas chromatography (Camciuc et al., 1998). The oils were converted to methyl esters by treatment firstly with 1N NaOH, for 2 min at 60 °C in Soxhlet apparatus. Then, sulphuric acid (20%, v/v) was added slowly and the solution reheated until becoming translucent. Finally, a solution of methanol - sulphuric acid (10:90, v/v) was added to the translucent solution and the mixture was brought to the boil for 2 hours. For dosage, 1 µl of methyl esters solution was injected into a Hewlett Packard 6890 series Gas Chromatograph system equipped with flame ionization detector under the following conditions: HP -5 capillary column (Cross-linked 5% PH ME Siloxane, 0.32 mm i. d. x 30 m), azote pressure used as vector gas (from 6.9 to 47.6 kPa) and carrier gas flow (hydrogen) at 1 cm³/min. The oven temperature was varying from -60 °C to +325 °C. The injection port temperature was at 275 °C and the detector temperature at 325 °C. Fatty acid esters were identified by comparing their retention time with those of known reference compounds.

Statistical analysis

Results were expressed as mean \pm standard deviation of the triplicate assays. Data were analyzed using STATISTICA 99th edition (Oklahoma, USA). A one-way analysis of variance (ANOVA) was performed and means were separated using a Duncan multiple range test (*p* = 0.05).

RESULTS

Lipids content of fresh okra seeds according to maturity stage

Lipids levels in the okra seeds increased consistently during fruits maturation (Table 1). Seeds of GB4/04BB variety contained the lowest lipids concentration which varied from $1.56 \pm 0.06\%$ at 3 days to $10.44 \pm 0.14\%$ at 11 days. For the others varieties, the lipids levels ranged, from 3rd to 11^{th} days, between 2.5 \pm 0.1% and 11.42 \pm 0.22% for *GB9/04La*, between 2.69 \pm 0.09% and $12.28 \pm 0.28\%$ for *Tomi* and between 3.06 \pm 0.06% and 12 \pm 0.6% for Indiana. For GB8/04KB and GB2/04Ab the variations were respectively from 3.73 \pm 0.03% to 12.29 \pm 0.09% and from $3.80 \pm 0.01\%$ to $11.9 \pm 0.4\%$. There was a significant difference between the different maturation levels of Tomi, *GB2/04Ab*, GB9/04La, GB4/04BB and GB8/04KB (p < 0.05). But, for Indiana variety, there was no significant difference of lipids concentration between the 5th and the 7th day, on the one hand and between the 9th and the 11th day, on the other hand. Furthermore, varieties comparison at each maturation level revealed that, at 3rd day, there was no significant difference between lipids level of GB8/04KB and GB2/04Ab which had the most elevated value. At 5th and 9th days, lipids concentration of Tomi and GB9/04La were similar, but, they differed significantly to the other varieties. At 7th day, there was no significant difference between Indiana and GB2/04Ab on the one hand and between Tomi, GB9/04La and GB8/04KB on the other hand. At 11th day, there was no significant difference between lipids level of Tomi,

GB2/04Ab, GB8/04KB and *Indiana* (p > 0.05). The potential of seeds in lipids content during maturation urge us to analyse okra mature seeds.

Physical properties of mature okra seeds

The average masses of hundred seeds ranged from 4.7 \pm 0.12 g (*GB2/04Ab*) to 7.38 ± 0.09 g (Indiana) (Table 2). However, masses of Abelmoschus caillei (Tomi. GB2/04Ab, GB9/04La) varieties seeds were the lowest compared to those of Abelmoschus esculentus (GB4/04BB, GB8/04KB, Indiana) varieties. Seeds density of GB2/04Ab, as well as that of Tomi, GB4/04BB and GB8/04KB was higher than that of Indiana. Indeed, respectively 73%, 79%, 83% and 91% of GB2/04Ab, Tomi, GB4/04BB and GB8/04KB seeds have a high density against 12% of Indiana seeds (Figure 1). There was a significant difference between all varieties for seeds which had high density. For the medium density, seeds of Tomi, GB4/04BB and GB8/04KB differed to seeds of GB2/04Ab and GB9/04La which also differed to that of Indiana. The most elevated percentage of low density seeds was observed in Indiana and it differed significantly to the other varieties (p < 0.05). So, it seems that the density of commercial variety seeds (Indiana) was lower than that of local varieties.

Characteristic of lipids in okra mature seeds

There were significant differences between lipids levels of okra mature seeds (p < 0.05). At maturity, seeds provided more lipids than during maturation process. Lipids levels of *A. esculentus* varieties (13.52 ± 0.08% for *GB4/04BB*, 14.61 ± 0.09% for *GB8/04KB* and 15.57 ± 0.07% for *Indiana*) were lower than those of *A. caillei* varieties (15.79 ± 0.19% for *GB9/04La*, 16.74 ± 0.06% for *Tomi* and 22.55 ± 0.15 for *GB2/04Ab*) (Figure 2).

The lipids recovered from the seeds of the six okra varieties were examined for their

		Lipids (%)					
Days	3	5	7	9	11		
Varieties							
Tomi	$2.69^{\circ} \pm 0.09$	$5.03^{b} \pm 0.03$	$7.89^{b} \pm 0.19$	$9.17^{bc} \pm 0.17$	$12.28^{\circ} \pm 0.28$		
GB2/04Ab	$3.80^{\rm e} \pm 0.01$	$7.68^{d} \pm 0.68$	$9.00^{\circ} \pm 0.6$	$10.64^{d} \pm 0.54$	$11.90^{\circ} \pm 0.4$		
GB9/04La	$2.50^b \pm 0.1$	$5.08^{b}\pm0.08$	$7.82^{b} \pm 0.32$	$8.67^{b} \pm 0.37$	$11.42^{b} \pm 0.22$		
GB4/04BB	$1.56^{a}\pm0.06$	$3.41^a \pm 0.11$	$4.64^a\pm0.3$	$6.02^a \pm 0.06$	$10.44^{a} \pm 0.14$		
GB8/04KB	$3.73^{e} \pm 0.03$	$5.97^{c}\pm0.03$	$7.34^b \pm 0.12$	$9.54^{c}\pm0.34$	$12.29^{\circ} \pm 0.09$		
Indiana	$3.06^{d} \pm 0.06$	$8.82^{e} \pm 0.32$	$8.93^{\rm c}\pm0.53$	$11.60^{e} \pm 0.3$	$12.00^{\circ} \pm 0.6$		

Table 1: Lipids level in okra seeds at diverse maturity stage.

In a row, means values followed by different superscript are statistically different ($p \le 0.05$) (Duncan test).

Table 2: Weight of 100 mature seeds.

	Tomi	GB2/04 Ab	GB9/04La	GB4/04 BB	GB8/04KB	Indiana
	- b	03		- - - - C	r o d	
	5.17	4.70^{a}	5.58	5.59 ^c	6.06 ^d	7.38°
Weight (g)	± 0.09	± 0.12	± 0.11	± 0.31	± 0.14	± 0.09

In line, means values followed by different superscript are statistically different ($p \le 0.05$) (Duncan test).

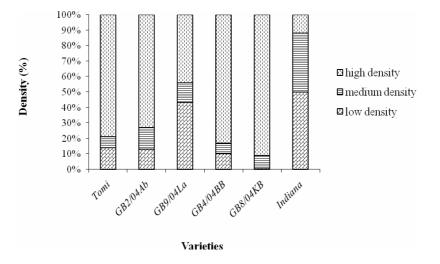


Figure 1: Density of hundred okra seeds.

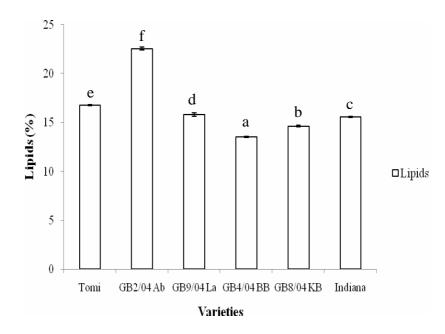


Figure 2: Lipids level of okra mature seeds.

physical constants and other characteristics (Table 3). GB2/04Ab seeds oil has the highest acid value (125.43 \pm 4.18 g/100 g) and Indiana, the lowest one $(11.44 \pm 4.04 \text{ g}/100 \text{ g})$ g). However, results from the acid value showed no significant difference between *GB8/04KB*, *Indiana* and *Tomi* (p > 0.05). The Indiana sample had the highest iodine value (102.17 \pm 0.49 mg $I_2\!/100$ g), as compared to those of GB9/04La (95.24 \pm 1.56 mg I₂/100 g), GB8/04KB (94.6 ± 0.92 mg I₂/100 g) and GB4/04BB (89.7 ± 0.92 mg I₂/100 g), whilst those of Tomi (52.67 \pm 1.25 mg I₂/100 g) and GB2/04Ab (59.5 ± 1.35 mg I₂/100 g) had the minimum iodine values. In addition, GB2/04Ab had the lowest peroxide value of $2.16 \pm 1.92 \text{ meq } O_2/\text{kg}$ and Indiana, the lowest saponification value (137.7 \pm 2.75 mg/g).

The fatty acids composition of okra mature seeds were identified and shown (Figure 3). Nine of them were detected in *GB8/04KB*, *GB4/04BB*, *GB2/04Ab* and *Indiana* against seven in *Tomi* and *GB9/04La*.

The fatty acids detected in all varieties were palmitic acid, stearic acid, oleic acid and linoleic acid. Besides the common fatty acids, capric acid, lauric acid and myristoleic acid were also identified. Behenic acid was identified only in GB8/04KB. Palmitic acid is the major saturated fatty acid and among the unsaturated fatty acids, oleic acid was higher than linoleic acid. Moreover, in okra mature seeds lipid, there were more saturated fatty unsaturated acids than one, varving respectively from 58.07% to 70.96% and from 29.04% to 41.93%. The ratio of linoleic acid to oleic acid goes from 0.12 to 0.17 (Table 4).

DISCUSSION

The increasing of lipids level with maturation of the okra seeds could be due to growth factors. In small fruits, they favour mucilage, sugars and proteins accumulation (Camciuc et al., 1998). But, with ripening, there is a loss of these nutrients and an activation of lipids synthesis which is

	Acid value (g/100 g)	Iodine value (mg I ₂ /100 g)	Peroxide value (meq O ₂ /kg)	Saponification value (mg/g)
Tomi	$17.34^{a} \pm 1.84$	$52.67^{a} \pm 1.25$	$36.57^{\circ} \pm 4.47$	$228.77^{\circ} \pm 2.04$
GB2/04Ab	$125.43^{d} \pm 4.18$	$59.50^{b} \pm 1.35$	$2.16^{a} \pm 1.92$	$211.33^{b} \pm 2.91$
GB9/04La	$38.65^{b} \pm 2.76$	$95.24^{d} \pm 1.56$	$31.33^{c} \pm 4.81$	$206.73^{b} \pm 5.66$
GB4/04BB	$54.20^{\circ} \pm 4.22$	$89.70^{\circ} \pm 0.92$	$19.53^{b} \pm 1.84$	$209.30^{b} \pm 4.12$
GB8/04KB	$13.21^{a} \pm 2.65$	$94.60^{d} \pm 0.92$	$65.93^{e} \pm 2.91$	$224.00^{\circ} \pm 2.86$
Indiana	$11.44^{a} \pm 4.04$	$102.17^{e} \pm 0.49$	$47.90^{d} \pm 3.05$	$137.70^{a} \pm 2,75$

Table 3: Indices value of okra mature seeds lipids.

In a row, means values followed by different superscript are statistically different ($p \le 0.05$) (Duncan test).

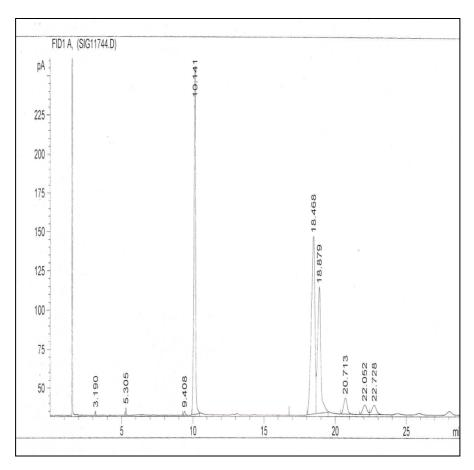


Figure 3: Fatty acids chromatogram of Indiana seeds lipids.

1: C10:0 (capric acid), 2: C12:0 (lauric acid), 3: C14:1 (myristoleic acid), 4: C16:0 (palmitic acid), 5: C18:0 (stéaric acid), 6: C18:1 (oleic acid), 7: C18:2 (linoleic acid), 8: C20:0 (arachidic acid), 9: C20:1 (gadoleic acid)

	Fatty acids (%)						
	Tomi	GB8/04KB	GB4/04BB	GB9/04La	GB2/04Ab	Indiana	
C10:0	0.08	-	0.07	-	0.31	0.10	
C12:0	0.40	0.46	0.34	0.22	0.38	0.32	
C16:0	31.55	32.09	30.89	29.54	33.06	32.77	
C18:0	36.22	21.03	26.33	25.39	28.46	35.56	
C20:0	-	4.29	2.09	2.92	2.91	2.21	
C22:0	-	1.99	-	-	-	-	
Total SFA	68.25	59.86	59.72	58.07	65.12	70.96	
C14:1	0.48	0.41	0.32	-	0.44	0.36	
C18:1	27.97	30.44	32.88	34.74	26.64	23.11	
C18:2	3.30	4.94	4.84	4.08	4.50	3.20	
C20:1	-	4.35	2.24	3.11	3.30	2.37	
Total UFA	31.75	40.14	40.28	41.93	34.88	29.04	
C18:2 / C18:1	0.12	0.16	0.15	0.12	0.17	0.14	

Table 4: Fatty acids composition of lipids.

SFA: Saturated fatty acids

UFA: Unsaturated fatty acids

implicated in seeds formation (Longe et al., 1982). Moreover, Balasubramanian and Sadasivan (1987) have showed that lipids accumulation begins from 7^{th} maturity day (0.4%) to 42^{nd} day (15.6%).

The difference of masses between *A*. *caillei* varieties and *A*. *esculentus* varieties was also revealed by Martin et al. (1983) who indicated a mean weight of 5.2 g for *A*. *caillei* and 6.4 g for *A*. *esculentus*. Lipids properties

analysis showed that iodine values of our studied varieties were relatively lower than those indicated by Pham et al. (2003) instead of peroxide value of oil which was generally high. But, a lower peroxide value was an indicator for a best quality of the oil.

Palmitic acid level of *GB8/04KB* and *Indiana* were similar to that indicated by Pham et al. (2003) to be 32.23%. But linoleic acid level was less important than that

reported by the same authors. Okra mature seeds oil could be characterized by its high degree of saturated fatty acids which make it stable oil against autoxidation. This was confirmed by the fact that iodine value and linoleic acid to oleic acid ratio were low because of the low degree of unsaturation (Sujatha et al., 1986). However, this result was in contradiction with that of Berry et al. (1988). So, okra mature seeds lipid is stable and the high proportion of saturated acid, particularly palmitic acid, is greatest to improve the quality of some oils, such as soybean oil, which has limitations as a shortening as it only contains around 11% palmitic acid (Camciuc et al., 1998).

Conclusion

This study revealed that lipids increased with fruits maturation. In general, okra mature seeds have a high density and provide an important oil percentage, and the levels are for a green vegetable. However, this oil is characterized by its saturated fatty acids which were found to be higher in the seeds than the unsaturated. So, okra seeds lipids could not be processed for use as oil like grape seeds oil. Although okra mature seeds oil contains a less proportion of essential fatty acids, it is stable, could contribute to human metabolism and the fatty acids identified are useful for the fruit growth.

REFERENCES

- AOAC. 2005. Official Method of Analysis of AOAC International. # 969.17: Acid value, chp 33, 64-65. # 993.20: Iodine value of fats and oil, Wijs method, chp 41, 7. # 965.33: Peroxide value method, chp 41, 11-12. # 920.160: Saponification number, Chp 41, p 12. 18th Edition. AOAC.
- Agbo AE, Gnakri D, Beugré GM, Fondio L, Kouamé C. 2008. Maturity degree of four okra fruits varieties and their nutrients

composition. *Electronic Journal of Foods* and *Plants Chemistry.*, 3(1): 1 – 4.

- Aminigo ER, Akingbala JO. 2004. Nutritive composition and sensory properties of Ogi Fortified with Okra Seed meal. J. Appl. Sci. Environ. Mgt., 8(2): 23 – 28.
- Anonyme. 2009. Concertation régionale sur la situation alimentaire et nutritionnelle au Sahel et en Afrique de l'Ouest, Cotonou/ Bénin. Ministère de l'Agriculture, Campagne Agricole, Rapport 2008/2009, Côte d'Ivoire, p. 21.
- Balasubramanian T, Sadasiv AMT. 1987.
 Changes in starch, oil, protein and amino acids in developing seeds of okra (*Abelmoschus esculentus* (L.) Moench). *Plant Foods for Human Nutrition.*, 37: 41–46.
- Berry SK, Kalra CL, Sehgal RC, Kulkarni SG, Kour S, Arora SK, Sharma BR. 1988.
 Quality characteristics of seeds of five okra (*Abelmoschus esculentus* L.) cultivars. J. Fd. Sci. Techno., 25(5): 303 – 305.
- Çalişir S, Özcan M, Haciseferoğullari H, Yildiz UM. 2005. A Study on some physic-chemical properties of Turkey okra (Hibiscus esculenta L.) seeds. *Journal of Food Engineering*, 68: 73–78.
- Camciuc M, Deplagne M, Vilarem G, Gaset
 A. 1998. Okra Abelmoschus esculentus
 (L.) Moench, a crop with economic potential for set aside acreage in France. Industrial Crops of Products, 7(2-3): 257–264.
- Longe OG, Fetuga BL, Aken'ova ME. 1982. Changes in the composition and carbohydrate constituents of okra (*Abelmoschus esculentus* L.) with age. *Food Chemistry.*, **8**: 27 – 32.
- Martin FW, Rhodes AM. 1983. Seed characteristics of okra and related *Abelmoschus* species. *Qual. Plant. Plant Foods Hum. Nutr.*, **33**: 41 – 49.

- Oyenuga VA. 1968. Nigerian Foods and Feedingstuff: Their Chemistry and Nutritive Value (3rd edn). Ibadan University Press: Nigeria; 90.
- Pham PJ, Peralta MM, Pham LJ. 2003. Okra (*Hibiscus esculentus* L.) seed oil: characterization and potential use for high value products. In *Advanced Research on Plants Lipids*, Murata N, Yamada M, Nishida I, Okuyama H, Sekiya J, Hajime W (eds). Kluwer Academic Publishers: Netherland; 35 – 38.
- Savello PA, Martin FW, Hull JM. 1980. Nutrient composition of Okra seed meals. *J. Agric. Food Chem.*, **28**: 1163 - 1166.
- Sujatha VS, Madaan TR, Seshadri VS. 1986. Oil content and its quality in seeds of wild and cultivated species of *Abelmoschus. Indian Journal of Agriculture Sciences*, **56**(9): 657 - 660.