

## IMPACT OF LONG-TERM TILLAGE, CROP ROTATION AND NITROGEN FERTILIZATION ON SELECTED SOIL PROPERTIES IN NIGERIAN SAVANNAH ALFISOL

### J.D. Daniel<sup>1</sup>, E.A. Manasseh<sup>1, 2</sup> and J.D. Tanko<sup>3</sup>

<sup>1</sup>Department of Soil Science and Agricultural Engineering, Faculty of Agriculture, Usmanu Danfodiyo University, PMB 2346, Sokoto, Nigeria <sup>2</sup>National Agricultural Seeds Council, Northwest Regional Office, Shika-Zaria, Nigeria <sup>3</sup>Department of Botany, Faculty of Science, Usmanu Danfodiyo University,

PMB 2346, Sokoto, Nigeria

#### ABSTRACT

This study was conducted to evaluate long-term tillage (T) practices, crop rotation (CR) and N-fertilization (NR) on soil chemical properties in savanna Alfisols of Nigeria. The aim of the research was to assess the influence of longterm tillage practices [conventional (CT) and reduced tillage (RT)], cereal/legumes [cowpea-maize (C/M), continuous maize (M/M) and soybeanmaize (S/M)] rotation and N-fertilizer [N0 (0 Kg N ha<sup>-1</sup>), N1 (90 Kg N ha<sup>-1</sup>)] rates on selected soil chemical properties and its interaction on soil fertility status at 0 -15 cm depth. The trial was conducted at the Research Farm of Institute for Agricultural Research (IAR), Samaru-Zaria, Nigeria. Split splitplot experiment design was used with three replications: with tillage as main plot, crop rotation as sub-plot and N-fertilizer rates as sub sub-plot. Selected soil properties were analysed to study the impacts of the treatments on soil chemical properties. Results revealed that tillage practices significantly (P<0.05) affect available P with RT (21.478 mg kg<sup>-1</sup>) ranking higher than CT  $(17.831 \text{ mg kg}^{-1})$ . Crop rotation had significant effect (P<0.05) on available P (S/M ranked highest while the least was M/M rotation). Exchangeable K, Ca, Mg and CEC were highly significantly (P < 0.01) influenced by rotations with trend in this order; M/M > S/M > C/M. The interaction of T\*CR on exchangeable Ca, Mg and CEC were significant (P < 0.05). Effects of interaction of T\*CR\*NR showed significant (P<0.05) difference on available phosphorus, exchangeable Ca, Mg and CEC. Therefore, RT\*M/M\*N0 was rated better in improving exchangeable K, Ca, Mg and CEC, while RT\*S/M\*N0 ranked highest in available P in savanna Alfisols.

Keywords: Tillage; soil chemical properties; crop rotation; nitrogen fertilizer

#### **INTRODUCTION**

Agricultural management practices such as tillage impacts significantly on physical, chemical, and biological properties of soil and have immense effects on the productivity and

sustainability of soil. Conventional tillage systems affect long-term soil productivity and has been practiced for years around the globe due to its numerous advantages including loosening the soil, increase soil drainage, root growth and development (Fowler and Rockstrom, 2001). Researchers revealed that intensive tillage accelerate soil organic matter oxidation, decrease soil aggregate stability, aggravate greenhouse gas emission (N<sub>2</sub>O, NO, CO<sub>2</sub>, etc.) and makes the soil vulnerable to soil erosion (Omonode *et al.*, 2011), thereby threatening sustainable crop production. However, sustainable soil management can be practiced through conservation tillage (reduced tillage), high crop residue return, and crop rotation (Hobbs, Sayre. and Gupta, 2008). Conservation tillage which consists of reduced or no-tillage, covered with crop residue; is one of the most effective, efficient and least costly methods of reducing soil erosion, fluctuation in temperature, conserve labour, fuel, and significantly improves soil organic matter and soil moisture (Alvarez, 2005).

Cropping system with quality crop residue returned to the soil can influence soil chemical properties, soil moisture and nutrient uptake. Although crops differ in their capacity to utilize nutrients from the soil, increased residue returned to soil can enhance soil nutrient levels (Sainju *et al.*, 2015a). Grain legumes have long been known to be important components of the traditional cropping systems in the tropics. They are also being considered for soil fertility improvement in cereal-based cropping systems in the Nigerian savannas (Yusuf *et al.*, 2008). These legumes in symbiosis with specific microbes have the capacity to fix atmospheric nitrogen (N<sub>2</sub>) that enables them to grow well on nitrogen (N) impoverished soils without adding fertilizer N. Researchers have also shown that legume-cereal rotation can improve soil fertility principally by increasing organic matter, soil N content and availability as a result of their residue mineralization (Yusuf *et al.*, 2009).

Fertilizers and amendments are applied to ameliorate nutrient deficiency in soils; but extensive applications were reported to degrade soil and environmental quality through soil acidification, N leaching, eutrophication in streams and lakes, and greenhouse gas emissions (Herrero *et al.*, 2010; Sainju *et al.*, 2015a). Soil fertility decline is increasingly viewed as critical problem affecting agricultural productivity and environmental welfare in Africa (Smaling, Nandwa and Janssen, 1997). As soils are exploited, they degrade, especially when continuously cultivated without nutrients and organic matter inputs. The organic matter content of *Alfisols* is easily lost through burning and cultivation. Savanna soils are highly vulnerable to erosion because most of the soils are sandy, low in organic matter and unstable soil aggregates and structure (Odunze, 2003).

Several researchers have worked on the effect of cropping, tillage and various depths though short duration on soil physical, chemical and biological properties in northern Guinea savanna zone of Nigeria (Yusuf *et al.*, 2008; Yusuf *et al.*, 2009; Odunze, 2014; Omeke *et al.*, 2016). However, there is inadequate information on the effects of long-term tillage, crop rotation, nitrogen fertilization on soil chemical properties on savanna *Alfisols* of Nigeria. Therefore, the research seeks to assess the influence of long-term tillage (conventional and reduced tillage) practices, under cereal (*Zea mays* L.) legumes rotation (*Vigna unguiculata* (L.) Walp., and *Glycine max* (L.) Merr.), and nitrogen (N) fertilization on selected soil chemical properties and the influence of the interaction of tillage, crop rotation and N fertilizer rates on soil fertility status. Findings from this study will suggest efficient soil management practices that scientists, extension agent and resource poor farmers can adopt to improve their productivity on a sustainable basis.

### MATERIALS AND METHODS

#### **Experimental Site**

The study was a long-term cropping system research programme that was conducted at one of the research fields of the Institute for Agricultural Research (IAR), Ahmadu Bello University, Zaria; located in northern Guinea savanna zone (latitude  $11^0$  10. 186`N and longitude  $07^0$  36.872`E, with an altitude of 686 m above sea level) having an annual rainfall of 1033 mm distributed between the months of May to October. The rainfall pattern is monomodal. Samaru has a mean temperature of 19.88°C (minimum), 35.07°C (maximum) (IAR Meteorological Station, 2017). The soil is low in inherent fertility; organic matter, cation exchange capacity and dominated by low activity clays (Odunze, 2003). The main soil sub – group is Typic Haplustalf (*Alfisols*) USDA Soil Taxonomy (Ogunwole *et al.*, 2001).

#### **Description of the Field Trials**

The study was based on a 15-year old field trial, which began in 2003 with two tillage practices (reduced and conventional tillage), three rotation crops (cowpea, maize and soybean) and two nitrogen fertilizer rates (0 and 90 kg N ha<sup>-1</sup>); which were laid in a randomized complete block design in a split-split plot arrangement with three replications. Tillage systems were in the main plot, crop rotations were in sub-plot and N fertilizer rates were in the sub-sub plot. The conventional tillage (CT) involved the use local hoe to make ridges. While in reduced tillage (RT), ridges were not made cutlass or hoe was used to tilt the soil when sowing the seeds and herbicides applied to control weeds. Cowpea (IT89 KD – 288), soybean (TGx 1448 - 2E) and maize (SAMMAZ 14) were planted in the first phase (first year) of the rotation, in which the legumes received 40 kg  $P_2O_5$  ha<sup>-1</sup> and 20 kg  $K_2O$  ha<sup>-1</sup> <sup>1</sup> only; whereas the maize received N fertilizer rates stated, in addition to uniform application of 60 kg  $P_2O_5$  ha<sup>-1</sup> and 60 kg K<sub>2</sub>O ha<sup>-1</sup> respectively. In the second phase, maize was grown in all the plots (second year). Each plot was divided into two during the maize phase to accommodate the N fertilizer rates. The rotation system was therefore cowpea - maize, soybean – maize and continuous maize (maize – maize). Each sub-plot has a length of  $6m^2$ and with of 4.5m<sup>2</sup> with six ridges in the plot. There are total of 36 plots.

#### Soil Sample Collection

Soil samples were collected in October 2018. Five soil samples were randomly collected in each plot at 0 - 15 cm depth using an auger. The samples were bulked to form a composite sample. The samples were air-dried under shed; plant residues and pebbles were removed from the samples and gently grounded in a porcelain mortar with pestle which were sieved through 2 mm mesh sieves and subjected to routine soil analysis according to the standard procedure described in IITA (1989).

### Laboratory Analysis

The sieved air-dried samples were subjected to physical and chemical analysis. Particle size distribution was determined using hydrometer method (Gee and Bauder, 1986).

Soil pH was determined by the use of a pH meter connected to a glass electrode in ratio 1:2.5 soil to water and soil to 0.01 M CaCl<sub>2</sub> (Hendershot *et al.*, 1993). The modified Walkley and Black procedure as described by Nelson and Sommers (1982) was used to determine organic carbon. Total nitrogen was determined by micro – Kjeldahl method involving digestion and distillation method as described by Bremner and Mulvaney (1982). Available phosphorus was determined by Bray No. 1 method (Bray and Kurtz, 1945). Basic cations (K<sup>+</sup>, Ca<sup>2+</sup>, Mg<sup>2+</sup> and Na<sup>+</sup>) were extracted in 1.0 M ammonium acetate (NH<sub>4</sub>OAc) at pH 7 (IITA, 1989).

#### **Statistical Analysis**

Data obtained were subjected to analysis of variance (ANOVA) using the Proc ANOVA programme of SAS package (SAS, 2010). Where significant F – values among the treatment combination were separated using Duncan Multiple Range Test (DMRT) at  $P \le 0.05$  (Gomez and Gomez, 1984).

#### **RESULTS AND DISCUSSION**

#### Effects of Tillage, Crop Rotation and N-Fertilizer Rates on Soil Properties

The results on selected soil properties are presented in Table 1. The result shows that the soil texture was predominantly sandy loam soil. This result agrees with the findings of Omeke *et al.* (2014) who revealed sandy loam but varied with the results of Yusuf *et al.* (2009) and Odunze *et al.* (2014) who reported loam and silt loam texture respectively in the same agro-ecological zone. This difference could be attributed to the duration of the cropping; where they focused on short-term crop rotation while this worked on long-term tillage, crop rotation and N-fertilizer rates. Malgwi *et al.* (2000) and Voncir *et al.* (2008) reported that the dominance of sand contents in northern Guinea savanna soils is as a result of sorting of materials by clay eluviation and surface wind erosion. The fact that clay content of the soil was low could be due to sorting of soil material by biological activities, clay migration down the profile or surface erosion by run-off or a combination of these factors (Odunze, 2006). Overall, it implies that such soils are well drained, relatively stable and are suitable for arable crop production.

The effect of tillage on soil pH in H<sub>2</sub>O and 0.01 M CaCl<sub>2</sub> (Table 1) were not significant. Though, the pH in salt of Reduced Tillage (RT) (pH 5.02) was 0.07 times higher than that of Conventional Tillage (CT) (pH 4.95), and these pH values fall within moderately to strongly acidic range. The soil pH is within the range in which most nutrients are available for crop uptake. Similarly, total nitrogen (TN), organic carbon (OC) and exchangeable bases (K, Na, Ca, Mg) and CEC were not significantly influenced by tillage; although, RT recorded marginal increase than CT (Table 1). Also, all the exchangeable bases and CEC are within the moderate fertility status range while TN and OC are low. However, tillage significantly ( $P \le 0.05$ ) influenced available phosphorus with RT treatment (21.48 mg Kg<sup>-1</sup>) ranked higher than CT (17.83 mg Kg<sup>-1</sup>). The significant increase in available P observed in RT could be due to soil management practices that lead to gradual decomposition of crop residues left on the soil surface, thus minimize soil erosion as well as conserve residual P that was applied. The result in this study corroborates with the findings of Dorr de Quadros *et al.* (2012) who revealed significant difference in avail. P influenced by RT, indicating improvement in available P in the system.

The effects of crop rotation on soil pH were not significant. Though, soil pH under continuous maize (M/M) was slightly higher than in the cowpea/maize (C/M) and soybean/maize (S/M) rotation by 0.01–0.16 units (Table 1). The result is in contrast with the report of Yusuf *et al.* (2009) who demonstrated marginal increase in soil pH of legume-cereal rotation than continuous maize. Variation in soil pH of M/M could be due to the quality of maize residues incorporated in the soil and the type of fertilizer applied in the treatments.

From the result obtained, the TN and OC were not significantly influenced by the crop rotation (Table 1). However, the results disagreed with the findings other researchers who noted significant ( $P \le 0.05$ ) difference in TN and OC (Dorr de Quadros *et al.*, 2012 and Omeke, 2017). The differences could be attributed to quality of crop residues incorporated in the soil, depth of sampling and duration of the cropping system. This study also revealed significant ( $P \le 0.05$ ) difference on the effect of crop rotation on available phosphorus. Thus S/M rotation was ranked highest, followed by C/M rotation and the least was continuous maize (M/M). These findings agree with the reports of several researchers who revealed higher concentration of soil P in legume-cereal rotation than in cereal mono-cropping (Hammoc et al., 2016). In contrast, some researchers observed that legume-cereal rotation had no significant effect of cropping system on available P. (Odunze, 2006; Sainju et al., 2015; Sainju et al., 2020) This might be because of improvement in the soil management practices, residual P from fertilizer applied, variation in depths or the duration of the cropping systems. Overall, it implies that the legumes have potential to fix available P. and S/M rotation have higher capacity to fix available P. than C/M and continuous maize treatment through their nodules in the roots

Similarly, effects of crop rotation on exchangeable bases (K, Ca, Mg), and CEC were highly significant ( $P \le 0.01$ ), and continuous maize treatment ranked higher than the legumecereal rotation (Table 1). These results differed with those of Hammoc *et al.* (2016) who reported that crop rotation increased K concentration compared to monocropping after 16 years. In the same vein, some researchers found that crop rotation increased soil Ca and Mg concentration compared with continuous monoculture after 28 years (Lal *et al.*, 1994 and Sainju *et al.*, 2015). However, Odunze (2006) reported non-significant difference in exchangeable cations and CEC in legume-cereal rotation. These results variation may be partly attributed to lower leaching losses of the bases due to the litter on the soil surface, influence of residual effect of fertilizer applied and improvement on long-term impact of cropping system on the stated soil parameters; specifically continuous maize (M/M) which depicted the highest values of exchangeable bases and CEC compared to other crop rotations.

Influence of N-fertilizer rates on soil pH were non-significant (P > 0.05) (Table 1). Though, N1-fertilizer rate (90 kg N ha<sup>-1</sup>) was 0.03 units greater than N0-fertilizer rate (0 kg N ha<sup>-1</sup>). It indicates that N1 fertilizer rate is strongly acidic compared to N0 fertilizer rate. This suggests that increase in N-fertilizer rate tends to decrease soil pH.

Treatment	Sand	Silt	Clay	Textural	-	-	OC	TN	Avail. P	E	U	eable Ba	ses	CEC Cmol kg <sup>-1</sup>
Treatment		g kg <sup>-1</sup>		Class	H <sub>2</sub> 0	CaCl <sub>2</sub>		kg <sup>-1</sup>	mg kg <sup>-1</sup>	K	Na	ol kg <sup>-1</sup> Ca	Mg	
Tillage (T)		g kg					g	кg	nig kg	K	Ina	Ca	wig	
RT	563.22	315.56	121.11	SL	5.82	5.02	8.00	0.46	21.48a	0.21	0.20	5.58	1.50	8.32
CT	531.67			SL	5.76	4.95	7.99	0.42	17.83b	0.21	0.18	5.09	1.40	7.65
SE±					0.03	0.04	0.04	0.03	1.16	0.01	0.02	0.21	0.09	0.25
CR														
C/M	546.59	310.08	143.33	SL	5.83	5.03	8.03	0.04	18.70ab	0.21b	0.18	4.80b	1.28b	7.25b
M/M	551.67	323.33	125.00	SL	5.80	5.04	8.05	0.04	17.56b	0.26a	0.22	6.03a	1.71a	9.00a
S/M	545.00	340.00	115.00	SL	5.74	4.88b	7.92	0.05	22.70a	0.18b	0.18	5.17b	1.36b	7.71b
SE±					0.04	0.05	0.05	0.01	1.43	0.02	0.02	0.26	0.10	0.31
N-Rate														
(kg ha <sup>-1</sup> )														
N0	531.11	347.78	121.11	SL	5.79	5.00	8.00	0.42	20.14	0.23	0.21	5.13	1.88	7.79
N1	563.89	301.67	134.44	SL	5.79	4.97	8.00	0.46	19.16	0.20	0.17	5.53	1.52	8.18
SE±					0.03	0.04	0.44	0.01	1.16	0.01	0.02	0.21	0.09	025
Interactions														
T * CR	NS	NS	NS		NS	NS	NS	NS	NS	NS	NS	0.01*	0.01*	0.01*
T * NR	NS	NS	NS		NS	NS	NS	NS	NS	NS	NS	NS	NS	NS
CR * NR	NS	NS	NS		NS	NS	NS	NS	NS	NS	NS	NS	NS	NS
T * CR * NR	NS	NS	NS		NS	NS	NS	NS	*	NS	NS	**	**	**

Table 1: Effects of Long-term Tillage, Crop Rotation and N-fertilizer Rates on Selected Soil Properties

CT = Conventional tillage, RT= Reduced tillage, NR= Nitrogen fertilizer rate, SL = Sandy loam, C/M = Cowpea-Maize Rotation, M/M = Continuous Maize, S/M = Soybean-Maize Rotation, N0 = 0 kg N ha<sup>-1</sup>, N1 = 90 kg N ha<sup>-1</sup>, TN = Total Nitrogen, OC = Organic carbon, Aval. P = Available Phosphorus, K = Potassium, Na = Sodium, Ca = Calcium, Mg = Magnesium, CEC = Cation Exchange Capacity, \* = Significant at P<0.05, \*\* = Significant at P<0.01, NS = Not significant at either P<0.05 or P<0.01.

Furthermore, the impact N-fertilizer rates on OC and TN was not significant ( $P \le 0.05$ ). This result corroborates the report of Odunze (2003) and Yusuf *et al.* (2009) but varied with the findings of Odunze *et al.* (2014) and Omeke (2017) in the same agro-ecological zone. The variation may be due to difference in N-fertilizer levels, variety of legumes grown as well as the duration of the cropping system. Available P. was not significantly influenced by N-fertilizer rates. This finding is in contrast with the result of Odunze *et al.* (2014) who demonstrated significant ( $P \le 0.05$ ) difference. This could be attributed to the variation in the rate of N fertilizer applied in their treatment. Overall, this result revealed high available P in N0-fertilizer rate (20.14 mg kg<sup>-1</sup>) compared to N90-fertilizer rate (19.16 mg kg<sup>-1</sup>) (Table 1). Similarly, the effects of N-fertilizer rates on exchangeable bases (K, Na, Ca and Mg) and CEC were not significant ( $P \le 0.05$ ) (Table 1). Although, exchangeable bases and CEC were moderate according to the rating of Esu (1991).

# Effects of Interaction of long-term tillage and crop rotation $(T^{\ast}CR)$ on Ca, Mg and CEC

The impact of the interaction of tillage and crop rotation on Ca is shown in Figure 1. The results revealed that exchangeable calcium (Ca) was significantly higher under combination of reduced tillage (RT) and continuous maize (M/M) treatment followed by RT and S/M (soybean/maize) rotation.

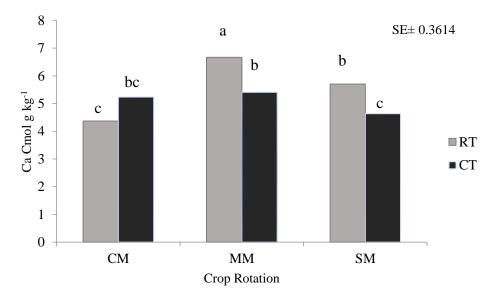


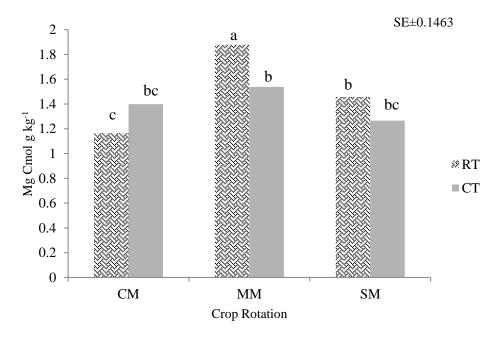
Figure 1: Interaction of long-term tillage and crop rotation on exchangeable calcium

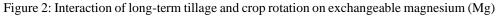
While the interaction of conventional tillage (CT) and S/M rotation was at par with RT and cowpea/maize (CM) rotation. The higher rank noticed in RT\*MM might be due to the presence of crop residue on the soil surface that reduced soil erosion and also minimized the leaching of exchangeable calcium. The result of this study is at variance with the reports

of Sainju *et al.* (2015) and Degu *et al.* (2019) who reported higher calcium content in reduced tillage under legume-cereal rotation compared to reduced tillage under mono-cropping. The difference could be attributed to the length of the cropping system, soil type, quality of the crop used in the rotation or variation in the climatic conditions.

## Influence of interaction of tillage and crop rotation (T\*CR) on exchangeable Magnesium (Mg)

Interaction of long-term tillage and crop rotation on Mg is presented in Figure 2. It revealed that Mg was ranked highest under combination of reduced tillage (RT) and continuous maize (MM) while the least ranked was observed in RT and CM (cowpea-maize) rotation. Other treatment combinations were similar. It worth to note the exchangeable Mg followed a similar trend with the exchangeable Ca content in Figure 1. The high Mg content in RTMM treatment could be due to crop residue inputs on the soil surface which minimized soil erosion and leaching of basic cations.

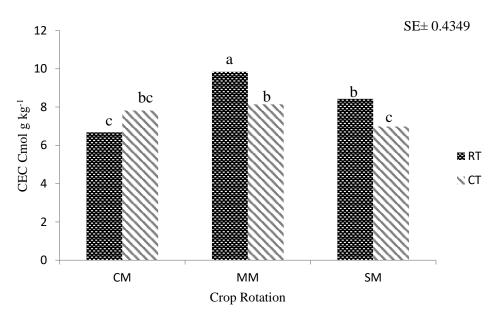




## Impacts of interaction of tillage and crop rotation (T\*CR) on cation exchange capacity (CEC)

The results showed that reduced tillage continuous maize has greater CEC content (a) followed by RT\*SM and CT\*MM which is at par; and the least was observed in RT\*CM and CT\*SM treatment combinations (Figure 3). Also, similar trend was observed in the influence of the interaction of T\*CR on exchangeable Ca and Mg. The higher CEC values could be

due to the presence of greater concentrations of basic cations (K, Ca and Mg) in the trial. Although, the increase in CEC alternates among tillage practices; in other words, there was no consistent pattern.





## Effects of the interaction of tillage practices, crop rotation and N-fertilizer rates (T\*CR\*NR) on significant soil chemical properties

Interaction of long-term tillage, crop rotation and N-fertilizer rates on available phosphorus (avail. P.) were depicted in Table 2. Influence of T\*CR\*NR on available P in RTSMN0 treatment was ranked the highest (28.75 mg kg<sup>-1</sup>) followed by RTSMN1, RTCMN0 and RTMMN (23.85 mg kg<sup>-1</sup>, 23.85 mg kg<sup>-1</sup> and 23.36 mg kg<sup>-1</sup>) while the least ranked was observed in RTSMN0 (13.23 mg kg<sup>-1</sup>) (Table 2). The result differed from Sainju and Alasinrin (2020) who reported that mono-cropping increased Olsen-P compared with crop rotation. They revealed greater Olsen-P in no-tillage continuous barley/wheat (NTCB/W) than no-tillage barley/wheat-peas (NTB/WP) rotation. However, these findings agreed with the reports of several researchers who showed higher available P values in reduced tillage under crop rotation and 0 kg N fertilizer application (Sweeney, 2017; Sainju *et al.*, 2015). The improvement in available P could be attributed to the reduced tillage, crop rotation, zero N fertilizer applied, crop residues incorporated in the soil surface and length of the cropping system.

Impact of interaction of long-term tillage, crop rotation and N-fertilizer rates on exchangeable calcium (Ca) were highly significant ( $P \le 0.05$ ) (Table 2). Reduced tillage continuous maize and 0 kg N ha<sup>-1</sup> (RTM/MN0) was ranked highest followed by RTSMN1

and CTM/MN1, next were RTM/MN1 and CTC/MN0 while the lowest ranked exchangeable Ca was depicted in RTC/MN0 (Table 2).

Interaction of tillage, crop rotation and N-fertilizer rates (T\*CR\*NR) on cation exchangeable capacity (CEC) was highly significant ( $P \le 0.01$ ) and was depicted to have followed similar trend with the exchangeable bases (Table 2); with RTM/MN0 ranked the highest followed by RTS/MN1 and CTM/MN1, next were RTM/MN1 and CTC/MN0 respectively, while the lowest ranked was depicted in RTC/MN0 (Table 2). The greater CEC with RTM/MN0 was probably attributed to the presence of greater concentrations of basic cations in the cropping systems. This result disagrees with that of Sainju and Alasinrin (2020) who reported greater concentration of CEC. The difference could be due to the length of the cropping system, variety of crops in the rotation, soil type, climatic condition and variation in depths. Overall, there was significant improvement in soil fertility status of the interaction of T\*CR\*NR in savanna *Alfisol*. Except TN and OC that need to be improved through application of organic manure and fertilizers.

Soil Property/ Treatment and		С	onventio	onal Tilla	ige (CT)			SE±					
Unit	C/M		M/M		S/M		C/M		M/M		S/M		
	N0	N1	N0	N1	N0	N1	N0	N1	N0	N1	N0	N1	
Avail. P mg kg <sup>-1</sup>	21.72bc	16.01de	14.54d	16.50d	19.27c	18.95cd	13.23d	23.85b	23.36b	15.84d	28.75a	23.85b	2.855
Exch. Bases													
Ca Cmol kg <sup>-1</sup>	6.00bc	4.53cd	4.33cd	6.47b	4.27cd	5.00c	3.80de	5.00c	7.40a	6.00bc	5.07c	6.33b	0.511
Mg Cmol kg <sup>-1</sup>	1.47bc	1.32cd	1.19d	1.88b	1.16de	1.37cd	1.02e	1.31cd	2.18a	1.57bc	1.24d	1.67b	0.207
CEC Cmol kg <sup>-1</sup>	8.60bc	7.03cd	6.93cd	9.40b	6.60cd	7.37c	6.07d	7.30c	10.87a	8.83bc	7.67c	9.20b	0.615

Table 2: Interactions of Long-term	Tillage, Crop Rotation and N-fertiliz	er Rates on Significant Chemical Properties

C/M = Cowpea-Maize Rotation, M/M = Continuous Maize, S/M = Soybean-Maize Rotation, N0 = 0 kg N ha<sup>-1</sup>, N1 = 90 kg N ha<sup>-1</sup>, Aval. P = Available Phosphorus, Exch. = Exchangeable, K = Potassium, Na = Sodium, Ca = Calcium, Mg = Magnesium, CEC = Cation Exchange Capacity, Means with similar letters across the row are the same at*P*<0.05 using DMRT, NS = Not significant at either P<0.05.

#### CONCLUSION

Long-term tillage, crop rotation and nitrogen fertilization were evaluated; the soil texture was sandy loam, soil pH ranged from strongly to moderately acidic, total nitrogen and organic carbon were generally low. The main treatment effects showed significantly high available P though other soil fertility indicators (exchangeable bases and CEC) were moderate; crop rotation effects were significant on some soil chemical properties (available P, exchangeable K, Ca, Mg and CEC) among the cropping systems. Also, interaction of tillage and crop rotation depicted significant difference among exchangeable calcium, magnesium and CEC across the treatment combinations. Interaction of tillage, crop rotation and N-fertilizer rates revealed significant effects on available P., Ca, Mg and CEC. Hence, the study demonstrated that reduced tillage under continuous soybean-maize rotation and 0kg N ha<sup>-1</sup> in savanna *Alfisol* of Nigeria will ensure maintenance of soil fertility and ensure sustainable crop production despite the yield declined.

#### REFERENCES

- Alvarez, R. (2005). A review of nitrogen fertilizer and conservation tillage effects on soil organic carbon storage. Soil Use and Management, 21, 38–52.
- Bray, R.H., & Kurtz, L.T. (1945). Determination of total organic and available forms of phosphorus soils. *Soil Science*, *59*, 45 49
- Bremner, J.M., & Mulvaney, C.S. (1982). Total nitrogen. In: Page, A.L., Miller, R.H., & Keeney, D.R. (Eds.). Methods of soil analysis. Part 2. Chemical and microbiological properties. American Society of Agronomy and Soil Science Society of America, Madison Wisconsin Inc. pp. 593 – 624
- Degu, M., Melese, A., & Tena, W. (2019). Effects of soil conservation practice and crop rotation onselected soil physicochemical properties: The case of Dembecha District, Northwestern Ethiopia. *Applied and Environmental Soil Science*. Article ID 6910879. https://doi.org/10.1155/2019/6910879
- Dorr de Quadros, P. D., Zhalnina, K., Davis-Richardson, A., Fagen, J. R., Drew, J., Bayer, C., ...Triplett, E. W., (2012). The effect of tillage system and crop rotation on soil microbial diversity and composition in a subtropical Acrisol, *Diversity*, 4, 375 – 395. Doi: 10.3390/d4040375.
- Esu, I. E., (1991). Detailed soil survey of NIHORT farm at Bunkure Kano state, Nigeria. Institute for Agricultural Research Samaru, Zaria, Nigeria.
- Fowler, R., & Rockstrom, J. (2001). Conservation tillage for sustainable agriculture; an agrarian revolution gathers momentum in Africa. Soil and Tillage Research, 61, 93 – 107.
- Gee, G. W., & Bauder, J.W. (1986). Soil particle size analysis. In: A. Klute (ed) Methods of Soil Analysis 2nd. No 0 ASA Inc. Madison, Washington D.C. 383 409.
- Gomez, K. A., & Gomez, A.A. (1984). *Statistical Procedures for Agricultural Research*, New York, NY, Page 704.
- Hammoc, W. A., Stott, D. E., Karlen, D. L., & Cambardella, C. A. (2016). Crop, tillage, and landscape effect on near-surface soil quality indices in Indiana. *Soil Science Society* of America Journal, 80, 1638–1652.

- Hendershot, W.H., Laland, H., & Duquette, M. (1993). Soil reaction and exchangeable acidity. *In: Soil sampling and methods of analysis*. Carter, M.R (Ed.). Canadian Society of Soil Science, Lewis publishers London. pp. 141-145.
- Herrero, M., Thorton, P. K., Notenbaert, A. M., Wood, S., Msangi, S., Freeman, H. A., ...Rosegrant, M. (2010). Smart investments in sustainable food productions: Revisiting mixed crop–livestock systems. *Science*, 327, 822–825.
- Hobbs, P. R., Sayre, K., & Gupta, R. (2008). "The role of conservation agriculture in sustainable agriculture." Philosophical Transactions of the Royal Society B, 363(1491), 543–555.
- IITA, (1989). Automated and semi-automated methods for soil and plant analysis. Manual series No. 7. International Institute of Tropical Agriculture (IITA), Ibadan, Nigeria.
- Lal, R., Mahboubi, A.A., & Fausey, N. R. (1994). Long-term tillage and rotation effects on properties of a central Ohio soil. Soil Science Society of America Journal, 58, 517-522.
- Malgwi, W. B., Ojanuga, A. G., Chude, V. O., Kparmwang, T., & Raji, R. A. (2000). Morphological and physical properties of some soils at Samaru, Zaria, Nigeria. *Nigerian Journal Soil Research*, 1, 58-64.
- Nelson, D. W., & Sommers, L. E. (1982). Total carbon, organic carbon and organic matter. *In*: Methods of Soil Analysis, Part 2, 2<sup>nd</sup> ed., Ed. Agronomy. *American Society of Agronomy*, 9,961 – 1010.
- Odunze, A.C. (2003). Effect of forage incorporation on selected soil chemical properties in Northern Guinea Savanna of Nigeria. *Journal of Sustainable Agriculture*, 22, 1 12.
- Odunze, A.C. (2006). Soil properties and management strategies for some sub-humid savanna zone *Alfisols* in Kaduna State, Nigeria. *Samaru Journal of Agricultural Resources*, 22, 3 14.
- Odunze, A.C., Tseja, M. J., Abu, S., Tarfa Bitrus D., Mel, O., & Khan, Z. (2014). Effect of tillage, fertilizer and sorghum/desmodium intercrop cultivation on soils' quality and yield of sorghum in an *Alfisol* of a Northern Guinea savanna of Nigeria. *International Journal of Plant & Soil Science*, 3(11), 1490 – 1503.
- Ogunwole, J.O., Babalola, O.A., Oyinlola E.Y., & Raji, B.A. (2001). A pedological characterization of soils in the Savanna Area of Nigeria. *Samaru Journal of Agricultural Resources*, 17, 71 77.
- Omeke, J. O., Yusuf, A.A., Uyovbisere, E. O. & Abu, S. T. (2014). Effect of tillage, cropping system and rhizobium inoculation on micronutrients status of a Savanna Alfisol. *Proceedings of the 38<sup>th</sup> Annual conference of the Soil Science Society of Nigeria* (SSSN) held between 10 - 14<sup>th</sup> at university of Uyo, Uyo Nigeria, p 451.
- Omeke, J. O., Yusuf, A. A., Uyovbisere, E. O., & Abu, S. T. (2016). Assessment of Microbial Biomass Carbon and Nitrogen under Tillage, Cropping Systems and N Fertilizer Rate in the Savanna *Alfisol* of Nigeria. *Academia Journal of Agricultural Research*, 4(5), 258-267.
- Omeke, J.O. (2017). Short-term effect of tillage, bradyrhizobium inoculation and nitrogen fertilizer application on carbon stock and soil nitrogen in maize-soybean cropping systems in Nigeria *Alfisol. Nigerian Agricultural Journal*, 48 (2).
- Omonode, R. A., Smith, D. R., Gál, A., & Vyn, T. J. (2011). Soil nitrous oxide emissions in corn following three decades of tillage and rotation treatments. *Soil Science Society* of America Journal, 75, 152–163.

- Sainju, U.M., Allen, B.L., Caesar-TonThat, T., & Lenssen, A.W. (2015a). Dryland soil chemical properties and crop yields affected by long-term tillage and cropping sequence. Springer Plus, 4, 230.
- Sainju, M.U & Alasinrin, S.Y (2020). Changes in soil chemical properties and crop yields with long-term cropping system and nitrogen fertilization. Agrosystems, Geoscience & Environment. 2020; 3:e20019. <u>https://doi.org/10.1002/agg2.20019</u>
- SAS (2010). SAS/STAT. User's Guide, version 6, 4th Edn. Vol. 2. SAS (Statistical Analysis System), Cary, N.C., U.S.A.
- Smaling, E. M. A., Nandwa, S. M., & Janssen, B. H. (1997). Soil fertility in Africa is at stake. *In*: Buresh, R.J. *et al.*, (Ed.) *Replenishing soil fertility in Africa*. (pp. 47 - 61). Soil Science Society America Special Publication, 51.
- Sweeney, D. W. (2017). Does 20 years of tillage and nitrogen fertilization influence properties of a claypan soil in the eastern Great Plains. *Agricultural & Environmental Letters*, 2, 170025. https://doi.org/10.2134/ael2017/08.0025
- Valette, J. A., & Ibanga, I. J. (1984). The detailed soil survey of the experimental farm of the Institute for Agricultural Research Farm, Samaru, Zaria, Nigeria. Soil survey bulletin. Ahmadu Bello University, Zaria, Nigeria.
- Voncir, N., Mustapha, S., Tenebe, V.A., Kumo, A.L., & Kushwaha, S. (2008). Content and profile distribution of extractable zinc (Zn) and some physicochemical properties of soil along a toposequence at Bauchi, Northern Guinea Savanna of Nigeria. *International Journal of Soil Science*, 3, 62 – 68.
- Yusuf, A. A., Abadoo, R. C., Iwuafor, O. N. E., & Olufajo, O. O. (2008). Genotype effect of cowpea and soybean on nodulation, N2- fixation and N-balance in the Northern Guinea Savanna of Nigeria. *Journal of Agronomy*, 7 (3), 258 – 264.
- Yusuf, A. A., Iwuafor, O. N. E., Abadoo, R. C., Olufajo, O. O., & Sanginga, N. (2009). Effect of crop rotation and nitrogen fertilization on yield and nitrogen efficiency in maize in the northern Guinea savanna of Nigeria. *African Journal of Agricultural Research*, 4(10), 913 – 921.