

## Abundance, Distribution, Morphometric, Feeding Evaluation and the Reproductive Strategies of Gymnarchus niloticus in the Lower River Niger at Agenebode, Edo State Nigeria

# <sup>\*1</sup>AGBUGUI, MO; <sup>1</sup>ABHULIMEN, FE; <sup>2</sup>ADENIYI, AO

\*1Department of Biological Sciences, Edo State University, Uzairue, Edo State, Nigeria
<sup>2</sup>Department of Aquaculture and Fisheries Management, University of Ibadan, Ibadan, Oyo State, Nigeria
\*Corresponding Author Email: agbugui.marian@edouniversity.edu.ng; Tel: 08035048400

**ABSTRACT:** The study of the numerous areas of biology of fish produces ample and relevant information that aids scientist to explore, know and maintain the survival, growth, continuity and sustainability of life of various fish species. A total of 94 specimens of Gymnarchus niloticus were collected from River Niger at Agenebode during the sample period that ranged from 14 - 94 cm total length ( $54.88 \pm 17.92$ ); weighed 424 - 2281g ( $1569.61 \pm 422.85$ ). The length weight relationship (LWR) of G. niloticus in this study showed a negative (b<3) allometric growth pattern. Out of the 94 specimens analysed 54 males and 40 females were examined with a ratio of 1:1.4. Insects and decapods were the major food of the juveniles of Gymnarchus niloticus while the major food of preference of the sub adults and adults were Fish and insects with 27.12%, and 27.97% by FO. Gymnarchus niloticus possesses a single ovary in the female and single testis in the male which is often referred to as unpaired gonad. Fecundity ranged between 620 to 1378 eggs with a mean of  $957.69 \pm 112.31$ eggs in females. The relationship between fecundity (F) and weight (W) and fecundity and standard length (SL) showed that fecundity is more related to weight than length of fish. Log F = 820.66 + 0.11 W and Log F = 151.23 + 5.31 SL. Fecundity had a positive significant correlation (P<0.05) with both somatic weight (r = 0.714) and standard length (r = 0.714) 0.657) of fish. Ova diameter showed a ranged between 3.5 and 7.9 mm with a mean of  $4.72 \pm \text{SD1.69}$  mm and it had significant relationship (P<0.05) with total weight, gonad weight and maturity stage. Gymnarchus niloticus in the Lower River Niger at Agenebode showed that G. niloticus has an unpaired gonad in both sexes, a gonochoristic reproductive pattern. Fecundity is low and the ova are large. They are small brood spawners with asynchronous breeding strategy. The attributes of G. niloticus obtained from this study reveals that the fish species is a good candidate for fish culture.

#### DOI: https://dx.doi.org/10.4314/jasem.v25i8.5

**Copyright:** *Copyright* © 2021 Agbugui *et al.* This is an open access article distributed under the Creative Commons Attribution License (CCL), which permits unrestricted use, distribution, and reproduction in any medium, provided the original work is properly cited.

Dates: Received: 10 May 2021; Revised: 28 June 2021; Accepted: 01 July 2021

Keywords: abundance, condition factor, gonadosomatic index, food and feeding habits, unpaired gonad

The study of the biology of fish species enables the primary and relevant knowledge to be obtained for the survival, growth, continuity and sustainability of life. Inquiry into the size, age, morphometry, and nutrition and reproduction strategies will avail science on the rate of growth, ecological capacity, habitat sustainability, and the degree of survival of species. The state of fish species is often able to reveal its condition status in relation to its well being, growth, availability and abundance of food, digestive capability, the ability of species to reproduce, the gonadosomatic index, fecundity. It has been reported by Oluwole et al. (2019) that the size of fish increases with relation to its food and feeding habits, availability of food and fecundity. Consequently, there is a dire need to elucidate the factors on the biology of valuable fish species. Dietary composition and feeding habits of fish often vary with fish species, size, time, season, habitats and other factors all intrinsic links with the environment (Vahabnezhad et al., 2021). To this extent, dietary items of fish are often determined

indirectly based on analysis of stomach contents. This may also furnish information on feeding habits besides associated feeding structural traits, for instance gut analyses are basal requirement for fish survival (Opadokun and Ajani, 2015). Gymnarchus niloticus belonging to the family Gymnarchidae is the only extant member of the order Osteoglossiformes (Freose and Pauly, 2021). The desire to commercialize and culture this fish species is gradually gaining attention of fisheries scientists. It's hard flesh, good taste, mineral and nutritious value, economic value and gradual decrease in distribution and catch gives a lead for worry. The bulk of the information regarding the G. niloticus is at taxonomy level. Comprehensive information of the food and feeding habits, condition factor, the morphometric, gonad morphology, fecundity and reproductive strategies and other biological features of the fish in the river at Agenebode is yet to be documented, this study will provide information for knowledge, documentation and its use in fisheries biology and management, fish culture,

\*Corresponding Author Email: agbugui.marian@edouniversity.edu.ng; Tel: 08035048400

1372

preparation and formulation of fed for growth stages of fish, its breeding practice, hence this study.

#### MATERIALS AND METHODS

*Study Area:* The River Niger at Agenebode is located at 706'N 642'E. Agenebode is a waterside town located by the banks of the River Niger. It is located at the lower River Niger, typically with a humid climate and weather of approximately 32 ° C. The area is

marked by 2 seasons, the wet season and the dry season. The wet season is from April to October while the dry season is from November to March. The River serves the people of Edo and its environs with a route for transportation to other neighboring communities; a fishing spot and fishery; market and a source of water for domestic purposes, farm, irrigation, industrial purposes and trading location for local traders and the riparian localities at the popular Agenebode Market.

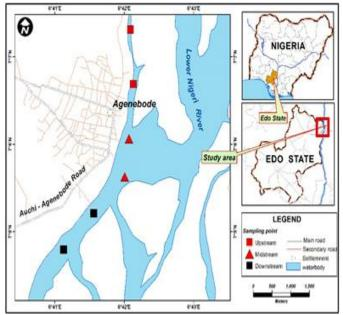


Fig. 1 Map of Lower River Niger showing sampling stations

*Collection of specimens and sampling:* A total of seventy three (73) fish species were collected fortnightly for 12 months from November 2019 to October 2020 from three stations (based on the landing sites of fishing localities) from catch landings of fisher folks by the use of canoes, gill nets, cast nets, drag nets, fish traps and calabashes. Samples of fishes were transported to the Laboratory of the Department of Biological Sciences, Edo State University Uzairue, Edo State. Fishes were rinsed, wiped dry and identified to species level using guides, keys and pictures provided by Froese and Pauly (2020) and Reed *et al.*, (1967) and Pandey and Shukla (2005) and then preserved in 5% formalin.

*Morphological Parameters:* The standard length (cm), total length (cm), head length (cm), gape mouth (cm), girth length, and weight (g) of *G. niloticus* were obtained by using a graduated ruler and tape a measuring board and a digital electronic scale (Storius 177). These were recorded and analysed. Fin counts and measurements were also taken and recorded.

Determination of Sex: Sex could not be obtained from external observation. The stomach was split open from the lower abdominal region to determine the sex. Sex was determined by visual and microscopic observation of the gonads. Where there was the presence of one ovaries the fish was referred as females, the presence of a sperm sac was connoted as males.

Length – weight relationship: The Standard length (SL) and body weight (W) were measured from the fresh samples to the nearest 0.1 cm and 0.01 g respectively. The length – weight relationships were estimated from the formula, W = a L b, where W is total body weight (g), L is the total length (cm), a and b are the coefficients of the functional regression between W and L. This relationship was transformed into a linear form by the equation:

$$Log W = Log a + b log L$$

*Condition Factor:* The condition factor 'K' was calculated by the following formula given by (Pauly, 1983):

Abundance, Distribution, Morphometric, Feeding Evaluation.....

$$\frac{(K = 100 W)}{L^3}$$

Where: W = total weight of fish in grams; K = condition factor; L= total length of fish in centimeters.It was calculated for both sexes separately and then for the combined sexes. Variations of K with season and size groups were also determined. Gonadosomatic Index (GSI).

*Gonadosomatic Index (GSI):* The Gonadosomatic Index of samples of *Gymnarchus niloticus* were determined according to Ugwamba *et al.*, (1991) as follows

$$GSI = \frac{weight of gonad X \, 100}{weight of fish}$$

The monthly catches were sorted into sexes. The mature female ovaries were analysed and used to determine the GSI.

*Fecundity:* Ovaries of the mature fish were removed and placed gently in boiling water and allowed to boil for 20 minutes. The eggs became hard enough for easy counting. The boiled eggs were then stored in 5% formalin. 1.00g of the whole ovaries was cut off. The cut section of the eggs were carefully counted and multiplied by the total weight of the ovary to give the total number of eggs.

The maturity stages of the ovaries were classified according to Nikolsky (1963):

Stage 1 – Immature, Stage II-Quiescent, Stage III - Maturing, Stage IV-Mature,

Stage V - Running, Stage VI -Spent.

*Egg diameter:* Egg diameter (mm) was measured with an ocular micrometer. A stage micrometer was earlier used to calibrate the microscope. Diameters of twenty eggs randomly selected from each ovary were measured and their mean was taken as the average egg diameter.

Determination of Food and Feeding Habits: Each stomach was split open and the contents emptied into a petri dish. The contents were observed under a hand lens and the food materials and identified.

*Frequency of occurrence method (FO):* In the frequency of occurrence method the individual food matter in the stomach were sorted and identified. The number of stomachs in which each food item occurred was expressed as a percentage of the total number of stomachs with food examined.

*Numerical method:* This method involves counting the number of each food item present in the stomach of a fish and summing these numbers to obtain the total number of all food items found in the stomach. The number of each food item is then expressed as a percentage of the total number of all food items. It was expressed as

Percentage number of a food item =  $\frac{Total number of a particular food item}{Total number of a particular food item} x 100$ 

*Importance of food index (IRI):* The importance of various food items were determined with the index of food importance following a method Ugwumba and Ugwumba (2007)

$$IRI = (Cn + Cw) X F$$

Where IRI = index of relative importance; Cn = percentage of numerical composition; Cw = percentage of gravimetric composition; F = percentage of frequency of occurrence

The dietary compositions for the species examined were expressed as percentages, that is

$$\% IRI = (Cn + Cw) X F X 100$$

Food item with %IRI  $\geq$  3 are regarded as primary,  $\geq$  0.1 to <3 are secondary where as  $\leq$  0.1 are considered as incidental food items.

*Prey-predator relationship:* The relationship between the total body length and total weight of *G. niloticus* and prey body weight was determined and described by the equation;

$$YL = a + bXL (Ogari, 1988)$$

Where YL = Prey body weight (g), XL = G. *niloticus* body length (cm) or body weight (g).

*Relative Importance Index (RI):* This was calculated for each prey and group of preys based on the Absolute Importance Index (AI) (George and Hardley 1979). Gut lengths of specimen were measured with a rule (precision 0.1 mm) after internal dissection.

*The Relative Gut Length (RGL):* This was expressed as the ratio of total length of gut to total body length (Biswass 1993)

$$RGL = \frac{\text{total lenght of gut}}{\text{total length of fish}}$$

Where fish can be classified as herbivorous (RGL>1), carnivorous (RGL<1) or omnivorous (RGL =, or>, or <1).

*Statistical analyses:* Microsoft Excel was used to calculate and analyse statistical analyses

### **RESULTS AND DISCUSSION**

Total lengths of *Gymnarchus niloticus* (n = 94) collected from River Niger at Agenebode during the sample period ranged from 14 - 94 cm total length (54.88 $\pm$  17.92); weighed 424 - 2281g (1569.61 $\pm$  422.85). The length weight relationship (LWR) of *G. niloticus* in this study showed a negative (b<3) allometric growth pattern, the LWR is presented as:

	a	b	<b>r</b> <sup>2</sup>	R
LWR	0.826	1.767	0.82	0.91
K	0.703			

This growth *pattern* indicates that the fish grows more in length than its weight. This finding is in agreement with Odo *et al.*, (2012); Odo *et al.*, (2013): Ayoade, (2018) on the LWR of *G. niloticus* however, it is in contrast with the findings of Oluwale *et al.*, (2019) with an isometric growth pattern for *G. niloticus*. There was no variation in the pattern of growth between juveniles, sub adults and adult species. All stages of growth showed negative allometric pattern during the period of this study. Differences in growth pattern observed within species and between species arise from variations in nature of habitat, availability of food, sexual maturity, condition factor of species at a particular time Kharat *et al.*, (2008); Agbugui and Deekae (2013); Agbugui and Oniye (2016); Agbugui *et al.*, (2014); Agbugui and Abhulimen (2018); Agbugui *et al.*, (2021). Condition factor of *G. niloticus* in this study was lower in the rainy (July to September) season than in the dry season. Generally the mean condition factor was <1. However, fishes were in good condition throughout the study period.

*Dietary composition:* Out of the 94 specimens analysed throughout the sampling period, 54 males and 40 females were examined with a ratio of 1:1.4 which is a departure from the expected theoretical ratio of 1:1 (Oniye and Onimisi 2011). The stomachs examined, (49 %) had empty stomachs. Insects and decapods were the major food of the juveniles of *Gymnarchus niloticus* while the major food of preference of the sub adults and adults as recorded on (Table 1) were Fish and insects with 27.12%, and 27.97% by FO.

Table 1: Percentage composition of various food species consumed by G. niloticus
--

	8			a op o coo co		
Species	%NO	%FO	%W	IRI	%IRI	%IGR
Fish	23.38	27.12	35.96	0.30	29.67	8.04
Shrimps	19.48	16.10	21.35	0.20	20.41	3.29
Crabs	14.29	10.17	17.98	0.16	16.13	1.64
Insects	35.06	27.97	17.98	0.27	26.52	7.42
Copepods	7.79	18.64	6.74	0.07	7.27	1.35
TOTAL	100	100	100	1.00	100.00	100

Crustaceans, insects and decapods were diets observed in the stomachs of juveniles, sub adults and adults were stomached with decapods and fishes. This finding was also reported by Olaoluwa *et al.*, (2016). Consequently, this finding should be a driving factor in the preparation and formulation of artificial diets for *G. niloticus* to comprise of basic nutrients to correlate with the nutrient values of food and feed preferences at different growth stages. There is however limiting information on the diets of fish juveniles in the wild especially for *G. niloticus*.

The gut length of *G. niloticus* obtained in this study was 0.77. This result relates with the expectation of carnivorous species with regards to the relationship between length of *G. niloticus* fish and gut length and feeding habits. The gut morphometric then revealed a composite of elongated an extended git that is folded to fit the abdominal cavity. RGL according to Biswas (1993) classifies fish habits as herbivorous (RGL>1), carnivorous (RGL<1) or omnivorous (RGL =, or>, or

<1). In any case, the food and feeding habits of G. niloticus reveals that a carnivorous feeding habit with a gut length 0.77 clearly fits it classification as omnivorous. The food and feeding habits of fish species will depend on its nature of gut, food availability, season and abundance of food, habitat, and condition factor, stages of gonadal development, inter and intraspecific competition (Stergiou and Karpouzi 2002; Elliott and Bellwood 2003; Olowale et al., 2016; Gurkan, S. and Taskavak, E. 2019; Vahabnezhad et al., 2021; Agbugui et al., 2021). These information obtained in this study are key to the basis of diet formulation for species in culture for optimal fish survival. In the study of the gobies, it was sated that gut morphology might not be a true representation of trophic levels as the omnivores species (Amblygobius phalaena and Valenciennea sexguttata) showed higher GL and RGL than the carnivore Cryptocentrus cinctus, as would be expected, the highly specialized herbivore Again,

Austrolethops wardi exhibited a short gut which was probably related to species evolutionary history. According to Biswass (1993) and Agbugui *et al.* (2021), gut length are expected to reflect diet as predators commonly have short and simple guts, while in omnivores and herbivores they are extended and complicated reflecting extensive digestibility and nutrient content and absorption of a species' preferred food item. The prey –predator relationship of *G. niloticus* revealed that fish weight was more related to prey size (Fig 2)

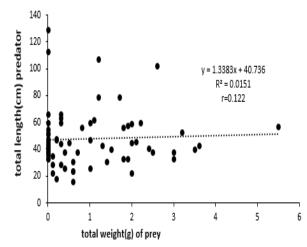


Fig 2. Relationship between prey body weight and total length of *G. niloticus* 

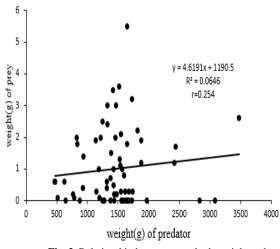


Fig. 3. Relationship between prey body weight and total weight of *G. niloticus* 

*Gymnarchus niloticus* possesses a single ovary in the female and single testis in the male which is often referred to as unpaired gonad. Unpaired gonad are also reported in *Notopterus notopterus* and *Heterotis niloticus* and (Dalela *et al.*, 1976; Opadokun and Ajani 2015; Agbugui *et al.*, 2021) unlike most species with paired gonad structure. In this study as reported

earlier, more males were observed than females in a ratio of 1:1.4, this occurrence could be a reproductive strategy to successfully fertilize the small quantity of eggs laid, to assist in brooding and caring of young. In this study, the breeding period of G. niloticus was noticed to have two peaks (May to July and October to January). This extension in the breeding period could be a strategy to ensure that the offspring of G. niloticus relatively reaches large size to place them in a position where fish species are optimally available within the year. Only 13 gravid females and 5 mature males were recorded in this study. This could be as a result of the nature of the river, where breeding females and males are resigned in nest that are not easily reached by fisher men and fishing nest, furthermore, the adults continue to guard the young after hatching as also was report by (Opadokun and Ajani 2015; Opadokun et al., 2015). In this study mature and gravid fish species were from 1800g to 3000g and length of 60-110cm. Gravid species were reported from May to July and from November to January while other gonad stages were seen from March to May and from August to November. No spent gonad stages was observed in this study. The stages of gonad development in G. niloticus is presented in Table 2.

Fecundity ranged between 620 to 1378 eggs with a mean of  $957.69 \pm 112.31$  eggs in females. The relationship between fecundity (F) and weight (W) and fecundity and standard length (SL) showed that fecundity is more related to weight than length of fish. Log F = 820.66 + 0.11 W and Log F = 151.23 + 5.31SL. Fecundity had a positive significant correlation (P < 0.05) with both somatic weight (r = 0.714) and standard length (r = 0.657) of fish. Ova diameter showed a ranged between 3.5 and 7.9 mm with a mean of 4.72 ± SD1.69 mm and it had significant relationship (P<0.05) with total weight, gonad weight and maturity stage. According to this study the fecundity of G. niloticus could be referred to as low when compared to fish species like the Mormyrus rume with 2991 eggs, P. jubelini, Protopterus annectens, P. bichir, and to those of high fecundity like Synodontis schall with 7130 to 73000 and Clarias gariepinus (Willoughby, 1974; Oniye and Onimisi 2011).

The breeding period of most tropical fishes coincided with the rainy season where and when the physicochemical parameters, conditions of the aquatic environment are favourable, and various food species are in abundant (Agbugui and Deekae, 2013; Oluwale *et al.*, 2019). All year round breeding in fish species have been reported for *Pseudotolithus senegalensis* and *P. typus* (Anyanwu, 1990).

Gonad stage		Macroscopic character
	Testis	Ovaries
I. Immature	Not encountered	Not encountered
II. Quiescent	Testis were small and creamy in colour	The quiescent stage had ovaries that were translucent and creamy in colour, oocytes were not visible to the naked eye, blood vessels were seen on the surface of ovaries.
III. Maturing	The males had small milt that was milky in colour.	The maturing stage had ovaries that were amber in colour with reddish patches indicating the presence of blood vessels. Oocytes were translucent and were not visible to the naked eye, blood vessels were seen on the surface of ovaries
IV. Mature	The mature stage had larger milt that could be released with some pressure while the	Oocytes were amber and sometimes reddish in colour. Oocytes could be seen with naked eye and counted easily.
V. Running	Milt could be released with little pressure	Eggs could be released with little pressure
VI. Spent	Not encountered	Not encountered

**Table 2:** Stages of gonad developments observed in G. niloticus

Table 3. Variation in Gonadosomatic Index of G. niloticus from the Lower River Niger at Agenebode in Edo State Nigeria

Parameters	Ν	Range of GSI	Mean ±S.D
Dry season	08	0.7-5.3	3.2±0.22
Rainy season Sex	10	5.6-15.8	10.88±0.36
Male	05	0.52-4.28	2.5±1.39
Female	13	5.1-15.86	8.66±2.13

*Conclusion: Gymnarchus niloticus in the* Lower River Niger at Agenebode showed that *G. niloticus* has an unpaired gonad in both sexes, a gonochoristic reproductive pattern. Fecundity is low and the ova are large. They are small brood spawners with asynchronous breeding strategy. The attributes of *G. niloticus* obtained from this study reveals that the fish species is a good candidate for fish culture.

#### REFERENCES

- Agbugui, MO; Abhulimen, EF (2018). Morphometric and Meristic Characteristics of *Protopterus* annectens (Owen, 1839) in River Niger at Agenebode, Edo State. J. Fisheries and Aquatic Sci. 13(2)76-1
- Agbugui, MO; Abhulimen, FE; Hassan, MZ (2021). Distribution, Morphometrics, Feeding Evaluation and the Reproductive Capacity of *Polypterus bichir* from the River Niger at Agenebode in Edo State Nigeria. *Journal of Agriculture and Veterinary Science* (IOSR-JAVS) 14(6) I: 45-53
- Agbugui, MO; Deekae, SN (2013). Assessment of the physico-chemical parameters and Quality of water of the New Calabar-Bonny River, Port-Harcourt, Nigeria. *Cancer Biology* 4(1):1-9
- Agbugui, MO; Oniye, S J; Deekae, SN; Auta, J (2014). The food and feeding habits of the Sompat grunt *Pomadasys jubelini* (Cuvier, 1830) in the New Calabar – Bonny River, Port Harcourt, Rivers state, Nigeria. *Stem Cell*, 4(4): 55-61

- Agbugui, MO; Oniye, SJ (2016). Aspects of the Reproductive biology of the Grunt *Pomadasys jubelini* (Curvier, 1860) in the New Calabar-Bonny River, Rivers State, Nigeria. *International Journal of Engineering and Scientific Research*. 7(10) 166-1680.
- Agbugui, MO; Oniye, SJ (2019a). Aspects of the Reproductive Biology of the West African Lung fish, *Protopterus annectens* in the River Niger at Agenebode. *Egyptian J. Aquatic Biology and Fisheries*. 23(1)37-45
- Agbugui, MO; Oniye, SJ (2019b). The Mouth and Gastro-Intestinal Tract of the Lung Fish Protopterus annectens (Owen, 1839) in River Niger at Agenebode, Edo state, Nigeria. Egyptian Journal of Aquatic Biology and Fisheries. 23(4): 181-188
- Anyanwu, AO (1990). Some aspects of the reproductive biology of the croakers, *Pseudotolithus senegalensis* and *P. typus* (Bleaker) off the coast of Lagos, Nigeria. *Journal of Aquatic Sciences* 5:59-64
- Anyanwu, AO (1990). Some aspects of the reproductive biology of the croakers, *Pseudotolithus senegalensis*, (C & V) and *P. typus* (Bleaker) off the coast of Lagos, Nigeria. *J. Aquatic Sciences*. 5:59-64
- Ayoade, AA; Ikulala, AOO (2018). Length weight relationship, condition factor and stomach contents of *Hemichromis bimaculatus*, Sarotherodon melanotheron and Chromido tilapia guentheri (Perciformes: Cichlidae) in Eleiyele Lake,

AGBUGUI, MO; ABHULIMEN, FE; ADENIYI, AO

Southwestern Nigeria. *Revista de Biologia Tropical*. 55(**3-4**):969-977

- Bagenal, TB (1978). Methods for assessment of fish production in fresh water. Blackwell Scientific publications Ltd. Oxford. 40-46:165-178.
- Biswas, SP (1993). *Manual of methods in fish biology*. The South Asian publishers Pty ltd. 3 Nejati subhoshmary. Daryagam, New Dehli, India. 157P.
- Dalela, RC; Rani, M; Verma, SR (1979). Comparative study of the morph-histology of gonads of three teleost species. *Gegebbaurs Morphol Jahrb*. 122(4): 334-440
- Elliott, JP; Bellwood, DR (2003). Alimentary tract morphology and diet in three coral reef fish families. *J. Fish Biol.* 63, 1598–1609.
- Falaye, AE; Opadokun, IO; Ajani, EK (2015). Seasonal variation in the length weight relationship and seasonal condition factor of *Gymnarchus niloticus* (Cuvier, 1829) in Lekki Lagoon, Lagos State, Nigeria. *International J. Fish. Aquatic Stud.* 2(6)159-162
- Froese, R; Pauly, P (2021). www.fishbase.com. G. niloticus. retrieved 09/12/2020
- Froese, R; Pauly, P (2021). www.fishbase.com. Food and feeding of *G. niloticus*. retrieved 12/6/2021
- George, EL; Hadely, WH (1979). Food and habitat partitioning between rock bass (*Ambloplites rupestris*) and small mouth bass (*Micropterus dolomieu*) young of year. *Transactions of American Fish Society*. 108:253-261.
- Gurkan, S; Taskavak, E (2019). The relationship between fut length and prey preference of three pipe fishes Syngnathus acus, Syngnathus typhle, Neropis aphidion (Linnaeus, 1758). Species distributed in Aegean Sea Turk. Iranian J. Fisheries Sci. 18(4)1093-1100.
- Kharat, SS; Khillare, YK; Dahanukar, N (2008). Allometric scaling in growth and reproduction of a freshwater loach *Nemacheilus mooreh* (Sykes, 1839). *Elec. J. Ichthyology*. 4(1):8-17
- Nikolsky, GV (1963). *The Ecology of Fishes*. Academy Press, London and New York. 98pp
- Odo, G.E; Dibau, E; Ekeh, FN; Ivoke, N; Asogwa, CN; Avoaja, DA; Atama, N (2013). The breeding biology and hematological profile of *G. niloticus* (Curvier 1829 (osteglosiformis; Gymnarchidae) in Semi

intensely managed ponds in the floodplain of the river Anambra, Nigeria. J. Fisheries and Aquaculture. 4(2): 103-109

- Odo, GE; Onoja, SU; Onyishi, GC (2012). The biology of Parachana obscura (Osteichthyes: Channidae in the Anambra Flood River System, Nigeria. International Journal of Fisheries and Aquaculture. 4(8):154-169
- Ogari, J (1988). Predator prey relationship in Lake Victoria with special reference to Nile perch, *Lates niloticus* (Linne) *CIFA*/op, 15: 53-67
- Oluwale, FV; Ugwumba, AAA; Ugwumba, AA (2019). Aspects of the biology of juvenile Aba, Gymnarchus niloticus (Curvier 1829) from Epe Lagoon, Lagos, Nigeria. Inter. J. Fisheries and Aquatic Stud. 7(3): 267-274
- Oniye, SJ; Onimisi, HU (2011). Some aspects of the reproductive biology of *Hyperopisus bebe* occidentalis (Gunther) in Zaria dam, Nigeria. Nigerian J. fisheries 8(1):232-235
- Opadokun, IO; Ajani, EK (2015). Some aspects of the reproductive biology of *Gymnarchus niloticus* Cuvier, 1829 (Knifefish) in Lekki Lagoon, Nigeria. *Inter. J. Fisheries and Aquatic Stud.* 2(3): 166-170
- Pandey, K; Shukla, JP (2005). *Fish and Fisheries*. A text book for university students. Rastogic Publications. 500pp.
- Pauly, D (1983). Some simple methods for the assessment of tropical fish stocks. FAO Fisheries Technical Paper 234: 52p
- Reed, W; Barchard, J; Hopson, AJ; Jennes J; Yaro, I (1967). Fish and fisheries of Northern Nigeria. Edn 1, Ministry of Agriculture, Northern Nigeria. 31–32.
- Stergiou, KI; Karpouzi, VS (2002). Feeding habits and trophic levels of Mediterranean fish. Rev. Fish Biol. Fisher. 11, 217–254.
- Vahabnezhad, A; Taghavi Motlagh, SA; Ghodrati, SM (2021). Seasonal variations in diet and feeding habits of *Saurida tumbil* (Bloch, 1795), *Netuma thalassina* (Rüppell, 1837) and *Pomadasys kaakan* (Cuvier, 1830) in the northern coasts of the Oman Sea. *Iranian J. Fisheries Sci.* 20(3) 694-709 2021
- Willoughby, N (1974). The ecology of the genus Synodontis (Pisces: Siluroidei) in Lake Kainji, Nigeria. Ph.D Thesis. University of Southamton,