www.niprdjopat.gov.net; niprdjopat@gmail.com

JOPAT Vol 20(1), 502–517, Jan – June. 2021 Edition.

ISSN2636 – 5448 https://dx.doi.org/10.4314/jopat.v20i1.3

Ethnobotanical survey of anti-malarial plants used in Ilorin metropolis, Nigeria Ibrahim, A. O.; ^{*}Adelakun, K. M.; Adedeji, A. S.; Alaye, S. A. and Oyediran, O. B.

Federal College of Wildlife Management of Forestry Research Institute of Nigeria, P.M.B. 268, New Bussa, Nigeria

Abstract

An ethnobotanical survey of medicinal plants used in the treatment of malaria in Ilorin, Kwara State, Nigeria was carried out between March and June, 2019. Ethno-botanical data were collected by oral interview with the aid of a semi-structured questionnaire administered to forty-seven (47) herb sellers. The respondents were aware of the signs and symptoms of malaria and could readily distinguish the ailments from other feverish symptoms and conditions. Symptoms reported include body weakness, high body temperature (hot skin), loss of appetite, coldness, mouth bitterness, headache, coloured eyes (yellow), sleepless night and urine colouration (yellowish). From the study, a total of thirteen (13) plant species belonging to nine (9) families including Aannonaceae, Aapocynaceae, Rrubiaceae, Oochnaaceae were described as being used for the treatment of malaria. The plant parts used were leaves, root, stem bark and seed with roots being the most used plant part. It was also observed that recipes were made from combination of different parts from more than one plant species including bark, root and leaves while some were made from single plant part. The most preferred mode of administration was oral, while decoction and infusion were the most preferred method of preparation. However, the study observed that Picralima nitida, Enanchia chloranta and Morinda nucida were the frequently mentioned plants. Hence, these plant species could be considered as promising candidates for further scientific validation in the search for new, effective and affordable antimalarial drugs.

*Correspondance e-mail: adelakunkehinde@gmail.com

Keywords: ailment, anti-malaria, decoction, ethnobotanicals, herbs, plant parts.

Introduction

Malaria is a major disease problem in tropical regions of the world, and it is an enormous health, social and economic burden globally especially in sub-Saharan Africa [1, 2, 3]. Federal Ministry of

Health in Nigeria (FMH), [4] reported malaria as a major disease in Nigeria becoming more resistant to a number of current drugs and its increase has become a major problem in malaria control [5].

 $\ensuremath{\mathbb{C}}$ 2007 The authors. This work is licensed under the Creative Attribution 4.0 International license.

<u>www.niprdjopat.gov.net; niprdjopat@gmail.com</u>

Malaria is a parasitic disease transmitted to man by the bites of anopheles mosquitoes infected with plasmodium species, four of which infect humans: Plasmodium falciparum (the deadliest one), P. vivax, P. malariae, and P. ovale [6]. An estimated annual death of 1-3 million from malaria only was made by WHO [7] and Greenwood *et al.* [8] with children being the most vulnerable in sub-Saharan Africa, while it infects between 300-500 million people yearly. Concerted effort had been made in combating the malaria parasite, and the disease vector. Decades ago, many antimalarial drugs were developed from plant-based materials, for example, an alkaloid (quinine) from the bark of Cinchona Spp, (Rubiaceae) and artemisinin from Artemisia (Asteraceae). Despite annua, some breakthroughs in the synthesis of antimalarial drugs, the parasite has developed resistance to most of the synthetic drugs, hence large population of people in the tropics still rely on plant-based therapy. In the tropical regions of Asia, South America and Africa where the disease is prevalent, people still use Cinchona bark and other plants. About 80% of the population of many developing countries still uses traditional medicines for their health care [9, 10]. Over 90% of Nigerians in rural areas and about 40% of the population living in urban areas depend partly or wholly on traditional medicines [11]. Due to economic reasons, most of the people in developing countries are precluded from the luxury of access to modern therapy [12]. This has made the people to rely on plant and

animal resources for their health care over centuries.

A study in Nigeria has shown that urban centers are areas where traditional medicine is widely practiced [13]. Odebiyi [14] also opined that majority of the healthcare practitioners in Nigeria are traditional healers, while Cunningham [15] reported that in Benin City (Nigeria), the ratio of Traditional Medicine Practitioner (TMP) to the population is less than one percent (1%) while that of western medical doctor is comparatively lesser. Many trees and shrubs in Nigeria have medicinal values [16]. The survey and proper documentation of various plants used by TMPs in combating the infant killer disease (malaria) is pre-requisite to the preservation of indigenous knowledge of our rich plant resources.

The use of ethnobotanical survey to document the traditional medicinal plants used in malaria treatment is projected as a valuable tool and prerequisite to the preservation of indigenous knowledge of our rich plant resources. Currently, natural products of plant sources have been the of focus as the main source of new, safer and more effective bioactive compounds with medicinal properties [17] and most information is in the hands of the traditional healers [18]. However, the active substances in these plants are derived from secondary metabolites from the plant extract [19]. Some of these bioactive compounds from such plants are increasingly valued as raw materials in pharmaceutical industries. Therefore, this investigation will provide database for posterity as well as contribute to the progress for

Adelakun et al

new and alternative natural antimalarial medicines.

Materials and methods

Study Area

Ilorin, the capital city of Kwara State, Nigeria is located on latitude 8° 25'N and 8° 32'N and longitude 4° 30'E and 4° 41'E with an area of about 89 km² [20].

It is situated at a strategic point between the densely populated southwest and the sparsely populated middle belt of Nigeria. Ilorin is located in traditional zone between the deciduous woodland of the south and dry savanna of the north of Nigeria [21]. The climate of Ilorin is characterized by both wet and dry seasons. The temperature of Ilorin ranges from 33°C to 34°C from November to January while from February to April the value ranges between 34°C to 53°C [22]. The mean monthly temperatures are very high varying from 25°C to 28.9°C. The diurnal range of temperature is also high in the area. The

rainfall in Ilorin city exhibits greater variability both temporarily and spatially [23]. The total annual rainfall in the area is about 1200 mm [24]. Relative humidity at Ilorin in the wet season is between 75 to 80% while in the dry season it is about 65% [25]. The day time is sunny. The sun shines brightly for about 6.5 to 7.7 hours daily from November to May [26]. The geology of the study area consists of precambrian basement complex rock. The elevation on the western side varies from 273 m to 333 m above sea level while on the Eastern side it varies from 273 m to 364 m. Ilorin is majorly drained by Asa River which flows in a south-north direction [27].

The derived savanna dominates the vegetation of the area. The vegetation type comprises tall grass which is interspersed with scattered trees. The grasses in the area include spear grass, elephant grass, and goat weed. Trees in the area include shear butter, acacia and locust bean trees.

Adelakun et al

www.niprdjopat.gov.net; niprdjopat@gmail.com

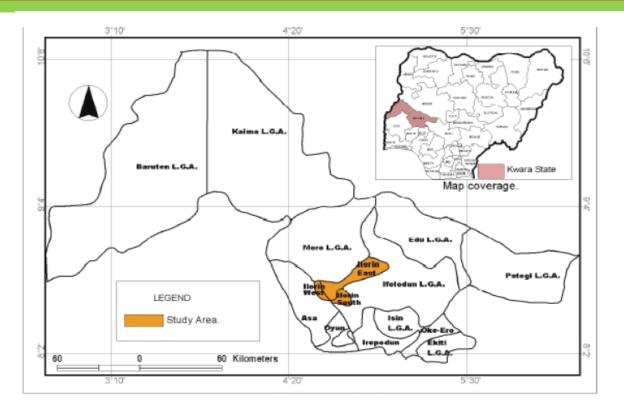


Figure 1: Map of Kwara State Showing the study Area [28].

Data collection

Sampling techniques and sample size

The study covered a period of three months, from March to June 2019. Three (3) major herb markets were selected from the core of Ilorin metropolis. The markets were Oja'ba, Oja titun and Alanamu.

From the preliminary survey of the study area, population census of the herb sellers comprising the study populations were:

Study population (Markets)	Sample frame	Sample size	% sample size
Oja'ba	25	14	56%
Oja titun	34	18	52.94
Alanamu	28	15	53.57
Total	87	47	54.02

Table 1: Study population and sample size

Sample size (n) = $\frac{N}{1+(N)(0.1)^2}$ (using Yamane equation for population sampling)

 $n = \frac{87}{1 + (87)(0.1)^2} = \frac{87}{1.87} = 46.52 \text{ approx. } 47$

Sample size (n) = 47 (54.02% of the study population)

Study population = N

Where n =Sample size (Total number of respondents).

Data collection

Semi-structured questionnaire was used to interview the respondents about their knowledge of plants used in the treatment of malaria. Interviews were based on a checklist of questions prepared beforehand in English and interpreted to the respondents in local language (Yoruba) and responses filled into the questionnaire after each interview. Information regarding local names of medicinal plants, plants part(s) used, mode of preparation, method of extraction. administration, dosage used and other medicinal uses were recorded on the spot.

Based on ethno-botanical information provided by informants, specimens were collected and numbered for identification. Identification was done in the field as well as in the herbarium of the Federal College of Wildlife Management of Forestry Research Institute of Nigeria, New Bussa, Niger State, Nigeria with the help of experts, by comparison with authentic specimens, illustrations and taxonomic keys.

Data processing and analysis

Available data were processed, analyzed using Special Package for Social Science

<u>www.niprdjopat.gov.net; niprdjopat@gmail.com</u>

(SPSS 17) and interpreted to find the result of the study. Data collected were transferred to a master sheet to facilitate tabulation. The analyzed data were then represented in tabular and graphical form.

Results

Demographic characteristics of respondent

A total number of forty-seven (47) respondents were interviewed, with majority (48.94%) within the age range of 40-49

years; 6.38% falls within the age range of 18-29 years while 12.77% were above 60 years. All respondents were married female (probably due to social understanding that women play an important role in local health through sale of herbs) and practice Islam religion (presented in table 2). Also, majority (74.47%) of the respondents were involved in trading of other commodities while 19.15% were civil servants and 6.38% were students.

Variables	Specification	No. of Respondents
Age	18-29	3
	30-39	6
	40-49	23
	50-59	9
	60 and above	6
Marital status	Married	47
	Single	0
Sex	Female	47
	Male	0
Religion	Islam	47
	Christianity	0
	Others	0
Other occupations	Student	3
	Trader	35
	Civil servant	9

Table 2: Demographic characteristics of respondents

Signs and symptoms of malaria

The study revealed that the respondents were aware of the signs and symptoms of malaria and could readily distinguish the ailment from other feverish conditions. Symptoms reported as signs of malaria infection as established by number of respondents

Adelakun et al

<u>www.niprdjopat.gov.net; niprdjopat@gmail.com</u>

(percentage) include body weakness, high body temperature (hot skin), loss of appetite, coldness, mouth bitterness, headache, coloured eyes (yellow), sleepless night and urine colouration (yellowish) as presented figure 2.

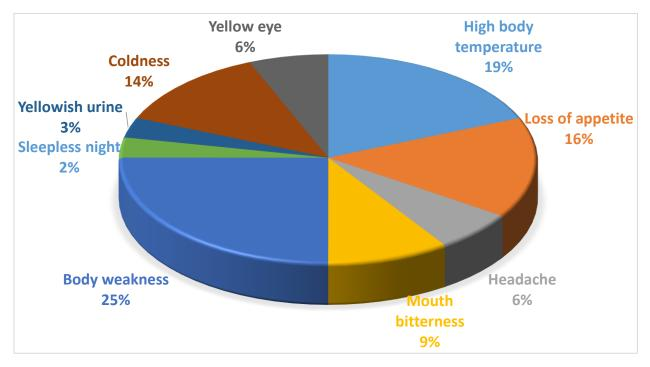


Figure 2: % of respondents' experience on signs and symptoms for the diagnosis of malaria in the study area.

Frequency of plants prescription for malaria treatment

The frequency of prescription of various herbs mentioned during survey is presented in Figure 3. The most commonly mentioned plants were *Picralima nitida* (38) *Enanchia chloranta* (32) and *Morinda lucida* (29).

Adelakun et al

<u>www.niprdjopat.gov.net; niprdjopat@gmail.com</u>

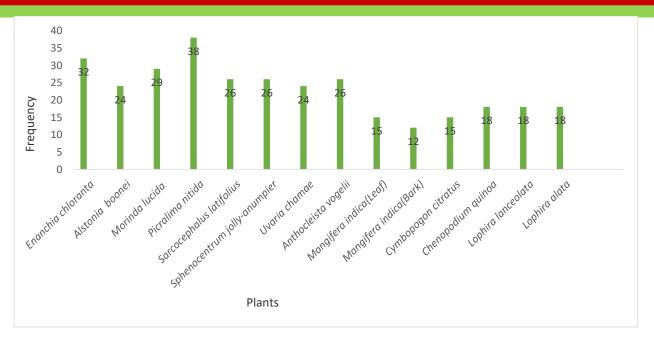


Figure 3: Frequency of plants prescription for malaria treatment

Medicinal plants and parts used for the treatment of malaria in Ilorin

A total number of thirteen (13) plant species belonging to nine (9) families were documented as being used for the treatment of malaria. The Families included Annonaceae, Apocynaceae, Rubiaceae, Ochnaceae. The plant parts used were leaves, root, stem bark and seeds (presented intable 3). The roots were the most used plant part then, stem bark and leaves.

Adelakun et al

<u>www.niprdjopat.gov.net; niprdjopat@gmail.com</u>

Table 3: List of medicinal plants and parts used for the treatment of malaria in Ilorin

S/No	Botanical name	Family Name	Local	Common	Part used	Other
			name	name		uses
1	Alstonia boonei	Apocynaceae	Epo ahun	Pattern wood	Bark	Infection
				Stool wood		
2	Anthocleista vogelii	Longaniaceae	Sapo	Cabbage Tree	Root	Diabetes
3	Chenopodium quinoa	Amaranthaceae	Epo ara	Wild quinoa	Bark	
4	Cymbopogon citratus	Poaceae	Ewe tea	Lemon grass	Leave	
5	Enanchia chloranta	Anonaceae	Awopa	Anamu	Bark	
6	Lophira alata	Ochnaceae	Paran	Iron wood	Root	Pile and
			funfun			infection
7	Lophira lanceolata	Ochnaceae	Paran pupa	Red iron wood	Root	Pile and
						Infection
8	Mangifera indica	Anarcardiaceae	Epo	Mango	Leave/	
			mangoro/		Bark	
			Ewe			
			mangoro			
9	Morinda lucida	Rubiaceae	Oruwo	Brimstone tree	Root	Infection
10	Picralima nitida	Apocynaceae	Abeere	Picralima	Seed	Stomach
						ache
11	Sarcocephalus latifolius	Rubiaceae	Egbesi	African peach	Root	Jaundice
12	Sphenocentrum	Menispermaceae	Akerejupon	Sphenocentrum	Root	Cough
	jolly-anumpier					
13	Uvaria chamae	Annonaceae	Eruju	Cluster	Root	Typhoid
				pear/Bush		
				banana		

<u>www.niprdjopat.gov.net; niprdjopat@gmail.com</u>

Medicinal plants combination used for the treatment of malaria in Ilorin

It was observed that recipes were made from combination of different parts from more than one plant species mostly root and leaves (presented in table 4), while some were made from single plant part. The most preferred mode of administration was oral, while decoction and infusion were the most preferred methods of preparation.

Table 4: Medicinal plants combination	used for the treatment of malaria in Ilorin
--	---

S/No	Recipe	Solvent of	Method of	Dosage and
		choice	preparation	administration
1.	Enanchia chloranta,	Water or	Decoction	when boiled, 300
	Alstonia boonei, Morinda	fermented maize	(boil)Infuse in	ml (one cup full) to
	lucida, Picralima nitida,	water,	carbonated	be taken morning
	Spenocentrum jolly-	carbonated water	water	and evening for
	anumpier, Uvaria chamae,	(e.g 7up)		3days
	Anthocleista vogelii,			-when infused in
	Mangifera indica			carbonated water
				50 ml to be taken
				morning and
				evening for 7 days
2.	Enanchia chloranta,	Water/	Decoction (boil	300 ml to be taken
	Alstonia boonei,	fermented maize	and allow to	morning and
	Sarcocephalus latifolus,	water	cool)	evening for 3-7
	Morinda lucida, Lophira			days
	lanceolate, Lophira			
	alata,Picralima nitida,			
	Anthocleista vogelii,			
	Uvaria chamae			
3.	Mangifera indica,	Water/	Decoction (boil)	300 ml to be taken
	Cymbopogon citratus,	fermented maize		morning and
	Morinda lucida, Picralima	water		evening for 4days

www.niprdjopat.gov.net; niprdjopat@gmail.com

nitida, Sphenocentrum *jolly-anumpier* 4. Morinda lucida Carbonated Infuse in 50 ml to be taken water (e.g 7up) carbonated morning and evening for 7 days water 5. Picralima nitida Carbonated Infuse in 50 ml to be taken water (e.g 7up) carbonated morning and water evening for 5 days 6. Water/ Decoction (boil 300 ml to be taken *Picralima nitida*, fermented maize and allow to Chenopodium quinoa, morning and Cymbopogon citatus, evening for 3-5 cool) water Mangifera indica, days Enanchia chloranta, Lophira lanceolata, Lophira alata, Sphenocentrum jollyanumpier

Discussion

Dominant role of women in the study area conformed to report of Fashola [29] and Akinsoji and Oke [30] that established significant role of women herb sellers in local health. Symptoms of malaria reported in this study are in agreement with study conducted in Sangere community of Adamawa State, Nigeria [31]. The selection of medicinal plants used for the treatment of malaria in Ilorin metropolis, Kwara State shows similarity with those used in other parts of Nigeria [32, 33]. Majority of the plants also have similarity with those reported for malaria ethno-therapy in Ogun State [34]. From the study, it was observed that *Picralima nitida, Enanchia chloranta* and *Morinda lucida* are the most used plants for malarial treatment in the study area. This may indicate that these plants have high antimalarial activity. *M. lucida* which is one of the most prescribed plants by the herb sellers for malarial treatment is reported to be widely known as plant possessing antimalarial property attributed to anthraquinones and anthranquinols isolated from the plant [35].

<u>www.niprdjopat.gov.net; niprdjopat@gmail.com</u>

Sarcocephalus latifolius, Alstonia boonei, Petivera alliacea, and Mangifera indica had also been reported to have significant antimalarial property [36. 37]. The prescriptions were both mono-plant and polyplant. with poly-plant prescription dominating. This is in agreement with Omosun et al [5] who reported similar observation in the treatment of malaria in Abia State, Nigeria.

The combination of different plants and parts in the preparation of antimalarial herbal remedy was not uncommon among respondents and it was believed that some plants enhance the action of other herbs. This can indicate an increase on permeability of the Plasmodium membrane to anti-parasitic substances or an inhibition of pump mechanism of eliminating the drugs [38].

The decoction and infusion are given in prescribed measures and specific dosage forms for effective performance. The parts used, mode of preparation, application and dosage have similarity with those reported in different parts of the country [39, 31, 32, and 34].

Conclusion

This survey has documented the medicinal plants used for malaria therapy by herb sellers in Ilorin metropolis, Kwara State. The plants listed have been reported by the respondents to be safe when used as herbs. In the case of prevalence of resistance developed by malaria parasite, the recorded medicinal plants combination could cure malaria within a short period which shows their high efficacy and possibility of potent active ingredient against the parasite. However, the survey further observed that Picralima nitida, Enanchia chloranta and *Morinda lucida* showed the highest incidence of encounter. Thus, in the face of growing unaffordable modern drugs, screening of all the above- mentioned plants for anti-malarial activity could be carried out in order to justify their local usage. Further study on the listed plants can lead to the isolation (and possibly the identification) of potentially active compounds, which may be regarded as future promising phyto-therapeutics in the search for new, effective and affordable antimalarial drugs.

Moreover, considering the fact that most of these useful plants are grown in the wild, and t that the numerous human activities in an attempt to exploit natural resources constitute big problems in destruction of these plants, there is urgent need to map out strategies for conservation of these plants to avoid their extinction in the nearest future.

Adelakun et al

www.niprdjopat.gov.net; niprdjopat@qmail.com

References

- Kumar, A., Valecha, N., Jain, T. and Dash, A.P. (2007). Burden of Malaria in India: Retrospective and prospective view. *Am. J. Trop. Med. Hyg.*, 77: 69-78.
- McCarthy, F.D. Wolf, H and Wu, Y. (2000). The growth costs of malaria. NBER Working Paper No. 7541, National Bureau of Economic Research, Cambridge, MA. <u>http://www.nber.org/papers/w7541.p</u> <u>df?new_window=1</u>.
- World Health Organisation

 (2008a). Malaria in the Greater
 Mekong Subregion: regional and
 country profiles. 2008a:59.
 <u>http://www.whothailand.org/EN/Sect</u>
 <u>ion3/section 113.htm</u>.
- Federal Ministry of Health, (2004). Malaria control in Nigeria: A strategy for behavior change communication. Federal Ministry of Health, Abuja, Nigeria, pp: 58.
- Omosun, G., Okoro, I. A., Ekundayo,
 E., Ojimelukwe, P. C. and Ibe, O. (2013). Ethnobotanical study of medicinal plants useful for malaria therapy in eight local government areas of Abia State, Southeast

Nigeria. Advancement in Medicinal Plant Research. Vol. 1(2), pp. 39-44.

- World Health Organisation (2010a). Malaria Fact Sheet No. 94. World Health Organization: [http://www.who.int/mediacentre/fact sheets/fs094/en/index.html].
- 7. World Health Organisation

 (2010b). World malaria report,
 (2010). World Health Organization,
 Geneva, Switzerland, pp: 40.

 http://whqlibdoc.who.int/publication

 s/2010/9789241564106.
- B. Greenwood, B.M., Bojang, K., Whitty, C.J. and Targett G.A. (2005).
 "Malaria". *Lancet* 365: 1487-1498.
- 9. Khan, M. R. and Nkunya, M.H.H. (1991). Antimicrobial activity of Tanzanian traditional medicinal plants. *In: Mshigeni K.E, Nkunya M.H.H, Fupi V, Mahunnah R.L.A, Mshiu E.N. (Eds). Proceedings of international conference on Traditional medicinal plants.* Arusha, Tanzania, 118-23 Feb. 1990. Dar es Salaam Univ. Press. Dar es Salaam.
- 10. Tuley De Silva (1999). Industrial Utilization of medicinal plant in developing countries (*In*) Medicinal plants for forest conservation and

www.niprdjopat.gov.net; niprdjopat@gmail.com

health care (Ed) G. Bodeker, Bhat K.K.S, Burley. J. and Vantomme P. FAO (NWFP 11) – Rome.

- 11. Osemeobo, G.J. (1993). The hazards of Rural Poverty. Decline in common property Resources in Nigerian Rainforest Ecosystem, *J. Env. Management* 38:201-212.
- 12. Elmi, A.S. (1991). Research into medicinal plants: The Somali experience. *In: Mshigeni K.E, Nkunya M.H.H, Fupi V, Mahunnah R.L.A,Mshiu E.N. (Eds). Proceedings of international conference on Traditional plants.* Arusha, Tanzania, 18-223 Feb. 1990. Dar es Salaam Univ. press. Dar es Salaam pp 27-32.
- 13. Cunningham, A.B. (1997). An Africa-wide overview of medicinal plants harvesting, conservation and health care. In: Bodeker G., Bhat K.K.S., Burley J. and Vantomme P. (eds). *Global Initiative For Traditional Systems* (GIFTs) *of Health*, Medicinal plants for forest conservation and health care. NWFP series No. 11. FAO of UN.
- Odebiyi, A.L. (1990). Western trained nurses' assessment of the different categories of traditional

healers in S/W Nigeria. *Nig. J. Nurse Studies*. 27(4): 333-342.

- 15. Cunningham, A. B. (1993). African medicinal plants: Setting priorities at the interface between conservation and primary Health Care. *Working paper 1, WWF/UNESCO/Kew*.
 People and plants initiative, Paris, France; UNESCO.
- Young, R.L. (1989). African workshop, Abidjan, Int. Union of Forestry Research Organizations.
- 17. Nittal T. Arai, T. Takamatsu, H. Inatomi, Y. Murata, H. Iinuma, M. Tanaka, T. Ito, T. Asai, F.; Ibrahim, I. Nakanishi, T. and Watabe, K.; (2002). Antibacterial activity of extracts prepared from tropical and subtropical plants on methicillinresistant *staphylococcus aureus*. *Journal of Health Science* 48, 273– 276.
- 18. Yirga, G. (2010). Assessment of traditional medicinal plants in Enderta District, South-eastern Tigray, Northern Ethiopia, *African Journal of Plant Science*. Vol 4(7). Pp. 255 – 260.
- Alaribe, S.I. (2008). A Survey of the Importance and Problems of Traditional Health care medicine, A

Adelakun et al

www.niprdjopat.gov.net; niprdjopat@gmail.com

case study of Ezinihitte Mbaise L.G.A. Imo State. *Unpublished B.Sc. project*, A.I.F.C.E. Owerri, Imo State.

- 20. Adeleke, O.O. (2010). Empirical modelling of delays at traffic warden controlled urban intersections: case study of Ilorin, Nigeria, *Unpublished PhD Thesis* Submitted to Department of Civil Engineering, University of Ilorin, Ilorin, Nigeria.
- 21. Jimoh, H.I. (2003), Erosion Tolerance Range of Landuse Surface: Implication on Land Resource Use and Management Techniques in Ilorin, Nigeria, *Intern. Journal on Environmental Studies*, 60(5) 445-452.
- 22. Ilorin Atlas (1982) Geography Department University Press, Ilorin, Nigeria.
- 23. Ajadi, B.S. (1996). Pattern of Water Supply in Ilorin City, Nigeria. An Unpublished B.Sc Dissertation, Department of Geography, University of Ilorin.
- 24. Olaniran, O.J. (2002) "Rainfall Anomalies in Nigeria: The contemporary understanding" 55th *inaugural lecture,* university press, Ilorin. 66pp.

- 25. Tinuoye A. (1990) "Climatic Condition in Dry and Wet Years at Ilorin" Unpublished B.Sc. Project Work, University of Ilorin.
- 26. Olaniran O.J. (1982). The Problems in the Measurement of Rainfall: An Experiment at Ilorin, Nigeria, *Weather*, 37 (7) 201 – 204.
- 27. Ajibade, L.T. and Ojelola A.O. (2004), Effects of Automobile Mechanics Activities on Soils in Ilorin Nigeria. Geo-Studies Forum an *International Journal of Environmental and Policy* Issues 2 (1): 18-27.
- Adebimpe, R.U. (2011). Climate changes related disasters and vulnerability: an appraisal of the Nigerian policy environment. *Environmental Research Journal* 5(3): 97- 103.
- Fashola T.R. (2002). The contribution of women herb sellers to health care delivery in Ibadan, Nigeria. *Nigerian Field*, 67:59-66.
- 30. Akinsoji, A. and Oke, E. (2010). A survey of medicinal plants in four markets in Lagos Metropolis, Nigeria. *Nigerian Journal of Botany*, 23(1):17-26.

www.niprdjopat.gov.net; niprdjopat@gmail.com

- 31. Thagriki, D., Dahiru, D. and Yaduma, W.G. (2015). Survey on some indigenous selected plants used for the treatment of malaria found in Sangere, Girei Local Government Area of Adamawa State, Nigeria. *Int. Journal of Research in Pharmacy and Biosciences*, Vol. 2(1): 21-26.
- 32. Kunle, O. F.,Ali, A. A. and Egharevba, H. O. (2013). Medicinal plants used for the treatment of malaria in Rukuba, Bassa Local Government Area of Plateau State, Nigeria. *Int. J. Basic Appl. Sci.* 2(4):134-138.
- 33. Adebayo J. O. and Krettli A. U. (2011). Potential antimalarials from Nigerian plants: A review. J. *Ethnopharmacol.*, 133: 289-302.
- 34. Idowu O. A, Soniran O. T, Ajana O and Aworinde D. O (2010).
 Ethnobotanical survey of antimalarial plants used in Ogun State, Southwest Nigeria. *Afr. J. Pharmacy and Pharmacol.*, 4(2): 055-060.
- 35. Koumaglo K, Gbeassor M, Nikabu O, de Souza C, Werner W (1992). Effects of three compounds extracted from *Morinda lucida* on *Plasmodium falciparum*. *Planta Med*. 58: 533-534.

- 36. Guede N.Z., Lengo M, Frederic G, Bernard B, Philippe G (2005). In vitro antiplasmodial activity and cytotoxicity of 33 West African plants used for treatment of malaria. *J. Ethnopharmacol.* 98(3): 281-285.
- 37. Pedro A, Antonio P (2001). New indole Alkaloids from Sarcocephalus latifolius. Natural Product Letters 15(1): 43-48.
- 38. Alexandros, S.B. (2007). Plants used traditionally to treat malaria in Brazil: the archives of Flora Medicinal. *J. Ethnobiol. Ethnomed*.3:18. doi:10.1186/1746-4269.
- 39. Abubakar, U.S., Yusuf, K.M., Abdu, G.T., Tyokyaa, T.T., Sagir, H., Mujahid, M.N., Joseph, M. and Muhammad, S. (2016).
 Ethnobotanical survey of medicinal plants used for the treatment of Mmalaria in Kano metropolis. *Res. J. of Pharma., Biol. Chem. Sci.* Vol. 7(4): 2033-2040.