www.niprdjopat.gov.net; niprdjopat@gmail.com

JOPAT Vol 21(1), 728 – 749, Jan – June. 2022 Edition

ISSN2636 - 5448 https://dx.doi.org/10.4314/jopat.v21i1.1

Medicinal Plants used in Four Local Government Areas of South-Western Nigeria for the Management of Diabetes and its Comorbidities: An Ethnopharmacological Survey.

Latifat O. Sidiq^a, Peter A. Segun^band Omonike O. Ogbole^{*c}

^a Department of Plant and Environmental Biology, Kwara State University, Malete, Nigeria.

^b Department of Pharmacognosy, Faculty of Pharmacy, Olabisi Onabanjo University, Sagamu

Campus, Nigeria.

^c Department of Pharmacognosy, University of Ibadan, Ibadan, Nigeria.

Abstract

Introduction: Diabetes mellitus (DM) continues to pose a major global health threat with serious economic burden in sub-Saharan Africa, especially Nigeria. This condition is often worsened as most diabetic patients have other accompanying comorbidities such as hypertension, stroke, heart disease and obesity, further putting a strain on their wellbeing. In spite of the several orthodox medicines for the treatment of diabetes and its comorbidities, complication arising from the use of such agents have limited therapeutic success. It is therefore imperative to search for safer alternative and affordable treatment options from plants.

This study aimed at accessing and documenting the medicinal plants used in four local government areas of South-Western Nigeria for the management of diabetes and its comorbidities. Semi-structured questionnaires were used to obtain information from traditional medical practitioners, village elders and herb sellers. The data obtained were analyzed and discussed in relation to previously published literature. Fifty-three respondents mostly males (77.4%) provided information on medicinal plants useful for the management of diabetes and its comorbidities. A total of 77 medicinal plants used concomitantly belonging to 44 plant families were mentioned by the respondents. 53 medicinal plants are being used for managing diabetes, 35 for hypertension, 28 for stroke, 17 for heart diseases and 25 for obesity. The frequently used plant species were Vernonia amygdalina Delile with use-mentionindex (UMi) of 0.208, Citrus aurantifolia (Christm.) Swingle (UMi 0.170), Viscum album L. (UMi 0.151), Carica papaya L. (UMi 0.151) and Allium sativum L. (UMi 0.132). Citrus aurantifolia was the only plant mentioned for the management of the five ailments. Most diabetic patients often have one or more accompanying comorbidities. A safe and efficacious single herbal preparation that can manage both diabetes and its comorbidities may provide scientific breakthrough and relief from the side effects associated with the use of different synthetic drugs that is often experienced by sufferers of DM with accompanying comorbidities.

Keywords: Diabetes, Comorbidities, Medicinal plants, Therapies, Nigeria. Correspondence: Omonike O. Ogbole*^c:nikeoa@yahoo.com; +234-8056434577

Introduction

Medicinal plants have been used for several centuries for the treatment of various ailments and almost seventy thousand species of plant in the world have been screened for their pharmacological activities (1). The WHO stated that 80% of the world citizens utilize medicinal plants for the management of their health (2). The importance of the tropical rain forest as a source of raw materials for modern drug development cannot be over-emphasized, as about 11% of the 252 drugs

www.niprdjopat.gov.net; niprdjopat@gmail.com

considered to be essential drugs are exclusively of plant origin with several others synthesized using natural products template (3, 4). Although orthodox medicine has bettered In Nigeria, medicinal plants play prominent role in healthcare delivery as many of her residents, especially those dwelling in the rural areas, rely greatly on medicinal plants and visit traditional medical practitioners (TMPs) for their health care need(6). An earlier study reported that the ratio of TMPs to the population was 1:110, while the ratio of medical doctors to the population was 1:16,400; inferring that TMPs are more accessible to the populace (7). Therefore, herbal medicines continue to play vital role in healthcare delivery, especially in third world nations, where most people have great financial constraints with little or no access to orthodox therapies(6).

Diabetes mellitus (DM), a leading metabolic disorder characterised by improper management of carbohydrate and lipid metabolism by insulin, affects approximately 8.3% of the adult world population and the number of suffers is expected to rise from 382 million in 2013 to 592 million in 2035 (8,9). There has been an increasing incidence of DM worldwide and this ailment has been shown to pose major health threats and socioeconomic burdens (10). Of the DM sufferers, 22 million reside in sub-Saharan Africa, with Nigeria, the most populous black nation in the world, accounting for a fifth of all diabetes cases in the region (11). It is worrisome that of the approximately 4 million DM sufferers in the country, 70%-80% remain undiagnosed and/or the lot of many people worldwide, its use is being complemented by traditional practices in some countries like China and India (5).

untreated. The mortality of DM in Nigeria were estimated as 105,091 in 2013 and the number is expected to rise to approximately 125,000 by 2020 (11, 12). The prevalence of DM varies across the different regions of Nigeria with the ailment prevalent in less than 2% of the rural population, whereas the values ranges from 5% to 10% amongst urban dwellers. The adoption of western lifestyle, particularly western foods and sedentary practices, by the residents of the urban areas is often seen to be responsible for the corresponding high prevalence of DM (13, 14). Comorbidity, defined as a situation where one or more chronic ailments occur in an individual with an index-disease is a common phenomenon amongst DM sufferers (15). In fact, DM has been reported to be a major predisposing factor to the formation of myocardial infarction, cerebrovascular accident and peripheral vascular diseases (16). comorbidities Common diabetic related include hypertension, obesity, chronic kidney cardiovascular diseases, diseases, hyperlipidemia, retinopathy, nephropathy and diabetic foot ulcers (17,18). A recent study conducted in the US between July 2014 and June 2015 revealed that approximately 98% of DM patients had at least one comorbid condition, while about 89% had at least two (19). More precisely, the commonest comorbidities recorded from the study included hypertension (82.1%), obesity

www.niprdjopat.gov.net; niprdjopat@gmail.com

(78.2%), hyperlipidemia (77.2%), chronic kidney diseases (24.1%) and cardiovascular diseases (21.6%) (19). The debilitating impact of DM comorbidities on patients' health status cannot be underestimated. Comorbidities can drain the financial resources of DM sufferers thereby increasing their out-of-pocket cost for medical care which eventually hinders the ability of the patient to manage their ailments (20,21). In addition, most health care facilities, especially in developing nations, are poorly designed to support effective DM and comorbidity management. This condition has frustrated several diabetes care providers who are often faced with inability to meet patient's multiple treatment demands (22). Although there are several medications currently in use for the management of DM and its comorbidities, the success of these drugs is often limited by noxious effects such as weight gain, hypoglycaemia, dropsy, abdominal pain, flatulence and renal toxicity (23). In view of this, there is a need to explore safer alternative means, such as natural sources especially medicinal plants, to discover natural therapies and develop novel bioactive molecules which may help tackle the menace caused by DM and its related comorbidities.

Ethnobotany is the study of how indigenous people living in a particular community utilise plants for medicinal, ornamental, cultural and economic purposes (24). Since indigenous knowledge (IK) is largely undocumented, the nondisclosure of such knowledge before the demise of the individual that possess them may lead to the extinction of the knowledge (25). The documentation of indigenous knowledge has helped in identifying marketable medicinal plants; this can greatly contribute to the economies of local communities. The IK of traditional healers is an asset in the discovery of medicinal plants with therapeutic potentials. Several ethnobotanical studies on plants used in the management of diabetes have been reported in various parts of the world such as Bangladesh (26), Morocco (27), Togo (28), and Turkey (29). In Nigeria, similar researches have been carried out in the North-Western (30), Northcentral (31), South-Western (32) and South-Eastern (33) regions. However, only few researches have investigated the usage of medicinal plants in the treatment of other comorbidities of DM. Therefore, this study was carried out to document the various medicinal plants and herbal recipes used in the treatment of DM and its comorbidities and to establish existing relationships between the different recipes for the various diseases.

Materials and methods

Study area

The study was carried out in four local government areas (LGAs) namely: Ibadan (urban; Ibadan North LGA), Ago-Are (rural; Atisbo LGA), Ikare-Akoko (urban; Akoko North-East LGA) and Oba-Akoko (rural; Akoko South-East LGA). The study areas lie in Oyo and Ondo states of South- Western Nigeria (Figure 1). Oyo state lies between latitude 8°.12' N and longitude 3° 42' E and covers an area of approximately 28,454 km²

www.niprdjopat.gov.net; niprdjopat@gmail.com

with a population of 110,792 (34), while Ondo state lies between latitude 6° 90' N and longitude 4° 89' E with a land mass of 15,500 km² and a population of 3, 440,000 as at the 2006 national census (34). The inhabitants of the urban settlers in the study areas were mainly educated and involved in high skill jobs, while the rural dwellers were predominately farmers and local traders. The common language spoken by the residents of the study area is Yoruba. The study areas have a tropical climate characterized by two distinct weather conditions; rainy season which begins in April and ends in September and the dry season which runs from October to March. The area experiences a relatively high rainfall and humidity for most parts of the year with an average temperature of 32 °C.

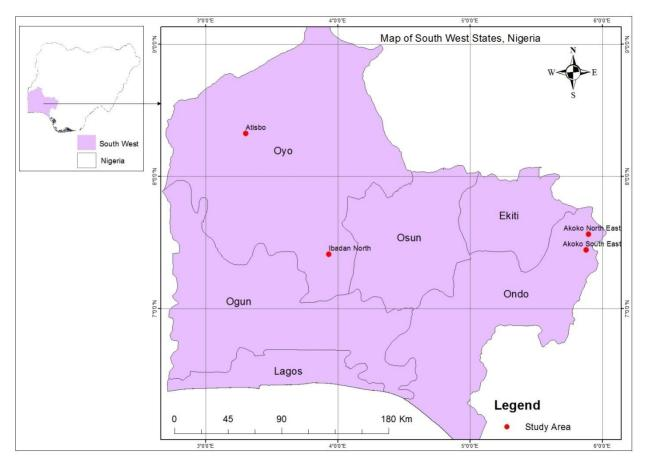


Figure 1. Map of South-Western Nigeria showing the study areas

Informed consent

At the start of the interview, the objective of the study was clearly explained to the intending participants and informed consent to publish the research was sought orally. When the respondents granted consent, the questions contained in the questionnaire were asked and when consent was not given, the individuals were asked no further question.

Data collection

The study was carried out from May to October, 2013. The ethnomedicinal information of plants used for the management of DM and its comorbidities such as

www.niprdjopat.gov.net; niprdjopat@gmail.com

hypertension, obesity, stroke and heart disease were obtained by consulting TMPs, herb sellers and elders in the communities listed above. The use of semi-structured questionnaire via oral interview in the local dialect of the respondents was adopted to obtain the relevant data. Since the interviewer understood the local dialect of the respondents, no interpreter was used in this survey. The questionnaire was divided into three sections. Section 1 deals with demographic information such as age, sex, religion, local tribe, duration of practice, nationality and level of education. Section 2 captures plants used in the treatment of DM and its comorbidities and consisted questions such as frequency of treatment, accompanying side effects and duration of treatment. Section 3 centered on plant parts used, plant availability, local names of diseases, preparation of the recipe and mode of administration of the herbal recipe used in the treatment of diabetes and its comorbidities. Each plant sample was collected at the time of the survey. The botanical names and families of each collected plant samples were authenticated at the Forest Herbarium Ibadan

(FHI), Nigeria. The botanical name of the plants was verified on the plant list database (35).

Data analysis

The Microsoft Office Excel spreadsheet software was used to conduct descriptive statistical analysis on the socio-demographic data of the respondents, plant part used and plant families. The use-mentions index (UMi) was also calculated and was taken as the frequency of usage of a particular plant for the treatment of diseases divided by the total number of respondents interviewed.

Results

Demographic data

Seventy individuals, including TMPs, herb sellers and village elders, who possess indigenous knowledge (IK) on the ethnomedicinal use of plants and/or had utilised them for DM and/or its comorbidities in the study area were identified and interviewed. However, only 53 respondents agreed to provide their valuable IK.

Parameter	Frequency	Percentage (%)
Specialty		
Traditional medical practitioner	16	30.19
Herb seller	14	26.42
Herbalist	23	43.39
Sex		
Male	41	77.36
Female	12	22.64

Table 1.	. Demographic	data of res	pondents ((n=53)

Journal of Phytomedicine and www.niprdjopat.gov.net; niprdjopat@gm	Sidiq et al	
Age (years)		
31-50	19	35.85
51-60	27	50.94
>60	7	13.21
Educational level		
None	4	7.55
Primary	30	66.04
Secondary	13	24.53
Tertiary	1	1.89
Religion		
Christianity	14	26.42
Islam	37	69.81
Traditionalist	2	3.77
Source of knowledge acquisition		
Ancestral (Inherited)	29	54.72
Training	8	15.09
Ancestral and Training	16	30.19

Journal of Phytomedicine and Therapeutics www.niprdjopat.gov.net; niprdjopat@gmail.com

Table 2: List of plants used concomitantly for the management of diabetes and its co-morbidities in the study are

S/N	Family	Plant Name (Voucher specimen	Common	Local Nam			erape				UMi
	-	no)	Name	(Y)	Used		HTN	S		0	
	Acanthaceae	Acanthus montanus (Nees) T. Anderson (FHI 106492)	Mountain thistle	Ahon-ekun	1			Х			0.019
	Amaryllidaceae	Allium cepa L. (FHI 107561)	Onion	Alubosa	bu, l	\mathbf{v}	X		X	X	0.075
	Amaryllidaceae Anacardiaceae	<i>Allium sativum</i> L. (FHI 107576) <i>Anacardium occidentale</i> L. (FHI	Garlic Cashew	Ayuu Kaju	bu s	X X	Х		Х	Х	0.132 0.038
5	Anacardiaceae	109858) <i>Mangifera indica</i> L. (FHI 109451)	Mango tree	Mangoro	l, s	Х				Х	0.038
<i>6</i> .		Spondias mombin L. (FHI 106132)	Hog plum	Iyeye	1, 5 S	X				Λ	0.019
	Annonaceae	<i>Uvaria afzelii</i> G.F. Scott-Elliot (FHI 107332)	Monkey finger	Gbogbonise	S					Х	0.019
8.	Annonaceae	<i>Xylopia aethiopica</i> (Dunal) A. Rich. (FHI 10897)	Ethiopian pepper	Eru	s, f	Х	Х		Х	Х	0.113
9.	Apocynaceae	Alstonia boonei De Wild. (FHI 107254)		Ahun	s, f				Х	Х	0.038
10	Apocynaceae	<i>Holarrhena floribunda</i> (G.Don) T. Durand & Schinz (FHI 110053)	False rubber tree	Dagba	1		Х				0.019
11	Apocynaceae	<i>Picralima nitida</i> (Stapf) T .Durand & H .Durand (FHI 108794)	Akaumma plant	Abere	S	Х	Х		Х		0.019
12	Apocynaceae	Rauvolfia vomitoria Afzel. (FHI 108987)	Swizzle stick	Asofeyeje	s, r	Х	Х			Х	0.094
13	Apocynaceae	Parquetina nigrescens (Afzel.) Bullock (FHI 110044)	African Parquentina	Ogbo	1	Х	Х				0.075
14	Araceae	Anchomanes difformis (Blume) Engl. (FHI 109585)	quontinu	Aburushoko	l, t	Х	Х				0.057
15	Bignoniaceae	<i>Kigelia Africana</i> (Lam.) Benth. (FHI 107654)	Sausage tree	Pandoro	f	Х	Х	Х		Х	0.094
16	Bignoniaceae	Newbouldia laevis (P. Beauv.) Seem. (FHI 107753)	Fertility tree	Akoko	l, s, r	Х		Х		Х	0.094
17	Bombacaceae		Baobab	Ose	f		Х	Х			0.038
18	Boraginaceae	,	Indian heloitrope	Apari Igun	ae	Х	Х	Х			0.057
19	Bromeliaceae	Ananas comosus (L.) Merr. (FHI 107515)	*	Ope oyinbo	f	Х	Х				0.057
20	Caricaceae	<i>Carica papaya</i> L. (FHI 109462)	Pawpaw	Ibepe	l, r	Х	Х	Х		Х	0.151
	Combretaceae	Anogeissus leiocarpa (DC.) Guill. & Perr. (FHI 107122)	Axle wood tree	Ayin	r			X		X	0.038
22	Compositae	Acanthospermum hispidum DC. (FHI 110050)	Goat's head	Dagunro gogoro	ae	Х	Х				0.038
23	Compositae	Ageratum conyzoides (L.) L. (FHI 109634)	Goat's weed	Imi-esu	1	Х	Х				0.057
24	Compositae	<i>Tithonia diversifolia</i> (Hemsl.) A.Gray (FHI 108055)	Mexican sunflower	Sepeleba	1	Х		Х			0.038
25	Compositae	Vernonia amygdalina Delile (FHI 109061)	Bitter leaf	Ewuro	1	Х	Х	Х		Х	0.208
26	Convolvulaceae	<i>Ipomoea asarifolia</i> (Desr.) Roem. & Schult. (FHI 110052)	Morning glory	Gboroayaba	1		Х			Х	0.057
27	Crassulaceae	Bryophyllum pinnatum (Lam.) Oken (FHI 107762)	Wonder plant	Odundun	1	Х	Х				0.113
28	Cucurbitaceae	<i>Lagenaria breviflora</i> (Benth.) Roberty (FHI 109040)	Bottle gourd	Tagiri	S					Х	0.057
29	Cucurbitaceae	Momordica charantia L. (FHI 109638)	African cucumber	Ejinrin	l, s	Х			Х		0.075
30	Euphorbiaceae	Alchornea laxiflora (Benth.) Pax & K.Hoffm. (FHI 110155)		Pepe	1		Х	Х			0.038
31	Euphorbiaceae	<i>Bridelia ferruginea</i> Benth. (FHI 109985)	0	Irasa	l, s	Х					0.038
32	Euphorbiaceae	<i>Croton gratissimus</i> Burch. (FHI 109041)	Lavender croton	Ajeobale	r		Х		Х		0.038
33	Euphorbiaceae	Euphorbia poissonii Pax (FHI 109035)	Cactus	Oro Adete	S			Х		Х	0.057
34	Euphorbiaceae	<i>Jatropha curcas</i> L. (FHI 109020)	Nettlespurge	Lapalapa	1	Х		Х			0.057
	Euphorbiaceae	Macaranga barter iMüll. Arg. (FHI 107230)	Macaranga plant	Agbasa	r	X		_			0.019
36	Gentianaceae	Anthocleista djalonensis A. Chev. (FHI 109007)	1	Sapo	r, s	Х				Х	0.075
37	Hypoxidaceae	<i>Curculigo pilosa</i> (Schumach. & Thonn.) Engl. (FHI 109047)	English African Crocus	Epakun	rhi					Х	0.094
38	Lamiaceae	Ocimum gratissimum L. (FHI 108057)		Efinrin	1	Х		Х			0.113
39	Lamiaceae	Solenostemon monostachyus (P. Beauv.) Briq. (FHI 108913)	Painted nettle	Olojonguru	ae				Х		0.038
40	Lauraceae	Persea americana Mill. (FHI 109444)	Avocado tree	Igba	1		Х	Х			0.094
41	Fabaceae		Cat's eye	Ominsinmisi	21/11.725	Х			Х	_	0.057
42	Fabaceae	Abrus precatorius L. (FHI 107452) Journal of Phytom Acacia nilotica (L.) Delile (FHI 108425)	Prickly acacia	Boon11	د ۱ (۱ / ۵۵ S	Х	Х				0.057
43	Fabaceae	Baphia nitida Lodd. (FHI 106544)	Camwood	Irosun	1		Х				0.019

Journal of Phytomedicine and Therapeutics www.niprdjopat.gov.net; niprdjopat@gmail.com

Sidiq et al

44	Fabaceae	Cassia fistula L. (FHI 110261)	Purging cassia	Aidantoro	S			Х		Х	0.057
	5 Fabaceae	Dialium guineense Willd. (FHI 109509)	Velvet tamarind	Irede	s, 1			X			0.038
46	5 Fabaceae	Parkia biglobosa (Jacq.) G. Don (FHI 107939)	African locust beans	Igi iru	S	Х	Х				0.094
47	7 Fabaceae	Piliostigma thonningii (Schum.) Milne-Redh. (FHI 107815)	Camel's foot	Abafe	1			Х			0.019
48	3 Fabaceae	<i>Senna alata</i> (L.) Roxb. (FHI 108062)	Candle bush	Asunwon	1	Х					0.038
49) Fabaceae	<i>Tetrapleura tetraptera</i> (Schum. & Thonn.) Taub. (FHI 110141)	Aidan tree	Aidan	f		Х		Х		0.095
50) Malvaceae	Gossypium barbadense L. (FHI 107327)	Cotton plant	Owu	l, s	Х				Х	0.038
51	Malvaceae		Roselle	Isapa	f	Х				Х	0.075
52	2 Meliaceae		Neem tree	Dongoyaro	1	Х					0.038
53	3 Mimosaceae	Mimosa pudica L. (FHI 100332)	Sensitive plant	Patanmo	1	Х					0.038
	1 Moraceae	Artocarpus altilis(Parkinson ex F.A.Zorn) Fosberg (FHI 110483)	Breadfruit	Gberebuutu/Epa Oyinbo	1	X		Х			0.038
55	5 Moraceae	<i>Ficus exasperata</i> Vahl (FHI 109453)	Fig tree	Epin	1		Х		Х		0.057
56	6 Musaceae	Musa paradisiaca L. (FHI 110122)	Banana	Ogede agbagba	f	Х		Х			0.095
57	7 Myrtaceae	Psidium guajava L. (FHI 109454)	Guava tree	Gurofa	s, 1	Х	Х				
58	3 Olacaceae	Olax subscorpioides Oliv. (FHI	Stink ant forest	Ifon	l, s	Х				Х	0.057
59) Orchidaceae	109065) Calyptrochilum christyanum (Rchb.	Calyptrochilum	Ela	1	Х					0.038
		f.) Summerh. (FHI 110054)	plant								
) Phyllanthaceae	<i>Phyllanthus amarus</i> Schumach. & Thonn. (FHI 109059)	Black catnip	Eyin olobe	l, t	Х	Х				0.057
	Piperaceae	Piper guineense Schumach. & Thonn. (FHI 110051)	pepper	Iyere	f			Х	Х		0.057
	2 Poaceae	Bambusa vulgaris Schrad. (FHI 109052)	Bamboo	Oparun	1	Х		Х			0.038
	B Poaceae	Zea mays L. (FHI 109082)	Maize	Agbado	1				Х		0.038
64	Polygalaceae	<i>Securidaca longipedunculata</i> Fresen. (FHI 109972)	Violet tree	Ipeta	s, r	Х	Х				0.057
65	5 Rubiaceae	106992)	Brime stone tree	Oruwo	1	Х					0.075
66	6 Rubiaceae	<i>Nauclea diderrichii</i> (De Wild.) Merr. (FHI 110049)	Leichhardt tree	Egbesi	S	Х		Х			0.113
	7 Rutaceae	<i>Citrus aurantifolia</i> (Christm.) Swingle (FHI 110009)		Osanwewe	f	Х		Х	Х		0.170
	3 Santalaceae	Viscum album L. (FHI 108411)	Mistletoe	Afomo	1	Х	Х			Х	0.151
69	9 Sapindaceae	<i>Lecaniodiscus cupanioides</i> Planch. ex Benth. (FHI 110081)	Lecaniodiscus	Akika	S	Х		Х			0.038
7() Sapotaceae	Vitellaria paradoxa C.F. Gaertn. (FHI 107924)	Shea butter	Ori	S				Х	Х	0.057
71	Solanaceae	Datura metel L. (FHI 106922)	Thorn apple	Gegemu	1	Х		Х			0.075
72	2 Solanaceae	Solanum erianthum D. Don (FHI 106923)	Potato tree	Asimau	l, r	Х		Х	Х		0.095
73	3 Talinaceae	<i>Talinum triangular</i> (Jacq.) Willd. (FHI 109932)	Water leaf	Egbure	ae	Х	Х				0.057
74	1 Ulmaceae	<i>Trema orientalis</i> (L.) Blume (FHI 107813)	Pigeon wood	Afefe	l, s	Х		Х			0.057
75	5 Xanthorrhoeaceae	Aloe vera (L.) Burm.f. (FHI 108024)	Aloe	Ahon-erin	1	Х	Х				0.113
76	5 Zingiberaceae	<i>Aframomum melegueta</i> K.Schum. (FHI 109986)	Alligator pepper	Atare	f	Х		Х			0.075
77	7 Zingiberaceae	Zingiber officinale Roscoe (FHI 107935)	Ginger	Atale	rhi	Х	Х		Х	Х	0.113

Keys: ae = aerial part; bu = bulb, f = fruits; l = leaves; rhi = rhizome; r = root; s = stem bark; t = tuber. D=diabetes, HTN= hypertension, S=stroke, HD=heart disease, O=obesity

Table 3: Herbal recipes for the management of diabetes and its co-morbidities in the study area

Disease	Recipe combination and dosage regimen	Solvent used	Type preparation	of
Diabetes	The roots of <i>Carica papaya, Vernonia amygdalina</i> and <i>Newbouldia laevis</i> are boiled together in water. One glass cup of the decoction is taken twice daily.		Decoction	
	The fresh leaves of <i>Ocimum gratissimum</i> and <i>Morinda lucida</i> are washed in water and squeezed until the juice comes out. One glass cup is taken twice daily.	-	Juice	
	The leaves of <i>Vernonia amygdalina, Morinda lucida</i> and <i>Momordica charantia</i> are dried and ground into powder. One tablespoonful of the powder is taken with hot pap twice daily for two weeks.	Pap	Powder	
	The fresh leaves of <i>Momordica charantia</i> and <i>Ocimum gratissimum</i> are soaked in pap water for one day and squeezed until the juice comes out. Two tablespoonfuls is taken twice daily.	Pap water	Juice	
	The young and tender leaves of <i>Carica papaya</i> is squeezed until the juice comes out. One tablespoonful of the juice is mixed a table spoonful of fresh honey and taken thrice daily.	Honey	Juice	
	The leaves of <i>Carica papaya</i> and <i>Vernonia amygdalina;</i> the fruits of <i>Xylopia aethiopica</i> and <i>Capsicum frutescens;</i> the bulbs of <i>Allium sativum</i> and <i>Allium cepa;</i> the stem bark of <i>Anacardium occidentalis</i> and <i>Zingiber officinale</i> rhizomes are boiled together in tap water. One glass cup of the decoction is taken twice daily.	Water	Decoction	
	The stem barks of <i>Nauclea diderrichii</i> and <i>Newbouldia laevis</i> are boiled together in water for few hours. Two glass cups of the resulting decoction are taken twice daily.	Water	Decoction	
	The leaves of <i>Tithonia diversifolia</i> are squeezed until the juice comes out. One glass cup is taken twice daily.	-	Juice	
	The unripe fruits of <i>Carica papaya</i> and the leaves of <i>Heliotropium indicum</i> and <i>Bridelia ferruginea</i> are boiled together in water. Two glass cups of the decoction are taken twice daily.	Water	Decoction	
	The stem barks of <i>Securidaca longipedunculata</i> and <i>Olax subscorpioides</i> , the unripe fruits of <i>Ananas comosus</i> and the seeds of <i>Aframomum melegueta</i> and <i>Picralima nitida</i> are boiled together in tap water. Two glass cups of the decoction are taken three times daily.	Water	Decoction	
	The leaves of Azadirachta indica, Vernonia amygdalina, Ocimum gratissimum, Aloe vera and Momordica charantia are soaked in pap water for one day and squeezed until the juice comes out. One table spoonful is taken twice daily.	Pap water	Juice	
	The stem bark of <i>Anacardium occidentalis</i> and the leaves of <i>Ocimum gratissimum</i> and <i>Psidium guajava</i> are boiled together in tap water. Two glass cups of the decoction are taken twice daily.	Water	Decoction	
	The leaves of <i>Vernonia amygdalina</i> and <i>Mangiferaindica</i> are dried and ground into powder. Two table spoonful are taken with hot pap twice daily.	Hot pap	Powder	
	The stem barks of <i>Parkia biglobosa</i> together with the roots of <i>Anthocleista djalonensis</i> and <i>Rauvolfia vomitoria</i> are boiled together in pap water. Two glass cups of the decoction are taken thrice daily for one	Pap water	Decoction	

month and then once daily in the second month

Seeds of Spondias mombin and Gossyptium barbadense are dried and milled. The powder is mixed with palm kernel (Elaeis guineensis) oil and to form a paste. A tablespoonful of the paste is to be taken orally twice daily.Palm kernel eoilPaste oilThe fresh leaves of Senna alata and the whole plant of Phyllanthus amarus are washed and boiled in pap water. It is allowed to cool and a glass cup is to be taken twice daily. The leaves of Parquentina nigrescens and Vernonia amygdalina are soaked in pap water for one day and squeezed until the juice comes out. One tea cup of the extract is taken twice daily. The fresh leaves of Musa paradisiaca and Vernonia amygdalina are soaked in local dry gin for 3 - 4 days. Local gin Infusion The supermatant is decanted and a glassful of the fresh preparation is taken three times daily. Seeds of Acacia nilotica charantia, Vernonia amygdalina and Morinda lucida are washed in water and squeezed until the juice comes out. One glass cup is taken twice daily. The unripe powdered fruit of Musa paradisiace is soaked in Citrus aurantifolia juice. The infusion obtained is value and the roots of Jatropha curcas are ground and soaked in local gin for one day. A glass cup of the extract is to be taken twice daily. The whole plant of Calaptrochilum christynaum is boiled with water. One glass cup is taken twee daily. The whole plant of Calaptrochilum christynaum is boiled with water. One glass cup is taken twee daily. The water duit for the day. The heaves of Homer A glassful and the touts of Jatropha curcas are ground and soaked in local gin for one day. A glass cup of the extract is to be taken twice daily. The whole plant of Calaptrochilum christynaum is boiled with water. One glass cup is taken twee daily. The water plants of Talinum triangulare and Solenostemon monostachyus are squeezed until juice comes out. The asse of Homer have daily. The actal		month and then once daily in the second month.		
daily.The fresh leaves of Sema alata and the whole plant of Phyllanthus amarus are washed and boiled in papPap waterDecoctionwater. It is allowed to cool and a glass cup is to be taken twice daily.The leaves of Parquentina nigrescens and Vernonia amygdalina are soaked in pap water for one day andPap waterJuicesqueezed until the juice comes out. One tea cup of the extract is taken twice daily.The fresh leaves of Musa paradisiaca and Vernonia amygdalina are soaked in local dry gin for 3 – 4 days.Local ginInfusionThe fresh leaves of Musa paradisiaca and Vernonia amygdalina are soaked in local dry gin for 2 days. The extractLocal ginInfusionSeeds of Acacia nilotica and Xylopia aethiopica are milled and soaked in local dry gin for 2 days. The extractLocal ginInfusionobtained is to be taken twice daily, a teacupful.The leaves of Momordica charanta, Vernonia amygdalina and Morinda lucida are washed in water and squeezed until the juice comes out. One glass cup is taken twice daily.JuiceThe unripe powdered fruit of Musa paradisiaca is soaked in Citrus aurantifolia juice. The infusion obtained isWaterInfusionday. A glass cup of the extract is to be taken twice daily.The whole plant of Calyptrochilum christyanum is boiled with water. One glass cup is taken twice daily.WaterDecoctionHypertensionThe leaves of Holarrhena floribunda are boiled in water. Pure honey is added to the decoction and one glassWaterInfusionHypertensionThe leaves of Tolanum triangulare and Solenostemon monostachyus are squeezed until juice comes out.WaterInfusionHypertensionThe leaves of Tolanum triangulare and Solenost				Paste
The fresh leaves of Sema alata and the whole plant of Phyllanthus amarus are washed and boiled in papPap waterDecoctionwater. It is allowed to cool and a glass cup is to be taken twice daily.The leaves of Parquenina nigrescens and Vernonia amygdalina are soaked in pap water for one day andPap waterJuiceThe leaves of Acacia nilotica and Xylopia aethiopica are miled and soaked in local dry gin for 3 - 4 days.Local ginInfusionThe supernatant is decanted and a glassful of the fresh preparation is taken three times daily.Seeds of Acacia nilotica and Xylopia aethiopica are miled and soaked in local dry gin for 2 days. The extractLocal ginInfusionThe leaves of Momordica charantia, Vernonia amygdalina and Morinda lucida are washed in water and squeezed until the juice comes out. One glass cup is taken twice daily.Local ginInfusionThe unipe powdreef fruit of Muse paradistizae is soaked in Citrus aurantifola juice. The infusion obtained isWaterInfusionAg lass cup of the extract is to be taken twice daily.The whole plant of <i>Kigelia africana</i> and the roots of Jatropha curcas are ground and soaked in local gin for one day an night.Local ginInfusionHypertensionThe leaves of Holarrhena floribunda are boiled in water. Pure honey is added to the decoction and one glassWaterDecoctionHypertensionThe leaves of Holarrhena floribunda are boiled in water. Pure honey is added to the decoction and one glassWaterInfusionHypertensionThe leaves of Holarrhena floribunda are boiled in water. Pure honey is added to the decoction and one glassWaterInfusionHypertensionThe leaves of Holarrhena floribunda are boil			on	
The leaves of Parquentina nigrescens and Vernonia amygdalina are soaked in pap water for one day and Pap waterJuicesqueezed until the juice comes out. One tea cup of the extract is taken twice daily.The frish leaves of Musa paradisiaca and Vernonia amygdalina are soaked in local dry gin for 3 - 4 days. Local ginInfusionThe frish leaves of Musa paradisiaca and Vernonia amygdalina are soaked in local dry gin for 2 days. The extractLocal ginInfusionObtained is to be taken twice daily;seeds of Acacia nilotica and Xylopia aethiopica are milled and soaked in local dry gin for 2 days. The extractLocal ginInfusionThe traves of Momordica charantia, Vernonia amygdalina and Morinda lucida are washed in water and squeezed until the juice comes out. One glass cup is taken twice daily.JuiceJuiceThe unripe powdered fruit of Musa paradisiaca is soaked in Citrus aurantifolia juice. The infusion obtained isWaterInfusionday. A glass cup of the extract is to be taken twice daily.The whole plant of Calyptrochilum christyanum is boiled with water. One glass cup is taken every morningWaterDecoctionHypertensionThe leaves of Holarrhena floribunda are boiled in water. Pure honey is added to the decoction and one glassWaterInfusionHypertensionThe leaves of Floium triangulare and Solenostemon monostachyus are squeezed until juice comes out.WaterInfusionHypertensionThe leaves of Floiur exasperata are washed and squeezed until the juice that emanates is mixed with honey. OneHoneyJuiceup of is taken twice daily.Leaves of Floius exasperata are washed and squeezed until the juice that emanates is mixed with honey. OneHone		The fresh leaves of Senna alata and the whole plant of Phyllanthus amarus are washed and boiled in pap	Pap water	Decoction
The fresh leaves of Musa paradisiaca and Vernonia amygdalina are soaked in local dry gin for 3 - 4 days.Local ginInfusionThe supernatant is decanted and a glassful of the fresh preparation is taken three times daily.Seeds of Acacia nilotica and Xylopia aethiopica are milled and soaked in local dry gin for 2 days. The extractLocal ginInfusionSeeds of Acacia nilotica and Xylopia aethiopica are milled and soaked in local dry gin for 2 days. The extractLocal ginInfusionThe leaves of Momordica charantia, Vernonia amygdalina and Morinda lucida are washed in water and-Juicesqueezed until the juice comes out. One glass cup is taken twice daily.The unripe powdered fruit of Musa paradisiaca is soaked in Citrus aurantifolia juice. The infusion obtained isWaterInfusiontaken moming and night; one glass cup.The dried fruit of Kigelia africana and the roots of Jatropha curcas are ground and soaked in local gin for oneLocal ginInfusionday. A glass cup of the extract is to be taken twice daily.The whole plant of Calyptrochilum christyanum is boiled with water. One glass cup is taken every morning and night.WaterDecoctionHypertensionThe leaves of Holarrhena floribunda are boiled in water. Pure honey is added to the decoction and one glass cup of is taken twice daily.WaterInfusionHuges cup of fictus exasperata are washed and squeezed until the juice that emanates is mixed with honey. One tale glass cup of Ialinum triangulare and Solenostemon monostachyus are squeezed until juice comes out. Half glass cup of Ialinum triangulare and squeezed until the juice that emanates is mixed with honey. One tales poonful is taken moming and night.HoneyJuice </td <td></td> <td>The leaves of Parquentina nigrescens and Vernonia amygdalina are soaked in pap water for one day and</td> <td>Pap water</td> <td>Juice</td>		The leaves of Parquentina nigrescens and Vernonia amygdalina are soaked in pap water for one day and	Pap water	Juice
The supernatant is decanted and a glassful of the fresh preparation is taken three times daily.Local ginInfusionSeeds of Acacia nilotica and Xylopia aethiopica are milled and soaked in local dry gin for 2 days. The extractLocal ginInfusionobtained is to be taken twice daily; a teacupful.The leaves of Momordica charantia, Vernonia amygdalina and Morinda lucida are washed in water and-Juicesqueezed until the juice comes out. One glass cup is taken twice daily.The unripe powdered fruit of Musa paradisiaca is soaked in Citrus aurantifolia juice. The infusion obtained isWaterInfusionThe dried fruit of Kigelia africana and the roots of Jatropha curcas are ground and soaked in local gin for oneLocal ginInfusionday. A glass cup of the extract is to be taken twice daily.The whole plant of Calyptrochilum christyanum is boiled with water. One glass cup is taken every morningWaterDecoctionand night.The leaves of Holarrhena floribunda are boiled in water. Pure honey is added to the decoction and one glassWaterInfusionHypertensionThe leaves of Talinum triangulare and Solenostemon monostachyus are squeezed until juice comes out.WaterInfusionHalf glass cup is taken twice daily.Leaves of Floits exaperata are washed and squeezed until the juice that emanates is mixed with honey. OneHoneyJuiceHalf glass cup is taken twice daily.The calys of Hibixcus sabdariffa and the bulbs of Allium sativa and Allium cepa are boiled in water, one glassWaterInfusionHypertensionThe calys of Hibixcus sabdariffa and the bulbs of Allium sativa and Allium cepa are boiled in water, one glassWater <td< td=""><td></td><td></td><td>T 1 ·</td><td>T C ·</td></td<>			T 1 ·	T C ·
obtained is to be taken twice daily; a teacupful.The leaves of Momordica charantia, Vernonia amygdalina and Morinda lucida are washed in water and squeezed until the juice comes out. One glass cup is taken twice daily. The unripe powdered fruit of Musa paradisiaca is soaked in Citrus aurantifolia juice. The infusion obtained is WaterVaterInfusionThe unripe powdered fruit of Kigelia africana and the roots of Jatropha curcas are ground and soaked in local gin for one day. A glass cup of the extract is to be taken twice daily. The whole plant of Calpprochilum christyanum is boiled with water. One glass cup is taken every morning and night.Local ginInfusionHypertensionThe leaves of Holarrhena floribunda are boiled in water. Pure honey is added to the decoction and one glass cup of is taken twice daily. The aerial parts of Talinum triangulare and Solenostemon monostachyus are squeezed until juice comes out. Half glass cup is taken twice daily. Leaves of Ficus exasperata are washed and squeezed until the juice that emanates is mixed with honey. One tablespoonful is taken morning and night. The calyx of Hibiscus sabdariffa and the bulbs of Allium sativa and Allium cepa are boiled in water, one glass cup is to be taken twice daily. The unripe fruit of Carica papaya is sliced and soaked in water for 24 hours. One glass cup is taken twice daily.WaterInfusionHousy tablespoonful is and the mixture cooked into soup using palm oil (Elaeis guineensis). A small bowl of soup is taken twice daily.Palm oilDecoction			Local gin	Infusion
The leaves of Momordica charantia, Vernonia amygdalina and Morinda lucida are washed in water and squeezed until the juice comes out. One glass cup is taken twice daily. The unripe powdered fruit of Musa paradisiaca is soaked in Citrus aurantifolia juice. The infusion obtained is waterWaterInfusionThe dried fruit of Kigelia africana and the roots of Jatropha curcas are ground and soaked in local gin for one day. A glass cup of the extract is to be taken twice daily. The whole plant of Calyptrochilum christyanum is boiled with water. One glass cup is taken every morning and night.WaterDecoctionHypertensionThe leaves of Holarrhena floribunda are boiled in water. Pure honey is added to the decoction and one glass cup of is taken twice daily. The aerial parts of Talinum triangulare and Solenostemon monostachyus are squeezed until juice comes out. Half glass cup is taken morning and night.WaterDecoctionHypertensionThe leaves of Ficus exasperata are washed and squeezed until the juice that emanates is mixed with honey. One tablespoonful is taken morning and night.WaterInfusionHalf glass cup is to be taken twice daily. The unripe fruit of Carica papaya is sliced and soaked in water for 24 hours. One glass cup is taken twice daily.HoneyJuiceJuice tablespoonful is taken bark of Tetrapleura tetraptera daily.Mater for 24 hours. One glass cup is taken twice daily.MaterPalm oilDecoction cup is to be taken twice of aliy. The unripe fruit of Carica papaya is sliced and soaked in water for 24 hours. One glass cup is taken twice daily.MaterDecoctionMater tablespoonful is taken bark of Tetrapleura tetraptera and the aerial part of Heliotropium indicum are mille			Local gin	Infusion
The unripe powdered fruit of Musa paradisiaca is soaked in Citrus aurantifolia juice. The infusion obtained isWaterInfusiontaken morning and night; one glass cup.The dried fruit of Kigelia africana and the roots of Jatropha curcas are ground and soaked in local gin for oneLocal ginInfusionday. A glass cup of the extract is to be taken twice daily.The whole plant of Calyptrochilum christyanum is boiled with water. One glass cup is taken every morningWaterDecoctionHypertensionThe leaves of Holarrhena floribunda are boiled in water. Pure honey is added to the decoction and one glassWaterDecoctionHypertensionThe leaves of Talinum triangulare and Solenostemon monostachyus are squeezed until juice comes out.WaterInfusionHalf glass cup is taken twice daily.Leaves of Ficus exaperata are washed and squeezed until the juice that emanates is mixed with honey. OneHoneyJuicetablespoonful is taken morning and night.The eulys of Hibiscus sabdariffa and the bulbs of Allium sativa and Allium cepa are boiled in water, one glassWaterDecoctioncup is to be taken twice daily.The unripe fruit of Carica papaya is sliced and soaked in water for 24 hours. One glass cup is taken twiceWaterInfusionHalf glass cup is to be taken twice daily.The unripe fruit of Carica papaya is sliced and soaked in water for 24 hours. One glass cup is taken twiceWaterInfusionHypertensionThe unripe fruit of Carica papaya is sliced and soaked in water for 24 hours. One glass cup is taken twiceWaterInfusionCup is to be taken twice caily.The unripe fruit of Carica papaya is sliced and soaked in water for		The leaves of Momordica charantia, Vernonia amygdalina and Morinda lucida are washed in water and	-	Juice
The dried fruit of Kigelia africana and the roots of Jatropha curcas are ground and soaked in local gin for one day. A glass cup of the extract is to be taken twice daily. The whole plant of Calyptrochilum christyanum is boiled with water. One glass cup is taken every morning and night.Local ginInfusionHypertensionThe leaves of Holarrhena floribunda are boiled in water. Pure honey is added to the decoction and one glass cup of is taken twice daily. The aerial parts of Talinum triangulare and Solenostemon monostachyus are squeezed until juice comes out. Half glass cup is taken twice daily. Leaves of Ficus exasperata are washed and squeezed until the juice that emanates is mixed with honey. One tablespoonful is taken morning and night. The calyx of Hibiscus sabdariffa and the bulbs of Allium sativa and Allium cepa are boiled in water, one glass cup is to be taken twice daily. The unripe fruit of Carica papaya is sliced and soaked in water for 24 hours. One glass cup is taken twice daily. The fruits and stem bark of Tetrapleura tetraptera and the aerial part of Heliotropium indicum are milled together and the mixture cooked into soup using palm oil (Elaeis guineensis). A small bowl of soup is taken twice daily.Palm oil		The unripe powdered fruit of Musa paradisiaca is soaked in Citrus aurantifolia juice. The infusion obtained is	Water	Infusion
The whole plant of Calyptrochilum christyanum is boiled with water. One glass cup is taken every morning and night.WaterDecoctionHypertensionThe leaves of Holarrhena floribunda are boiled in water. Pure honey is added to the decoction and one glass cup of is taken twice daily. The aerial parts of Talinum triangulare and Solenostemon monostachyus are squeezed until juice comes out. WaterWaterDecoctionHalf glass cup is taken twice daily. Leaves of Ficus exasperata are washed and squeezed until the juice that emanates is mixed with honey. One tablespoonful is taken morning and night. The calyx of Hibiscus sabdariffa and the bulbs of Allium sativa and Allium cepa are boiled in water, one glass to be taken twice daily. The unripe fruit of Carica papaya is sliced and soaked in water for 24 hours. One glass cup is taken twice daily. The fruits and stem bark of Tetrapleura tetraptera and the aerial part of Heliotropium indicum are milled together and the mixture cooked into soup using palm oil (Elaeis guineensis). A small bowl of soup is taken twice daily.Palm oilDecoction		The dried fruit of Kigelia africana and the roots of Jatropha curcas are ground and soaked in local gin for one	Local gin	Infusion
Image: Comparison of the state of the sta		The whole plant of Calyptrochilum christyanum is boiled with water. One glass cup is taken every morning	Water	Decoction
The aerial parts of Talinum triangulare and Solenostemon monostachyus are squeezed until juice comes out.WaterInfusionHalf glass cup is taken twice daily.Leaves of Ficus exasperata are washed and squeezed until the juice that emanates is mixed with honey. OneHoneyJuicetablespoonful is taken morning and night.The calyx of Hibiscus sabdariffa and the bulbs of Allium sativa and Allium cepa are boiled in water, one glassWaterDecoctioncup is to be taken twice daily.The unripe fruit of Carica papaya is sliced and soaked in water for 24 hours. One glass cup is taken twiceWaterInfusiondaily.The fruits and stem bark of Tetrapleura tetraptera and the aerial part of Heliotropium indicum are milled together and the mixture cooked into soup using palm oil (Elaeis guineensis). A small bowl of soup is takenPalm oilDecoction	Hypertension		Water	Decoction
Leaves of Ficus exasperata are washed and squeezed until the juice that emanates is mixed with honey. OneHoneyJuicetablespoonful is taken morning and night.The calyx of Hibiscus sabdariffa and the bulbs of Allium sativa and Allium cepa are boiled in water, one glassWaterDecoctioncup is to be taken twice daily.The unripe fruit of Carica papaya is sliced and soaked in water for 24 hours. One glass cup is taken twiceWaterInfusiondaily.The fruits and stem bark of Tetrapleura tetraptera and the aerial part of Heliotropium indicum are milledPalm oilDecoctiontogether and the mixture cooked into soup using palm oil (Elaeis guineensis). A small bowl of soup is takenPalm oilDecoction		The aerial parts of <i>Talinum triangulare</i> and <i>Solenostemon monostachyus</i> are squeezed until juice comes out.	Water	Infusion
The calyx of Hibiscus sabdariffa and the bulbs of Allium sativa and Allium cepa are boiled in water, one glassWaterDecoctioncup is to be taken twice daily.The unripe fruit of Carica papaya is sliced and soaked in water for 24 hours. One glass cup is taken twiceWaterInfusiondaily.The fruits and stem bark of Tetrapleura tetraptera and the aerial part of Heliotropium indicum are milledPalm oilDecoctiontogether and the mixture cooked into soup using palm oil (Elaeis guineensis). A small bowl of soup is takenThe soup is takenThe soup is taken		Leaves of Ficus exasperata are washed and squeezed until the juice that emanates is mixed with honey. One	Honey	Juice
The unripe fruit of <i>Carica papaya</i> is sliced and soaked in water for 24 hours. One glass cup is taken twice Water Infusion daily. The fruits and stem bark of <i>Tetrapleura tetraptera</i> and the aerial part of <i>Heliotropium indicum</i> are milled Palm oil Decoction together and the mixture cooked into soup using palm oil <i>(Elaeis guineensis)</i> . A small bowl of soup is taken twice daily.		The calyx of <i>Hibiscus sabdariffa</i> and the bulbs of <i>Allium sativa</i> and <i>Allium cepa</i> are boiled in water, one glass	Water	Decoction
The fruits and stem bark of <i>Tetrapleura tetraptera</i> and the aerial part of <i>Heliotropium indicum</i> are milled Palm oil Decoction together and the mixture cooked into soup using palm oil <i>(Elaeis guineensis)</i> . A small bowl of soup is taken twice daily.		The unripe fruit of Carica papaya is sliced and soaked in water for 24 hours. One glass cup is taken twice	Water	Infusion
		The fruits and stem bark of <i>Tetrapleura tetraptera</i> and the aerial part of <i>Heliotropium indicum</i> are milled together and the mixture cooked into soup using palm oil (<i>Elaeis guineensis</i>). A small bowl of soup is taken	Palm oil	Decoction
		•	-	Juice

Stroke

comes out. The juice is mixed with <i>Citrus aurantium</i> juice and the three tea spoonfuls of the combined juice taken thrice daily.		
The fruits of <i>Adansonia digitata</i> , the calyx of <i>Hibiscus sabdariffa</i> , the bulbs of <i>Allium sativum</i> and the rhizomes of <i>Zingiber officinale</i> are boiled together in water. One glass cup of the decoction is taken twice	Water	Decoction
daily. The leaves of <i>Bambusa vulgaris, Persea americana, Psidium guajava</i> , the rhizomes of <i>Zingiber officinale</i> and the bulb of <i>Allium sativum</i> are washed and boiled together in water. One glass cup to be taken morning and night	Water	Decoction
night. The leaves and stem barks of <i>Rauwolfia vomitoria</i> , tuber of <i>Anchomanes difformis</i> and the leaves of <i>Parquetina nigrescens</i> are boiled together in water. One glass cup is taken twice daily.	Water	Decoction
The leaves of <i>Ageratum conyzoides</i> are squeezed until juice comes out. Two tablespoonfuls are taken three times daily.	-	Juice
The latex of <i>Aloe vera</i> is mixed with honey and a tablespoonful of the mixture is taken orally twice daily.	-	Juice
The leaves of <i>Persea americana</i> and <i>Viscum album</i> are boiled together in water and two glass cups of the extract are taken thrice daily.	Water	Decoction
The roots and stem barks of <i>Rauwolfia vomitoria</i> and the young fruits of <i>Kigelia africana</i> are ground and boiled together in water. A glass cup is taken twice daily.	Water	Decoction
The stem barks of <i>Parkia biglobosa</i> and <i>Rauwolfia vomitoria</i> and the bulbs of <i>Allium cepa</i> and <i>Allium sativum</i> are boiled together in water. One glass cup is to be taken once daily.	Water	Decoction
The aerial part of <i>Aloe vera</i> , leaves of <i>Bryophyllum pinnatum</i> and the bulb of <i>Allium cepa</i> are ground and soaked in water for 24 h. The supernatant is decanted; one glass cup taken with pure honey twice daily.	Water/Honey	Infusion
The stem barks and roots of <i>Securidaca longipedunculata</i> and the seeds of <i>Xylopia aethiopica</i> are milled and soaked in water for 48 h. The supernatant is decanted and one glass cup taken twice daily.	Water	Infusion
The aerial parts of <i>Phyllanthus amarus</i> and <i>Acanthospermum hispidum</i> and the calyx of <i>Hibiscus sabdariffa</i> are boiled together in pap water. One glass cup is taken thrice daily.	Pap water	Decoction
The leaves and stem bark of <i>Baphia nitida</i> are soaked in water overnight. One glass cup is taken twice daily.	Water	Infusion
The leaves of <i>Vernonia amygdalina</i> and <i>Heliotropium indicum</i> are squeezed until juice comes out. A tablespoonful of the juice is taken twice daily.	-	Juice
The leaves and stem barks of <i>Trema orientalis</i> are boiled together in water. A glass cup is taken twice daily. The roots of <i>Jatropha curcas</i> , <i>Anogeissus leiocarpa</i> and <i>Vernonia amygdalina</i> are ground and boiled together in water. A glass cup of the decoction is taken thrice daily.	Water Water	Decoction Decoction
The leaves of <i>Carica papaya</i> are dried and milled into powder. This is then mixed with palm kernel (<i>Elaeis guineensis</i>) oil to form a paste. Incisions are made on the affected body part and the paste is applied through the incisions.		Paste

	The seeds of <i>Aframomum melegueta</i> , <i>Kigelia africana</i> and <i>Citrus aurantifolia</i> are ground into powder. The powder is divided int two portion. To the first portion, palm kernel (<i>Elaeis guineensis</i>) is mixed and a tablespoonful is taken twice daily. The second portion is mixed with black soap and used to bath the affected part morning and night.	oil / black	Paste
	The stem barks and leaves of <i>Newbouldia laevis</i> are dried and ground into powder. Two tablespoonfuls of the powder is taken twice daily with hot pap.	Нор рар	Powder
	The fresh leaves of <i>Carica papaya</i> and <i>Persea americana</i> are boiled together in water. One glass cup is to be taken twice daily and the decoction is also used to bath the affected part of the body morning and night.	Water	Decoction
	The seeds of <i>Aframomum melegueta</i> are dried and milled into powder. This is then mixed with palm kernel (<i>Elaeis guineensis</i>) oil to form a paste. Incisions are made on the affected body part and the paste is applied through the incisions.		Paste
	The leaves of <i>Acanthus montanus</i> are squeezed without adding water until the juice comes out. One glass cup of fresh daily preparation is taken twice daily.	-	Juice
	The aerial parts of <i>Solanum erianthum</i> are boiled in water. One glass cup of the decoction is taken twice daily. In addition, the leaf is used as sponge to bath the affected part with black soap every morning.	Water	Decoction
Heart disease	The bulbs of <i>Allium sativum</i> and <i>Allium cepa</i> are dried and ground powder. The mixture is taken with pure honey; a tablespoonful twice daily.	Honey	Powder
	The leaves of <i>Abrus precatorius</i> and the stem barks of <i>Vitellaria paradoxa</i> are boiled together in water. One glass cup is taken three times daily.	Water	Decoction
	The fruits of <i>Tetrapleura tetraptera</i> , <i>Alstonia boonei</i> and <i>Xylopia aethiopica</i> are dried and ground into powder. Two tablespoonfuls of the powder is taken with hot pap twice daily.	Hot pap	Powder
	The rhizomes of Zingiber officinale, the bulbs of Allium sativum and the fruits of Piper guineense and Tetrapleura tetraptera are soaked in lime juice (Citrus aurantifolia) overnight. Two table spoonfuls are taken twice daily.	Lime juice	Infusion
	The roots of <i>Croton gratissimus</i> are ground and boiled in water. One glass cup is to be taken twice daily. The leaves of <i>Solenostemon monostachyus</i> are squeezed until juice comes out. Two table spoonfuls of the fresh preparation is taken twice daily.	Water -	Decoction Juice
	The aerial part of <i>solanum erianthum</i> is boiled in pap water. The decoction is taken twice daily; one glass cup.	Pap water	Decoction
Obesity	The juice of <i>Citrus aurantifolia</i> fruits is squeezed out and a glass cup is taken once daily. The leaves of <i>Vernonia amygdalina</i> and <i>Ocimum gratissimum</i> are soaked in pap water overnight. One glass cup of the infusion is taken twice daily.	- Pap water	Juice Infusion
	The stem barks of <i>Dialium guineense</i> and the seeds of <i>Xylopia aethiopica</i> are boiled together in water. One glass cup is to be taken three times daily.	Water	Decoction

The stem barks <i>Vitellaria paradoxa</i> and <i>Mangifera indica</i> boiled together in pap water. One glass cup of the decoction is taken twice daily.	Pap water	Decoction
The rhizomes of <i>Curculigo pilosa</i> and the fruits of <i>Kigelia africana</i> are cut into pieces and soaked in water overnight. One glass cup of the infusion is taken twice daily.	Water	Infusion
The roots of <i>Anogeissus leiocarpa</i> are boiled in water and a glass cup of the decoction is taken twice daily.	Water	Decoction
The roots of <i>Anthocleista djalonensis</i> and <i>Senna alata</i> are soaked in local gin. One glass cup of the infusion is taken once daily.	Local gin	Infusion
The stem barks of Anthocleista djalonensisand Uvaria afzelii are dried and ground into powder. One	Hot pap	Powder
teaspoonful of the powder is taken with hot pap twice daily. The stem barks of <i>Alstonia boonei, Rauvolfia vomitoria</i> and the seeds of <i>Xylopia aethiopica</i> are boiled in water. One glass cup is taken twice daily.	Water	Decoction
The leaves of <i>Ipomoea asarifolia</i> are squeezed until juice comes out. Two table spoonfuls of the juice are taken twice daily.	-	Juice
The fruits of <i>Lagenaria breviflora</i> and the rhizome of <i>Curculigo pilosa</i> are cut into small pieces and soaked in water overnight. One glass cup is taken twice daily.	Water	Infusion

Sidiq et al

Journal of Phytomedicine and Therapeutics

www.niprdjopat.gov.net; niprdjopat@gmail.com

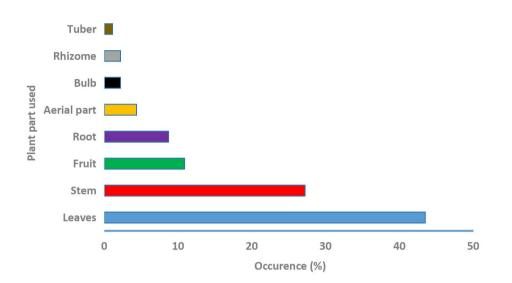


Figure 2: Percentage occurrence of various plant parts mentioned

www.niprdjopat.gov.net; niprdjopat@gmail.com

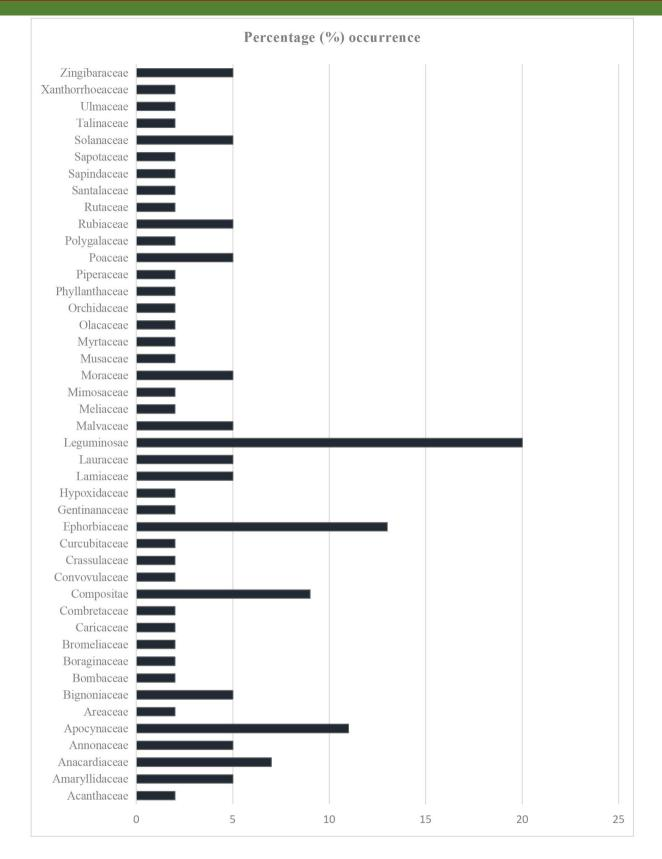


Figure 3: Percentage occurrence of overall plant families

Sidiq et al

www.niprdjopat.gov.net; niprdjopat@gmail.com

Discussion

Medicinal plants have been frequently used in the prevention and treatment of human degenerative ailments such as diabetes and its comorbidities. There has been report of successful treatment of various diseases conditions with herbal therapy, and it is usually opted for as a result of its cost effectiveness, easy access and potency (36,37,38).

The plants mentioned in this survey were readily available as they were easily obtained from the forest, around homes and in the market places. Of the plant species encountered in the study for the treatment of various ailments, trees constituted 45% of the plant population, while shrubs, herbs and climbers contributed 33%, 18% and 4%, respectively. Similar occurrences were recorded in previous ethnobotanical studies in several parts of Nigeria (6,33,39,40,41) although this did not resonate with the findings of some other studies (42,43).

The herbal recipes obtained from the respondents were found to be poly-herbals as they believe it is a more holistic method of managing the illness and they claimed it is more potent than the use of individual plant species. Previous studies have revealed that the combination of several plant species in traditional medicine offers synergistic approach to the management of the ailment as each plant will contribute different quota to the therapeutic efficacy of the recipes (44,45). In this study, twenty-three (23), nineteen (19), eleven (11), ten (10) and seven (7) herbal

remedies were mentioned for the treatment of diabetes, hypertension, stroke, heart diseases and obesity respectively (Table 3).Various methods employed for the preparation of the herbal recipes were encountered in this study including decoction, juice, infusion, powder and paste. The plant parts used in this study revealed that the dominant plant part was leaves (43%), followed by stem (27%) and fruit (10%) (Figure 2). This could be connected to the relative availability of leaves for most part of the year and its collection posing the least threat to biodiversity conservation.

Data obtained from this study revealed that Vernonia amygdalina was the most frequently used plant with a use mention index (UMi) of 0.208. Other commonly used medicinal plants included Citrus aurantifolia (UMi 0.170), Viscum album. (UMi 0.151), Carica papaya (UMi 0.151), Allium sativum. (UMi 0.132), Bryophyllum pinnatum (UMi 0.113), Xylopia aethiopica (UMi 0.113), Ocimum gratissimum (UMi 0.113), Nauclea diderrichii(UMi 0.113), Aloe vera (UMi 0.113) and Zingiber officinale (UMi 0.113). Amongst the plant species, Citrus aurantifolia was the only plant mentioned by several respondents for the management of the five ailments. Allium sativum,Xvlopia aethiopica and Zingiber officinale were used for the treatment of all the ailments with the exception of stroke, while Carica papaya, Vernonia amygdalina and Kigelia Africana Benth were used for the management of DM, hypertension, stroke and obesity (Table 2). With the exception of Anacardium occidentale, Bridelia Spondias mombin,

www.niprdjopat.gov.net; niprdjopat@gmail.com

ferrugineaMacaranga barteriSenna alata Calyptrochilum christyanum and *Morinda lucida* all the plant species that were mentioned for the treatment of DM were also used in the treatment of one or more of its co-morbidities.

Previous ethnobotanical surveys in several communities in Nigeria and other countries cited the use of most of the plant species obtained in our study for the management of DM and other ailments associated with it. A study conducted in five districts in Lagos, a southwestern state of Nigeria, documented the use ofVernonia amygdalina, Carica papava, Ocimum gratissimum, Morinda lucida, Allium sativum, Aloe vera, Azadirachta indica, Momordica charantia. *Phyllanthus* amarus.Mangifera indica Psidium and guajava in the management of DM. Similar to our findings, Citrus aurantifolia, Vernonia amygdalina, Carica papaya were mentioned in the survey as the predominant plant species for the management of DM(33). Another recent study conducted in the southwestern part of Nigeria documented the use of Kigelia africana, Allium cepa and Persea americana in the management of hypertension (46). In agreement with our findings, Aframomum melegueta, Allium sativum, Carica papava.Persea americana. Rauvolfia album and Zingiber vomitoria, Viscum officinale were the frequently cited plant species for the management of hypertension by the traditional medical practitioners in Edo, South-Eastern Nigeria (47). A recent study revealed that Allium sativum, Carica papaya, Citrus aurantifolia, Vernonia amygdalina and

Heliotropium indicum were used for the concurrent management of hypertension and DM in Kwara state, North-Central Nigeria (48). A study conducted in the Akwa Ibom southeastern Nigeria, documented state, Persea americana, Mangifera indica, Carica sativum Allium and Zingiber papaya, officinale as prominent plants in the management of DM and hypertension (49). Momordica charantia. Anacardium occidentale and Parkia biglobosa that were identified in this study for the management of DM and hypertension were also documented as used traditionally in the central region of Togo (28). A recent ethnobotanical study conducted in Burkina Faso revealed that Citrus aurantifolia and Hibiscus sabdariffa were predominately used for the management of obesity (38). Five of the plant species namely Allium sativum, Olax subscorpioides, *Kigelia africana* and *Xylopia aethiopica* which were cited in this report for the management of obesity were also frequently mentioned by traditional healers for the management of obesity in Lagos, southwestern Nigeria (50). Our results agreed with the findings of Olorunnisola et. al., (46) who had earlier reported the use of Cassia fistula, Aframomum melegueta and Allium sativum in the management of several cardiovascular diseases including stroke and heart attack.

Conclusion

Despite considerable progress in treatment of diabetes and it co-morbidity by synthetic drugs, search for newer drugs continues because the existing synthetic drugs have several

www.niprdjopat.gov.net; niprdjopat@gmail.com

limitations. Thus, drugs from natural products especially plants have retained functional strength compared to synthetic drugs because minimal side effect and easy of its accessibility among others. The report from this study provide inventory of medicinal plants in four local government areas of South-Western Nigeria used for the management of comorbidities. diabetes and its This documentation will serve a great deal in the indigenous preserving traditional knowledge of the local communities. This study has also presented an interactive inventory details showing the plants, parts of plant used, method of preparation and administration, thus making it easy for interested researchers to easily identify and further research on plants of interest. In particular, it may be needful to subject the herbal preparations prepared by the TMPs to rigorous human studies before a reasonable conclusion can be drawn as regards their potency and safety. Positive outcome from the efficacy and safety evaluation of these herbal recipes may enable development of less expensive therapies and this may break dependence on orthodox drugs, most of which are embedded with side effects. Bearing in mind that most diabetic patients often have one or more accompanying comorbidities. A safe and efficacious single herbal preparation that can manage both diabetes and its comorbidities mav provide scientific breakthrough and relief from the side effects associated with the use of different synthetic drugs that is often experienced by sufferers of DM with accompanying comorbidities.

Acknowledgments

We gratefully acknowledge the respondents for their cooperation and willingness to share their knowledge on medicinal plants used for the management of various ailments. The authors are greatly indebted to the staff of the Forestry Research Institute of Nigeria (FRIN) for the authentication of the plant sample. We also thank Prof. Edith O. Ajaiyeoba of the Department of Pharmacognosy, University of Ibadan for the help rendered during this research.

References

- Kumar, A., Sonali, Aswal, Ashutosh, C., Ruchi, B.S., Abhimanyu, K. and Deepak, K.S (2019). Ethnomedicinal Investigation of Medicinal Plants of Chakrata Region (Uttarakhand) used in the Traditional Medicine for Diabetes by Jaunsari Tribe. *Natural Products and Bioprospecting* 9:175– 200.
- Bahmani, M., Shirzad, H., Majlesi, M., Shahinfard, N. and Rafieian-Kopaei, M. (2014) "A review study on analgesic application of Iranian medicinal plants," *Asian Pacific Journal of Tropical Medicine*, 7, 43– 53.
- Cragg, G., Newman, D. (2014). Natural products and drug discovery and development: A history of success and continuing promise for the future. *Planta Med.* 80, IL1.

www.niprdjopat.gov.net; niprdjopat@gmail.com

- Shipra, Shah and Jahangeer, A.B (2018). Ethnomedicinal knowledge of indigenous communities and pharmaceutical potential of rainforest ecosystems in Fiji Islands. *Journal of Integrative Medicine*17, 244–249.
- Jaiswal, Y., Liang, Z. and Zhao, Z. (2016). Botanical drugs in Ayurveda and traditional Chinese medicine. J. Ethnopharmacol. 194, 245-259.
- Segun, P.A., Ogbole, O.O. and Ajaiyeoba, E.O. (2018). Medicinal Plants Used in the Management of Cancer among the Ijebus of Southwestern Nigeria. J. Herb. Med. In Press.
- Oladele, A. and Adewunmi, C. (2008). Medicinal Plants used in the Management of Malaria among the Traditional Medicine Practitioners (TMPs) In South Western Nigeria. *African J. Infectious Dis.* 2, 51-59.
- Shaw, J.E., Sicree, R.A. and Zimmet, P. Z (2010). Global estimates of the prevalence of diabetes for 2010 and 2030. *Diabetes Res. Clin. Prac.* 87, 4-14.
- Rahimi, M. (2015). A review: Anti diabetic medicinal plants used for diabetes mellitus. *Bull. Env. Pharmacol. Life Sci.* 4, 163-180.
- Dahiru, T., Aliyu, A.A. and Shehu, A. (2016). A review of population-based

studies on diabetes mellitus in Nigeria. Sub-Sah. Afr. J. Med. 3, 59.

- Fasanmade, O.A. and Dagogo-Jack, S. (2015). Diabetes care in Nigeria. Annals Global Health 81, 821-829.
- Oputa, R. and Chinenye, S. (2015). Diabetes in Nigeria-a translational medicine approach. *Afr. J. Diabetes Med.* 23, 7-10.
- Sabir, A., Ohwovoriole, A., Isezuo, S., Fasanmade, O., Abubakar, S. and Iwuala, S. (2013). Type 2 diabetes mellitus and its risk factors among the rural Fulanis of Northern Nigeria. *Ann. Afr. Med.* 12, 217-222.
- 14. Enang, O., Otu, A., Essien, O., Okpara, H., Fasanmade, O., Ohwovoriole, A. and Searle, J. (2014). Prevalence of dysglycemia in Calabar: a crosssectional observational study among residents of Calabar, Nigeria. *BMJ Open Diabetes Res. Care* 2, e000032.
- 15. Struijs, J.N., Baan, C.A., Schellevis, F.G., Westert, G.P. and Van den Bos, G.A.(2006). Comorbidity in patients with diabetes mellitus: impact on medical health care utilization. *BMC Health Services Res.* 6, 84.
- Beckman, J.A., Creager, M.A. and Libby, P. (2002). Diabetes and atherosclerosis: epidemiology, pathophysiology, and management. *JAMA* 287, 2570-2581.

www.niprdjopat.gov.net; niprdjopat@gmail.com

- Kayama, Y., Raaz, U., Jagger, A., Adam, M., Schellinger, I.N., Sakamoto, M., Suzuki, H., Toyama, K., Spin, J.M. and Tsao, P.S. (2015). Diabetic cardiovascular disease induced by oxidative stress. *Int. J. Mol. Sci.* 16, 25234-25263.
- Hoffman, P. R. (2014). Vascular endothelial dysfunction and nutritional compounds in early type 1 diabetes. *Curr. Diabetes Rev.* 10, 201-207.
- Iglay, K., Hannachi, H., Joseph Howie, P., Xu, J., Li, X., Engel, S.S., Moore, L.M. and Rajpathak, S.(2016). Prevalence and co-prevalence of comorbidities among patients with type 2 diabetes mellitus. *Curr. Med. Res. Opin.* 32, 1243-1252.
- 20. Noël, P.H., Chris Frueh, B., Larme, A.C. and Pugh, J.A. (2005). Collaborative care needs and preferences of primary care patients with multimorbidity. *Health Expectations* 8, 54-63.
- Piette, J.D. and Kerr, E.A. (2006). The impact of comorbid chronic conditions on diabetes care. *Diabetes Care* 29, 725-731.
- Grembowski, D., Paschane, D., Diehr, P., Katon, W., Martin, D. and Patrick, D.L. (2005). Managed care, physician job satisfaction, and the quality of primary care. *J. Gen. Int. Med.* 20, 271-277.

- Tahrani, A.A., Piya, M.K., Kennedy, A. and Barnett, A.H. (2010). Glycaemic control in type 2 diabetes: targets and new therapies. *Pharmacol. Therapeutics* 125, 328-361.
- Igoli, J., Ogaji, O., Tor-Anyiin, T. and Igoli, N. (2005). Traditional medicine practice amongst the Igede people of Nigeria. Part II. *Afr. J. Trad. Comp. Alt. Med.* 2, 134-152.
- 25. Ogbole, O.O., Gbolade, A.A. and Ajaiyeoba, E.O .(2010).
 Ethnobotanical survey of plants used in treatment of inflammatory diseases in Ogun State of Nigeria. *Eur. J. Scientific Res.* 43, 183-191.
- 26. Kadir, M.F., Sayeed, M.S.B., Shams, T. and Mia, M. (2012). Ethnobotanical survey of medicinal plants used by Bangladeshi traditional health practitioners in the management of diabetes mellitus. *J. Ethnopharmacol.* 144, 605-611.
- Jouad, H., Haloui, M., Rhiouani, H., El Hilaly, J. and Eddouks, M.(2001). Ethnobotanical survey of medicinal plants used for the treatment of diabetes, cardiac and renal diseases in the North centre region of Morocco (Fez–Boulemane). J. Ethnopharmacol. 77, 175-182.
- Karou, S.D., Tchacondo, T., Djikpo Tchibozo, M.A., Abdoul-Rahaman, S., Anani, K., Koudouvo, K., Batawila,

www.niprdjopat.gov.net; niprdjopat@gmail.com

K., Agbonon, A., Simpore, J. and de Souza, C.(2011). Ethnobotanical study of medicinal plants used in the management of diabetes mellitus and hypertension in the Central Region of Togo. *Pharmaceut. Biol.* 49, 1286-1297.

- Gürdal, B., Kültür, Ş.(2013). An ethnobotanical study of medicinal plants in Marmaris (Muğla, Turkey). J. Ethnopharmacol. 146, 113-126.
- Shinkafi, T.S., Bello, L., Hassan, S.W. and Ali, S. (2015). An ethnobotanical survey of antidiabetic plants used by Hausa–Fulani tribes in Sokoto, Northwest Nigeria. J. Ethnopharmacol. 172, 91-99.
- Olatunji, B., Ajibola, D., Adebayo, E., Nyong, E. and Moody, J.(2014). Ethnomedicinal survey of botanicals used by herbal practitioners in Yagba East Local Government of Kogi State, Nigeria. Eur. J. Med. Plants 4, 1479-1488.
- 32. Abo, K.A., Fred-Jaiyesimi, A.A. and Jaiyesimi, A.E.A. (2008). Ethnobotanical studies of medicinal plants used in the management of diabetes mellitus in South Western Nigeria. J. Ethnopharmacol. 115, 67-71.
- Gbolade, A.A.(2009). Inventory of antidiabetic plants in selected districts

of Lagos State, Nigeria. J. Ethnopharmacol. 121, 135-139.

 The National Population Commission of Nigeria(NPC), (2006).

35. <u>http://www.theplantlist.org/</u>) accessed 4 February, (2020).

- 36. Ogbole, O.O., Akinleye, T.E., Segun, P.A., Faleye, T.C. and Adeniji, A.J. (2018b). In vitro antiviral activity of twentyseven medicinal plant extracts from Southwest Nigeria against three serotypes of echoviruses. *Virology J*. 15, 110.
- 37. Sidiq, L.O., Segun, P.A. and Ogbole, O.O., (2018). Total phenolic contents and antioxidant activity of nine medicinal plants used in Nigerian traditional medicine. *Trop. J. Nat. Prod. Res.* 2, 438-441.
- 38. Pare, D., Hilou, A., Ouedraogo, N. and Guenne, S.(2016). Ethnobotanical study of medicinal plants used as antiobesity remedies in the nomad and hunter communities of Burkina Faso. *Medicines* 3, 9.
- Sonibare, M., Moody, J. and Adesanya, E. (2009). Use of medicinal plants for the treatment of measles in Nigeria. J. *Ethnopharmacol*.122, 268-272.
- 40. Odoh, U.E., Uzor, P.F., Eze, C.L., Akunne, T.C., Onyegbulam, C.M. and Osadebe, P.O.(2018). Medicinal plants used by the people of Nsukka Local

ICS Sidiq et al

Government Area, south-eastern Nigeria for the treatment of malaria: An ethnobotanical survey. J. Ethnopharmacol. 218, 1-15.

- Dike, I.P., Obembe, O.O. and Adebiyi, F.E.(2012). Ethnobotanical survey for potential anti-malarial plants in southwestern Nigeria. J. Ethnopharmacol. 144, 618-626.
- 42. Musa, M.S., Abdelrasool, F.E., Elsheikh,
 E.A., Ahmed, L.A., Mahmoud, A.L.E. and Yagi, S.M.(2011). Ethnobotanical study of medicinal plants in the Blue Nile State, South-eastern Sudan. J. Med. Plants Res. 5, 4287-4297.
- 43. Ngarivhume, T., van't Klooster, C.I., de Jong, J.T. and Van der Westhuizen, J.H. (2015). Medicinal plants used by traditional healers for the treatment of malaria in the Chipinge district in Zimbabwe. J. Ethnopharmacol. 159, 224-237.
- 44. Ebong, P.E., Atangwho, I.J., Eyong, E.U. and Egbung, G.E.(2008). The antidiabetic efficacy of combined extracts from two continental plants: *Azadirachta indica* (A. Juss)(Neem) and *Vernonia amygdalina* (Del.)(African bitter leaf). *Am. J. Biochem. Biotechnol.* 4, 239-244.
- 45. Wet, de. H., Nkwanyana, M.N. and Van Vuuren, S.F. (2010). Medicinal plants

used for the treatment of diarrhoea in northern Maputaland, KwaZulu-Natal Province.*South Africa. J. Ethnopharmacol.* 130, 284-289.

- Olorunnisola, O., Adetutu, A. and Afolayan, A.(2015). An inventory of plants commonly used in the treatment of some disease conditions in Ogbomoso, South West, Nigeria. J. Ethnopharmacol. 161, 60-68.
- 47. Gbolade, A. (2012). Ethnobotanical study of plants used in treating hypertension in Edo State of Nigeria. J. *Ethnopharmacol.* 144, 1-10.
- 48. Agunu, A., Lawal, B.A. and Akande, A.A. (2018). A survey of plants used in treatment of hypertension and diabetes mellitus in Ilorin, Kwara State, Nigeria. *Nig. J. Pharm. Res.* 13, 27-35.
- 49. Ajibesin, K.K., Ekpo, B.A., Bala, D.N., Essien, E.E. and Adesanya, S.A. (2008). Ethnobotanical survey of Akwa Ibom state of Nigeria. *J. Ethnopharmacol.* 115, 387-408.
- 50. Makinde, S., Ojekale, A., Oshinaike, T. and Awusinu, T. (2015). An ethnomedical and ethnobotanical survey of plants herbal therapy used for obesity, asthma, diabetes and fertility by the Badagry people of Lagos State.*Nig. J. Med. Plants Studies* 3, 01-06