

73

LENGTH WEIGHT RELATIONSHIP, FOOD AND FEEDING HABITS AND CONDITION FACTOR OF Synodontis melanoptera AND Synodontis courtetti FROM LOWER RIVER BENUE, BENUE STATE, NIGERIA

¹Apochi, J. O., ²Omeji, S. ³Adadu, M.O., and ²Kever, A.

 ¹Agricultural Research Council of Nigeria, FCT, Abuja.
 ²Department of Fisheries and Aquaculture, University of Agriculture, P.M.B. 2723, Makurdi, Benue State, Nigeria
 ³College of Freshwater Fisheries Technology, Baga

Corresponding author: samuelomeji@yahoo.com

ABSTRACT

Length weight relationship, food and feeding habit and condition factor of Synodontis melanoptera and Synodontis courtetti from Lower River were investigated. The results show that total length, weight and condition factor of S. melanoptera male ranged from 25.50-47.00cm, 100.00-955.00g and 0.39-1.82. Total length, weight and condition factor of S. melanoptera female ranged from 22.50-45.70cm, 103.00-963.00g and 0.55-2. Female S. melanoptera had higher mean total length (34.02±0.96cm), weight $(518.20\pm42.58g)$ and condition factor (1.12 ± 0.05) than the male with $(33.15\pm1.21cm)$, $358.83\pm52.09g$ and 0.78±0.05 respectively. Contrastingly, the total length, weight and condition factor of S. courtetti male ranged from 21.48-44.40cm, 106.20-840.40g and 0.37-1.94. Total length, weight and condition factor of S. courtetti female ranged from 22.48-48.30cm, 106.20-946.10g and 0.34-1.76. Female S. courtetti had higher mean total length (33.40±0.85cm), weight (381.58±36.09g) and condition factor (0.89±0.40) than the male counterpart (32.30±0.87cm, 327.32±39.68g and 0.88±0.06 respectively. The 'b' values for male, female and combined sexes of S. melanptera were 3.62, 3.32 and 3.45, with high correlation coefficients of 0.91, 0.92 and 0.90, respectively. Male S. melanptera had better 'b' value (3.62) than the female (3.32). Also, the 'b' values for male, female and combined sexes of S. courtetti were 3.16, 3.10 and 3.12 with high correlation coefficients of 0.83, 0.85 and 0.84, respectively. Higher 'b' value (3.16) was recorded for male S. courtetti than the female (3.10). The most frequently food item consumed by S. melanoptera and S. courtetti were stones; while S. melanoptera consumed 61.64% of this food item, S. courtetti consumed 86.44% followed by worms. S. melanoptera consumed 45.21%, S. courtetti consumed 69.49% whereas, the least frequently consumed food item by S. melanoptera and S. courtetti were crayfish (4.11%) and unidentified food item (10.17%), respectively. Numerically, the highest food item consumed by S. melanoptera and S. courtetti were worms (Nematode); S. melanoptera accounted for 31.90% while S. courtetti accounted for 34.57%. Crayfish (3.33%) and unidentified food item (5.76%) were the least food items consumed by S. melanoptera and S. courtetti.

Key words: Length-weight, food and feeding, condition factor Synodontis melanoptera, Synodontis courtetti

INTRODUCTION

Mochokidae is represented mainly by the genus *Synodontis, Chiloglanis* and *Mochokus* commonly known as catfish which support the thriving commercial fishes in many West African countries (Ofori-Danson, 1992; Ofori- Danson *et al.*,2002). *Synodontis* species are currently restricted to freshwaters of Africa, occurring mostly in Central and West Africa (Koblmüller *et*

al.,2006) and throughout Africa except in the southern-most parts (Friel and Vigliotta, 2006). They are the most widely distributed mochokid genus, occurring throughout most of the rivers of sub-Saharan Africa and Nile River systems (Friel and Vigliotta, 2009), with over 23 species in Nigerian rivers (Idodo-Umeh, 2003).

Length-weight relationship studies have been done in different water bodies and on different

fish in Africa (Obasohan *et al.*,2012). It is used to estimate the average weight of fish. The decline in the abundance of freshwater fish resources is always an issue in the fishing industries in Nigeria (Akegbejo- Samsons, 1995).

Condition factor has also been used as an index of growth and feeding intensity which tends to decreases with increase in length (Abowei, 2010; Ogamba and Abowei, 2012; Ezekiel and Abowei, 2013; Ekpo *et al.*,2014) It also influences the reproductive cycle in fish (Luis *et al.*,2010). According to Abowei, (2009), the condition factor (K) reflects through its variations in the information on the physiological state of the fish in relationship to its welfare and when comparing two populations living in certain feeding, density, climate, and other conditions.

The study of dietary habits of fishes based on stomach content analysis is widely used in fish biology and ecology to indicate the position of species within a food web and to provide information on the contribution of different prey items to the diet. The information about the food and feeding habits of fishes is useful in dieting predators-prey relationship, estimation of tropics level and in creation of trophic models as a tool to understanding complex ecosystems (Lopez Peralza and Acila 2002).

Mochokid species have only been identified and listed in the Lower River Benue but the identification and listing of this fish species are not enough for the purpose of their management. This work becomes imperative due to the dearth of information on the biology of this important food, economic and commercial fish family in the Lower River Benue, Makurdi, Nigeria.

MATERIALS AND METHODS Field and laboratory analysis

Field and laboratory analysis

Sampling was done monthly for four months from September 2015 to December 2015. Fish samples were randomly collected from selected artisanal fishers' landings whose fishing gear were mainly gillnet, stretched seine net and traps.

Fish samples collected were preserved in 10% formalin prior to laboratory examination in well labeled containers to reduce microbial digestion to the minimum (Ekpo, 2013c). The preserved samples were neutralized in water before the analysis due to the hazardous nature of the

formalin and excess fluid were drained out as they were placed on dissecting boards. Identification of fish samples was done using appropriate identification keys (Olaosebikan and Raji, 1998).The total length was measured to the nearest 0.1 cm using a measuring tape while the weight of the fish samples was taken using a weighing balance with model no (HC-D) to the nearest 0.1 g, respectively following the procedure of King (1996) after blotting out water from the fish.

Stomach contents analysis

Specimens for diet studies were dissected and their guts removed and preserved in 4% formaldehyde solution and properly labeled for subsequent examination of the food items (King, 1996). Gut content analysis was later carried out and food items identified (Malami and Magawata, 2009). Each stomach sample was opened and the content emptied into a petri dish. Some food items such as stones and insects parts were identified with the naked eyes while others were identified with the aid of a microscope. Different methods were employed for the estimation of the fish diets as follows:

Numerical method

The total number of each food item in each gut was summed up for all guts and expressed as a percentage of the total number of all food items (Inyang and Nwani, 2004).

$\% NFI = SEFG \times 100/TNAF$ Where:

% NFI = Percentage Numerical of food item SEFG = Summation of each food item in each gut TNAF = Total number of all food items

Frequency of occurrence method

Frequency of occurrence method was carried out as described by Hynes, (1950). The number of guts in which each food item occurred were listed and expressed as a percentage of the total number of guts examined. The fish population that fed on a particular food item was estimated (Inyang and Nwani, 2004).

$FC = NSPF \ x \ 100/TNST$

Where:

FC = Frequency of occurrence

NSPT = Number of stomach with the particular food item

TNST = Total number of stomach with food Condition factor of the fish samples Condition factor (K) which is the degree of fatness or well-being of a specimen was calculated using Fulton (1904):

$C.F = 100W/L^{3}$

Where

K = Condition factor,

W = Observed total weight for each fish (g),

L = Observed Total length for each fish (cm)

Data and statistical analysis

The statistical relationship between these parameters of fishes was established using the parabolic equation by Froese (2006) as follows;

$W = aL^b$

Where: W = weight of fish (g), L = Length of fish (cm), a = intercept (constant), b = an exponential expressing the relationship between length-weight.

The relationship (W=aLb) when converted into the logarithmic form gives a straight line relationship graphically:

LogW = Log a + b LogL

Where: b = slope of the linear graph = constant. Descriptive statistics of some of the measured morphometric characteristics were carried out using Social Science Software (SPSS Version 16).

RESULTS

Morphormetric Parameters and Condition Factors of *S. Melanoptera* and *S. Courtetti* from Lower River Benue

Results of the minimum and maximum total length and weight, mean total length, mean weight and mean condition factor of *S. melanoptera* and *S. courtetti* from Lower River Benue are shown in Table 1. Total length, weight and condition factor of *S. melanoptera* male ranged from 25.50-47.00cm, 100.00-955.00g and 0.39-1.82 with the

corresponding mean total length, weight and condition factor of 33.15±1.21cm, 358.83±52.09g and 0.78 ± 0.05 , respectively while the total length, weight and condition factor of S. melanoptera female ranged from 22.50-45.70cm, 103.00-963.00g and 0.55-2.65 with the corresponding mean total length, weight and condition factor of 34.02±0.96cm, 518.20±42.58g and 1.12±0.05, respectively. Female S. melanoptera had higher mean total length (34.02±0.96cm), weight $(518.20 \pm 42.58g)$ and condition factor (1.12 ± 0.05) than the male $(33.15\pm1.21\text{ cm})$, $358.83\pm52.09\text{ g}$ and 0.78±0.05 for mean total length, weight and condition factor, respectively. However, there was no significant difference (p>0.05) in mean total length between the male and female S. *melanoptera* but significant differences (p<0.05) existed in mean weight and condition factor of male and female S. melanoptera from Lower River Benue.

Contrastingly, the total length, weight and condition factor of S. courtetti male ranged from 21.48-44.40cm, 106.20-840.40g and 0.37-1.94 with the corresponding mean total length, weight factor condition of 32.30±0.87cm, and 327.32 ± 39.68 g and 0.88 ± 0.06 , respectively while the total length, weight and condition factor of S. courtetti female ranged from 22.48-48.30cm, 106.20-946.10g 0.34-1.76 and with the corresponding mean total length, weight and condition factor of 33.40±0.85cm, 381.58±36.09g and 0.89±0.40, respectively.

Female *S. courtetti* had higher mean total length $(33.40\pm0.85\text{cm})$, weight $(381.58\pm36.09\text{g})$ and condition factor (0.89 ± 0.40) than the male counterpart $(32.30\pm0.87\text{cm}, 327.32\pm39.68\text{g})$ and 0.88 ± 0.06 , for mean total length, weight and condition factor, respectively. There was no significant difference (p>0.05) between the male and female *S. courtetti* in the parameters measured.

Parameters	Fish species					
	S. melanoptera			S. courtetti		
	Male	Female	P-value	Male	Female	P-value
TL Range	25.50-47.00	22.50-45.70	-	21.48-44.40	22.48-48.30	-
Mean TL	33.15±1.21	34.02±0.96	0.58^{ns}	32.30±0.87	33.40±0.85	0.40^{ns}
WT Range	100.00-955.00	103.00-963.00	-	106.20-840.40	106.20-946.10	-
Mean WT	358.83±52.09	518.20±42.58	0.02	327.32±39.68	381.58±36.09	0.34^{ns}
K Range	0.39-1.82	0.55-2.65	-	0.37-1.94	0.34-1.76	-
Mean K	0.78 ± 0.05	1.12±0.05	0.00	0.88 ± 0.06	0.89 ± 0.40	0.91 ^{ns}

Table 1. Morphormetric parameters and condition factors of *S. melanoptera* and *S. courtetti* from Lower

 River Benue

NOTE: TL = Total length, WT = Weight, K = Condition factor, Ns = No significant difference

Results of the length-weight relationship of male, female and combined sexes of *S. melanptera* are shown in figures 1, 2, and 3 while the results of the length-weight relationship of male, female and combined sexes of *S. courtetti* are shown in figures 4, 5, and 6, respectively. The 'b' values for male, female and combined sexes of *S. melanptera* were 3.62, 3.32 and 3.45, with high

correlation coefficients of 0.91, 0.92 and 0.90, respectively. Male *S. melanptera* had better 'b' value (3.62) than the female (3.32). Also, the 'b' values for male, female and combined sexes of *S. courtetti* were 3.16, 3.10 and 3.12 with high correlation coefficients of 0.83, 0.85 and 0.84, respectively. Higher 'b' value (3.16) was recorded for male *S. courtetti* than the female (3.10).

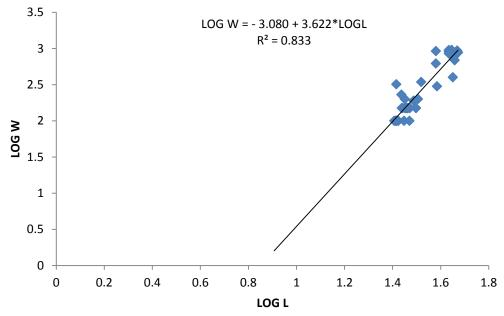


Fig. 1: Length weight relation of male S. melanoptera from Lower River Benue

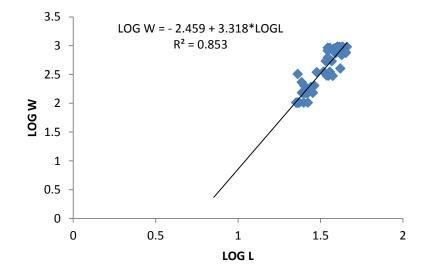


Fig. 2: Length weight relation of female S. melanoptera from Lower River Benue

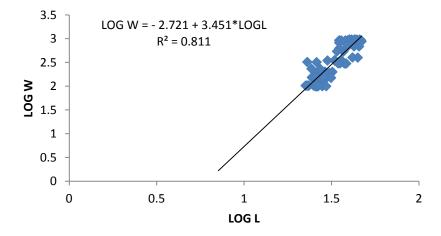


Fig. 3: Length weight relation of combined sexes of S. melanoptera from Lower River Benue

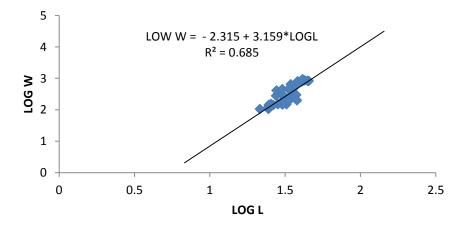


Fig. 4: Length weight relation of male S. courtetti from Lower River Benue

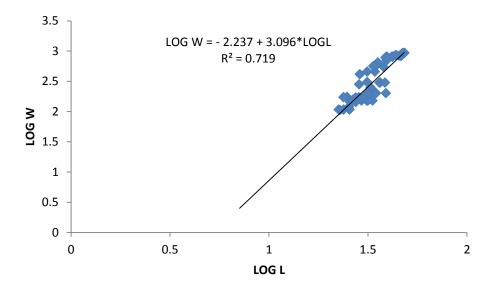


Fig. 5: Length weight relation of female S. courtetti from Lower River Benue

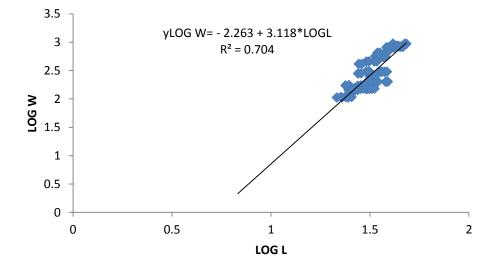


Fig. 6: Length weight relation of combined sexes of S. courtetti from Lower River Benue

Diet composition in the Stomach of *S. Melanoptera* and *S. Courtetti* from Lower River Benue

Of the 100 S. melanoptera, 27% had empty stomach, 17% had quarter-full stomach, 23% had half-full stomach, 20% three quarter full stomach while 13% had full stomach whereas, of the 100 S. courtetti, 41% had empty stomach, 11% had quarter-full stomach, 20% had half-full stomach, 21% three quarter full stomach while 7% had full stomach. Results of the diet composition of S. melanoptera and S. courtetti by frequency of occurrence and numerical methods from Lower River Benue are presented in Figures 7 and 8, respectively.

The most frequently food item consumed by S. melanoptera and S. courtetti were stones; while S. melanoptera consumed 61.64% of this food item, S. courtetti consumed 86.44% followed by worms; while S. melanoptera consumed 45.21%, S. courtetti consumed 69.49% whereas, the least frequently consumed food item by S. melanoptera and S. courtetti were crayfish (4.11%) and unidentified food item (10.17%), respectively. Numerically, the highest food item consumed by S. melanoptera and S. courtetti were worms (Nematode); S. melanoptera accounted for 31.90% while S. courtetti accounted for 34.57%. Crayfish (3.33%) and unidentified food item (5.76%) were the least food items consumed by S. melanoptera and S. courtetti.

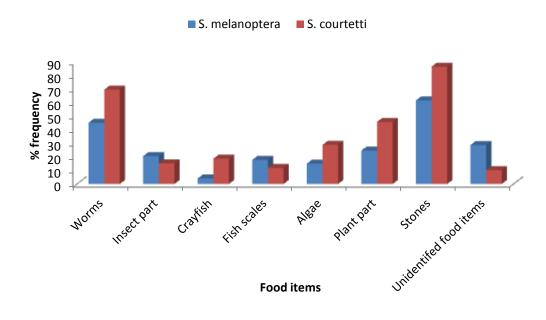


Fig. 7: Diet composition in the stomach of *S. melanoptera* and *S. courtetti* from Lower River Benue by frequency of occurrence method.

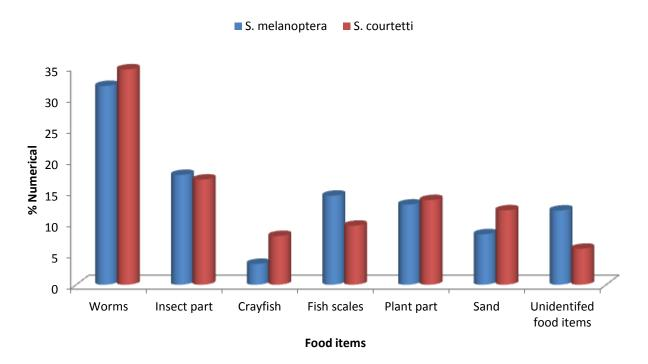


Figure 8: Diet composition of *S. melanoptera and S. courtetti* by Numerical method.

DISCUSSION

Length-weight relationship, food and feeding habit and condition factors of *S. melanoptera and S. courtetti* from Lower River Benue were determined. Positive allometric growth was exhibited by the fish samples used for this work. The high positive correlations exhibited by the male and female *S. melanoptera and S. courtetti*

from Lower River Benue suggested that as length of the fish increased, its body weight also increased and this could be attributed to the presence of quality and quantity of food and plankton yield from the water body where the fish samples inhabited. Similar observation had been made by Peepple and Ofor (2011). The 'b' values for male, female and combined sexes of the fish samples obtained in this work are within the range of 'b' values reported by Bagenal and Tech (1978). According to Bagenal and Tech (1978), allometric coefficients may range from 2 to 4.

Different factors are known to affect Lengthweight relationship parameters (a and b) of fish and among these factors are season, habitat, gonad maturity, sex, diet, stomach fullness, health, preservation techniques and annual differences in environmental conditions (Froese 2006). The little variation in 'b' values of the fish samples in this work could be due to one or a combination of most of the factors including differences in the number of specimens examined, area/seasonal effects and distinctions in the observed length ranges of the specimens caught, to which duration of sample collection can be added as well (Moutopoulos and Stergio, 2002).

Variation in the of K-values of the fish samples could be as result of food abundance, adaptation to the environment and gonad development of the fish samples. This is in line with the reported work of Soyinka and Adekoya (2011) who reported that variations of K may be indicative of food abundance, adaptation to the environment egg/gonad development and in fish. Understanding the relationship between body structures and fish diet is vital for predicting fish diet and their mechanisms of feeding. Hence the type of food found in an area influenced the distribution, abundance and rate of growth (size) of the fish (Ogheneochuko, 2007).

The size frequency distribution of the specimens revealed different weight, age and size classes in **References**

- Abowei J.F.N. 2010. The condition factor, length weight relationship and abundance of *Ilisha africana* (Block, 1795) from Nkoro River Niger Delta, Nigeria. *Adv. J. Food Sci. Techn..*, 2(1): 6-11.
- Abowei J.F.N., Hart A.I. (2009). Some morphometric parameters of ten species from the Lower Nun River, Niger Delta. *Res. J. Biol. Sci.* 4(3): 282-288.
- Akegbejo-Samson Y. (1995). Ecology of the fisheries resources of coastal wetlands of Ondo State and its management implications. Ph.D Thesis. Federal University of Technology Akure, Nigeria. 20-30.

the population. Previous studies have shown that there exist varieties in food and feeding habits of fishes according to their weight, age and size, (Omorinkoba and Fatuiti 2009). The stomach of the fish samples in this work showed that the variety of food items comprised organisms of animal and plant materials as well as stones and food that could not be identified (unidentified food items), suggesting that the fish samples were omnivores. Olele, (2011) had made similar observation. Omnivorous of nature S. membranaceus had been reported by Owolabi (2008). The prominence of stones and worms in the diets of the fish samples could be an indication that S. melanoptera and S. courtetti are bottombenthic feeders. This agrees with the reported work of Owolabi (2008) who reported S. membranaceu as a bottom-benthic feeder, feeding actively on bottom food items including falling organic debris.

The greater number of guts with food observed in this work could be attributed to good feeding strategy adopted by the fish samples and probably due to food abundance during the period of study (Nwani 2007). Also, the occurrence of higher non empty guts observed in the fish samples in this work may have resulted from the immediate arrest of food digestion through the injection of formalin into the gut region of the fish before its conveyance to the laboratory after capture. This observation is in line with the reported work of (Malami *et al.*, 2004).

- Bagenal, T.B. and Tesch, F.W. (1978). Age and Growth in Methods of Fish Production in Fresh water. (Bagenal, T.B. ed.), Blackwell Scientific Publication, Oxford, London, Edinburg Melbounrne. Pp 101-106.
- Ekpo I.E., Essien-Ibok M.A., Nkwoji J.N. (2014).Food and feeding habits and condition factor of fish species in Qua Iboe River estuary, Akwa Ibom State, southeastern Nigeria. Int'l J. Fish. Aqua. Stu., 2(2): 38-46.
- Ezekiel E.N., Abowei JFN (2013). Length-weight relationship and condition factor of *Heterotis niloticus* from Amassoma flood plain, Niger Delta, Nigeria. *Appl. Sci. Reports*, 4(1): 164 - 172.
- Friel J.P., Vigliotta T.R. (2006). Synodontis acanthopsia, a new species from Ogoue

River system, Gabon, with comments on spiny ornamentation and sexual dimorphism in Mochokid catfishes (Siluriformes: Mochokidae). *Zootax*. 11(26):45-56.

- Friel P.J., Vigliotta T.R. (2009). Mochokidae Jordan 1923: African squeaker and suckermouth catfishes. *Tree Life Web Proj.* 77 pp.
- Froese R. (2006). Cube law, condition factor and weight-length relationships: history, metaanalysis and recommendations. *J. App. Ichthyol.* 22: 241-253.
- Frota L.O., Costa, P.A.S. and Braga, A.C. (2004).length-weight relationship of marine fishes from the central Brazilian cost. *Naga, ICLARM. Qrt.* 27: 20-26.
- Fulton T.W. (1904). Twenty-second annual report of the Fishery Board for Scotland being for the year 1903. Part III. Scientific investigation. James Hedderwick and Sons, the Citizen Press, Glasgow, U.K. 241 p.
- Hynes H.B.N. (1950). The food of fresh water sticklebacks (*Gasterosterusaculetus* and *Pygosteuspungitus*) with review of methods used in studies of the food of fishes. J. Fish Bio. 17:411-429.
- Idodo-Umeh, G. (2003). Freshwater fisheries of Northern Nigeria. (Taxonomy, Ecological Notes, Diet and Utilization). ISBN 978-8052-01-0.
- Iyang, W. M and Nwani, C. D., (2004). Food and Feeding habits of Distichodous (Osteichthyes Distichodontidae) in Anambra River Journal of Biological Research and Technology. vol 4: 34-43.
- King, M. (1995). Fisheries biology, assessment and management. Fishing News Books, AOxford, England.
- Koblmüller S., Christian S., Erik V., Axel M., Walter S. (2006). Mitochondrial phylogeny and phylogeography of East Africa squeaker catfish (Siluriformes: Synodontis). BMC Evol. Bio. 6: 49.
- Lopez-Peralta, R.H & C.A. Arcila. T. 2002. Diet composition of fish species from Sourthern Continental shelf of Colombia. Naga World Fish Cent. *Quart.* 25: 23-29
- Luis F., Lerimar M., Dwight A., Jose M., Babarro F., Pedro E., Saucedo, Cirlen C., Natividad G. (2010). Influence of environmental factors on the reproductive cycle of the Eared Ark *Anadara notabilis* (Roding, 1798)

in Northeastern Venezuela. J. Shellfish Res., 29(1): 69–75.

- Malami G.Z., and Magawata I. (2009). Analysis of food and feeding habits of catfish (*Bagrus bayad*, Macropterus (Daget) in River Rima and Goronyo Dam, in Sokoto State, Nigeria. *Nign J. Basic Appl. Sci.*, 18(2): 277-284.
- Malami, G.Z., J.K. Ipinjolu, W.A.Hassan and Magawata, I. (2004). Feeding adaptations of ten fish species in river Rima. North Western Nigeria. A paper presented at the 2004 Annual conference of Zoological society of Nigeria held at institute of developmental research, Ahmadu Bello University Zaria. Pp 115.
- Moutopoulos, D. K.; Stergiou, K. I. (2002). Lengthweight and length-length relationships of fish species from the Aegean Sea (Greece). *J. Appl. Ichthyol.* 18, 200–203.
- Nwani, Christopher, Didigwu, Ezenwanji, Henry, Maduka. Godfrey, Egu, Effiong Joseph and Emmanuel Fame (2007). Length – weight relationship and condition factor of four mormyrid species of Anambra River. Department of applied Biology, Ebonyi state University PMB 53, Abakaliki, Ebonyi State, Nigeria – Fisheries Hydrobiology research unit, department of Zoology University of Nigeria Nsuka.
- Obasohan E.E., Imeseun J.A., Isidahome C.E. (2012). Preliminary studies of the lengthweight relationships and condition factor of five species from Ibiekuma Stream, Ekpoma, and Edo State, *Nigeria. J. Agric. Res. Dev.* 2(3):061-069.
- Ofori-Danson P.K. (1992). Ecology of some species of catfish *Synodontis* (Pisces: Mochokidae) in the Kpong Headpond in Ghana. *Environ. Bio. Fish.* 35: 49-61.
- Ogamba EN, Abowei JFN (2012). Effects of water pollution on the condition factor, mortality, exploitation ratio and catch per unit effort of *Lagocephalus laevigatus* in Koluama Area, Niger Delta Area, Nigeria. *Res. J. Environ. Earth Sci.*, 4(11): 945-952.
- Ogheneochuko, O.S. (2007). Food and feeding habits of *Parachanna obscura* in Anwai River. A tributary of River Niger in Asaba B.Sc. Thesis Delta state University, Department of Fisheries. 10 pp.

- Olaosebikan, B.D. and Raji, A. (1998). Field guide to Nigerian fresh water fisheries. Federal College of Freshwater Fisheries Technology, New Bussa Niger State, Nigeria. 106 pp.
- Olele, N.F. (2011). Dietary composition, lengthweigth relationship and condition factor of *Hyperopisus, bebe occidentalis* (Lacepede 1803) caught in Warri River. J. apply. Sci. Res., 1(9)998-1005.
- Omorinkoba, W.S. and Fatuiti, E.O. (2009). Food and feeding habits of *Heterotis niloticus*. Swim up advanced fry from the Kainji Freshwater Reservoir, *Nigeria Journal of Fisheries Science and Technology*. vol. (1) 89–92.
- Owolabi, O.D. (2008). The dietary habits of the upside-down catfish, *Synodontis membranaceus* (Osteichthyes: Mochokidae) in Jebba lake, Nigeria. *Rev. biol. Trop.* Vol.56 (2)
- Pepple, P.C.G. and Ofor, C.O. (2011). Lengthweight relationship of *Heterobranchus longifilis* reared in earthen ponds. *Nigerian journal of Fisheries*. 8(2), Pp 315-321.
- Soyinka, O.O. and Adekoya, O.Y. (2011). Occurrence, age, Growth and sex ratio of Mullets species in Lagos Lagoon. *Nigerian journal of Fisheries*. 8(2), Pp 322-329.