

79

# COLLABORATIVE INDIGINEOUS PARTNERSHIP IN BIODIVERSITY CONSERVATION: FOCUS ON CROSS RIVER NATIONAL PARK, NIGERIA

Ofuya, E. E. and <sup>\*</sup>Adetola, B. O.

<sup>1</sup>Department of Ecotourism and Wildlife Management, School of Agriculture and Agricultural Technology, Federal University of Technology, P.M.B 704, Akure, Ondo State, Nigeria \*Corresponding Author: boadetola@futa.edu.ng, +2348032261931

# ABSTRACT

Support Zone Communities (SZCs) involvements in Cross River National Park (CRNP) biodiversity conservation were assessed in this study. Eleven communities at 0-12km distance to the park were selected for data collection. Structured questionnaires and Focus Group Discussion were used to solicit information from community members. Data obtained were analyzed using descriptive statistics, Chi- square and correlation. Result showed that willingness to contribute to effective conservation of wildlife was high (84.4%), contributions in the forms of non-involvement in poaching (62.0%) was highest. Communities awareness of biodiversity conservation and their level of involvement in mitigating threats to biodiversity were significantly related ( $\chi^2$ =12.69). Also, there was significant association between educational status (r = 0.11, p<0.05) and communities participation in threat mitigation. However, poor sensitization/mobilization (Weighted Mean=108.93) and bureaucracy (WM=106.47) were the major challenges to communities involvement in park management. Therefore, effective protection of park resources and engagement of SZCs should be the direction of CRNP to ensure sustainability.

Keywords: Biodiversity, Park, Participation, Support Zone Community, Threat

# **INTRODUCTION**

Nigeria is rich in both flora and fauna which forms an important Centre for biodiversity of tropical rainforest (Alabo, 2008), with Cross River National Park having one of the oldest rainforests in Africa, and has been identified as a biodiversity hot spot. But already Nigeria has lost about 90% of its forest which rated it as having the highest deforestation rate (CERCOPAN, 2011). Similarly, Babagana et al. (2012) and Ibimilua, (2013) stated that about three quarters of the remaining flora and fauna species are threatened and many of these are being endangered due to some anthropogenic activities and natural occurrences. The rural dwellers are the major contributor to biodiversity depletion due to their farming, hunting and other illegal activities (Nathaniel and Nathaniel, 2001). These have left many governments in developing countries with the challenge of how best to conserve nature.

In the past, nature conservation strategies have been dominated by the establishment of protected areas, which is the 'classical' approach to conservation (Kamuaro, 2007), controlled by the central government (Berkes, 2004; Berkes, 2007). However, these strategies have not been very successful in conserving biodiversity and its sustainable use, as the approaches and strategies so far have not been adequate to address the scale of biodiversity loss or reduce the pressures (Butchart et al., 2010). Since the creation of these protected areas forced rural inhabitants to vacate part of their 'ancestral' land for the conservation of wildlife species, in many cases without compensation or providing an alternative (Adetoro et al., 2011). This compelled local people to go against park rules and to harvest resources in the park (Vodouhê et al., 2010). In order to change this situation, many countries are seeking ways to devolve user rights to

communities as an incentive to invest in the long term sustainable use of resources (Pailler 2005).

In recent times, the developed communities in Africa have moved from "top-down's" approach toward more participatory "bottom-up" approaches. The shift in paradigm has occurred in recognition of the fact that local cooperation, participation and management are crucial to achieving both short development term result and long term sustainability. Along the same line, the conservation community is beginning to appreciate the necessity incorporating local participation of environmental conservation effort (Bamberger, 2006).

However, participation of local people in conservation and management of wildlife resource is a functionn of perceived benefit sharing as the drive for the local people to manage and benefit from wildlife resources within their areas of jurisdiction is now a widely accepted concept for managing protected areas in many parts of Africa and all over the world (Kipkeu *et al.*, 2014).

It is therefore, imperative that the management of wildlife resources have to be inclusive and involve the local communities. This work therefore assessed the level of involvement of Support Zone Communities' in biodiversity conservation in Cross River National Park, Nigeria.

## MATERIALS AND METHODS Study Area

The study was carried out in Cross River National Park (CRNP) located in Cross River State, Nigeria. It lies between Latitude 5° 05' and 6° 21'North and Longitude 8° 15' and 9° 31' East. The Cross River National Park covers a total area of 4000km<sup>2</sup> and is segmented into two non-contiguous divisions; the Oban hills in the southern part covering 3000km<sup>2</sup> and the Okwangwo division in the northern part covering 1000km<sup>2</sup>. The Park ecosystem consists of primary moist tropical rainforests in the north and central parts, while the southern parts contain mangrove swamps on the coastal zones. The Cross River National Park has one of the oldest rainforests in Africa, and has been identified as a biodiversity hot spot (CRNP, 2008). Worldwide, indigenous communities in forested areas are low income earners who build their economic activities around forest extraction such as hunting of animals, forest-based farming, timber logging, gathering of building materials, materials for local craft, medicinal herbs and plants and nontimber forest products (NTFPs) such as leaves, fruits and honey (Bassey and Obong, 2008).

Cross River National Park, Okwangwo Division is populated by sixty-six communities that are largely dependent on access to rainforest resources for their livelihood. The park area is inhabited by four ethnic identities; Utanga/Bechebe, Okwa, Okwangwo and Boki people. Each ethnic group traces ancestral origins to separate locations in Mamfe, Utanga and Nkanje communities in the Cameroon Republic (Ewah, 2000).

# **Data Collection**

A set of questionnaire was administered to members of the support zone communities using a multistage sampling technique select respondents. to Information elicited were the contribution of the communities towards park protection, their level of involvement in park management and also their level of awareness of park rules, regulations and penalties for offenders. Based on closeness to the (distance between 0-12 km) eleven park. communities (Four from Oban division and Seven from Okwangwo division) was selected from the 105 support zone communities (Figure 1). This represents 10% of the communities bordering the park. The sample size for the study was 374, which was determined from the total population of 19,493 for the selected communities using krejcie and (1970)method Morgan of sample size determination (Table 1).

Also Focus Group Discussion made up of 8 - 12 persons /group was conducted in the support zone communities visited. Participants in the focus group discussions were community leaders. The discussion was centered on threats to park resources, community's level of participation in park protection as well as suggestions on ways to curb threats.

Responses of the respondents on challenges hindering participation designed according to five Likert's scale were converted (i.e. strongly agree -5, agree - 4, no opinion - 3, disagree - 2 and strongly disagree -1), weighted (Equation 1), and then subjected to Gross Arithmetic Mean computation (Equation 2)

Weighted mean = 
$$\sum_{i=5}^{n} \frac{w_i * x_i}{n}$$
 ...... Equation 1  
Where,

w = Weights (5 Likert's scale)

x = Number of responses to each weight of an item

n =Sum of all weights

Gross Arithmetic Mean =  $\sum_{i=1}^{n} \frac{w_i}{n}$  .....Equation 2 Where,

w = Sum of weighted means of all item Weights n = Number of items

Data obtained were analyzed using descriptive (charts, frequencies and tables) and inferential (Chi-Square and Pearson's correlation) tools with the aid of Statistical Package for Social Scientists (SPSS 22.0).

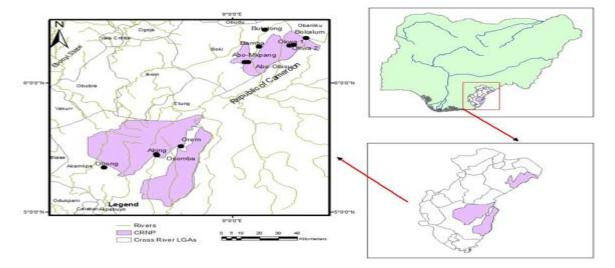


Figure 1: Map of CRNP showing the selected Communities in Okwangwo and Oban divisions

S/N	Communities	1991	1996	2001	2006	2011	2016	Sample Size
	<b>Oban Division</b>							
1.	Aking	1614	1856	2134	2454	2822	3245	62
2.	Osomba	471	542	623	716	823	947	18
3.	Orem	471	542	623	716	823	947	18
4.	Obung	1221	1404	1615	1857	2136	2456	47
	<b>Okwangwo Division</b>							
5.	Butatong	1566	1801	2071	2382	2739	3150	61
6.	Okwa 1	609	700	805	926	1065	1225	24
7.	Okwa 2	783	900	1035	1190	1369	1574	30
8.	Bokalum	957	1101	1266	1456	1674	1925	37
9.	Bamba	783	900	1035	1190	1369	1574	30
10.	Abo-Obisu	522	600	690	794	913	1050	20
11.	Abo-Mkpang	696	800	920	1058	1217	1400	27
Total		9693	11146	12817	14739	16950	19493	374

### Table 1: Sample Population of the Communities Bordering CRNP

Source: Adopted and modified from CRNP Support Zone Development Project Plan 1991.

COLLABORATIVE INDIGINEOUS PARTNERSHIP IN BIODIVERSITY CONSERVATION: FOCUS ON CROSS RIVER NATIONAL PARK, NIGERIA

### RESULTS

### Level of Communities Involvement in Biodiversity Threat Mitigation in CRNP

Awareness about biodiversity conservation was high in the communities as revealed in Figure 2 and majority of the respondents (84.4%) were willing to contribute towards effective management of wildlife resources in the park (Figure 3). Their contribution included working in the park (14.8%), giving information to park management (20.9%), by not poaching (62.0%) (Figure 4). In addition, (80.0%) of the respondents were of the opinion that the park management do not seek community audience often for effective management of the park (Figure 5).

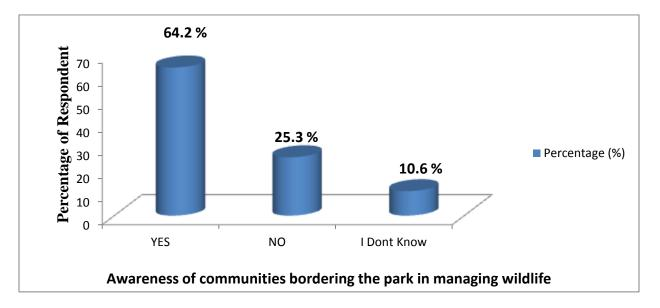


Figure 2: Awareness of Communities Bordering the Park in Managing Wildlife

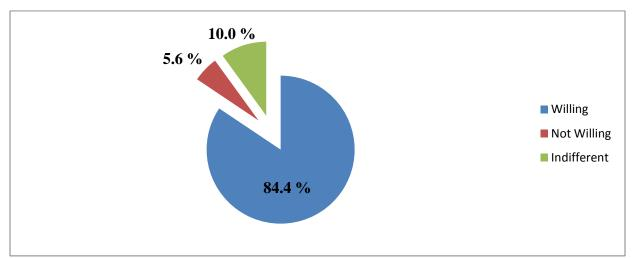
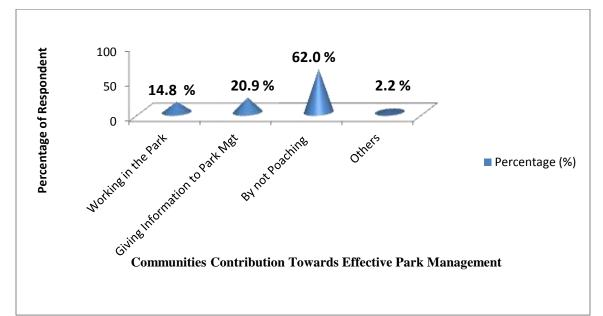
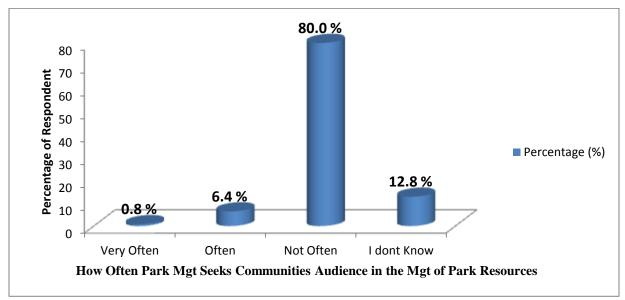


Figure 3: Willingness of Communities to Contribute Towards Effective Management of Wildlife Resources in CRNP



**Figure 4: Communities Contribution Towards Effective Park Management** 



**Figure 5: Frequency of Park Management in Seeking Communities Audience Test of Hypothesis** 

The chi-square analysis (Table 2) shows that there was significant association between the communities' awareness of biodiversity conservation in the park and their level of involvement in mitigating threats ( $\chi^2$ =12.69, p<0.05). Also, there was significant association between educational status (r =-0.11, p<0.05) and communities participation in mitigating threats in CRNP (Table 3).

 Table 2: Association between communities' awareness of biodiversity conservation in the park and their level of involvement in curbing Threats

Variables	$\chi^2$	df	Sig	Decision
Awareness and	12.69	4	0.01	Significant
Participation level				
*Significant at p<0.05				

 Table 3: Association between demographic characteristics of communities' respondents and their participation in curbing threats to biodiversity in CRNP

Variables	r	Sig	Decision
Gender	0.03	0.64	Not Significant
Age	0.09	0.10	Not Significant
Educational Status	-0.11*	0.03	Significant
Occupation	0.03	0.54	Not Significant
Estimated Income	-0.07	0.16	Not Significant

*\*Significant at p<0.05* 

## Challenges Confronting Communities Participation in Park Management

The study found out that poor sensitization /mobilization (Weighted Mean =108.93). (WM=106.47) bureaucracy and poverty (WM=78.33) were the major challenge facing communities participation in park management (Table 4). This was corroborated by discussions held with the community leader who berated the park management for reneging on their promises of providing alternative livelihood and provision of basic amenities. Majority of them were of the opinion that since the World Wildlife Fund for Nature (WWF) handed over to the CRNP

management all the benefits they were deriving ceased. In one of the communities visited (Bamba Community) one of the community leader stressed the need to re-strengthen the community's participation in park management as it was during the time of WWF by reconstituting the Support Zone Development Association (SZDA). In Bokalum community, they were of the opinion that the park should continue with the alternative livelihood programmes such as goat farms, piggery, fisheries, and bush mango distribution to support zone communities as it was done when the park was created.

Challenges	Strongly	Agree	Undecided	Disagree	Strongly	Weighted	Decision	Rank
	Agree				Disagree	Mean	(GAM=83.05)	
Poor Sensitization/Mobilization	243 (67.1)	85 (23.5)	16 (4.4)	13 (3.6)	5 (1.4)	108.93	*	$1^{st}$
Bureaucracy	226 (62.6)	87 (24.1)	31 (8.6)	9 (2.5)	8 (2.2)	106.47	*	$2^{nd}$
Poverty	110 (30.6)	60 (16.7)	68 (18.9)	59 (16.4)	63 (17.5)	78.33	ns	$3^{rd}$
Time and Nature of Work	32 (8.8)	25 (6.9)	119 (32.9)	82 (22.7)	104 (28.7)	59.00	ns	$5^{\text{th}}$
Unfriendly Nature of Park Management	47 (13.1)	41 (11.4)	100 (27.8)	67 (18.6)	105 (29.2)	62.53	ns	4 <sup>th</sup>

 Table 4: Challenges Confronting Community's Participation in Park Management

Key: GAM denotes Gross Arithmetic Mean; Value greater than the GAM are accepted and vice versa.

\* signifies that there is a significant challenge confronting communities participation in park management (Weighted mean > **GAM**) while ns signifies that the challenge confronting communities participation in park management is not significant (Weighted mean < **GAM**). Values in bracket are in percentage (%)

#### DISCUSSION

SZC Awareness and Involvement in Mitigating Threats to Biodiversity in CRNP Education. awareness and sensitization activities are highly significant and play vital roles in building support for protected areas in general and for particular management actions (Dudley et al., 2004). A study by Ormsby and Kaplin, (2005) in Masoala National Park in Madagascar found that 93% of residents living near the park were aware of the existence of the park and expressed positive opinions about the park, attributing this to the education and awareness programmes that the park administration had provided. The case is not different in CRNP as communities' involvement in mitigating biodiversity threats was heightened by their awareness of biodiversity conservation in the park. This underscored the willingness of majority of the respondents to contribute towards effective management of wildlife resources in the park (Figure 3). Also, educational status of respondents and participation in mitigating threats in CRNP were significantly related. This corroborates the findings of McClanahan *et al.* 2005 stating educational status as one of several factors that influence local people's attitude towards nature conservation and land use.

However, community participation in CRNP management is still very low as majority of the respondents (80.0%) stated that the park management do not seek communities audience in the management of park resources and therefore they do not participate in the management of resources in the park. This corroborates the findings of Jacob and Ogogo (2011) which reported that 74% of the people living around Cross River National Park claimed not to be involved in the management of the park. Ezebilo and Mattsson, (2010) reported that for sustainable conservation of National Park to be attained it requires the empowerment of the local communities so as to reduce their obstruction of the

implementation of park management programmes. This is because local people are more likely to offer full support for wildlife protection if they perceive direct benefits from the national parks (Milner-Gulland et al., 2003). This is also supported by Marguba (2002) who opined that the introduction of support zone community programmes would enhance biodiversity management and conservation efforts in Nigeria's National Parks. The support zone communities claimed contribute towards to the effective management of CRNP by desisting from poaching, giving information to park management as informants and working in the park. This supports the findings of Ijeoma and Ogbara, 2013 on the claim of nonencroachment by of members of the community into the park as enough contribution towards effective management of KLNP. This is because they are aware that effective management of the park can hardly be achieved without the cooperation of the communities bordering the park

# Challenges Confronting SZC Participation in Park Management

Bureaucracy, poor sensitization of community members and poverty were hindrances to their participation in the management of CRNP. The community leaders berated their inability to get audience with the park management on several occasions as they lack the financial power and influence to wade through the bureaucratic processes in getting to those in authority within the park management. One of such occasion was when farmlands in Abo-Mkpang community was destroyed by elephants; several letters were written and even a video tape showing the extent of damage was sent to the national park management without any response. Similar situation where animals destroy households' crops without compensation has been reported in Gashaka Gumti national park (Eniang et al., 2011) and Pandan Wildlife Park (Ijeomah and Emelue, 2009). Also, SZC leaders were disgruntled that they were not given the opportunity to be part of the management of the park despite their voluntary contributions to conservation of resources in the park. This corroborates the finding of Ijeoma and Ogbara, (2013) that stated the unhappiness of host communities in Kainji Lake National Park for not been given the opportunity to participate in park management. However, they were optimistic that with continuous agitation, park management would do the needful by involving them in the management of resources within their jurisdiction.

# REFERENCES

- Adetoro, A. O., Oyeleye, D. O. and Ijeomah, H. M. (2011). Causes and impacts of conflicts on biodiversity management at the Buffer zone of Old Oyo National Park, Oyo State, *African Research Review* 5 (1):485 –491
- Alabo, T. G. (2008). A keynote Address; on the preservation of Land, Cultural and wildlife for the development of ecotourism at University of Ibadan, Oyo State, Nigeria.
- Babagana, G. Mohammed, M. A. and Garba, M. (2012). Environmental Impact of Natural Resources Exploitation in Nigeria and the way forward. *Journal of Applied technology in Environmental sanitation* 2 (2): 95-102
- Bamberger, M. (2006).The role of community participation in development planning and

## CONCLUSION

Evident from this study is the willingness of SZCs in CRNP to participate in the management of biodiversity regardless of their non-involvement by park management. However, SZCs are aware of the need for biodiversity conservation and still contribute to management of resources in the park by not poaching and giving information to park management. This is despite the challenges of bureaucracy and poor sensitization faced by the SZC from participating in managing resources in the park. The involvement of community in park management should not be taken for granted as effective management of the park can hardly be achieved without the cooperation of the communities bordering the park. Therefore, conservation of biodiversity by ensuring full protection of park resources and empowerment of support zone communities should be the direction of CRNP to ensure sustainability of the natural resources being conserved in the park.

## ACKNOWLEDGEMENTS

The authors are most grateful to the Conservator General of Nigeria National Park Service for approval to conduct the research in the Cross River National Park and the efforts of the Conservator of CRNP and the staff are highly appreciated. Cooperation of the community heads and members of the Support Zones is hereby acknowledged.

project management, New York; the World Bank.

- Bassey, B. J. and Obong, L. B. (2008). The role of non-timber forest resource (NTFR) in community livelihoods: a case study of Okiro, Obudu Local Government Area, Cross River State, Nigeria. *Journal of Environmental Research and Policies*, 3, 98-105.
- Berkes, F., (2004). Community-based conservation in a globalized world. *Conservation Biology* 18 (3), 621–630.
- Berkes, F., (2007). Community-based conservation in a globalized world. Proceeding of National Academy of Sciences of the United States of America 104 (39), 15188–15193.
- Butchart, S.H.M., Walpole, M. and Collen, B. (2010). "Global biodiversity: indicators of

recent declines," *Science*, vol. 328, no. 5982, pp. 1164–1168.

- CERCOPAN (2011) Centre for Education, Research and Conservation of Primates and Nature (CERCOPAN) Annual report, 2011. Web: www.cercopan,org. pp2 – 10.
- Cross River National Park (2008). Report on activities of Cross River National Park from 1991 to 2007, presented to House of Representative Committee on Environment.
- Dudley, N., Belokurov, A., Borodin, O., Higgins-Zogib, L., Hockings, M. L. L. and Stolton, S. (2004) Are Protected Areas Working? An Analysis of Forest Protected Areas, WWF International, Gland, Switzerland. Pp 32
- Eniang, E. A., Ijeomah, H. M., Okeyoyin, G. and Uwatt, A. E. (2011) Assessment of Human – Wildlife conflicts in Filinga Range of Gashaka Gumti National Park, Nigeria. *Production Agriculture and Technology*, 7(2): 15–35.
- Ewah, J. O. (2000). Community Perceptions of Cross River National Park, Okwangwo division, 1970 – 2000 in *Ibom Journal of History and International Studies*, 11, 2000, University of Uyo, Nigeria.
- Ezebilo, E.E. and Mattsson, L. (2010b) Socioeconomic benefits of protected area as perceived by local people around Cross River National Park, Nigeria, *Forest Policy and Economics*, 12, 2010, pp. 189–193.
- Ibimilua, A. F. (2013). Biodiversity-Ecosystem Management and Sustainable Development in Ekiti State, Nigeria. British Journal of Humanities and Social Sciences 9. (1): 35 – 45.
- Ijeomah, H. M. and Emelue, G. U. (2009). Ecotourism management and sustainable utilization of biodiversity in Pandam wildlife park, Nigeria, *Journal of Sustainable Development in Africa*, 11: 206-22
- Ijeomah, H. M. and Ogbara, D. (2013). Challenges of Wildlife Management in Kainji Lake National Park, Nigeria Nigerian Journal of Agriculture, Food and Environment. 9(1):1-8.
- Jacob, D.E. and Ogogo, A.U. (2011) Community participation in protected area management: A case study of Cross River National Park, In: Popoola L., Ogunsanwo K., and Idumah F. (eds), Forestry in the context of the millennium development goals, proceeding of

the 34<sup>th</sup> Annual Conference of the Forestry Association of Nigeria held in Osogbo, Osun State, Nigeria, 1: 412-415

- Kamuaro, O. (2007). East Africa: ecotourism, suicide or development? East Africa Business Week; Oct 1, Nairobi.
- Kipkeu M. L, Mwangi S,W, Njogu J (2014a). Community participation in wildlife conservation in Amboseli Ecosystem, Kenya. *IOSR Journal of Environmental Science, Toxicology and Food Technology*, 8(4): 68-75.
- Krejcie, R.V. and Morgan, D.W., (1970). Determining Sample Size for Research Activities. *Educational and Psychological Measurement*, 30: 607-610
- Marguba, L. B. (2002) National Parks and their benefits to local communities in Nigeria, Nigerian National Park Service, Abuja, 2002, pp. 5- 36.
- McClanahan, T. R, Davies, J, and Maina, J. (2005) Factors influencing resource users and managers' perceptions towards marine protected areas management in Kenya. *Environ Conserv.* 32:42–49.
- Milner-Gulland, E. J. and Bennett, E. L. (2003) SCB 2002 Annual meeting wildlife meat; wild meat: The bigger picture, *Trends* in *Ecology* and *Evolution*, 18: 351-357.
- Nathaniel, I. T. and Nathaniel, A. (2001). The effect of poverty in conservation of biodiversity; The Nigerian's Experience. Science in Africa Retrieved from www.scienceinafrica.co.za
- Ormsby, A., Kaplin, B.A., (2005). A framework for understanding community resident perceptions of Masoala National Park, Madagascar. *Environmental Conservation* 32 (2), 156–164.
- Pailler S. (2005). The necessity, complexity and difficulty of resolving the bushmeat crisis in West-Central Africa. *Journal of Development and Social Transformation*, 2: 99-107.
- Vodouh<sup>^</sup>e, F.G., Coulibaly, O., Ad<sup>'</sup>egbidi, A. and Sinsin, B., (2010). "Community perception of biodiversity conservation within protected areas in Benin," *Forest Policy and Economics*, vol. 12, no. 7, pp. 505–512.