

Creative Commons Attribution 4.0 License

ISBN: 2141 – 1778 Lawal et al., 2020

# WILDBIRD ABUNDANCE AND RICHNESS IN FORESTRY RESEARCH INSTITUTE OF NIGERIA (FRIN), JERICHO, IBADAN, OYO STATE

Lawal M. O.<sup>1</sup>, Adeyanju T. A.<sup>2</sup>, \*Ogundimu O. A.<sup>1</sup>, Fadimu B. O.<sup>1</sup>, Odiaka I. E.<sup>1</sup>, Eniola O.<sup>3</sup>, Ganiyu O. A.<sup>1</sup>

<sup>1</sup>Department of Wildlife and Ecotourism, Forestry Research Institute of Nigeria, Forest Hill, Jericho, P.M.B. 5054, Ibadan, Oyo State, Nigeria.

<sup>2</sup>Department of Wildlife and Ecotourism, University of Ibadan <sup>3</sup>Department of Agricultural Extension and Management, Federal College of Forestry Ibadan **\*Correspondent Author:** *oluwatosinadesina01@gmail.com*; +234 905 010 9986

### ABSTRACT

This study assessed avi-fauna species richness and abundance indices in environs of Forestry Research Institutes of Nigeria (FRIN).The study area, FRIN, was divided based on landuse activities into three; residential, plantations (Teak (Tectona grandis), and Gmelina (Gmelina arborea)) and fallow land. Ten (10) point counts were made in each of the land use areas at distance of 200m and visited between 06:00hrs-10:00hrs and 0400hr-0600hr for a period of 10 minutes each. A pair of 8x42 binoculars, voice recorder and Helms field guide to the birds of Western Africa was used for species identification and confirmation. Species richness, sighting index, bird species diversity (Shannon and Simpson), and Sorenson index of similarity were deduced. Data were analyzed using frequency; PPMC, Percentage and correlation at a 0.05.A total 78 bird species belonging to 38 families were recorded. Yellow-billed kite (Milvus migrans parasitus) was the most abundant species with frequency (228) and sighting index (12.5%). The residential area had the highest mean bird species richness per point. The overall Shannon diversity index (3.52) and Simpson diversity index (0.95) indicated that the study site is highly diverse in bird species. Exotic trees species do not support bird abundance and richness in the study area, therefore effort should be put in place to restore the depleted habitat planting of native tree species.

Keywords: Species richness, Abundance, Wild birds, Landuse, Forestry Research Institute of Nigeria.

### INTRODUCTION

Birds are excellent indicators of biological diversity. In environments where there are a large number of birds, there are also many organisms. Bird abundance and diversity are possible indices or indicators of how biologically rich an environment or habitat could be. A survey of the birdlife of any environment will definitely give a clue to the health status of that environment in terms of biodiversity (Birdlife International, 2000). Birds are mobile, moving and capable of dispersing favorable from unfavorable to environments. Among birds, some species are representative of peculiar landscapes. Such species may have restricted habitat requirements and are therefore sensitive to changes in the environment e.g. Bicknell's Trush (*Catharus bicknelli*). They generally easily disappear as a result of habitat destruction or degradation (Birdlife International, 2000).

Abundance of bird species is largely influenced by the spatiotemporal distribution of some key environmental resources (McCain, 2009). As a result, various studies elsewhere in the world attempted to study factors that affect bird abundance and distribution at spatial and temporal scales (Mengesha *et al.* 2010). Seasonality plays a major role in determining the abundance and distribution of birds. Seasonality affects food and cover availability of bird population, which in turn affects breeding success and ultimately survival of the bird species (Mengesha *et al.*, 2010). The seasonal variation in the amount of rainfall and temperature and spatial and temporal microhabitat conditions are known to affect the availability of various food items for birds (Mengesha *et al.*, 2011). Based on species sensitivity to the type of habitat, these could alter the diversity, abundance, and distribution of birds in an area. Particularly, it has been revealed that processes acting in breeding and wintering grounds determine both the patterns of habitat occupancy and seasonal abundance in migratory bird species Tropical and subtropical countries witness a certain type of seasonal migration of birds, which is not well known in the northern latitudes.

Large areas of cultivated grain fields offer reliable food sources for granivores, while tree plantations are providing suitable habitats for some tree dwelling birds in areas where they did not previously exist. Urbanization is also providing additional habitats for a number of species in areas with an otherwise flat topography. Bird species diversity and richness are directly correlated with habitat diversity of both biological and structural features (Sritharan and Burgess, 2012). Higher number of birds in terrestrial habitat may be attributed to the terrestrial habitat having greater resources such as food and nesting sites and a resulting ability to support more bird.

Urbanization has been one of the most challenging of factors militating against wildlife conservation, this is as a result of the numbers of species lost or threatened (Borowiecki and Karol. 2013). Numerous studies have found that both the richness and abundance of native species including plants, mammals, insect and amphibians decrease in response to urbanization (Borowiecki and Karol, 2013).Biodiversity is greatly reduced when large areas of natural habitat are fragmented. The expansion of cities causes the fragmentation of natural habitat through the construction of roads, houses and industry. In many cases all that remains are small remnant patches of the original habitat contained within the confined of the city (Borowiecki and Karol, 2013).

As part of the FRIN mandate on conservation of biodiversity, there is need to carry out a research

work on avi-fauna species within the plantation, resident and abandoned bushes in FRIN because some indigenous trees in FRIN have been replaced with exotic species as this could distort species distribution and making some generalist species more common. Disturbance by the people living in the neighboring community due to habitat destruction for building and farming and eradication of indigenous tree species can lead to expansion of edge effect and isolation of forest or bush field to another.

This research work assessed the effect of three landuse types on wildbird abundance, richness and species diversity in Forestry Research Institute of Nigeria (FRIN).

### MATERIALS AND METHOD

#### Study Area

The study area is situated at Jericho Ibadan North Local government area of Oyo state It lies between latitude 7° 26' N and longitude 3°26' E. The annual rainfall is about 420mm in 109 days, maximum temperature of 24°C, relative humidity ranges from about 82 percent between June and September to approximately 60 percent between December and February. The FRIN Covers 103 hectares of land comprises of the Residence, (Offices and Staff Quarters), Plantation ((Teak Tectona grandis) and Gmelina (Gmelina arborea) and Fallow land. The residential are covers about 20% of the FRIN land and diversity of trees is less trees. Plantation covers almost 40% with exotic tree such as Teak (Tectona grandis), Gmelina (Gmelina arborea) and nursery while Fallow land covers almost 43% together with grasses, shrub and more of indigenous trees. The area is characterized by a rainfall pattern from 1400mm-1500mm. The relative humidity is about 85%. The area experiences two distinct seasons which are wet and dry season, rainy season starts from April-October while dry season starts from November till March (FRIN meteorological station, 2010). The FRIN was divided into three based on landuse activities; residential, plantations (Teak Tectona grandis), Gmelina (Gmelina arborea) and Fallow land.

### **Experimental Design and Data Collection**

This study was carried out in Forestry Research institute of Nigeria and was divided into three based on land use activities; residential, plantations (Teak Tectona grandis), and Gmelina (Gmelina arborea) and abandoned bushes. Thirty (30) point counts (ten points per land use areas) were used to assess for bird species richness at an independent distance of 200m from each other to avoid double counting of the same individual of a species following (Aynalem and Bekele,2008). These points were visited twice in a day between the hours of 6-10 am in the morning and 4-6 pm in the evening for a period of 10 minutes each. During each visit, a pair of 8x42 binoculars was used for sighting and identifying distant birds while direct observation was used to identify short distance birds And two different seasons (rainy and dry) were taken into consideration effect of season. All birds observed during the survey (both seen and heard) were identified to species level and recorded in a field notebook. Helms field guide to the birds of Western Africa (Borrow and Demey, 2004) was used for identification of the birds; bird calls were recorded with a voice recorder and later played back for confirmation. Bird calls were recorded with a voice recorder and later played back for confirmation. Also, the photographs of the birds were taken using a Fuji Film digital camera Fine Pix A700 for record purposes. Species and abundance of birds encountered per point were noted. Data was analyzed using inferential statistics at 0.05 level of error.

### Method of Data Analysis Sighting index

The sighting index of species was obtained by dividing the abundance of a species by the total abundance of all species combined based on the assumption that the frequently seen the species the more abundant it multiplied by 100.

Sighting index=  $\frac{\text{Species abundance}}{\text{Total abundance}} \times 100$ 

### **Birds' diversity**

Birds' diversitywas calculated using both Shannon-Weiner and Simpson's diversity indices. Shannon-Weiner diversity Index 'H' was calculated using the formula:

 $H^1 = \sum_{i=1}^{R} PilnPi$  (Shannon, 1948)

Where, Pi = Proportion of individual species

268

R = total number of species of the community (number seen and heard).

### Simpson's diversity Index (D)

Simpson's diversity Index 'D' was calculated using the formula

$$D = \frac{\sum \equiv ni(ni-1)}{N(N-1)} (Simpson, 1949)$$

Where, ni = the total number of birds of each individual species

N = the total number of birds of all species.

The value of D ranges between 0 and 1. With this index, 1 represents infinite diversity and 0, no diversity.

### Sorensen similarity index

Sorensen similarity index was used to compare the similarity of bird species between plantation and campus. It measures similarity in species composition Magurran (2004) for two sites, A and B, by the Equation:

$$C_{\rm S} = \frac{2ab}{a+b}$$
 (Sorensen, 1948)

Where; *a* is the number of species found in site A

*b* is the number of species in site B

*ab* is the number of species shared by the two sites.

### RESULTS

### **Species Inventory**

A total number of 3,815 birds in 78 species belonging to 38 families were encountered and recorded on the entire FRIN site during this survey between March, 2018 and October, 2018(see Appendix 1). The list which displays the species names, frequency of occurrence and sighting index is presented in appendix 1. Yellow-billed kite (Milvus migrans parasitus) has the highest abundance (501), the highest frequency (228) and sighting index(12.5%), followed by Purple glossy staling (Lamprotornis *purpureiceps*) with abundance (378) while Red-Faced Cisticola (Cisticola erythrops) had the least abundance (1). The residential Area had the highest mean of bird species richness per point.

### **Bird Species Diversity**

Abandoned bushes had the highest number of family of 32 compared to the other land use, while plantation having relatively less number of species per point. The number of species per point is a measure of richness. The more species present in a sample, the richer the sample. The overall Shannon Wiener diversity index (H<sup> $\circ$ </sup>) was = 3.52, Simpson diversity index D=0.95, which indicates the entire site is highly diverse in bird species.

# Bird distribution across the three landuse types in the study site

Of the three land use types, abandoned bush has the highest total and mean bird abundance (1299), followed by campus (1263) and the least at the Plantation (1252). Abandon bush has the highest species richness (67), followed by Campus (55) and the least in plantation (53) respectively. Abandon bush has the highest Shannon Wiener diversity index (0.9532), Simpson diversity index (3.4778), which shows it has the highest species diversity followed by Campus (0.9208 : 3.065) while the plantation has the least species diversity (0.8913 ; 2.9155) (see Table 4.3). Many birds were found in abandoned bushes and mostly indigenous trees species with high altitudes were always used as nesting site by larger birds in the sturdy area to prevent their chicks from predation and birds had a long affiliation with only the indigenous tree species while the exotic species were only used for roosting. Some of the trees used for nesting by Yellow-billed kite within the campus had been felled for planks making. I agree with the findings of (Okosodo et al., 2016) which stated that farmland, Urban expansion, deforestation and Selective logging of tree may increase extinction risk for many threatened and endangered birds and the findings of (Bolwig et al., 2009) also stated that large-scale agriculture was associated with a considerable loss of woody plant species richness and abundance compared to small holder farming, especially for native species. Despite the large numbers of exotic trees in FRIN larger birds e.g. Yellow-billed kite (*Milvus migrans parasitus*) made used of only the indigenous tree species as a nesting site even within the plantation (*Gmelina aboria and Tectona grandis*). The Iroko tree on the sport field is mostly used by Red-headed Malimbe (*Malimbus rubricollis*) as a nesting site while different native species were found within the abandoned bushes.

### **Diversity Indices for the three Landuse types**

The indices of Species diversity are given in Table 3: Abandoned bush has the highest value of Simpson and Shannon Index (0.95 and 3.47) which shows Abandon bush had greater variety bird species and more diverse than campus and plantation.

### Sorensen Similarity Index in Bird Species Composition across the Landuse types

Abandon bush and Campus had the highest bird species similarities, while campus and plantation had the least, this shows that Abandon bush and campus had close species composition. This is probably due to similarities in tree vegetation and variability in the vegetation on the campus and in the abandon bush (Table 1).

### Number of Individual Bird Species Recorded In Each Landuse

Figure 1 shows that Campus had highest number of individual bird species followed by abandon bush and the least was observed in the plantation.

Land-use	Sorensen similarity index
Fallow land and Campus	0.6065
Fallow land and plantation	0.5167
Campus and plantation	0.4629

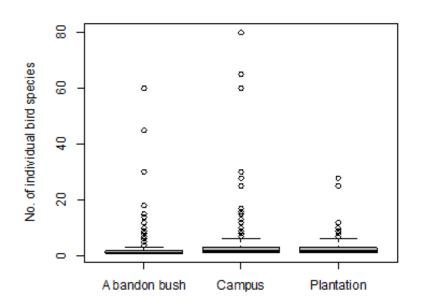


Figure 1: Boxplot showing number of individual birds observed in each land use

### Abundance of Birds Species Recorded in each Landuse

The highest species abundance, (296; Yellow billed kite (*Milvus migrans parasitus*) is found on campus, followed by plantation (249); yellow billed kite (*Milvus migrans parasitus*) and the least abundance was observed on the abandon bush (118; Bronze mannikins (*Spermestes cucullatus*) (Figure 2).

### Analysis of variance of Bird species variables under the three different landuse types

Table 2 Shows that the distribution are significantly different from one another under different land use in the study site at 0.04 and 0.02 level of significance (p<0.05).

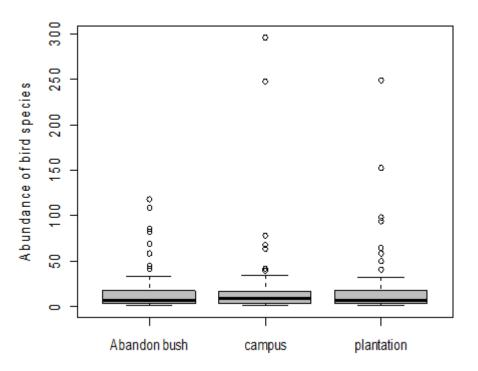


Figure 2: Boxplots showing bird species abundance per land use.

Number of individual bird	Landuse types	SV	df	SS	MS	F	P-level
Abundance	Campus	2	120	60.01	3.20		0.0407*
	Abandoned bush	2	1519	28412	18.71		0.021*
	Plantation	2	1048	0.38	1.57		0.021*
	Error		81	5400	666.5		

Table 2: Analysis of Variance of Bird Distribution across the three Landuse types

As the *p*-value (0.0407 and 0.021) is less than the significance level 0.05, we inferred that there are significant differences in the of birds species distribution across the three different land use types in the study area.

### Comparisons of Bird Species Variables under the three different Landuse types

There was a significant difference between the mean distribution of bird species in campus and abandon bush land use at (p=0.046) since p > 0.05, while there was no significant difference in the distribution of birds between Plantation and abandon bush likewise between Plantation and Campus since (p value= 0.95; 0.09) respectively which is greater than 0.05 as presented in Table 3. Residential birds like African trush (*Turdus pelios*), Common bulbul (*Pycnonotus barbatus*), Laughing Dove (*Streptopelia senegalensis*),

Speckled Pigeon (*Columba guinea*), Ethiopia Swallows (*Hirundo aethiopica*) and Northern-gray headed Sparrow (*Passer griseus*) were mostly found within the campus and 24 species belonging to 32 families were also found this could be due to their mode of adaptation to a modified environment and availabilities of food either from plant or human leftover while birds from the neighboring communities e.g African green pigeon (*Treron calvus*) visit seldomly and tall tree like – serve as nesting site for Raptors (yellow-billed kite *Milvus migrans porasitus*) witting the campus.

Table 3 Comparisons of Bird Species Variables under the three different Landuse types.

Land Use Types	Diff	Lower	Upper	<b>P-level</b>
Campus-Abandon_bushes	0.65	0.0081	1.30	0.046
Plantation-Abandon_bushes	0.075	-0.539	0.69	0.95
Plantation-Campus	-0.58	-1.24	0.08	0.099

\**Significant* (*P* < 0.005)

### **Species Richness in Dry and Rainy Season**

Higher species (80) was observed in dry season while lower species (60) was observed in the rainy season. Higher species was observed due the scanty leaves, availability of food and migration (see fig.3).

#### **Species Abundance in Dry and Rainy Season**

Higher abundance (501) was observed in dry season while lower abundance (296) was observed during the rainy season. Higher abundance during

the rainy season can be due to presence of food, and breeding season (see Figure 4).

#### Test of Season on Variables of Bird Distribution

With the p value (0.00096; 0.031) less than 0.05, it shows that season significantly influence the distribution of birds on the study site (table 4).

#### Bird Abundance in each of the Landuse

Table 5 shows that campus has the highest bird total and mean abundance followed by Plantation and the least at the abandon bush.

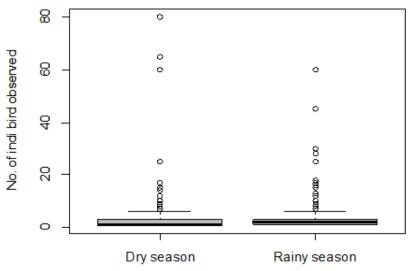


Figure 3: Boxplot showing number of species richness in dry and rainy season

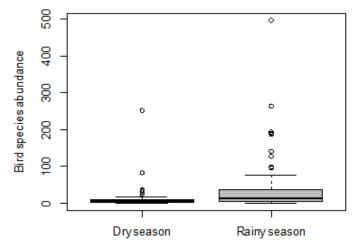


Figure 4: Boxplot showing species abundance in dry and rainy season

0.30	-3.30	0.006	10.94	0.0096***
6.01	5.01	0.049	80.32	0.031*
	6.01	6.01 5.01		6.01         5.01         0.049         80.32

Table 4: Relationship between	Season and the	Variables Bird	Distribution
-------------------------------	----------------	----------------	--------------

### Table 5: Summary of Bird Abundance in each Landuse

Table 5. Summary of	able 5. Summary of Dru Abundance in each Landuse							
Land use	Maximum	Mean	Stand deviation	Minimum				
Abandon bush	118	17	25	1				
Campus	296	25	52	1				
Plantation	249	23	42	1				

### Table 6: Summary of bird variables during the two timing of survey at FRIN

Time	Total Abundance	Frequency	Species richness	No. of flyover	No. of calls
Morning	2,040	785	66	302	207
Afternoon	1,628	619	53	227	101

Cattle EgnetBubdews thisAnticklage34120.0086560.8656 $\checkmark$ Black-shouldered Kite <i>Hitwas migrans parasites</i> Accipitri date5012280.03055 $\checkmark$ $\checkmark$ ShikraAccipitri badiusAccipitri date5012280.12751.2.7546 $\checkmark$ $\checkmark$ Black-shouldered Kite <i>Mitwas migrans parasites</i> Accipitri date18170.00059020.05992 $\checkmark$ $\checkmark$ Black-Shouldered Kite <i>Kampitalise monogrammicus</i> Accipitri date18170.0045820.4583 $\checkmark$ $\checkmark$ Larad Buzzard <i>Kampitalise monogrammicus</i> Accipitri date540.0012730.1273 $\checkmark$ $\sim$ Common K-Sartel <i>Falce andosiaceus</i> Falcenidae2260.0081470.8147 $\checkmark$ $\checkmark$ $\sim$ Double-spurred Finncolin <i>Fancelinus bicalcaratus</i> Palcinidae40170.010181.01833 $\checkmark$ $\checkmark$ African Gran Mitta <i>Falce andosiaceus</i> Falcenidae2520.005640.6364 $\checkmark$ $\sim$ Tambourine Dove <i>Turns repractivita</i> Columbidae7520.012730.1273 $\checkmark$ $\checkmark$ Babe-spatiel Wood Dove <i>Turns repractivita</i> Columbidae7520.005640.6364 $\checkmark$ $\checkmark$ African Gran Bigeon <i>Turns repractivita</i> Columbidae71390.1273 $\checkmark$ $\checkmark$ $\sim$ Babe-spatiel Wood Dove <i>Turns repractivita</i> Columbidae11	Common Name	Scientific Name	Family	Abundance	Frequency	Relative Abundance	Sighting Index (%)	Sighted	Called
Black-shouldered Kine         Elama coertieus         Falconide         12         9         0.003055         0.3055         √         √           Shikra         Accipitribadius         Socipitribae         201         0.0005092         0.5992         √         √           Shikra         Accipitribae         18         17         0.004582         0.4583         √         √           Larger and Buzzard         Kapifitae         Accipitribae         12         12         0.001373         0.1273         √         ~           Long-crescel Eugle         Lophaetus occipitalis         Accipitribae         52         0.001373         0.1273         √         ~           Grey Kestrel         Falco ardosfaceus         Falconidae         40         17         0.0118         1.01833         √         ~           Dathiesspured Francolin         Francolinus bicalcaratus         Plasandae         74         28         0.001272         0.1273         √         ~           Tathican Green Rigoon         Therron colinus         Columbidae         75         2         0.00664         0.6364         √         ~           Tathican Green Rigoon         Columbidae semiorauac         Columbidae         75         0.001960									Cancu
Yellow         biller         Milera         Accipier melanolacus         Accipier mela								Ň	-
ShikraAccipiter hadius'Accipitridae210.00050920.05092 $\sqrt{1}$ Black SparrowhawkAccipitridae18170.0045820.04583 $\sqrt{1}$ Larga-crested EagleLaphaeus oscipituliaAccipitridae12120.0030550.3055 $\sqrt{1}$ Longa-crested EagleLaphaeus oscipituliaAccipitridae540.0012730.1273 $\sqrt{1}$ Common KestrelFalco immuculusFalconidue32260.00012720.1273 $\sqrt{1}$ Grey KestrelFalco adosiaceusFalconidue520.00012720.1273 $\sqrt{1}$ Dathe-sparred FrancolinFrancolinus bicilarutusPhasinadee74280.018441.8839 $\sqrt{1}$ African Green PigeonColumbidaeColumbidae77520.0063640.6364 $\sqrt{1}$ Blue-spotted Wood DoveTartar tympanistriaColumbidae1870.0045820.4582 $\sqrt{1}$ Speckled PigeonColumbidaeColumbidae1870.0045820.4582 $\sqrt{1}$ Laughing DoveStreptopelia senegalensisColumbidae13560.007637 $\sqrt{1}$ Laughing DoveStreptopelia senegalensisClaumbidae130.00075020.05092 $\sqrt{1}$ Courbo Cuclus canorusCaculidae550.0017330.1273 $\sqrt{1}$ Laughing DoveCuclus canorusCaculidae550.0017330.1273 $\sqrt{1}$ Senegal Courbo <td< td=""><td></td><td></td><td></td><td></td><td></td><td></td><td></td><td>J</td><td>J</td></td<>								J	J
Black Sparrowhawk         Accipiter melanoleurus         Accipitadae         18         17         0.004582         0.4583         v         v           Lizard Buzzard         Kauyifiko monogramuka         Accipitadae         12         0.001273         0.1273         v         -           Common Kestrel         Falco immarculus         Falconidae         32         26         0.001127         0.11833         v         v           Grey Kestrel         Falco ardoxiaceus         Falconidae         40         17         0.01018         1.01833         v         -           Double-spured Francolin         Francolinus bicalcarutus         Columbidae         75         2         0.00184         1.8839         v         -           African Green Pigeon         Treron calvus         Columbidae         75         2         0.00634         0.6364         v         -           Tambourine Dove         Turtur arge         Columbidae         75         2         0.01960         1.9602         v         v           Bucesputed Wood Dove         Turtur arge         Columbidae         18         7         0.004552         v         -           Red-eyed Dove         Streptopelia semiorapata         Columbidae         68								J	N
LizardLizardKaipifalce monogrammicsAccipitridae12120.0030550.3055 $$ $$ Long-crested EagleLaphents esceptialisAccipitridae32260.0081470.8147 $$ $$ Common KestrelFalco ardostaceusFalconidae32260.0081470.8147 $$ $$ Grey KestrelFalco ardostaceusFalconidae40170.010181.01833 $$ $$ Double-spurred Francolinus bicalcaratusPhasiandae74280.018441.8839 $$ $$ Double-spurred Francolinus bicalcaratusPhasiandae74280.018441.8839 $$ $$ Blue-spotted Wood DoveTurtur tympanistriaColumbidae77520.019601.9602 $$ $$ Speckled PigeonColumbidae1870.0045820.4582 $$ $$ Speckled PigeonColumbidae1160.0005092 $$ $$ Laughing DoveStreptopelia senegalansPsittacidae310.0005092 $$ $$ Senegal PartotPoicephatus senegalasPsittacidae1160.0005092 $$ $$ Senegal CoucalCarutificate1160.0005092 $$ $$ Senegal CoucalCarutificate530.001273 $$ $$ Senegal CoucalCarutificate530.001018 $$ $$ <								J	V
								J	V
								J	_
Grey KestrelFalco ardosiaceusFalconidae40170.010181.01833 $$ African GoshawkAccipitor tachiroAccipitor tachiroAccipitor tachiroAccipitor tachiroNNDuble-spured FrancolinFrancolinus bicalcaratusPhasiandae74280.001841.8839 $$ African Green PigeonTreron calvusColumbidae2520.0066640.6364 $$ Arinean DoveTurtur aferColumbidae540.0012730.1273 $$ Blue-spotted Wood DoveTurtur aferColumbidae540.0045820.4582 $$ Red-yed DoveStreptopelta semicarguataColumbidae1870.0045820.4582 $$ Senegal ParrotProtophalas senegalassColumbidae68350.017311.7312 $$ $$ Senegal ParrotPoicephalas senegalasPsittacidae310.00076380.07637 $$ $$ Common CuckooCurculus canorusCuculidae550.0012730.1273 $$ $$ Columbidae1160.00050920.05092 $$ $$ Velstom for CuckooChristopococyx capriasCuculidae530.0010180.1018 $$ YellowbillCeubmochares aereusCuculidae530.0012730.1273 $$ $$ YellowbillCeubmochares aereusCuculidae530.00118								J.	
African GoshawkAccipiter tachiroAccipitridae52 $0.001272$ $0.1273$ $$ $-2$ Double-spurred Francolinus DicalcaratusPhasiandae7428 $0.01884$ $1.8839$ $$ African Green PigeonTrerto rolvusColumbidae752 $0.006364$ $0.6364$ $$ Tambourine DoveTurtur tympanistriaColumbidae7752 $0.01960$ $1.9602$ $$ Blue-spotted Wood DoveTurtur derColumbidae187 $0.004582$ $0.4582$ $$ Speckled PigeonColumbidaeColumbidae187 $0.004582$ $0.4582$ $$ Red-cycl DoveStreptopelia senegalensisColumbidae6835 $0.01731$ $1.7312$ $$ Senegal PartotPoicephalus senegalusPoitecphalus senegalus $71$ $39$ $0.0007638$ $0.07637$ $$ Senegal PartotPoicephalus senegalusPoitechalus canorusCuculidae $5$ $5$ $0.00173$ $0.1273$ $$ OutwoodCuculos canorusCuculidae $5$ $3$ $0.00173$ $0.1273$ $$ Senegal CoucalCerufnucchares aereusCuculidae $5$ $3$ $0.00173$ $0.1273$ $$ VellowbillCeudmochares aereusCuculidae $5$ $3$ $0.00173$ $0.1273$ $$ Yellow-crowned gonolekLamirus barbarusMacontidea $2$ $0.001018$ $0.0108$ $$ Yellow-crowned gonolekLam								Ń	Ń
Double-spurred FrancolinFrancolinus bicalcaratusPhasiandae74280.018841.8839 $$ $$ African Green PigeonTreron calvusColumbidae2520.0066640.6364 $$ Blue-spotted Wood DoveTurtur aferColumbidae540.0012730.1273 $$ Blue-spotted Wood DoveCalumba guineaColumbidae540.0012730.1273 $$ Red-cycel DoveStreptopelia semitorquataColumbidae113560.028772.8768 $$ $$ Rod-cycel DoveStreptopelia sengelansisPoliumbidae113560.0021731.17312 $$ $$ Senegal ParrotPoicephalus senegalusPsittacidae310.00076380.07637 $$ $$ Rose-ringed ParakeetPsittacida krameriPsittacidae11390.018081.8075 $$ $$ Common CuckooChrustococcyx capriusCuculidae550.0012730.1273 $$ $$ YellowbillCenthnochares acreusCuculidae530.0012730.1273 $$ $$ YellowbiltChrustococcyx capriusApodiae920.001018 $$ $$ YellowbiltCorputs sancgalensisCuculidae530.0012730.1273 $$ $$ YellowbiltCorputs sancgalensisCuculidae530.0012730.1273 $$ $$ <td></td> <td></td> <td></td> <td></td> <td></td> <td></td> <td></td> <td>Ń</td> <td>_</td>								Ń	_
African Green PigeonTreron calvusColumbidae2520.0063640.6364 $\checkmark$ $\sim$ Tambourine DoveTurtur signerColumbidae77520.019601.9602 $\checkmark$ $\checkmark$ Speckled PigeonColumba guineaColumbidae1870.0045820.4582 $\checkmark$ $\sim$ Red-syel DoveStreptopelia semitorquataColumbidae1870.0045820.4582 $\checkmark$ $\sim$ Red-syel DoveStreptopelia semitorquataColumbidae68350.017311.7312 $\checkmark$ $\checkmark$ Senegal ParrotPricephalus senegalusPsittacidae310.00076380.07637 $\checkmark$ $\sim$ Rose-ringed ParakcetPsittacida krameriPsittacidae1160.0005092 $\checkmark$ $\sim$ $\sim$ Western Grey Plantain-eaterCrinifer piscatorMusophagida71390.018081.8075 $\checkmark$ $\checkmark$ Dideric CuckooChuryoococyx capriusCuculidae550.0012730.1273 $\checkmark$ $\checkmark$ YellowbillCeutropus senegalensisCuculidae530.0012730.1273 $\checkmark$ $\checkmark$ Yellow covaedConcult canorusCuculidae530.0012730.1273 $\checkmark$ $\checkmark$ YellowbillCeutropus senegalensisCuculidae530.0012730.1273 $\checkmark$ $\checkmark$ YellowbillCeutropus senegalensisCuculidae89470.022662.2658 $\checkmark$ $\checkmark$								J.	
Tambourine DoveTurtur tympanistriaColumbidae77520.019601.9602 $$ Blue-spotted Wood DoveTurtur aferColumbidae540.0012730.1273 $$ Blue-spotted Wood DoveStreptopelia semicorquataColumbidae113560.028772.8768 $$ Red-eyed DoveStreptopelia senegalensisColumbidae113560.028772.8768 $$ Senegal ParrotPoicephalus senegalusPsittacidea310.00076380.07637 $$ Senegal ParrotPoicephalus senegalusPsittacidea1160.000050920.05092 $$ Western Grey Plantain-eaterCrinifer piscatorMusophagida71390.018081.8075 $$ Ommon CuckooClarulus canorusCuculidae530.001180.1018 $$ YellowbillCentropus senegalensisCuculidae530.0012730.1273 $$ YellowbillCentropus senegalensisCuculidae920.001018 $$ Yellow-crowed gonolekLaniarius barbarusMalaconotidea210.00050920.05092 $$ Yellow-crowed gonolekLaniarius barbarusAlcedinidae77160.0006740.6874 $$ Yellow-crowed gonolekLaniarius barbarusAlcedinidae17100.003370.4837 $$ Yellow-crowed gonolekLaniarius barbarusAlcedinidae170.00								J.	_
Blue-spotted Wood DoveTurtur aferColumbidae540.0012730.1273 $$ $$ Speckled PigeonColumbidae113560.028772.8768 $$ $-$ Red-eyed DoveStreptopelia senegalensisColumbidae68350.017311.7312 $$ $$ Senegal ParrotPoicephalus senegalensisPsittacidae310.00076380.07637 $$ $-$ Rose-ringed ParakeetPsittacida kameriPsittacidae1160.00050920.05092 $$ $-$ Western Grey Plantain-eaterCrinifer piscatorMusophagida71390.018081.8075 $$ $$ Common CuckooCuculus canorusCuculidae550.0012730.1273 $$ $$ Senegal CoucalCentropus senegalensisCuculidae89470.022662.2658 $$ African Palm SwiftCypsiurus parvusApodidae920.0010180.1018 $$ Yellow-crowned gonolekLaniarius barbarusMalaconotidea27160.0068740.6874 $$ Blue-breasted KingfisherHalcyon malimbicaAlcedinidae520.002592 $$ $$ Whoedland KingfisherHalcyon senegalensisAlcedinidae27160.0068740.6874 $$ Woodland KingfisherHalcyon senegalensisAlcedinidae52340.013241.3238 $$ White-throated Be								J	
Speckled PigeonColumba guineaColumbidae1870.0045820.4582 $$ $$ Red-eyed DoveStreptopelia semicorguataColumbidae113560.028772.8768 $$ $$ Laughing DoveStreptopelia semegalensisPoitcephalus senegalensisPoitcephalus senegalensis50.017311.7312 $$ $$ Senegal ParrotPoicephalus senegalusPsittacidae310.00076380.07637 $$ $-$ Rose-ringed ParakeetPsittacidae trameriPsittacidae1160.0005092 $$ $-$ Western Grey Plantain-eaterCrinifer piscatorMusophagida71390.018081.8075 $$ $$ Common CuckooChrysococxy capriusCuculidae430.0010180.1018 $$ $$ YellowbillCentropus senegalensisCuculidae89470.022662.2558 $$ $$ Yellow-crowned gonolekLaniarius barbarusMalaconotidea210.0005092 $$ $$ Blue-breasted KingfisherHalcyon senegalensisAlcedinidae52340.01380.4837 $$ $$ Woodland KingfisherHalcyon senegalensisAlcedinidae52340.0068740.6874 $$ $$ How-crowned gonolekLaniarius barbarusAlcedinidae52340.01380.4837 $$ $$ Green Wood-hoopoePhoeniculus purpuresP								J	V
Red-cycd DoveStreptopelia senegalensisColumbidae113560.028772.8768 $\checkmark$ $\checkmark$ Laughing DoveStreptopelia senegalensisColumbidae68350.017311.7312 $\checkmark$ $\checkmark$ Senegal ParrotPoicephalus senegalusPsittacidae310.00076380.07637 $\checkmark$ $\sim$ Rose-ringed ParakeetPsittacidae krameriPsittacidae1160.00050920.05092 $\checkmark$ $\sim$ Western Grey Plantain-eaterCrinifer piscatorMusophagida71390.018081.8075 $\checkmark$ $\checkmark$ Common CuckooClaculus canorusCuculidae550.0012730.1273 $\checkmark$ $\checkmark$ YellowbillCentropus senegalensisCuculidae89470.022662.2658 $\checkmark$ $\checkmark$ Senegal CoucalCentropus senegalensisCuculidae210.00050920.05092 $\checkmark$ $\sim$ Yellow-crowned gonolekLaniarius barbarusMalaconotidea210.00050920.05092 $\checkmark$ $\sim$ Blue-breasted KingfisherHalcyon senegalensisAlcedinidae19170.0048370.4837 $\checkmark$ $\checkmark$ Woodland KingfisherHalcyon senegalensisAlcedinidae19170.0048370.4837 $\checkmark$ $\checkmark$ Winte-throade Bee-eaterMerops albicollisMeropidae98140.024952.4949 $\checkmark$ $\checkmark$ White-throade Bee-eaterMerops albicollisMeropidae980.01756 <td></td> <td></td> <td></td> <td></td> <td></td> <td></td> <td></td> <td>J.</td> <td>_</td>								J.	_
Laughing DoveStreptopelia senegalensisColumbidae68350.017311.7312 $$ Senegal ParrotPoicephalus senegalusPsittacidea310.00076380.07637 $$ Rose-ringed ParakeetPsittacida senegalusPsittacidae1160.0005920.05092 $$ Western Grey Plantain-eaterCrinifer piscatorMusophagida71390.018081.8075 $$ Common CuckooChrystopcocyx capriusCuculidae430.0010180.1018 $$ YellowbillCeuthmochares aereusCuculidae530.0012730.1273 $$ Senegal CoucalCentropus senegalensisCuculidae89470.022662.2658 $$ Yellow-crowned gonolekLaniarius barbarusMalaconotidea210.0005092 $$ Blue-breasted KingfisherHalcyon malimbicaAlcedinidae27160.0068740.6874 $$ Woodland KingfisherHalcyon senegalensisAlcedinidae19170.004837 $$ $$ Broad-biled RollerEurystomus glaucurusCoraciidae990.0022910.2546 $$ Green Wood-hoopoePhoeniculus purpureusPhoeniculuidae1050.002291 $$ $$ African Pied HornbillTockus nasutusBucerotidae45270.011461.1456 $$ African Pied HornbillTockus nasutusBucerotidae9 <td></td> <td></td> <td></td> <td></td> <td></td> <td></td> <td></td> <td>J</td> <td></td>								J	
Senegal ParrotPoicephalus senegalusPsittacidea310.00076380.07637Rose-ringed ParakeetPsittacida krameriPsittacidae1160.00050920.05092Western Grey Plantain-caterCrinifer piscatorMusophagida71390.0180818.075Dideric CuckooCuculus canorusCuculidae550.0012730.1273Dideric CuckooChrysococcyx capriusCuculidae530.001180.1018YellowbillCentropus senegalensisCuculidae89470.022662.2658Senegal CoucalCentropus senegalensisCuculidae210.00050920.05092Yellow-rowned gonolekLaniarus barbarusMalacontidea210.00050920.05092Blue-breasted KingfisherHalcyon malimbicaAlcedinidae27160.0068740.6874Woodland KingfisherCexy pictusAlcedinidae19170.0048370.4837White-throated Bee-eaterMerops albicollisMeropidae98140.024952.4949Green Wood-hoopoePhoeniculus purpureusBucerotidae45270.011461.1456African Grey HombillTockus nasuusBucerotidae45270.01146 </td <td></td> <td></td> <td></td> <td></td> <td></td> <td></td> <td></td> <td>J.</td> <td>V</td>								J.	V
Rose-ringed ParakeetPsittacula krameriPsittaculae116 $0.0005092$ $0.05092$ $$ Western Grey Plantain-eaterCrinifer piscatorMusophagida7139 $0.01808$ $1.8075$ $$ Common CuckooCuculus canorusCuculidae55 $0.001273$ $0.1273$ $$ Dideric CuckooChrysococcyx capriusCuculidae43 $0.001018$ $0.1018$ $$ YellowbillCeurtimochares aereusCuculidae53 $0.001273$ $0.1273$ $$ Senegal CoucalCentropus senegalensisCuculidae92 $0.001018$ $$ $$ Yellow-crowned gonolekLaniarius barbarusMalaconotidea21 $0.000592$ $$ $$ Yellow-crowned gonolekLaniarius barbarusMalaconotidea21 $0.000592$ $0.0592$ $$ Woodland KingfisherHalcyon malimbicaAlcedinidae5234 $0.01324$ $1.3238$ $$ Woodland KingfisherHalcyon senegalensisAlcedinidae1917 $0.004837$ $0.4837$ $$ African Pygmy KingfisherCeyx pictusAlcedinidae99 $0.002291$ $0.2291$ $$ Green Wood-hoopoePhoeniculus purpureusPhoeniculidae105 $0.002546$ $0.2546$ $$ African Field HombillTockus fasciatusBucerotidae698 $0.01756$ $$ $$ Double-toothed BarbetLybiu								J	_
Western Grey Plantain-cater Common CuckooCrinifer piscatorMusophagida71390.018081.8075 $$ $$ Common CuckooCuculias canorusCuculidae550.0012730.1273 $$ $-$ Dideric CuckooChrysococcyx capriusCuculidae530.0010180.1018 $$ $$ YellowbillCentimochares arerusCuculidae530.0012730.1273 $$ $$ Senegal CoucalCentropus senegalensisCuculidae89470.022662.2658 $$ $$ African Palm SwiftCypsiurus parvusMalaconotidea210.00050920.05092 $$ $-$ Blue-breasted KingfisherHalcyon malimbicaAlcedinidae27160.0068740.6874 $$ $$ Woodland KingfisherHalcyon senegalensisAlcedinidae19170.0048370.4837 $$ $$ Mitie-throated Bec-eaterMerops albicollisMeropidae98140.024952.4949 $$ $$ Broad-billed RollerEurystomus glaucurusCoraciidae990.0022910.2291 $$ $$ African Prey HombillTockus fasciatusBucerotidae15270.011461.1456 $$ $$ Broad-billed RollerLybius bidentatusCaptionidae950.0022910.2291 $$ $$ Green Wood-hoopoePhoeniculus purpureus <td></td> <td></td> <td></td> <td></td> <td>-</td> <td></td> <td></td> <td>J</td> <td>_</td>					-			J	_
Common CuckooCuculius canorusCuculidae55 $0.001273$ $0.1273$ $$ Dideric CuckooChrysococcyx capriusCuculidae43 $0.001018$ $0.1018$ $$ YellowbilCeuthmochares aerusCuculidae53 $0.001273$ $0.1273$ $$ Senegal CoucalCentropus senegalensisCuculidae89 $47$ $0.02266$ $2.2658$ $$ African Palm SwiftCypsiurus parvusApodidae92 $0.001018$ $0.1018$ $$ Yellow-crowned gonolekLaniarius barbarusMalaconotidea21 $0.0005092$ $$ Blue-breasted KingfisherHalcyon senegalensisAlcedinidae2716 $0.006874$ $0.6874$ $$ Woodland KingfisherHalcyon senegalensisAlcedinidae5234 $0.01324$ $1.3238$ $$ Mite-throated Bee-eaterMerops albicollisMeropidae9814 $0.02495$ $2.4949$ $$ Broad-billed RollerEurystomus glaucurusCoraciidae99 $0.002291$ $0.2291$ $$ African Prey HombillTockus fasciatusBucerotidae4527 $0.01146$ $1.1456$ $$ Double-toothed BarbetLybus bidentatusCapitonidae95 $0.002246$ $0.2546$ $$ Double-toothed BarbetLybus bidentatusCapitonidae95 $0.002291$ $0.2291$ $$ Green Wood-hoopoePhoeniculus purpureB								J	
Dideric CuckooChrysococcyx capriusCuculidae430.0010180.1018 $\checkmark$ $\checkmark$ YellowbillCeuthmochares aereusCuculidae530.0012730.1273 $\checkmark$ $\checkmark$ Senegal CoucalCentropus senegalensisCuculidae89470.022662.2658 $\checkmark$ $\checkmark$ African Palm SwiftCypsiurus parvusApodidae920.0010180.1018 $\checkmark$ $\checkmark$ Yellow-crowned gonolekLaniarius barbarusMalaconotidea210.00050920.05092 $\checkmark$ -Blue-breasted KingfisherHalcyon malimbicaAlcedinidae27160.0068740.6874 $\checkmark$ $\checkmark$ Woodland KingfisherHalcyon sengalensisAlcedinidae52340.013241.3238 $\checkmark$ $\checkmark$ White-throated Bee-eaterMerops albicollisMeropidae98140.024952.4949 $\checkmark$ $\checkmark$ Broad-billed RollerEurystomus glaucurusCoraciidae990.0022910.2291 $\checkmark$ $\checkmark$ African Pied HornbillTockus fasciatusBucerotidae45270.011461.1456 $\checkmark$ $\checkmark$ African Grey HombillTockus fasciatusBucerotidae6980.017561.7566 $\checkmark$ $\checkmark$ African Pied HornbillTockus fasciatusBucerotidae950.0022910.2291 $\checkmark$ $\checkmark$ African Pied HornbillTockus fasciatusBucerotidae6980.017561.								J.	_
YellowbillCeuthmochares areusCuculidae53 $0.001273$ $0.1273$ $1000000000000000000000000000000000000$								Ń	
Senegal CoucalCentropus senegalensisCuculidae89470.022662.2658 $$ $$ African Palm SwiftCypsiurus parvusApodidae920.0010180.1018 $$ $$ Yellow-crowned gonolekLaniarius barbarusMalaconotidea210.00050920.05092 $$ $-$ Blue-breasted KingfisherHalcyon malimbicaAlcedinidae27160.0068740.6874 $$ $$ Woodland KingfisherHalcyon senegalensisAlcedinidae52340.013241.3238 $$ $$ African Pygmy KingfisherCeyx pictusAlcedinidae19170.0048370.4837 $$ $$ White-throated Bee-eaterMerops albicollisMeropidae98140.022910.2291 $$ $$ Broad-biled RollerEurystomus glaucurusCoraciidae990.0022910.2291 $$ $$ African Pied HombillTockus fasciatusBucerotidae45270.011461.1456 $$ $$ African Grey HornbillTockus nasutusBucerotidae6980.017561.7566 $$ $$ Obuble-toothed BarbetLybius bidentatusCapitonidae120.0028040.28004 $$ $$ Ethiopian SwallowHirundo aethiopicaHirundinidae1040.0025460.2546 $$ $$ Plain-backed PipitAnthus leucophrysMotacill								J.	V
African Palm SwiftCypsiurus parvusApodidae920.0010180.1018 $\checkmark$ $\checkmark$ Yellow-crowned gonolekLaniarius barbarusMalaconotidea210.00050920.05092 $\checkmark$ -Blue-breasted KingfisherHalcyon malimbicaAlcedinidae27160.0068740.6874 $\checkmark$ $\checkmark$ Woodland KingfisherHalcyon senegalensisAlcedinidae52340.013241.3238 $\checkmark$ $\checkmark$ African Pygmy KingfisherCeyx pictusAlcedinidae19170.0048370.4837 $\checkmark$ $\checkmark$ White-throated Bee-eaterMerops albicollisMeropidae98140.024952.4949 $\checkmark$ $\checkmark$ Broad-billed RollerEurystomus glaucurusCoraciidae990.0022910.2291 $\checkmark$ $\checkmark$ Green Wood-hoopoePhoeniculus purpureusPhoeniculidae1050.0025460.2546 $\checkmark$ $\checkmark$ African Pied HornbillTockus fasciatusBucerotidae45270.011461.1456 $\checkmark$ $\checkmark$ Double-toothed BarbetLybius bidentatusCapitonidae950.0022910.2291 $\checkmark$ -Grey WoodpeckerDendropicos goertaeBucerotidae1120.00280040.28004 $\checkmark$ $\checkmark$ Ethiopian SwallowHirundo aethiopicaHirundinidae1040.0025460.2546 $\checkmark$ $\checkmark$ Ethiopian SwallowHirundo aethiopicaHirundinidae104 <t< td=""><td></td><td></td><td></td><td></td><td></td><td></td><td></td><td>Ń</td><td></td></t<>								Ń	
Yellow-crowned gonolekLaniarius barbarusMalaconotidea21 $0.0005092$ $0.05092$ $$ -Blue-breasted KingfisherHalcyon malimbicaAlcedinidae2716 $0.006874$ $0.6874$ $$ $$ Woodland KingfisherHalcyon senegalensisAlcedinidae5234 $0.01324$ $1.3238$ $$ $$ African Pygmy KingfisherCeyx pictusAlcedinidae1917 $0.004837$ $0.4837$ $$ $$ White-throated Bee-eaterMerops albicollisMeropidae9814 $0.02495$ $2.4949$ $$ $$ Broad-billed RollerEurystomus glaucurusCoraciidae99 $0.002291$ $0.2291$ $$ $$ Green Wood-hoopoePhoeniculus purpureusPhoeniculidae105 $0.002546$ $0.2546$ $$ $$ African Grey HombillTockus fasciatusBucerotidae4527 $0.01146$ $1.1456$ $$ $$ Double-toothed BarbetLybius bidentatusCapitonidae95 $0.002291$ $0.2291$ $$ $$ Ethiopian SwallowHirundo aethiopicaHirundinidae104 $0.002546$ $0.2546$ $$ $$ Plain-backed PipitAnthus leucophrysMotacilidae112 $0.002804$ $$ $$ Ethiopian SwallowHirundo aethiopicaHirundinidae104 $0.002546$ $0.2546$ $$ $$ Itile Gree								Ń	Ń
Blue-breasted KingfisherHalcyon malimbicaAlcedinidae27160.0068740.6874 $$ $$ Woodland KingfisherHalcyon senegalensisAlcedinidae52340.013241.3238 $$ $$ African Pygmy KingfisherCeyx pictusAlcedinidae19170.0048370.4837 $$ $$ White-throated Bee-eaterMerops albicollisMeropidae98140.024952.4949 $$ $$ Broad-billed RollerEurystomus glaucurusCoraciidae990.0022910.2291 $$ $$ Green Wood-hoopoePhoeniculus purpureusPhoeniculidae1050.0025460.2546 $$ $$ African Grey HornbillTockus fasciatusBucerotidae6980.017561.7566 $$ $$ Double-toothed BarbetLybius bidentatusCapitonidae950.0022910.2291 $$ $-$ Grey WoodpeckerDendropicos goertaeBucerotidae6980.017561.7566 $$ $$ Ethiopian SwallowHirundo aethiopicaHirundinidae1040.0025460.2546 $$ $-$ Plain-backed PipitAnthus leucophrysMotacillidae1820.0048520.4582 $$ $-$ Idit LiberenbulAndropadus virensPycnonotidae310.00076360.07637 $$ $$ Slender-billed GreenbulAndropadus gracilirost				-				Ń	_
Woodland KingfisherHalcyon senegalensisAlcedinidae5234 $0.01324$ $1.3238$ $$ African Pygmy KingfisherCeyx pictusAlcedinidae1917 $0.004837$ $0.4837$ $$ White-throated Bee-eaterMerops albicollisMeropidae9814 $0.02495$ $2.4949$ $$ Broad-billed RollerEurystomus glaucurusCoraciidae99 $0.002291$ $0.2291$ $$ Green Wood-hoopoePhoenicullus purpureusPhoeniculidae105 $0.002546$ $0.2546$ $$ African Pied HornbillTockus fasciatusBucerotidae4527 $0.01146$ $1.1456$ $$ African Grey HornbillTockus nasutusBucerotidae698 $0.01756$ $1.7566$ $$ Double-toothed BarbetLybius bidentatusCapitonidae95 $0.002291$ $0.2291$ $$ Grey WoodpeckerDendropicos goertaeBucerotidae112 $0.002804$ $$ $$ Ethiopian SwallowHirundo aethiopicaHirundinidae104 $0.002546$ $0.2546$ $$ Plain-backed PipitAnthus leucophrysMotacillidae182 $0.004852$ $$ $$ Little GreenbulAndropadus virensPycnonotidae31 $0.0007636$ $0.07637$ $$ Slender-billed GreenbulAndropadus gracilirostrisPycnonotidae446 $0.01120$ $1.1202$ $$					-			Ń	
African Pygmy KingfisherCeyx pictusAlcedinidae19170.0048370.4837 $$ $$ White-throated Bee-eaterMerops albicollisMeropidae98140.024952.4949 $$ Broad-billed RollerEurystomus glaucurusCoraciidae990.0022910.2291 $$ Green Wood-hoopoePhoeniculus purpureusPhoeniculidae1050.0025460.2546 $$ African Pied HornbillTockus fasciatusBucerotidae45270.011461.1456 $$ African Grey HornbillTockus nasutusBucerotidae6980.017561.7566 $$ Double-toothed BarbetLybius bidentatusCapitonidae950.0022910.2291 $$ Grey WoodpeckerDendropicos goertaeBucerotidae1120.00280040.28004 $$ Ethiopian SwallowHirundo aethiopicaHirundinidae1040.0025460.2546 $$ Plain-backed PipitAnthus leucophrysMotacillidae1820.00280040.28004 $$ Red-shouldered Cuckoo-ShrikeCampephagiapehoeiceaCampephagidae930.0022910.2291 $$ Little GreenbulAndropadus virensPycnonotidae310.00076360.07637 $$ Slender-billed GreenbulAndropadus gracilirostrisPycnonotidae4460.011201.1202 $$								Ń	Ń
White-throated Bee-eaterMerops albicollisMeropidae9814 $0.02495$ $2.4949$ $$ Broad-billed RollerEurystomus glaucurusCoraciidae99 $0.002291$ $0.2291$ $$ Green Wood-hoopoePhoeniculus purpureusPhoeniculidae105 $0.002546$ $0.2546$ $$ African Pied HornbillTockus fasciatusBucerotidae4527 $0.01146$ $1.1456$ $$ African Grey HornbillTockus nasutusBucerotidae698 $0.01756$ $1.7566$ $$ Double-toothed BarbetLybius bidentatusCapitonidae95 $0.002291$ $0.2291$ $$ Grey WoodpeckerDendropicos goertaeBucerotidae112 $0.0028004$ $0.28004$ $$ Ethiopian SwallowHirundo aethiopicaHirundinidae104 $0.002546$ $0.2546$ $$ Plain-backed PipitAnthus leucophrysMotacillidae182 $0.004582$ $0.4582$ $$ Red-shouldered Cuckoo-ShrikeCampephaga phoeniceaCampephagidae93 $0.002291$ $0.2291$ $$ Little GreenbulAndropadus virensPycnonotidae31 $0.0007636$ $0.07637$ $$ Slender-billed GreenbulAndropadus gracilirostrisPycnonotidae446 $0.01120$ $1.1202$ $$								Ń	Ń
Broad-billed RollerEurystomus glaucurusCoraciidae990.0022910.2291 $$ $$ Green Wood-hoopoePhoeniculus purpureusPhoeniculidae1050.0025460.2546 $$ -African Pied HornbillTockus fasciatusBucerotidae45270.011461.1456 $$ $$ African Grey HornbillTockus nasutusBucerotidae6980.017561.7566 $$ $$ Double-toothed BarbetLybius bidentatusCapitonidae950.0022910.2291 $$ -Grey WoodpeckerDendropicos goertaeBucerotidae1120.00280040.28004 $$ $$ Ethiopian SwallowHirundo aethiopicaHirundinidae1040.0025460.2546 $$ -Plain-backed PipitAnthus leucophrysMotacillidae1820.0045820.4582 $$ $$ Little GreenbulAndropadus virensPycnonotidae310.00076360.07637 $$ $$ Slender-billed GreenbulAndropadus gracilirostrisPycnonotidae4460.011201.1202 $$ $$									
Green Wood-hoopoePhoeniculus purpureusPhoeniculidae1050.0025460.2546 $$ African Pied HornbillTockus fasciatusBucerotidae45270.011461.1456 $$ $$ African Grey HornbillTockus nasutusBucerotidae6980.017561.7566 $$ $$ Double-toothed BarbetLybius bidentatusCapitonidae950.0022910.2291 $$ -Grey WoodpeckerDendropicos goertaeBucerotidae1120.00280040.28004 $$ $$ Ethiopian SwallowHirundo aethiopicaHirundinidae1040.0025460.2546 $$ -Plain-backed PipitAnthus leucophrysMotacillidae1820.0045820.4582 $$ -Little GreenbulAndropadus virensPycnonotidae310.00076360.07637 $$ $$ Slender-billed GreenbulAndropadus gracilirostrisPycnonotidae4460.011201.1202 $$ -									
African Pied HornbillTockus fasciatusBucerotidae45270.011461.1456 $$ $$ African Grey HornbillTockus nasutusBucerotidae6980.017561.7566 $$ $$ Double-toothed BarbetLybius bidentatusCapitonidae950.0022910.2291 $$ -Grey WoodpeckerDendropicos goertaeBucerotidae1120.00280040.28004 $$ $$ Ethiopian SwallowHirundo aethiopicaHirundinidae1040.0025460.2546 $$ -Plain-backed PipitAnthus leucophrysMotacillidae1820.0045820.4582 $$ $$ Red-shouldered Cuckoo-ShrikeCampephaga phoeniceaCampephagidae930.0022910.2291 $$ -Little GreenbulAndropadus virensPycnonotidae310.00076360.07637 $$ $$ Slender-billed GreenbulAndropadus gracilirostrisPycnonotidae4460.011201.1202 $$ -									_
African Grey HornbillTockus nasutusBucerotidae6980.017561.7566 $$ $$ Double-toothed BarbetLybius bidentatusCapitonidae950.0022910.2291 $$ -Grey WoodpeckerDendropicos goertaeBucerotidae1120.00280040.28004 $$ $$ Ethiopian SwallowHirundo aethiopicaHirundinidae1040.0025460.2546 $$ -Plain-backed PipitAnthus leucophrysMotacillidae1820.0045820.4582 $$ $$ Red-shouldered Cuckoo-ShrikeCampephaga phoeniceaCampephagidae930.0022910.2291 $$ -Little GreenbulAndropadus virensPycnonotidae310.00076360.07637 $$ $$ Slender-billed GreenbulAndropadus gracilirostrisPycnonotidae4460.011201.1202 $$ -									
Double-toothed BarbetLybius bidentatusCapitonidae95 $0.002291$ $0.2291$ $$ -Grey WoodpeckerDendropicos goertaeBucerotidae112 $0.0028004$ $0.28004$ $$ $$ Ethiopian SwallowHirundo aethiopicaHirundinidae104 $0.002546$ $0.2546$ $$ -Plain-backed PipitAnthus leucophrysMotacillidae182 $0.004582$ $0.4582$ $$ $$ Red-shouldered Cuckoo-ShrikeCampephaga phoeniceaCampephagidae93 $0.002291$ $0.2291$ $$ -Little GreenbulAndropadus virensPycnonotidae31 $0.0007636$ $0.07637$ $$ $$ Slender-billed GreenbulAndropadus gracilirostrisPycnonotidae446 $0.01120$ $1.1202$ $$ -									
Grey WoodpeckerDendropicos goertaeBucerotidae112 $0.0028004$ $0.28004$ $$ Ethiopian SwallowHirundo aethiopicaHirundinidae104 $0.002546$ $0.2546$ $$ -Plain-backed PipitAnthus leucophrysMotacillidae182 $0.004582$ $0.4582$ $$ $$ Red-shouldered Cuckoo-ShrikeCampephaga phoeniceaCampephagidae93 $0.002291$ $0.2291$ $$ -Little GreenbulAndropadus virensPycnonotidae31 $0.0007636$ $0.07637$ $$ $$ Slender-billed GreenbulAndropadus gracilirostrisPycnonotidae446 $0.01120$ $1.1202$ $$ -	-								-
Ethopian SwallowHirunda aethiopicaHirundinidae1040.0025460.2546 $$ -Plain-backed PipitAnthus leucophrysMotacillidae1820.0045820.4582 $$ $$ Red-shouldered Cuckoo-ShrikeCampephaga phoeniceaCampephagidae930.0022910.2291 $$ -Little GreenbulAndropadus virensPycnonotidae310.00076360.07637 $$ $$ Slender-billed GreenbulAndropadus gracilirostrisPycnonotidae4460.011201.1202 $$ -	Grev Woodpecker			11					$\checkmark$
Plain-backed PipitAnthus leucophrysMotacillidae1820.0045820.4582 $$ Red-shouldered Cuckoo-ShrikeCampephaga phoeniceaCampephagidae930.0022910.2291 $$ -Little GreenbulAndropadus virensPycnonotidae310.00076360.07637 $$ $$ Slender-billed GreenbulAndropadus gracilirostrisPycnonotidae4460.011201.1202 $$ -									_
Red-shouldered Cuckoo-ShrikeCampephaga phoeniceaCampephagidae93 $0.002291$ $0.2291$ $$ Little GreenbulAndropadus virensPycnonotidae31 $0.0007636$ $0.07637$ $$ $$ Slender-billed GreenbulAndropadus gracilirostrisPycnonotidae446 $0.01120$ $1.1202$ $$			Motacillidae						$\checkmark$
Little GreenbulAndropadus virensPycnonotidae310.00076360.07637 $$ Slender-billed GreenbulAndropadus gracilirostrisPycnonotidae4460.011201.1202 $$								$\checkmark$	-
Slender-billed Greenbul Andropadus gracilirostris Pycnonotidae 44 6 $0.01120$ 1.1202 $\sqrt{-100}$								$\checkmark$	
					6			$\checkmark$	-
Leat-love Pyrnurus scandens Pychonotidae 21 / $0.005346$ $0.5346$ $$	Leaf-love	Pyrrhurus scandens	Pycnonotidae	21	7	0.005346	0.5346	$\checkmark$	$\checkmark$

### Table 7: Summary of wildbirds sighted in FRIN

		D (1	207	05	0.05244	5.0444	.1	.1
Common Bulbul	Pycnonotus barbatus	Pycnonotidae	206	85	0.05244	5.2444	N	N
Western Nicator	Nicator chloris	Pycnonotidae	26	22	0.006619	0.6619	N	N
Snowy-crowned Robin-Chat	Cossypha niveicapilla	Turdidae	11	9	0.002800	0.2800	N	N
African Thrush	Turdus pelios	Turdidae	191	103	0.04863	4.8625	N	N
Simple leaflove	Chlorocichla simplex	Pycnonotidae	56	21	0.01426	1.4257	N	N
Red-faced Cisticola	Cisticola erythrops	Sylviidae	1	1	0.0002546	0.02546	N	N
Green-backed Camaroptera	Camaroptera brachyuran	Sylviidae	6	4	0.001527	0.1527		
Olive-green Camaroptera	Camaroptera chloronota	Sylviidae	9	8	0.002291	0.2291		
Red-bellied Paradise Flycatcher	Terpsiphone rufiventer	Monarchidae	24	19	0.006109	0.6101		
Collared Sunbird	Hedydipna collaris	Nectariniidae	10	7	0.002546	0.2546		$\checkmark$
Variable Sunbird	Cinnyris venustus	Nectariniidae	43	28	0.01095	1.094701		-
Splendid Sunbird	Cinnyris coccinigastrus	Nectariniidae	16	14	0.004073	0.4073		-
Olive sunbird	Cyanomitra olivacea	Nectariniidae	22	20	0.005601	0.5601		$\checkmark$
Yellow-billed Shrike	Corvinella corvine	Prionopidae	104	47	0.02648	2.6477	$\checkmark$	$\checkmark$
Tropical Boubou	Laniarius aethiopicus	Malaconotidae	10	6	0.002546	0.2546	$\checkmark$	-
White Helmet-Shrike	Prionops plumatus	Prionopidae	35	15	0.0089103	0.89103		$\checkmark$
Black-winged Oriole	Oriolus nigripennis	Oriolidae	4	1	0.001018	0.1018	$\checkmark$	-
Shining Drongo	Dicrurus atripennis	Dicruridae	4	2	0.001018	0.1018	$\checkmark$	-
Fork-tailed Drongo	Dicrurus adsimilis	Dicruridae	22	11	0.005601	0.5601	$\checkmark$	$\checkmark$
Velvet-mantled Drongo	Dicrurus modestus	Dicruridae	268	85	0.06823	6.8228	$\checkmark$	$\checkmark$
Pied Crow	Corvus albus	Corvidae	145	44	0.03691	3.6914	$\checkmark$	$\checkmark$
Piapiac	Ptilostomus afer	Dicruridae	2	1	0.0005092	0.05092	$\checkmark$	$\checkmark$
Purple Glossy Starling	Lamprotornis purpureus	Sturnidae	378	20	0.09623	9.6232	$\checkmark$	$\checkmark$
Splendid Glossy Starling	Lamprotornis splendidus	Sturnidae	9	1	0.002291	0.2291	$\checkmark$	$\checkmark$
Northern Grey-headed Sparrow	Passer griseus	Passeridae	22	13	0.005601	0.5601	$\checkmark$	$\checkmark$
Red-vented Malimbe	Malimbus scutatus	Ploceidae	59	15	0.01502	1.5020		$\checkmark$
Blue-billed Malimbe	Malimbus nitens	Ploceidae	6	5	0.001528	0.1528		-
Red-headed Malimbe	Malimbusru bricollis	Ploceidae	141	55	0.03581	3.5896	Ń	$\checkmark$
Black-necked Weaver	Ploceus nigricollis	Ploceidae	4	1	0.001018	0.1018	Ń	_
Village Weaver	Ploceus cucullatus	Ploceidae	11	7	0.002800s	0.2800	Ń	
Yellow-mantled Weaver	Ploceus tricolor	Ploceidae	29	11	0.007383	0.7383	Ń	-
Chestnut-breasted Negrofinch	Nigrita bicolor	Estrildidae	2	2	0.0005092	0.05092	, V	-
Western Bluebill	Spermophaga haematina	Estrildidae	3	$\frac{2}{2}$	0.0007638	0.07637	J.	-
Bronze Mannikin	Spermophaga haemanna Spermestes cucullatus	Estrildidae	219	24	0.05575	5.5754	, V	-
Black-and-White Mannikin	Spermestes bicolor	Estrildidae	24	9	0.006101	0.6101	, V	
Village Indigobird	Vidua chalybeate	Viduidae	24	1	0.0005092	0.05092	J.	-
	runu churydeure	, iuuiuac	4	T	0.0003072	0.05072	v	-

**Key:** √ *means yes* 

- Means no

### DISCUSSION

A total of 78 bird species belonging to 35families were encountered on the entire FRIN site. Yellowbilled kite (*Milvus migrans parasitus*) highest abundance, the highest frequency and sighting index, followed by Purple glossy staling (*Lamprotornis cupreocauda*) with abundance while Red-Faced Cisticola (*Cisticola erythrops*) had the least(1) because it was sighted once. The overall, Shannon Wiener diversity index was H<sup>°</sup> = 3.52, Simpson diversity index D=0.95, which indicates the entire site is highly diverse in bird species.

Of the three land use type, campus has the highest bird total and mean abundance followed by Plantation and the least at the abandon bush. Abandoned bush has the highest species richness, which can be attributed to minimal human disturbance and variety in vegetation, followed by Campus and the least in plantation respectively. This goes in line with the findings of Adeyanju and Adeyanju (2012) which state that with increases in ground cover, average bird diversity increases because birds mostly found in my study are insectivores.

Abandon bush had the highest diversity index (0.9532), Simpson diversity index (3.4778), which shows it has the highest species diversity followed by Campus (0.9208: 3.065) while the plantation has the least species diversity (0.8913; 2.9155) and this relate with the findings of Adeyanju and Adeyanju (2012) which state that forest habitat had the relatively higher in species as result of abundant supply of resources for wild birds. In dry season Larger numbers of forest birds like Longcrested Eagle (Lophaetus occipitalis), Snowycrowned Robin chart (Cossypha niveicapilla), African Pygmy's kingfisher (Ceyx pictus), Western bluebill (Spermophaga haematina), Collard sunbird (Hedydipna collaris), Velvet-mantled drongo (Dicrurus modestus) and Red-bellied paradise fly catcher were found in the abandoned bushes and bird diversity drastically reduced as most of the land were used for farming by the people from the neighboring community(idi-ishin and Odo-ona) and this goes with the findings of (Okosodo et al., 2016) which states that Bird species diversity is higher in the Fallow Area than farmland. Lameed (2011) also stated that Grazing, fishing and logging were the main illegal activities that might be of detrimental effect to bird species diversity at long term.

The numbers of birds sighted decreases as the canopy cover increased during the rainy because birds stayed under the cover and only their calls were recorded and later played back for identification. Despite the large area of land used for plantation, the least numbers of birds were recorded within the plantation because most of the trees are exotic and the environment is unfavorable to birds. My findings goes in line with the findings of (Bolwig et al. 2009) which concluded that progressive loss of species richness with intensification, particularly in combination with large-scale plantation agriculture but that native tree species support a larger numbers of birds than exotic do. Towards the end of the dry season, migratory birds like Yellow-billed kite (Milvus parasitus), White Helmet shrike migrans (Prionops plumatus), Purple glossy Starlings (Lamprotornis purpureiceps) always gathered in large number and at the beginning of the rainy season they migrated as this could be due to unfavorable weather condition for reproduction and or any other reasons such as scarcity of food etc. while residential birds like African Trush (Turdus pelios), Common Bulbul (Pvcnonotus barbatus), Velvet Mantled Drongo (Dicrurus and Laughing Dove (Streptopelia *modestus*) were sighted and recorded senegalensis) throughout the research period. From this result, I discovered that not all birds sited during my reconnaissance survey were found during my research period e.g Yellow-billed Oxpecker (Buphagus africanus), Orange-cheeked waxbill (Estrildamelpoda), Bar-breasted firefinch (Lagonostic tarufopicta) and Pin-tailed whydah (Vidua togoensis).

Yellow-billed Oxpecker (*Buphagus africanus*) is a blood sucker and was not found due to the reduction in flock size in the College cattle ranch and Orange-cheeked waxbill (*Estril damelpoda*), Bar-breasted firefinch (*Lagonostic tarufopicta*) and Pin-tailed whydah (*Vidua togoensis*) all left due the continuous cleaning of environment by slashing the bushes within the campus and these

birds are mostly seed-eaters especially elephant grass. So I conclude that the demise of these birds was as aresult of lack of food. While birds like Red cuckoo-shrike shouldered (*Campephaga* Tropical (Laniarius phoenicea), Boubou aethiopicus), Shining Drongo (Dicrurus atripennis), African Pygmy Kingfisher (Ceyx pictus), Rose-ringed Parakeet (Psittacula krameri) were not sited during my reconnaissance survey but were sited during the field work. But Woodland Kingfisher (Halcyon senegalensis), White-throated Bee-eater (Merops albicollis), African Pied Hornbill (Tockus fasciatus), Ethiopian Swallow (Hirundo aethiopica), African Thrush (Turdus pelios) and Pied Crow (Corvus albus) were sited during the reconnaissance survey and the research period.

Highest number of individual bird species (80) was observed during the dry season because of the scanty leave in the bush and most trees had wiltered their leaves, while the lower (60) was observed during the rainy season, high observed individuals birds in dry season can be due to visibility, scanty vegetation and high rate of wilting coefficient in trees.mDespite the fact that some species like Yellow-billed kite (*Milvus migrans parasitus*) migrated before rainy season, higher species abundance (501) was observed in rainy season while lower abundance (296) was observed during the dry season. Higher abundance during the rainy season can be due to presence of food, and breeding season.

Higher number of bird species (66), flyover (302) and calls (207) were recorded in the morning, while lower number of bird species (53), flyover (227) and calls (101) were recorded in the afternoon (see table 6), pointing to the effect of timing in the distribution of birds in the study area. Higher number of birds recorded in the morning was due to bird habit of searching for food, very early in the morning. Higher calls recorded in the morning was also due to birds calling for mates, timing, security alerts and other purposes. I concur with the findings of Aniekan-abasi (2015) and Adeyanju and Adeyanju (2012) which stated that time of visit for each habitat types was slightly higher than that of the evening. Birds usually go out in search for food and other activities in the early hours. Bird activities were reduced as the sun goes up but returned in the evening when heat of the sun is reduced. This is due to the high rate of transpiration and most bird would not risk the high energy of demand of the sunny hours so they decided to stay under the canopy but Larger birds especially the raptors (bird of prey) always search for food and Western-grey plantain eater were seen to be active in the afternoon as well as the sunbirds where the photosynthesis process is high.

Petersen and Westmark (2013) reported that bird species richness and diversity within wetlands were positively correlated with percent cover of trees. Bird abundance and varieties rise with increase in food availability. The higher abundance of birds in terrestrial habitat could also be due to the composition of the vegetation that forms the main element of their habitat (Salah and Idris, 2013).

### CONCLUSION

Based on the result of this work, Yellow-billed kite (Milvus migrans parasitus) had the highest abundance, the highest frequency and sighting index, followed by Purple glossy staling (Lamprotornis cupreocauda) while Red-Faced Cisticola (Cisticola erythrops) had the least (1) because it was sighted once, this survey showed that the Wildbird diversity in Forestry Research Institute of Nigeria (FRIN) is low as expected due to the increasing human activities by the people living in FRIN and neighboring communities. Eradication of our native tree species and replacing with exotic trees causes habitat destruction and this can lead to the demise of our native birds a species. The lower the presence of indigenous tree species the lower the species richness observed in the environment.

### Recommendations

In other to conserve our indigenous birds species:

- i. Efforts should be put in place to increases the number of indigenous tree species in the study area.
- ii. Depleted habitat of indigenous bird species should be restored by planting our native tree species in FRIN.
- iii. Further studies should be carried out on the diversity of Wildbird in FRIN.

- iv. Portions of FRIN land should be set aside as Important Bird Area (IBA) in other to conserve our indigenous bird's species.
- v. Individual species should be researched upon to monitor the relationship in population of wildbird to changes in habitat and,

### REFERENCES

- Adeyanju T.E, and Adeyanju,T.A. (2012)
  Avifauna of University of Ibadan Environs, Ibadan Nigeria. Proceedings 3<sup>rd</sup> Annual Seminar of Nigerian Tropical Biodiversity Association (NTBA). Faculty of Agriculture and Forestry, University of Ibadan, Nigeria. Page 27-29 Published 25<sup>th</sup> September 2012.
- Anieka-Abasi E.U, (2015) Birds of University of Ibandan Environs, Ibadan Nigeria. An Msc thesis submitted to the Department of Wildlife and Ecotourism Management, University of Ibadan. Pp 84-90.
- Anynalem and Bekele. (2008). Species composition and relative abundance and distribution of bird fauna of riverine and wetland habitat of Infranz and Yiganda atsoutgern tipoff lake Tana, Ethiopia. Department of biology, Addis Ababa University PO Box 1176, Addis Ababa, Ethiopia. *International society for tropical Ecology*, 49(2):199-209.
- BirdLife International (2000).Threatened birds of the world. Lynx Edicions and Birdlife International, Barcelona and Cambridge, UK:Lynx Editions and Birdlife International Jornal of Bird conservation International, 11:71-75.
- Borrow,N and Demey. R., (2004). Helm Field guides to the Birds of Western Africa. Pp1-500.
- Borowiecki, Karol J. (2013) Geographic Clustering and Productivity: An Instrumental Variable Approach for Classical Composers, University of south Denmark, Department of Business and economics. *Journal of Urban Economics*.Volume73 (1): pg94– 110.
- Bolwig. S. Derek. P, Herbert. T, and David. M, (2009). Crops, trees, and birds: Biodiversity

vi. Most of the exotic tree species should be replaced with the indigenous tree species because planting of exotic tree species may lead to the demise of our indigenous bird species.

277

- Change under agricultural intensification in Uganda's farmed landscapes Geografisk Tidsskrift, *Danish Journal of Geography* Vol.106 (2). Pg 127-128.
- FRIN Meteorological Station (2010) Technical note. Department of Environmental Modeling and Biometrics. Forestry Research institute of Nigeria.
- Lameed, G. A. (2011).Species diversity and abundance of wild birds in Dagona-Waterfowl Sanctuary Borno State, Nigeria Department of Wildlife and Fisheries Management, Faculty of Agriculture and Forestry, University of Ibadan, Nigeria. *African Journal of Environmental Science and Technology*,5(10): 855-866.
- McCain C. M. (2009). Global analysis of bird elevation diversity. CU Museum of Natural History, MCOL265 UCB, University of Colorado, Boulder, Co 80309-0265 USA. *Global Ecology and Biogeography*, Vol18, page 346–360. Published 06 April 2009.
- Mengesha G., Mamo Y., and Bekele A., (2010).Diversity and relative abundance of birds of Alatish National Park. International Journal of Ecology and Environmental Sciences, 34: 215–222.
- Mengesha G., Mamo Y., and Bekele A. (2011).A comparison of terrestrial bird community structure in the undisturbed and disturbed areas of the Abijata Shalla lakes National Park, Ethiopia. *International Journal of Biodiversity and Conservation*, 3(9): 389– 404.
- Okosodo E.F. Orimaye and J.O. Obasogie F.O. (2016) Avifauna Species Diversity of Covenant University OttaSouthWesternNigeria.Greener Journal of Agricultural Science; 6 (1): 017-027
- Petersen. K. L, and Westmark AS (2013).Bird Use of Wetlands in a Midwestern Metropolitan Area in Relation to Adjacent Land Cover.

*American Midland Naturalist*, 169, (1): 221-228.

- Salah, O, and Idris E. (2013). A note on the bird diversity at two sites in Khartoum, Sudan. *Egyptian Academic Journal of Biological Sciences.* 5(1): 1-10.
- Shannon C. E. (1948). A mathematical Theory of communication. *The bell system Technical Journal*, 27: Pg 379-423.
- Simpson, E. H. (1949) "Measurement of diversity in". Nature, 163: 688.
- Sritharan, S, and Burgess, N. D. (2012). Protected area gap analysis of important bird areas in Tanzania. *African Jornal of Ecology*,5 0: 66-76.
- Sorensen, T. (1948). "Amethod of establishing grouo of equal amplitude in plant sociology based on similarity of species and its application to analyses of the vegetation on Danish commons"*Kongelige Danskevidens kabernes Selskab*, 5(4):1-34.