

NIGERIAN AGRICULTURAL JOURNAL

ISSN: 0300-368X Volume 54 Number 1, April 2023 Pg. 593-600 Available online at: <u>http://www.ajol.info/index.php/naj</u> <u>https://www.naj.asn.org.ng</u>

Creative Commons User License CC:BY

Inclusion of Annona Muricata to Diets of Clarias gariepinus Parentss and its Efficacy on the Growth of Subsequent Generations

Ochokwu, I.J., Onyia, L.U. and Sogbesan, O.A.

Department of Fisheries and Aquaculture, Federal University Dutsin-Ma, PMB 5001, Dutsin-Ma, Katsina State – Nigeria Department of Fisheries, Modibbo Adama University, Yola, PMB 2076, Yola Adamawa State <u>https://orcid.org/0000-0001-6888-6571; https://orcid.org/0000-0001-5410-5578</u> Corresponding author's email: fineije@gmail.com

Abstract

The objective of the extant study was to evaluate the weight, length, and survival of *Clarias gariepinus* first and second filial generation. The knowledge on the weight, length, and survival of *Clarias gariepinus* first and second filial generation is curbed, however, such information is precise for the culturing of the species, to discover the health condition of the fish and it will be beneficial in biological and genetic study, hence, aid to source for various ways to reduce inbreeding, enhance the growth and survival of the species. The growth in weight was ascertained using a sensitive weighing digital balance, while the growth in length was determined using the meter rule. The hatchlings were from the previous breeding exercise whose parents and F₁ broodstock were fed with different inclusion levels of Annona muricata. 750 hatchlings of F, and F, with mean body weight and length of 0.03g and 0.5cm; 0.05g and 0.7cm were stocked in an indoor flow-through fibre pond $(1.0 \times 1.0 \times 1.0 \text{ m}^3)$ in triplicate in a completely randomized design. The 3-day-old larvae of both F_1 and F_2 generations were fed *ad libitum* with 0.2mm coppens as a starter feed twice daily for 7 days. While 0.3 to 3.0mm were further used based on the weight and length of the fish for 49 days. Every week the weight and length were measured and mortality was recorded. **Results:** The results revealed continuous and exponential growth and a significant difference between the hatchlings across the various treatments and across the generations. The weight, length and survival rate were higher in hatchlings whose parents consumed A. muricata, the diet 5 (4% inclusion) of the F₁ generations had 40.22g, 21.6cm and 94% hatchlings survived after 56 days and F₂ generations had 63.9g, 22.9cm and 92% of the hatchlings survived while the least was recorded in the 0% inclusion designated as D1 the F₁ recorded weight 30.1g, length 12.9cm and the survival was 53% while the F, was weight 16.1g, 13.6cm and 38% survived. The temperature of the F, during breeding and rearing ranged between 27 to 29°C while that of the F, generations was between 18 to 24° C. The research revealed that both F₁ and F₂ generations that the parents consumed A. muricata performed significantly better than the generation that did not consume the additive, in addition, temperature and stocking density play an essential role in the growth and survival of the fish.

Keywords: Weight, Length, Survival, First and second Filial Generations and Annona muricata

Introduction

The *Clariids* constitute an excellent food protein of high commercial value. It is very essential for aquaculture promotion and sustainability in Nigeria (Onyia *et al.*, 2015^b). Catfish (*Clarias gariepinus*) is one of the most important groups of farmed fishes in the world; it commands a very good commercial value in Nigerian markets (Onyia *et al.*, 2016). They are characterized by their ability to grow and develop on a wide range of both artisanal and natural feed. It has a very high yield potential, and tolerance to low oxygen, and can also be reared using available ingredients, and additives. It can grow fast in both intensive and extensive culture systems (Ochokwu *et al.*, 2019). Catfish produce

thousands of eggs in a breeding period; and withstand both handling and environmental stress (Ochokwu *et al.*, 2021). It can also withstand disease and many other adverse conditions that can kill some fish species. Fish growth either weight (g) or length (cm) refers to various metrics used to assess the increase in size and development of fish populations or individual fish within the populations (Jisr *et al.*, 2018). Data *et al.* (2013) reported that measuring the length and weight of fish provides basic information about their size and body condition. Growth in length and weight indicates how well the fish are developing, and the ability to assimilate the feed and convert it to flesh (Feed conversion ratio) (Ayisi *et al.*, 2017). Growth rate measures the speed at which fish grow over a certain period. It can be calculated by comparing size measurements at different times (Ali and Bhaskar, 2016). Dinh et al. (2022) stated that some of the parameters in growth determinations are the condition factor, which indicates the overall health and well-being of the fish. A higher condition factor usually suggests good health and growth potential Dinh et al. (2022). The growth of fish is essential in population Monitoring, it aids in tracking growth parameters, and scientists can monitor the health and dynamics of fish populations (Rahman et al., 2023). Changes in growth rates or condition factors can indicate environmental stressors, changes in food availability, or overfeeding (Jobling, 2008), while Fogarty and Collie (2019) argue that the growth rates and condition of fish are crucial for sustainable fisheries management. Fisheries managers use growth data to set harvest quotas, determine fishing seasons, and implement size limits to ensure the long-term viability of fish stocks (Fogarty and Collie, 2019). It also helps to optimize feeding regimes, stocking densities, and other management practices to maximize growth rates and production efficiency (Singh and Srivastava, 2021). It provides valuable information about the role of fish within aquatic ecosystems. Changes in growth rates may reflect alterations in habitat quality (Griffen and Drake, 2008). Growth parameters are essential for scientific research on fish biology, physiology, and ecology (Santos et al., 2022), while Berg et al. (2018) expressed that they provide baseline data for studying environmental factors, genetics, and other variables on fish growth and development.

Annona muricata (soursop) also known as Graviola, guanabana, or Brazilian pawpaw is a valuable, medicinal, and edible indigenous fruit tree. It is a lowland tropical, fruit-bearing tree of the family Annonaceae found in the rainforests of Africa, South America, and Southeast Asia (Rady et al., 2018). A. muricata has the largest fruits in the genus. It is astringent and cholagogic in nature (Uno et al., 2017). It aids indigestion. In Nigeria, A. muricata is found in the South, however, it is dominant in the South East and generally found in every house. Minh (2018) reported that A. muricata has large, glossy, dark green leaves (Moghadamtousi et al., 2015), which have edible, green heart-shaped fruits (Coria-Téllez et al., 2016). The leaves (Rady et al., 2018), pericarp (Kuete et al., 2016), fruits (Sun et al., 2016), seeds and roots (Pieme et al., 2014) of A. muricata have been used in traditional medicine. It also has several medicinal uses such as in the management of diabetes and its complications, as an antioxidant and anti-mutagenic agent. Rady et al. (2018) reported that the leaf extract is used in the treatment of cancer and skin infections such as eczema. It is rich in protein, vitamins, minerals, and phytochemicals. The research aimed to expose the growth of the F_1 and F_2 generations whose parents consumed A. muricata as a feed additive.

Materials and Methods

Fish and experimental design

The research took place in the hatchery complex, Department of Fisheries, Modibbo Adama University, Yola, with a latitude of 9°13'48"N and a longitude of 12°27'36"E, from March 21st to May 19th, 2022 and February 12 to April 10 2023. The F_1 and F_2 of C. gariepinus used for the growth assessment were procured from previous breeding exercises, according to Ochokwu et al. (2016). In brief, the C. gariepinus Parents and F, broodstock were fed with diets containing different inclusion levels of Annona muricata (D1 0%, D2 1%, D3 2%, D4 3%, and D5 4% inclusion levels) for 56 days (19 January to 21^{st} March 2022) and F_1 broodstock (12th December 2022 to 11th February 2024). The mean body weight of the parents for both sexes was 550-710 g and the length 41-46.7 cm while the mean body weight of the F₁ was 1400 to 1850g and the length 48.2 to 60.1 cm. At the end of the feeding trial, the female fish were induced with ovulin at 0.5 ml/kg. The latency period lasted for 9 to 12 hours at a temperature of 29°C and 26°C. The eggs were stripped while the males were euthanized with clove oil before incising the abdomen. A 0.2-ml syringe was used to extract out 0.3 ml of the milt to fertilize 1g of the eggs, while the abdomen was stitched back to heal (7 days) before returning to the culture pond. The mixture was activated with 5 ml of saline solution for perfect fertilization and the production of the developed embryo.

Growth parameters

In the first phase (21st March to 19th May 2022), 750 hatchlings (F₁) from the parents-fed Annona muricata with a mean body weight of 0.03g and a length of 0.5cm were stocked in an indoor flow-through fiber pond (1.0 x $1.0 \times 1.0 \text{ m}^{3}$) in triplicate in a completely randomized design while in the second phase from February 12 to April 10 2023, 750 hatchlings (F_2) from the F_1 fed Annona muricata with a mean body weight of 0.05g and a length of 0.7cm were stocked in an indoor flowthrough fiber pond $(1.0 \times 1.0 \times 1.0 \text{ m}^3)$ in triplicate in a completely randomized design. The 3-day-old larvae from both F₁ and F₂ generations were fed *ad libitum* with 0.2mm coppens as a starter feed twice daily, at 7 a.m. and 5 p.m. for 7 days. While 0.3 to 1.0mm were further used based on the weight and length of the fish for 49 days. Every week the weight and length are measured using a sensitive weighing balance and meter rule. The management practices carried out include general cleanliness of the hatchery, maintaining flow-through operation, siphoning of uneaten feeds and debris from the pond water, monitoring the quantity of the feed given and avoidance of overfeeding. It was observed that the uneaten feeds, unhatched eggs, or debris became a medium for fungi growth. The fungi development and growth began 10 to 14 hours after they remained in the culture pond at a water temperature of 27°C. It is essential to convey that 0.2 mm of Coppens feed was used because of its effectiveness, availability, cheapness, and acclaim among the aqua-culturists in Nigeria. The growth in weight and length was monitored weekly.

Statistical analysis

Data collected for growths in weight, length and survival of First and second filial generations were presented in a line graph and histogram using Excel 2013.

Results and Discussion

Results

Growth in weight (g) and length (cm) of Clarias gariepinus f_1 generation

The growth in weight (figure 1) of the *Clarias* gariepinus hatchlings (F_1 generation) shows continuous and exponential growth among the treatments. The initial weight (g) ranged from 0.03 in 0% to 0.07g in 4% inclusions. While the final weight (at 8 weeks) ranged from 30.1g in 0%, to 40.2g in 4% inclusion. The increase in length (figure 2) ranged from 0.3 in 0% to 0.6cm in 4% inclusions, while in the final length, it increased to 12.9 in 0% and 21.6cm in 4% inclusions. The hatchling survival (figure 3) was highest in the 4% inclusions; 94% survived, followed by the 2% inclusions (88%), and the least in the 0% inclusion 53% survived respectively.

Growth in weight (g) and length (cm) of Clarias gariepinus f_2 generation

The growth in weight (g) of *C. gariepinus* second filial generation (F_2) fed for 8 weeks is presented in Figure 4. The initial weight of the hatchlings ranged from 0.04g in Diet 1 to 0.09g in Diet 5 designated as week 1, and in the final weight, the least was 32.6g in Diet 1 and the highest was 49.6g in Diet 5. Figure 5 shows the differences in the length (cm) parameters of the *C. gariepinus* second filial generation (F_2) fed for 8 weeks. The initial length of 0.06cm was the least recorded in Diet 1 the highest was in Diet 5 (0.9cm) and the final length ranged from 13.6cm in Diet 1 and 22.9 in Diet 5 respectively. The values of the survival rate of the F_2 generation are presented in Figure 6. The highest percentage of survival is in Diet 5 (92%), followed by Diet 4 (82%), and the lowest was in Diet 1 (38%).

Water quality parameters of Clarrias gariepinus f_1 and f_2 , fed A. muricata leaf diet

The water quality parameters are presented in Table 1. Temperature ranged from 16 to 29°C across the weeks, water pH ranged from 6.7 to 7.2, dissolved oxygen 5.0 to 5.5mg/l, and ammonia 0.01 to 0.2mg/l. the differences in the temperature range across the weeks were because of climate change.

Discussion

There was an increase in the growth in weight (g) and length (cm) of *C. gariepinus* f_1 and f_2 generation. The 4% inclusion level (Diet 5) performed significantly better than the other fish followed by Diet 4 and the least was in 0% inclusion (Diet 1). The enhanced growth and survival recorded can be inferred from the diet acceptability and environmental balance this is agreed with Afe and Omosowone (2019) who reported an increase in weight and survival of fish when the diet was supplemented with *Acacia auriculiformis* leaf. Subsequently, previous research reported the essential of plant leaves in improving growth, nutrient utilization

and survival of the fish. The same trend was seen in Ochokwu et al. (2020) who observed an increase in the growth and survival of C. gariepinus that was fed with a Telfairia occidentalis leaf diet. In addition, Satimehin and Tiamiyu (2019) observed that the fish that were fed different hydrothermally processed rubber leaves-based diets did better than the fish that consumed the control diet. Sanusi and Bakar (2018) reported that Anona muricata is known for its rich nutrient content, such as vitamins, minerals, and bioactive compounds, some compounds in Anona muricata have been studied for their potential immuno-modulatory effects, with improved immune system of f₂ gives them a better resistance to diseases and stress (Kim et al., 2016), ultimately leading to increased growth and survival. Another factor is digestibility, Anona muricata leaf meal contains some amount of soluble fibre which aids in digestibility leading to better nutrient absorption and utilization (Afzaal et al., 2022). Some compounds in Anona muricata are linked to metabolic effects, including potential impacts on lipid metabolism. Hence changes in their metabolic activities, could trigger growth (Zubaidi et al., 2023). Furthermore, Turner (2009) expatiates epigenetic (correlation between behaviour and environment which trigger a change in the operation of the gene) effect, hence the f_1 generation's exposure to Anona muricata induced epigenetic changes that were passed on to the F₂ generation. Epigenetic modifications can affect gene expression and potentially influence growth (Handy et al., 2011). Also, interactions with Microbiota and the consumption of some plant leaves can influence the gut microbiota of fish. A balanced and beneficial gut microbiota can enhance nutrient absorption and overall health, potentially leading to increased growth (Wang et al., 2021). If the f_1 generation consist of fish with naturally higher growth potential and was selectively bred, the improved growth in the f_2 generation might be due to genetic factors (Afzaal et al., 2022). Subsequently, the f_2 generation from the previous f_1 parents that were fed with A. muricata demonstrated a high survival rate when contrasted with the control (0% inclusion). It could be inferred that at 8 months the fish that did not consume a. muricata were not fully matured for breeding. These are some of the major factors that influence the growth and survival of the hatchlings. The reduced growth recorded in the f, is a result of the low temperature of 18°C during the breeding and rearing period another factor is the stocking density, this concurs with Okunsebor et al. (2015) who established that temperature can affect the hatchability and growth of C. gariepinus hatchlings, furthermore, he reported that the fish under 28°C temperature performed better than the lower temperature.

Conclusion

Including *A. muricata* leaf in the diet of *C. gariepinus* parentss and F_1 significantly improved the growth and survival of the F_1 and F_2 hatchlings. The parentss that consumed 4% inclusion of *A. muricata* significantly produced hatchlings with higher growth rates and survival. It can be inferred that the inclusion of *A*.

muricata in the diet of *C. gariepinus* stimulates the growth of the subsequent generations. In addition, growth parameters are critical indicators of the health, productivity, feed acceptability, utilization and sustainability of fish populations, influencing various aspects of fisheries management, aquaculture, and ecological research. Tracking these parameters helps ensure the responsible stewardship of aquatic resources for future generations. It also revealed the significance of plant additives, inclusion in the diet of fish and its potency in aquaculture survival and sustainability.

References

- Afe, O. E and Omosowone, O.O. (2019). Growth and feed utilization in *Clarias gariepinus* fingerlings fed on *Acacia auriculiformis* leaf-supplemented diets. *International Journal of Fisheries and A q u a c u l t u r e*, 11(3), 55-61. DOI: 10.5897/IJFA2018.0677
- Afzaal, M., Saeed, F., Asghar, A., Shah, Y.A., Ikram, A., Ateeq, H., Hussain, M., Ofoedu, C.E and Chacha, J.S. (2022). Review Article Nutritional and Therapeutic Potential of Soursop. *Journal of Food Q u a l i t y*, I D 8 8 2 8 3 5 8 , 9 .https://doi.org/10.1155/2022/8828358
- Ali, Z and Bhaskar, S.B. (2017). Basic statistical tools in research and data analysis. *Indian Journal of Anesthesia*. 60(9), 662-669. doi: 10.4103/0019-5049.
- Ayisi, C.L., Zhao, J and Rupia, E.J. (2016). Growth performance, feed utilization, body and fatty acid composition of Nile tilapia (*Oreochromis niloticus*) fed diets containing elevated levels of palm oil, *Aquaculture and Fisheries*, 2(2), 67-77, doi.org/10.1016/j.aaf.2017.02.001.
- Berg, F., Almeland, O.W., Skadal, J., Slotte, A., Andersson, L. and Folkvord, A. (2018) Genetic factors have a major effect on growth, number of vertebrae and otolith shape in Atlantic herring (Clupea harengus). *PLoS One*. 13(1), e0190995. doi: 10.1371/journal.pone.0190995.
- Coria-Téllez, A. V., Montalvo-Gónzalez, E., Yahia, A. V., and Obledo-Vázquez, E. N. (2016) "Annona muricata: A comprehensive review on its traditional medicinal uses, phytochemicals, Pharmacological Activities, Mechanisms of Action and Toxicity. *Arabian Journal of Chemistry*, 11(5), 662-691. doi.org/10.1016/j.arabjc.2016.01.004
- Datta S.N., Kaur, V.I., Dhawan, A and Jassal, G. (2013). Estimating length-weight relationship and condition factor of spotted snakehead *Channa punctata* (Bloch) under different feeding regimes. *Springer plus*. 4(2), 436. doi: 10.1186/2193-1801-2-436.
- Dinh, Q.M., Nguyen, T.H.D., Nguyen, T.T.K., Tran, G.V and Truong, N.T. (2022). Spatiotemporal variations in length-weight relationship, growth pattern and condition factor of *Periophthalmus* variabilis Eggert, 1935 in Vietnamese Mekong Delta. *Peer Journal*. 11(10), e12798. doi: 10.7717/peerj.12798.
- Fogarty, M.J and Collie, J.S. (2019). Fisheries

Overview, Editor(s): J. Kirk Cochran, Henry J. Bokuniewicz, Patricia L. Yager, *Encyclopedia of Ocean Sciences* (Third Edition), Academic Press, 2019, 307-312Pp, doi.org/10.1016/B978-0-12-409548-9.10781-X.

- Griffen, B.D and Drake, J.M. (2008). Effects of habitat quality and size on extinction in experimental populations. *Proceedings of Biological Sciences*. 7, 2 7 5 (1648): 2 2 5 1 - 2 2 5 6. doi: 10.1098/rspb.2008.0518.
- Handy, D. E., Castro, R and Loscalzo, J. (2011).
 Epigenetic Modifications: Basic Mechanisms and Role in Cardiovascular Disease. *Circulation*, 1 2 3 (1 9), 2 1 4 5 - 2 1 5 6. doi:10.1161/circulationaha.110.956839.
- Jisr, N., Younes, G., Sukhn, C and El-Dakdouki, M.H. (2018). Length-weight relationships and relative condition factor of fish inhabiting the marine area of the Eastern Mediterranean city, Tripoli-Lebanon, *The Egyptian Journal of Aquatic Research*, 44(4), 299-305, doi.org/10.1016/j.ejar.2018.11.004.
- Jobling, M. (2008.). Environmental Factors and Rates of Development and Growth. *Handbook of Fish Biology and Fisheries*, Volume 1, 97–122. doi:10.1002/9780470693803.ch5.
- Kuete, V., Dzotam, J.J., Voukeng, I.K., Fankam, A.G and Efferth, T. (2016). "Cytotoxicity of methanol extracts of Annona muricata, Passiflora edulis and nine other Cameroonian medicinal plants towards multi-factorial drug-resistant cancer cell lines," *Springer Plus*, 5(1), 1666
- Kim, G.T., Tran, N. K. S., Choi, E.H., Song, Y.J., Song, J.H., Shim, S.M and Park, T.S. (2016). Immunomodulatory Efficacy of Standardized Annona muricata (Graviola) Leaf Extract via Activation of Mitogen-Activated Protein Kinase Pathways in RAW 264.7 Macrophages. Evidence-Based Complementary and Alternative Medicine, 1–10. doi:10.1155/2016/2905127
- Minh, N.P. (2018). Optimization of Different Parameters for Dried Soursop Slices. *International Journal of Life Science and Pharmaceutical Research*, 8(4), (L) 26-32. DOI: doi.org/10.22376/ijpbs/lpr.2018.8.4.L26-32
- Moghadamtousi, S., Fadaeinasab, M., Nikzad, S., Mohan, G., Ali, H and Kadir, H. (2015). "Annona muricata (Annonaceae): a review of its traditional uses, isolated acetogenins and biological activities," *International Journal of Molecular Sciences*, 16(7): 15625–15658
- Onyia, L.U., Ochokwu, I.J., Diyaware, M. Y. and Michael, K. G. (2015b). Effects of Azanza garckeana on Egg Quality of African Catfish (Clarias gariepinus, Burchell 1822) Broodstock *International Journal of Fisheries and Aquatic Sciences*, 4(2), 35-39.
- Ochokwu, I.J., Bichi, A.H and Onyia, L.U. (2016). Intra-specific Hybridization between Two Strains of *Clarias gariepinus* from South-West and North-Western Nigeria. *Nigerian Journal of Fisheries and A q u a c u l t u r e*. 4 (1), 34-41. https://www.reserachgate.net/publicati

N / 3 0 6 9 3 9 2 1 6 I n t r a specific_Hybridization_between_two _strains of *C. gariepinus*

- Onyia, L.U., Ochokwu, I.J., and Akume, C.P. (2016) Growth and Survival of Normal Coloured and Albino Clarias gariepinus and their Reciprocal Hybrids. *Nigeria Journal of Fisheries and Aquaculture* 4(1), 22–27
- Ochokwu, I.J., Nwabunike, M. O. and Udeh, G. N. (2019). Evaluation of Milt Quality of Clarias Anguillaris (Linnaeus, 1758) Broodstock Fed Varying Inclusion Levels Of Wild Hibiscus Azanza Garckeana Pulp Meal. *Journal of Aquatic Science*, 3 4 (1): 2 3 3 1, D O I: https://dx.doi.org/10.4314.jas.v34i1.4.
- Ochokwu, I. J., Taiwo, M.A and Bashir, S.Y. (2021). Haematological Indices and Carcass Composition of African Catfish *Clarias gariepinus* (Burchell, 1822) Fingerlings Fed with Fluted Pumpkin Leaf (*Telfairia Occidentalis*) as Feed Additives. *Nigerian Journal of Biotechnology*, 38(1), 83-90, DOI: https://dx.doi.org/10.4314/njb.v38i1.10
- Ochokwu, I. J., Umaru, J., Saidu, K.A. (2020). Growth and Nutrients Utilization of *Clarias gariepinus* Fingerlings (Burchell, 1822) Fed Telfairia Occidentalis Leaf Meal as Feed Additive. *International Journal of Fisheries and Aquaculture Research*, 6(2), 1-12,
- Okunsebor, S. A., Ofojekwu, P. C., Kakwi, D. G., & Audu, B. S. (2015). Effect of Temperature on Fertilization, Hatching and Survival Rates of Heterobranchus bidorsalis Eggs and Hatchlings. *Current Journal of Applied Science and Technology*, 7 (4), 372-376. https://doi.org/10.9734/BJAST/2015/9505
- Pieme, C.A., Kumar, S.G., Dongmo, M.S. (2014) "Antiproliferative activity and induction of apoptosis by *Annona muricata* (Annonaceae) extract on human cancer cells," BMC *Complementary and Alternative Medicine*, 14(1), 516
- Rahman, M.M., Sultana, K.M.N., Rahman, M.A., Sarwar, M.G., Sujana, F.M., Rahman, O., Tariq-Al-Kasif,, H.M.S., Abedin, M.J., Laboni, T.A., Khatun, M.S and Sirajammunira, H.MY. (2023). First report on population dynamics and stock status of *Badis badis* in a wetland ecosystem (NW Bangladesh): Insights from new recorded maximum length. *Heliyon*. 9(12),e22777. doi: 10.1016/j.heliyon.2023.e22777.
- Rady, I., Bloch, M.B., Chamcheu, R.N., Mbeumi, S.B., Anwar, M., Mohamed, H., Babatunde, A.S., Kuiate, J., Noubissi, F.K., El Sayed, K.A., Whitfield, G.K and Chamcheu, J.C. (2018) Anticancer Properties of Graviola (Annona muricata): A Comprehensive Mechanistic Review, *Oxidative Medicine and Cellular Longevity*, 18, 1-39, doi.org/10.1155/2018/1826170

- Singh, A.K and Srivastava, S.C. (2021). Improved feeding strategy to optimize growth and biomass for up-scaling rainbow trout Oncorhynchus mykiss (Walbaum 1792) farming in Himalayan region, *A q u a c u l t u r e*, 5 4 2, 7 3 6 8 5 1, doi.org/10.1016/j.aquaculture.2021.7368
- Santos, R., Peixoto, U.I., Medeiros-Leal, W., Novoa-Pabon, A and Pinho, M. (2022). Growth Parameters and Mortality Rates Estimated for Seven Data-Deficient Fishes from the Azores Based on Length-Frequency Data. *Life (Basel)*. 12(6), 778. doi: 10.3390/life12060778.
- Sanusi, S.B and Bakar, M.F.A. (2018). Soursop—Annona muricata, Editor(s): Sueli Rodrigues, Ebenezer de Oliveira Silva, Edy Sousa de Brito, *Exotic Fruits*, 391-395, doi.org/10.1016/B978-0-12-803138-4.00053-8.
- Satimehin, F.P.D and Tiamiyu, L.O. (2019). Growth responses of Clarias gariepinus fingerlings fed differently boiled periods of rubber (Hevea brasilensis) leaves-based diets (2019). Egyptian Journal of Basic and Applied Sciences, 6(1), 187-194, doi.org/10.1080/2314808X.2019.1693754
- Sun, S., Liu, J., Zhou, N., Zhu, W., Dou, Q.P and Zhou, K, (2016). "Isolation of three new annonaceous acetogenins from Graviola fruit (Annona muricata) and their anti-proliferation on human prostate cancer cell PC-3," Bioorganic & Medicinal Chemistry Letters, 26(17), 4382–4385.
- Turner, B. M. (2009). Epigenetic responses to environmental change and their evolutionary implications. Philosophical Transactions of the Royal Society B: *Biological Sciences*, 364(1534), 3403–3418. doi:10.1098/rstb.2009.0125.
- Uno, U.U, Ogbe, H.O, Okolo, C.M, Ekaluo, U.B, Akwa,
 B.U. (2017). Effect of Soursop (*Annona muricata*l.) Leaf Extract on Sperm Toxicity Induced by Caffeine in Albino Rats. *The Pharmaceutical and Chemical Journal*, 4(1), 82-87
- Wang, M., Zhou, J., Selma-Royo, M., Simal-Gandara, J., Collado, M.C and Barba, F.J. (2021). Potential Benefits of high-added-value compounds from Aquaculture and fish side streams on human gut microbiota, *Trends in Food Science & Technology*, 112, 484-494, doi.org/10.1016/j.tifs.2021.04.017
- Zubaidi, S.N., Nani, H.M., Kamal, M.S.A., Qayyum, T.A., Maarof, S., Afzan, A., Misnan, N.M., Hamezah, H.S., Baharum, S.N and Mediani, A. (2023). *Annona muricata*: Comprehensive Review on the Ethnomedicinal, Phytochemistry, and Pharmacological Aspects Focusing on Antidiabetic Properties. *Life* 13(2), 353. doi: 10.3390/life13020353

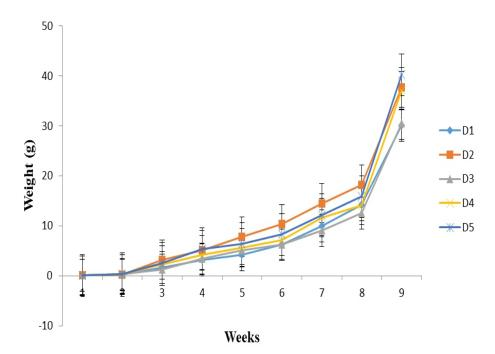


Figure 1: Growth in weight (g) of the f_1 generations

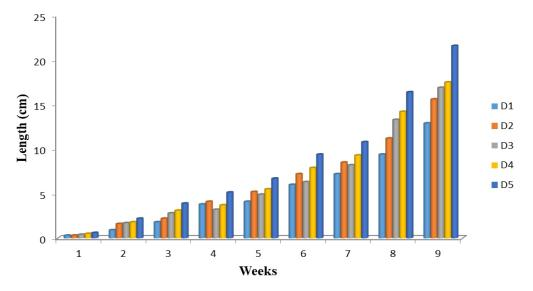


Figure 2: Growth in length (cm) of the f_1 generations

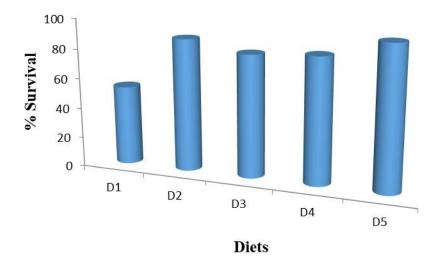


Figure 3: Percentage survival of the f1 generations

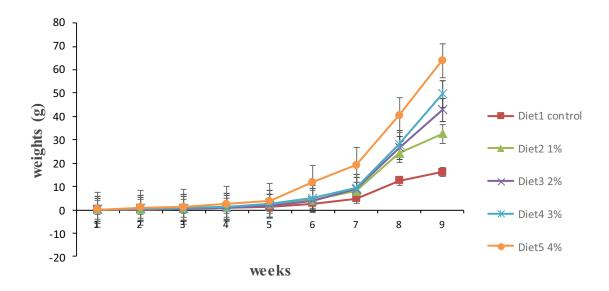
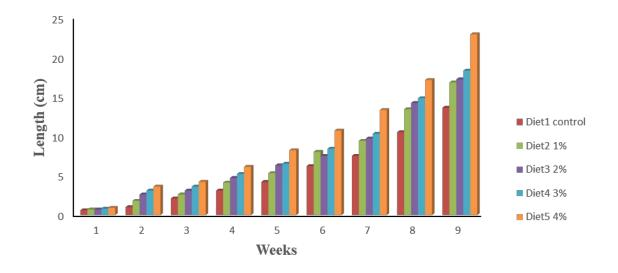
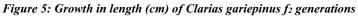


Figure 4: Growth in weight (g) of Clarias gariepinus f₂ generations





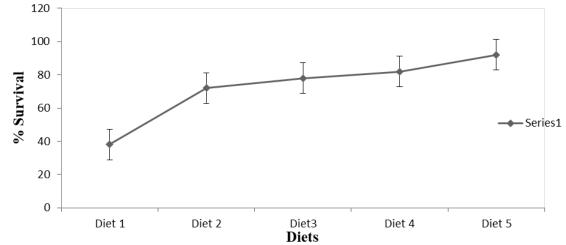


Figure 6: Survival rate of Clarias gariepinus f2 reared for 8 weeks

Table 1: Water Ouality	v Parameters of <i>Clarias</i>	gariepinus Broodstock Fe	ed A. muricata Leaf Meal
Tuble It mutel Quality		Surreptitus Brooustoen re	a miniter town Loui micui

Parameters	Minimum	Maximum	Range
Temperature ⁰ C	16.00	29.00	22.50
pH	6.70	7.20	6.95
Dissolved Oxygen mg/L	5.00	5.50	5.25
Ammonia mg/L	0.01	0.2	0.11
