# Pollen diversity, viability and floral structure of some Musa genotypes

Oselebe, H. O.<sup>1</sup>, Nnamani, C. V.<sup>2</sup> and Ikeh E.<sup>2</sup>

<sup>1</sup> Department of Crop Production & Landscape Management, Ebonyi State University, Abakaliki. <sup>2</sup>Department of Applied Biology, Ebonyi State University, Abakaliki

#### (Received 11:1:2013; Accepted 10:7:14)

## Abstract

This experiment was designed to study the floral structure, pollen morphology and the potential pollen viability of five *Musa* genotypes obtained from the *Musa* field germplasm bank at the Faculty of Agriculture & Natural Resources Management farm, Ebonyi State University, Abakaliki. Palynological investigation was carried out in the Applied Biology Laboratory of the same University. Results indicated significant differences (P < 0.001) in style and anther length among the genotypes. 'Agbagba' (a triploid landrace genotype) had the longest style (4.31±0.046cm) and anther (4.81±0.028 cm) compared with the other genotypes. Palynologically, results from pollen morphology studies indicated significant (P < 0.001) differences among the genotypes for pollen sizes and apertural types. Three different types of pollen were encountered viz, big, moderate and small pollens with corresponding big, moderate and small apertures and pores. The highest value for pore diameter was recorded for FHIA 25 (33.3±1.9 µm). There were apertural differences among the Musa genotypes studied. 'Agbagba' pollen grains were polyporate while others were polycolporate. PITA 14 pollen grains were the most deeply stained and thus most viable compared to the other four genotypes. This genotype could therefore serve as potential male parents in crosses.

**Key words:** *Musa* species, pollen stainability, viability, apertural types, parental crosses **Correspondence:** happinessoselebe@yahoo.com

## Introduction

Plantains and bananas (*Musa* spp) are giant perennial grasses that are cultivated in the tropical and sub-tropical regions of the world where they serve as staple and cash crops. The cultivated varieties are predominantly triploids (2n = 3x = 33) and develop fruits by vegetative parthenocarpy. Few species are diploids or tetraploids. Plantain and banana breeding has attempted to mimic the evolutionary development of the *Musa* species complex (Rowe and Rosales, 1996; Ortiz, 1997) from inter-specific hybridization and polyploidization involving *Musa acuminata* Colla and *M. balbisiana* Colla. Thus, female fertile triploid landraces of plantain (AAB genomes) are crossed to diploid accessions of *M. acuminata* or *M. balbisiana* that are resistant to black Sigatoka. However, genetic improvement within the species has been slow due to limited understanding of the genetic organisation and meiotic behaviour of the species (Ortiz and Vuylsteke, 1996). This is related to sterility due to triploidy, variation in genome size and structure both across and within generations.

Flowering, pollination and fertilization are critical factors that determine fruit set in the plant kingdom. Pollination is largely determined by floral variations. An understanding of the floral characteristics of different *Musa* varieties may be indicative of their behaviour during pollination and fertilization. Several barriers to fertilization, including variability in pollen production, poor or malfunctioning pollen grains, may occur among genotypes. Other factors include both internal and external factors that limit pollen production, viability and germination rate in different crops. For example, low temperature during flowering reduces pollen germination, inhibiting pollen tube growth thereby resulting in poor fertilization and yield (AGP, 2003).

Pollen grains are structures that house the male gametophytes generation of seed plants and are the vehicles through which the microsporangium is carried to the female gamete. The pollen grain has a very complex structure that may be reflective of specific species' functional adaptations. The ability of pollen grains to effect fertilization and hence fruit set is dependent on their viability. Pollen viability is generally

considered to indicate the ability of the pollen grain to perform its function of delivering the sperm cells to the embryo sac following compatible pollination (Shivanna *et al.*, 1991). Apparently, male fertility and viability are measured by pollen stainability and differences in pollen viability among genotypes are largely of genetic origin. Generation of improved genotypes of plantains (*Musa spp* AAB genomic group) and bananas (*Musa spp*, AAA genomic group) depend on identifying triploid female fertile clones and crossing them with male fertile, diploid wild or cultivated accessions.

Broad variation in pollen viability exists among clones within *Musa* species. Generally, diploid *Musa* species produce more viable pollen than tetraploids which, in turn produce more viable pollen than triploids. A mathematical approach to the evaluation of pollen diameter was used (Veronessi *et al.*, 1988; Tondini *et al.*, 1993) in which the diameter of pollen of tetraploids was comparable to 2n pollen diameter of diploids and bigger than n pollen of diploids. Fertility of triploid *Musa* genotypes at EBSU field germplasm may be consequent upon factors identified above. The establishment of a *Musa* breeding scheme in the University would be dependent upon an understanding of the floral characteristics, pollen features and viability of the different genotypes in the field germplasm. The objectives of this study includes the determination of the floral structures of five *Musa* genotypes, and the estimation of the pollen variability and viability of the *Musa* genotypes.

#### Materials and Method

*Experimental Site and Genetic Material:* This study was carried out in the laboratory of the Department of Applied Biology, Faculty of Biological Sciences, Ebonyi State Universality, Abakaliki. The Genetic materials were made up of FHIA 25, Lagos banana (LBN), PITA 14, PITA 17 and 'Agbagba' (a landrace genotype). The polleniferous buds from these genotypes were collected from the Field Germplasm Bank located at the Faculty Farm, Faculty of Agriculture and Natural Resources Management, Ebonyi State University.

Determination of the floral characteristics of five Musa genotypes: Female and male flowers of Musa genotypes were carefully detached from the inflorescence and taken to the laboratory. The stamen and the pistil were carefully cut out with razor blade. The stigma length was measured by carefully placing the measuring rule on the stigma and reading out the value in centimetres. Stigma width was measured horizontally while the style length was measured by placing the rule straight from the lower to the upper part of the style. Anther length was measured carefully by placing the rule vertically on the anther.

*Collection of pollen grains of Musa genotypes:* Polleniferous bud were collected before anthesis, buds were excised from the male flowers between 7:30 and 10:30 am and immediately taken to the laboratory. This was to prevent heat from the sun from drying out the sticky pollen grains. Anthers were teased off from the flower buds into five ml of 70 % alcohol in 25 ml beakers. They were squashed with a glass rod. This process breaks the anthers to release the pollen grains. The solutions were sieved with fine network mesh of wire gauze (sterilized under the Bunsen burner to avoid contaminations). The process removes all the plant tissues. The solutions were then centrifuged at 2000 revolution per minute (RPM) for 5 minutes. They were washed twice with distilled water, centrifuged and then decanted again.

Acetolysis: Pollen precipitates were acetolyzed using a modified acetolysis method involving 9:1 conc. sulphuric acid and acetic anhydride for ten minutes (Erdtman,,1971). They were centrifuged, decanted and washed twice with distilled water. The recovered precipitates were stored in vials with ten drops of glycerin for subsequent light microscopy. Temporary slides were prepared, pollen grains were mounted in glycerin jelly and examined using light Olympus CH Trinocular microscope (LM) fitted with 650 IS Cannon Digital Camera at x 400 and x 100 magnifications.

*Estimation of potential pollen size, variability and viability of Musa genotypes:* Pollen samples were collected from the genotypes between 7:30 and 10:30 am and immediately taken to the laboratory. The pollen grains were manually dislodged from the stamen, spread on a glass slide and stained with acetocarmine with glycerol jelly. The preparation was covered with cover slide and allowed to stand for 24 hours to allow passive uptake of stain. The slide preparations was then observe under bright-field illumination (x 40 magnification) using Leitz Diaplan Binocular Microscope. The diameters of ten randomly selected deeply stained grains were measured with the aid of a graduated eyepiece. The most frequent (n) pollen size, the number of normal or haploid (n), diploid (2n) and giant (4n) pollen grains were recorded per genotype.

*Statistical analysis:* All data collected were analyzed using the general linear model (GLM) procedure in Statistical Analysis System (SAS), SAS Institute (2000), and Version 9. Means separation was done to determine the differences between genotypes for particular traits.

## Results

*Floral structure of Musa genotypes:* Results indicated significant differences (P < 0.001) among the genotypes for style and anther length. No significant differences were observed for stigma length, stigma width and stigmatic area among the genotypes (Table 1). 'Agbagba' had the longest style ( $4.31\pm0.046$  cm) which was significantly different from values recorded for PITA 17, FHIA 25 and LBN. The shortest style which was below the mean value for all the genotypes was recorded for PITA 14, an 11TA hybrid ( $3.82\pm0.033$  cm). Similarly, the longest anther length was recorded for Agbagba ( $4.81\pm0.028$  cm), followed by PITA 17 ( $4.33\pm0.040$  cm). The anther length of FHIA 25, PITA 14 and LBN were statistically the same, lower than the mean value and the values recorded for the other two genotypes.

Pollen morphology of Musa genotypes: Result (Table 2) indicated significant differences among the genotypes for big pollen (P < 0.001), moderate pollen (P < 0.01) and apoporium area (P < 0.001). There were no differences among the genotypes for small pollen diameter and length of polycolporate. 'Agbagba' (a landrace genotype) had the biggest pollen (173.2  $\pm$  3.6 µm) which was significantly different from that of PITA 14, 'Lagos banana' and FHIA 25 (Fig. 1). The smallest pollen was recorded for 'Lagos banana' (54.7  $\pm$  3.3 µm), which was significantly different from values obtained for PITA 17, 'Agbagba', and PITA 14 (Table 3).

Genotype	Stigma Length	Stigma Width	Stigmatic Area	Style Length	Anther Length
Agbagba	$0.41 \pm 0.010$	$0.30 \pm 0.000$	0.12±0.003	$4.31 \pm 0.046$	4.81±0.028
FHIA25	$0.41 \pm 0.010$	0.29±0.018	0.12±0.008	$4.14 \pm 0.031$	$4.11 \pm 0.031$
LBN	$0.41 \pm 0.010$	0.29±0.018	$0.12 \pm 0.008$	$4.14 \pm 0.031$	$4.11 \pm 0.031$
PITA14	$0.41 \pm 0.010$	$0.30 \pm 0.000$	$0.12 \pm 0.003$	$3.82 \pm 0.033$	$4.16 \pm 0.031$
PITA17	$0.41 \pm 0.010$	$0.30 \pm 0.000$	$0.12 \pm 0.003$	$4.20 \pm 0.000$	$4.33 \pm 0.040$
Mean	0.41	0.29	0.12	4.12	4.30

Table 1: Floral Morphology of the five Musa genotypes

Table 2: Analysis of variance results indicating significant differences among the Musa genotypes for some floral traits studied

Source	DF	Big Pollen Diameter	Moderate Pollen. diameter	Small pollen diameter	Apoporum	Length of colporate
Rep	4	872.0	307.3	92.5***	20.4	3148.8
Genotype	4	8217.1***	1841.8**	1195.1	3472.6***	14.2
Error	240	459.9	431.4	100.0	105.2	51.4
R-Sq		0.2	0.1	0.2	0.4	0.7
CV		13.6	34.4	38.9	35.3	15.2

The highest value for apoporium area was recorded for 'Lagos banana' (37.1 $\pm$  1.5 µm). This was significantly different (P < 0.001) from values obtained for PITA 14 and PITA 17, while the lowest value was recorded for 'Agbagba' (16.7 $\pm$  1.0 µm).

Results also indicated that the pollen grains of Lagos banana had apertural type of polycolporate and psilate sculpturing ornamentation with an equatorial shape that was circular (Plate. 2). It had a very thin layer of exine which enclosed the fine elaborate structures on the sexine. The pollen grains of FHIA 25 had polycolporate as its apertural type. The sculpturing type was psilate, and the shape of pollen at equatorial view was circular (Plate 2b). FHIA 25 pollen grains also had two types of apertures as in Lagos banana pollen grains. It had pores that were spheroidal in shape and polycolporate.

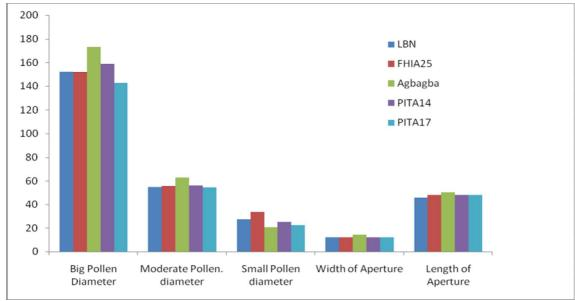


Fig 1: Quantitative data on pollen feature of the five *Musa* genotypes (mean in µm, x 1000).

The pollen grains of PITA 14 had polycolporate apertural type with psilate sculpturing. |Shape of pollen at equatorial view was circular with a very thin exine wall (Plate 2c). The pollen grains of PITA 17 had polycolporate apertural type and psilate sculpturing, while the shape of the pollen at equatorial view was circular. It had very thin exine covered by fine elaborate structures on the sexine. The pollen grains of Agbagba had polyporate apertural type and psilate sculpturing type, while pollen shape at equatorial view was circular with a very thin exine. On the other hand, the pollen grains of Lagos banana, FHIA 25 and PITA 17 were polycolporate, while the pollen grains of PITA 14 and Agbagba were polyporate in nature (Table 4).

	Big Pollen Diameter	Small pollen diameter	Pore diameter	Apoporium	Length of colporate
Agbagba	173.2±3.6	60.7±2.5	20.7±1.2	16.7±1.0	
FHIA25	$151.8 \pm 3.9$	$59.8 \pm 3.0$	$33.3 \pm 1.9$	36.2±1.9	47.8±3.1
LBN	$152.4 \pm 3.1$	$54.7 \pm 3.3$	27.1±1.4	37.1±1.8	45.5±2.3
PITA14	$168.9 \pm 2.4$	$56.2 \pm 3.0$	$26.0 \pm 1.4$	26.2±1.1	22.2±
PITA17	$142.4 \pm 2.0$	70.2±2.7	$22.4 \pm 1.3$	$28.9 \pm 1.1$	47.7±2.1
Mean	157.7	60.3	25.9	29.0	40.8

Table 3: Mean and standard errors for some floral traits of Musa genoty	اممالمنية محمد
I ADIA 3' MAAD ADD STADDARD AFFORS FOR SOMA HORAL ITAILS OF MILISA DADOL	nec chinien

Pollen size variability and viability of Musa genotypes: Results (Table 5) indicated significant differences among the genotypes for number of haploid (n) pollen, diploid (2n) pollen and giant (4n) pollen (P < 0.001). The highest number of haploid (n) pollen was recorded for 'Lagos banana' ( $56.8\pm2.5$ ), was significantly different from values recorded for PITA 17 and PITA 14. 'Agbagba' had the lowest value of 39.8  $\pm 2.3$ . On the other hand, the highest number of diploid (2n) pollen was recorded for 'Agbagba' ( $68.4\pm1.8$ ), which was not significantly different from values recorded for PITA 17, FIHA 25 and PITA 14.

The highest number of gaint (4n) pollen was recorded for Agbagba ( $6.3\pm0.3$ ). This was significantly different (P < 0.05) from values recorded for PITA 17 and PITA 14, but not for 'Lagos banana'. The lowest value was recorded for FHIA 25 ( $3.76\pm0.29$ ). The highest number of unstained or non viable pollen was recorded for FHIA 25 ( $55.6\pm2.7$ ), followed by 'Lagos banana'. The lowest value for this trait was recorded for PITA 14 ( $42.4\pm2.1$ ).

Genotypes	Aperture	N/o Aperture	Shape	Sculpturing	SPPV
Agbagba	Polyporate	Polypantaporate	Spheroidal	Psilate	Circular
LBN	Polycolporate	Polypantocolporate	Spheroidal	Psilate	Circular
FHIA 25	Polycolporate	Polypantocolporate	Spheroidal	Psilate	Circular
PITA 14	Polycolporate	Polypantocolporate	Spheroidal	Psilate	Circular
PITA 17	Polycolporate	Polypantocolporate	Spheroidal	Psilate	Circular

Source	Deeply stained	Not stained	Haploid (n) pollen	Diploid (2n) pollen	Giant (4n) pollen
Rep	1203.3**	1365**	523.60	1876***	13.1**
Genotype	527.26	1189.5**	2180.6***	1310***	61.8***
Error	281.14	323.59	276.54	288.56	4.21
R-Sq	0.09	0.12	0.14	0.15	0.24
CV	25.60	37.24	34.99	26.63	44.59

Table 5: Analysis of variance results indicating significant differences among the Musa genotypes for pollen viability traits studied

Table 6: Mean and standard errors for pollen viability traits of the five Musa genotypes

Genotype	Deeply stained	Not stained	Haploid (n) pollen	Diploid (2n) pollen	Giant (4n) Pollen
Agbagba	65.4±2.5	46.3±2.6	39.8±2.3	68.4±1.8	6.3±0.3
LBN	61.8±2.2	$49.8 \pm 2.7$	56.8±2.5	$55.0 \pm 3.9$	5.3±0.3
FHIA25	66.0±2.4	$55.6 \pm 2.7$	50.4±2.3	65.2±2.0	3.8±0.3
PITA14	$70.6 \pm 2.3$	$42.4 \pm 2.1$	43.6±2.5	$64.4 \pm 2.2$	4.8±1.0
PITA17	63.8±2.7	$47.4 \pm 2.8$	47.6±2.3	65.6±2.1	4.0±0.3
Mean	65.5	48.3	47.6	63.7	4.8

## Discussion

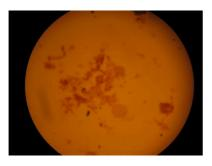
The floral parts of *Musa* genotypes comprise the female and male flowers. According to Simmonds (1953, 1959), male and female flowers are morphologically indistinguishable. The flowers have five stamens, a three-lobed stigma and a style. The five stamens in male flowers carries the sticky pollen grains, but is reduced to stameniode in female flowers. The colour of the flowers and the sticky nature of the pollen grains attract both insect and animal pollinators.

The pollen morphology of the five *Musa* genotypes included in this study was similar except for their apertural types. The close similarity between the pollen morphology of different *Musa* genotypes had been reported by Dafni (2000). Our studies showed that 'Lagos banana', FHIA 25 and PITA 17 had polycolporate pollen grains while PITA 14 and 'Agbagba' had polyporate pollen grains. The presence of polyporate aperture in PITA 14 and 'Agbagba'suggested a higher level of specialization in these species. This observation corroborates an earlier report by Dessein *et al.*, (2005) which noted that the number of apertures were positively correlated with pollen size, since the larger the pollen grain, the larger the surface area where the colpi may be initiated. The report further stressed that more apertures may facilitate higher germination of pollen tube on the stigma and that a possible explanation may be found in the harmomegathy function of the colpi, a process by which the pollen and spores change in shape, to accommodate variations in the volume of the cytoplasm caused by the changes in dehydration. The study concluded that a larger volume requires more apertures to carry out this function.

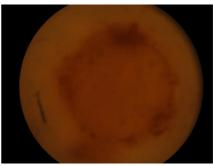
The pollen grains of the five *Musa* genotypes were circular in shape with a very thin exine. According to Oke *et al.*, (1998), exine is composed of sporopollenin which is chemically stable and resistant to all kinds of environmental damage. Among the five *Musa* genotypes, PITA 14 pollen grains were the most viable pollen grains because they had the highest number of deeply stained pollen. As stated by Fortescue and Turner (2004), diploid *Musa* species produce more viable pollens than tetraploids which in turn produce more viable pollens than triploids. There was also a close range of values for semi viable and dead pollen. Fortescue and Turner (2004), however, reported that viability is only measured in terms of the presence of vital features such as an intact plasma membrane or positive esterase activity. Yaegaki *et al.*, (2002) on the other hand proved that temperature of experiment and time of collection of sample can also lead to death of some pollen and lead to their semi viability.

The results obtained in this study are important for improving our understanding in *Musa* reproductive biology. The differences observed from the length, breath and nature of the style and anther was significant among the various genotypes. The level of stainability of the pollen grains of the genotypes is also indicative of their viability. For this trait, the Agbagba variant used in this study will be further

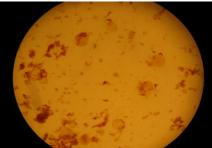
investigated as possible candidate for breeding programs aimed at improving landrace plantain genotypes since it showed higher level of stainability and thus viability.





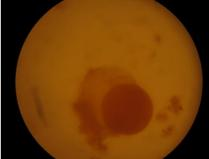


a) Pollen grain of FHIA 25

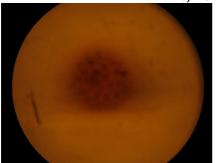


b) Pollen grains of 'Lagos Banana'





c) Pollen grains of PITA 14





d) Pollen grains of PITA 17 Figure 2: Sizes of the pollen grains of five Musa genotypes studied

## References

Angiosperm Phylogeny Group (2003). As update of the Angiosperm Phylogeny Group Classification for the Orders and Families of Flowering plants, APG II. Bot. J. Linnaean Soc.. 141: 399 – 436.

Dafni A.D.F (2000). Pollen viability and longevity; practical, ecological and evolutionary implications. Systematics and Evolution. 222: 113-132.

Dessein, S., Harwood, R., Smmets, E. and Robbrecht, E. (2005). Pollen of the Spermacoceae (Rubiaceae) Species from the Northern Territory of Australia: morphology and taxonomic significance. Aust. Syst. Bot., 18: 367-382.

Fortescue J.A, Tuner D.W (2004). Pollen fertility in Musa: Viability in cultivar grown in southern Australia. Aust. J. Agric. Res. **55**:1085-1081.

Oke O. L, Redhead J, Hussain M.A (1998). Roots, tuber, plantains and bananas in human nutrition. Rome, Italy. Food and Agriculture organization of the United Nations (FAO) and the information Network on post-Harvest operations (INPHO) **PP**.198

Ortiz, R. 1997. Occurrence and inheritance of 2n pollen in *Musa*. Annals of Bot. 79:449-453.

Ortiz, R and D. Vuysteke, 1996. Recent advances in *Musa* genetics, breeding and biotechnology. Plant Breed Abs 66: 1355-1363.

Osuji J.O, Harrison G, Crouch J, Heslop Harrison J.S (1997). Identification of the genomic Constitution of Musa L. Lines (bananas). Plantains and hybrids) using molecular cytogenetics. Annals of Bot. **80**: 787-793.

Rowe, P. and F. E. Rosales, 1996. Bananas and plantains In: *Fruit breeding*. Vol. 1: Tree and Tropical Fruits. Janick, J.and Moore, J. (Eds), pp. 167-211. John Wiley, New York.

SAS Institute Inc. (2000). SAS/STAT users' guide version 8, SAS Institute Inc. Carry, North Carolina, U.S.A.

Shivanna K. R.H.F, Linskens M. Cresti (1991). Pollen viability and pollen vigor. Theor. and Appl. Genet 81. 38-42.

Simmonds N. W (1953). The development of the banana fruit. J. Exp. Bot. .4: 87-105.

Simmonds N.W (1959a) Banana Longmans, Green & co., London, UK.

Tondini, F., S. Tavoletti, A. Mariani and F. Veronesi, 1993. A statistical approach to estimate the frequency of n, 2n and 4n pollen grains in diploid alfalfa. *Euphytica* 69: 109-114.

Veronesi, F., A. Mariani and S. Tavoletti, 1988. Screening for 2n gamete producers in diploid species of the genus Medicago. *Genet Agr.* 42:187-200.