ESTIMATION OF HUMAN HEALTH RISK FROM EXPOSURE TO POLYCYCLIC AROMATIC HYDROCARBONS (PAHs) THROUGH DIETARY INTAKE OF FISH AND SHELLFISH FROM COAL BEACH, BONNY RIVER, SOUTHERN NIGERIA

Isioma Tongo^{1*} and Emamoke Edith Etor²

^{1,2}Laboratory of Ecotoxicology and Environmental Forensics, Department of Animal and Environmental Biology, Faculty of Life Sciences, University of Benin, Nigeria *Corresponding Author-<u>isioma.tongo@uniben.edu</u>

Received: 08-07-19 *Accepted:* 29-07-19

ABSTRACT

Dietary intake is one of the major human exposure pathways to PAHs. Consequently, the objective of the study was to estimate possible human health risk from consumption associated with PAHs concentrations in fish (Mullet fish-Mugil cephalus) and shellfish (Tiger prawn-Penaeus monodon and crab-Uca tangeri) samples, from Coal Beach, a landing site for fish catch along Bonny River, Southern Nigeria. Fish samples were observed to record the highest total mean PAH concentration of 0.126 mg/kg with total carcinogenic PAHs accounting for 47.3% of the total PAHs The highest average concentration of 0.060, 0.033 and 0.021 mg/kg was observed for benzo(a)anthracene in fish, prawn and crab respectively. Consumption of fish contributed to the highest intake of PAHs with carcinogenic PAHs in all the species analysed were however observed to be lower than the reference dose (RfD) indicating low risk through consumption. However, further risk assessment using individual carcinogenic potencies, revealed that individual carcinogenic potencies for benzo(a)anthracene and benzo(a)pyrene in fish and shellfish exceeded the guideline screening value for human consumption indicating a high potential for carcinogenic risk.

Keywords: PAHs, Fish, Shellfish, Health risk

INTRODUCTION

Fish, seafood products, meat and dairy products make up more than 90% of the daily intake of food for the general population (Lee and Shim, 2007) Fish and shellfish are traditionally important in diet as they constitutes an important source of proteins, minerals, and vitamins (Lee and Shim, 2007; Kris-Etherton *et al.*, 2002). These aquatic organisms are however vulnerably exposed to toxic chemicals released from industrial, agricultural and municipal sources (Copat *et al.*, 2013).

Many of these chemicals, which most times are carcinogenic accumulate by binding to fatty tissues or muscle tissues of these organisms (Copat *et al.*, 2013). One of such contaminants fish and shellfish are exposed to, are Polycyclic Aromatic Hydrocarbons (PAHs). It is a large heterogeneous group of organic contaminants that are persistent with a wide range of distribution in various environmental media (Wu *et al.*, 2012). They are important components of crude oil and have been reported in areas of crude oil spills (Awajiusuk, 2015). The Bonny River 20

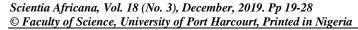
is one of such rivers affected by oil spills (Awajiusuk, 2015). It is a terminal for crude oil export through a network of pipelines covering 7,000 kilometers (Awajiusuk, 2015). Along the Bonny river, is the presence of oil and gas industries with their coherent gas flaring sites. The Coal Beach community is a landing site for all boats coming into Bonny from Port Harcourt and also a landing sites for boats from the surrounding villages of Bonny Local Government Area, consequently a major landing site for fish catch along Bonny River. This area is affected by most of these spills. A mobile Nigeria National Petroleum Corporation (NNPC) filling station, the only filling station which supplies maritime transport fuel is located along the coast of Coal beach and forms a potential source of PAHs to the Bonny River.

PAHs found in crude oil have the potential to accumulate in fish and crustaceans, such as shrimps, prawns, and crabs (Law *et al.*, 2002) and can subsequently result in potential health risk through ingestion of contaminated seafood (Yender *et al.*, 2002). PAHs have been reported in different environmental media including fish and shellfish in this region (Nkpaa, *et al.*, 2013; Nwaichia and Ntorgbob, 2016).However, only a few reports exist on the human health risk associated with dietary intake of PAHcontaminated fish and shellfish from Bonny River. The study was therefore carried out to estimate possible human health risk from consumption associated with PAHs concentrations in fish (Mullet fish, *Mugil cephalus*) and shellfish (Tiger prawn, *Penaeus monodon* and crab, *Uca tangeri*) samples, from Coal Beach, a fishing area along Bonny River, Southern Nigeria and a fish landing site affected by oil and gas exploration activities.

MATERIALS AND METHODS

Study area

The Bonny River (4° 26' 0" N and 7° 10' 0" E) is an estuary on the coast of Rivers State, Southern Nigeria that drains the River Niger. The River is a terminal for crude oil export and along its coast are three oil and gas exploration companies (Shell Nigeria, Mobil producing and Nigeria Liquefied Natural Gas (NLNG) (Figure 1). There is also an awareness of illegal bunkering activities by militants. Coal Beach (4º 27' 24.104"N and 7⁰ 10' 35.935"E) is the commercial nerve center of Bonny town hosting major economic activities. It is a landing site for fishermen who have ready buyers for their fish catch. It is located North East of NLNG export site. In addition, there is an abattoir situated about 500m from the Coal beach jetty where waste is emptied directly into the Bonny River (Figure 1).



ISSN 1118 – 1931

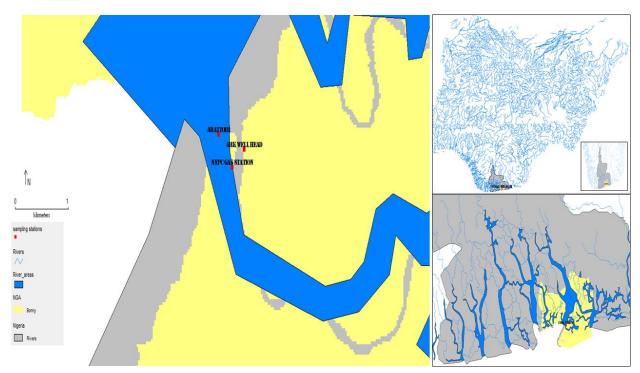


Figure 1: Map of Bonny River, showing Coal Beach with Sampling Stations

Sample Collection

Mullet fish (*Mugil cephalus*), Tiger prawn (*Penaeus monodon*) and crab (*Uca tangeri*) samples were purchased from local fishermen at sampling locations. All samples were weighed (g), washed, wrapped in aluminum foil, labeled and transported on ice to the laboratory. They were refrigerated at 4 °C until extraction (Ezemonye *et al.*, 2008).

Analytical procedures

The whole samples of biota were analyzed for PAHs. Analytical procedures for PAHs used in this study are described in details (USEPA, 1986). previously Frozen composite whole-body tissue was inserted into a homogenizer cup and 100 ml of was added. Samples were acetone homogenized for 20 minutes at 100 rpm and mixed further with 5g of anhydrous sodium sulphate. Extraction was done using soxhlet extraction for approximately 5 hours using

dichloromethane and n-hexane mixture. The resulting solvent was eluted with 50 ml n-hexane solvent, evaporated again until 1 -3 ml. Determination of PAHs in the biota was carried out following standard procedures using Gas chromatography (GC, Hewlett-Packard HP-5890 Series II *with* flame ionization detection (*GC-FID*)).

Human Health Risk Assessment

Human health risk assessment was carried out to estimate the probability of adverse health effects in humans as a result of exposure to PAHs through consumption of contaminated fish. All calculations were done based on USEPA standards ((USEPA, 1996)). The assessment was carried out for adults (70kg) for both non-carcinogenic and carcinogenic health risk. The description and values of the parameters used for the various calculations are presented in Table I. Isioma T. and Emamoke E. E.: Estimation of Human Health Risk from Exposure to Polycyclic Aromatic Hydrocarbons...

Parameters	Unit	Value	Reference			
Mean concentration of PAHs	mg/kg-fish,	Table 2	Table 2			
	Prawn, and Crab					
Reference Dose (<i>RfD</i>)	mg/kg/day	Table 2	USEPA (1993).			
Fish/Crustacean ingestion rate	Kg/capita/day	0.85(Marine Fish)	FAO (2014).			
(IFR)		0.33 (Crustaceans)				
Exposure Duration (ED)	years	70	Qu et al., (2015).			
Exposure Frequency (<i>EF</i>) Days/year		365	Qu et al., (2015).			
Adult body weight (BW)	kg	70	Tongo et al., (2017)			
Average life span (ATn)	days	25550	Papadakis et al.,			
			(2015)			
Carcinogenic potency of	mg/kg/day	7.3	Qu et al., (2015).			
benzo[a]pyrene (Q)						
Oral Slope Factor (SF)	mg/kg/day	USEPA (2005)	USEPA (2005)			
Toxicity equivalence factor	No Unit	Nisbet and LaGoy,	Nisbet and LaGoy,			
(TEFi)		(1992).	(1992).			

Table 1: Parameters used for estimating exposure assessment through Fish
Consumption

Estimated daily intake (EDI)

The estimated daily intake (EDI) (mg/kg/day) of PAHs in fish, prawn and crab samples were estimated using Equation 1.

Estimated Daily Intake (EDI) =
$$\frac{Cf \ X \ IFR}{BW}$$
 Equation 1

Assessment of non-carcinogenic and carcinogenic health risks

Assessment of non-carcinogenic and carcinogenic health risks was achieved by estimating the hazard quotient (HQ) and hazard index (HI), while the carcinogenic potency of individual PAHs and Excess Cancer Risk (ECR) were used specifically to further estimate carcinogenic health risk. The HQ for non-carcinogenic risks from exposure to PAHs was calculated by dividing the EDI by reference dose (RfD) (Equation 2), while the HQ for carcinogenic risks was estimated using Equation 3.

Hazard Quotient (HQ Non-carcinogenic) =
$$\frac{EDI}{RfD}$$
Equation 2Hazard Quotient (HQ Carcinogenic) = EDI X SFEquation 3

The hazard index, which estimates the total risk from multiple contaminant pathways, was obtained by summing the HQ of the contaminant pathway (Equation 4). Risk was evaluated for both non-carcinogenic and carcinogenic risks. Values of HQ and HI of contaminants under one (1) are considered as safe (USEPA, 1986).

$$HI = \sum_{i=1}^{n} HQi \qquad Equation 4$$

The carcinogenic potency of individual PAHs was determined as the product of the concentration of individual PAH congeners and their toxicity equivalency factor (TEF) (Equation 5), while ECR was estimated using Equation 6.

Excess Cancer Risk (ECR) =
$$\frac{\sum Q X B(A) P t eq X IFR X ED}{BW X ATn}$$
 Equation 6

Where

Q = Carcinogenic potency of benzo[a]pyrene (mg/kg/day) (Table 1) B(A)Pteq = Carcinogenic potencies for PAHs IFR = Fish/Crustacean ingestion rate (Kg/capita/day) (Table 1) ED = Exposure Duration (Years) (Table 1) BW = Adult body weight (Kg) (Table 1)ATn = Average life span (Days) (Table 1)

RESULTS

PAHs levels in Fish, Prawn, and Crab

Results of PAH congeners in fish and shellfish samples from Coal beach, Bonny River, Southern Nigeria is presented in Table 2.

Mean concentration of total PAHs was higher in fish (0.126 mg/kg) than prawn and crab (Table 2), however, concentrations were not significantly different between the species (p>0.05, F= 0.47). For individual concentrations of PAHs. benzo(a)anthracene was the most dominant congener in fish and prawn samples (Table 2) with mean concentrations of 0.060 ± 0.06 and 0.033 ± 0.03 mg/kg (Table 2), accounting for 47% and 40% of the total PAHs in fish and prawn respectively. concentrations However. were not statistically significant between the congeners. Phenanthrene was the most dominant congener in crab with a mean concentration of 0.022 ± 0.025 mg/kg and a percentage contribution of 35% (Figure 2). However, Phenanthrene concentrations in crab were not significantly higher than the other congeners (p>0.05).

Mean concentrations for total carcinogenic PAHs (sum of BaA, Chr, BkFL, BaP, BbFL, Ind, DBA, BP) accounted for 47%, 35% and 38% of the total PAHs in fish, prawn and crab respectively (Table 2). Total mean carcinogenic PAH concentrations were higher in fish (0.060 mg/kg) than prawn and crab, but differences in concentrations were not statistically significant between the species (p>0.05, F= 0.19).

		Fish	Prawn	Crab	
PAHs (mg/kg)		Mean±SD	Mean±SD	Mean±SD	
Naphthalene	NaP	0±0	0.006±0.011	0±0	
Acenaphthylene	AcPY	0.013± 0.016	0.029±0.057	0±0	
Acenaphthene	AcP	0.027±0.035	0±0	0.003±0.003	
Fluorene	Flu	0.005±0.006	0±0	0.009±0.014	
Phenanthrene	Phe	0.013±0.015	0.008±0.017	0.022±0.041	
Anthracene	Ant	0.006±0.010	0.001±0.002	0.004±0.005	
Fluoranthene	FL	0.003±0.006	0.001±0.002	0.001±0.002	
Pyrene	Pyr	0±0	0.009±0.019	0±0	
Benzo(a)anthracene	BaA	0.060±0.060	0.033±0.030	0.021±0.025	
Chrysene	Chr	0±0	0±0	0±0	
Benzo(k)fluoranthrene	BkFL	0±0	0±0	0±0	
Benzo(a)pyrene	BaP	0±0	0.004±0.008	0.003±0.006	
Benzo(b)fluoranthrene	BbFL	0±0	0±0	0±0	
Indeno(1,2,3)pyrene	Ind	0±0	0±0	0±0	
Dibenzo(a,h)anthracene	DBA	0±0	0±0	0±0	
Benzo(g,h,i,)perylene	BP	0±0	0±0	0±0	
TOTAL PAH	∑PAH	0.126±0.104	0.083±0.110	0.063±0.081	
Total Carcinogenic PAHs	ΣСРАН	0.060±0.060	0.029±0.036	0.024±0.028	

 Table 2: Mean concentration of PAHs in Fish and Shellfish from Coal Beach, Bonny,

 Nigeria

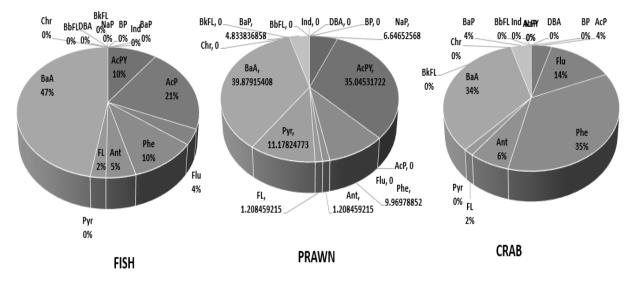


Figure 2: Mean percentage composition of PAHs in biota from Coal Beach, Bonny, Nigeria

The PAH composition pattern by ring type showed a considerable predominance of the threering and four-ring type PAHs (Figure 3).

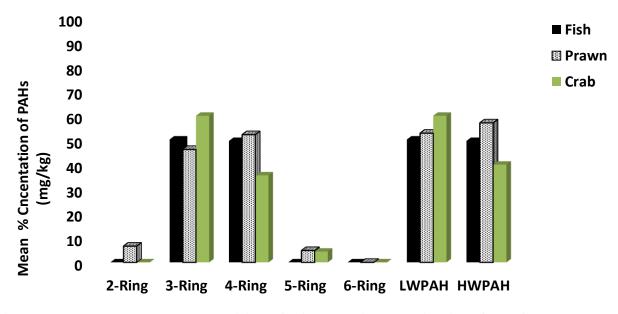


Figure 3: Mean percentage composition of PAHs by ring-type in biota from Coal Beach, Bonny, Nigeria

The mean percentage concentration of the lower molecular weight PAHs (LWPAHs) (two to three rings) was higher than the higher molecular weight PAHs (HWPAHs) (four to six rings) in fish and crab accounting for 50% and 60% respectively of the total PAH, while for prawn the mean percentage concentration of the HWPAHs was higher than the LWPAH accounting for 57% of the total PAHs in fish (Figure 3). Differences in concentrations between the HWPAH and LWPAH PAHs among the species were however not statistically significant (p>0.05).

Human Health Risk Assessment of PAHs levels in Fish, Prawn, and Crab

For risk assessment, dietary exposure to PAHs, the non-carcinogenic and carcinogenic risks were estimated. Daily dietary intake of PAHs (mg/kg body weight/day) through fish and shellfish consumption for an adult (70kg) is shown in Table 3. EDI values (mg/kg body weight/day) ranged from 0 to 0.0002 (prawn), 0 to 0.0007 (fish) and 0 to 0.0001(crab) with consumption of fish contributing to the highest intake of PAHs. EDI values for Carcinogenic PAHs accounted for 47%, 35% and 38% in fish, prawns, and crabs respectively.

DISCUSSION

Pollutant levels in fish and shellfish depend principally on environmental concentrations and on the physiology and ecological characteristics of the species (Meador et al., 1995).PAH concentrations samples were higher in fish than concentrations in prawn and crab. The observed high concentrations are not consistent with the fact that fishes are known to metabolise PAH (Law et al., 2002; Di Giulio and Hinton, 2016), and crustaceans are especially likely to be contaminated because of reduced rates of biological clearance of PAHs in these species. Nonetheless, studies have reported

Isioma T. and Emamoke E. E.: Estimation of Human Health Risk from Exposure to Polycyclic Aromatic Hydrocarbons...

the accumulation of PAHs in fish (Nkpaa, *et al.*, 2013; Zhang *et al.*, 2004) and this could explain the reason for the higher concentrations of PAHs in fish compared to prawn and crab.

For risk assessment, the estimated daily intake of PAHs in all the species analysed was however observed to be lower than the reference dose (RfD) indicating low risk through consumption. The average HQs and HIs for PAHs in fish and shellfish samples for non-carcinogenic and carcinogenic health risk also showed no potential negative health effect to consumers as values were below 1.

The potency of PAHs in fish and shellfish to cause carcinogenic health risk was evaluated using individual carcinogenic potencies for PAHs. Benzo(a)anthracene had the highest carcinogenic potency (mg/kg) in prawn (0.004) and crab (0.003) while Benzo(a)pyrene had the highest carcinogenic potency (mg/kg) in fish (0.006)(Table 3). Results for individual carcinogenic potencies for benzo(a)anthracene and benzo(a)pyrene in fish and shellfish showed values exceeding the guideline screening value of 0.67 ng/g wet wt (USEPA, 2000), for human consumption indicating high potential carcinogenic risk.

In addition, results of the estimated excess cancer risk (ECR) from lifetime exposure to fish shellfish PAHs through and consumption showed ECR value for Benzo(a)anthracene in fish (Table 3) exceeding the threshold value of 1×10^{-6} set by USEPA (Ding et al., 2012) indicating lifetime that exposure to benzo(a)anthracene through fish consumption would result in cancer risk.

 Table 3: Estimated daily intake, Non-Carcinogenic and Carcinogenic Risk of PAHs for adult (70-kg body weight) from consumption of fish and shellfish

	Prawn					Fish					Crab				
PAH ₈	EDI		HQ Carcinogenic	B(A)Pteq	ECR	EDI	HQ(Non- carcinogenic	HQ)Carcinogenic	B(A)Pteq	ECR	EDI	HQ(Non- carcinogenic)	HQ Carcinogenic	B(A)Pteq	ECR
NaP	2.59286E-05	0.001296429	NA	0.0000055	5.18571E-10	0	0	NA	0	0	0	0	NA	0	0
AcPY	0.000136714	0.034178571	NA	0.000029	2.73429E-09	0.000154821	0.038705	NA	0.00001275	3.09643E-09	0	0	NA	0	0
AcP	0	NA	NA	0	0	0.000327857	NA	NA	0.000027	6.55714E-09	1.29643E-05	NA	NA	0.00000275	2.59286E-10
Flu	0	0	NA	0	0	5.76786E-05	0.000961	NA	0.00000475	1.15357E-09	0.00004125	0.000688	NA	0.00000875	8.25E-10
Phe	3.88929E-05	0.000972321	NA	0.00000825	7.77857E-10	0.000160893	0.004022	NA	0.00001325	3.21786E-09	0.000103714	0.002593	NA	0.000022	2.07429E-09
Ant	4.71429E-06	NA	NA	0.00001	9.42857E-10	6.98214E-05	NA	NA	0.0000575	1.39643E-08	1.88571E-05	NA	NA	0.00004	3.77143E-09
FL	4.71429E-06	1.57143E-05	NA	0.000001	9.42857E-11	3.64286E-05	0.000121	NA	0.000003	7.28571E-10	4.71429E-06	1.57E-05	NA	0.000001	9.42857E-11
Pyr	4.36071E-05	0.001090179	NA	0.00000925	8.72143E-10	0	0	NA	0	0	0	0	NA	0	0
BaA	0.000155571	0.005185714	NA	0.0033	3.11143E-07	0.000725536	0.024185	NA	0.005975	1.45107E-06	0.000100179	0.003339	NA	0.002125	2.00357E-07
Chr	0	NA	0	0	0	0	NA	0	0	0	0	NA	0	0	0
BkFL	0	NA	0	0	0	0	NA	0	0	0	0	NA	0	0	0
BaP	1.88571E-05	NA	1.37657E-07	0.004	3.77143E-07	0	NA	0	0	0	1.29643E-05	NA	9.46393E-08	0.00275	2.59286E-07
BbFL	0	NA	0	0	0	0	NA	0	0	0	0	NA	0	0	0
Ind	0	NA	0	0	0	0	NA	0	0	0	0	NA	0	0	0
DBA	0	NA	0	0	0	0	NA	0	0	0	0	NA	0	0	0
BP	0	NA	0	0	NA	0	NA	0	0	0	0	NA	0	0	0
		HI=0.043	HI=1.377E-07				HI=0.068	HI=0				HI=0.007	HI=9E-08		

*NA-NotAvailable

CONCLUSION

The present study showed varying levels of PAHs in <u>fish and shellfish</u> from Coal Beach in Bonny along the Bonny Estuary with high potential for carcinogenic risk in humans from fish consumption. The study, therefore, provides reasonable evidence of the need to fully evaluate the risks of PAHs in fish and shellfish from fishing sites affected by oil and gas exploration activities to safeguard the health of consumers.

REFERENCES

- Awajiusuk, F. J. (2015). Aquatic pollution in the Niger Delta: An ethical appraisal. Journal of Nigeria Environmental Society, 9 (1): 63 – 72.
- Copat, C., Conti, G. O., Signorelli, C., Marmiroli, S., Sciacca, S., Vinceti, M., and Ferrante, M. (2013). Risk Assessment for Metals and PAHs by Mediterranean Seafood. *Food and Nutrition Sciences*, 4: 10-13.
- Di Giulio, R., and Hinton, D. (Eds.) (2016). The Toxicology of Fishes, CRC Press, New York, pp. 883–885.
- Ding, C., Ni, H. and Zeng, H. (2012). Parent and halogenated polycyclic aromatic hydrocarbons in rice and implications for human health in China. *Environmental Pollution*, 168: 80-86.
- Ezemonye, L., Ikpesu, T., and Tongo, I. (2008). Distribution of lindane in water, sediment, and fish from the Warri River of the Niger Delta, Nigeria. Archives of Industrial Hygiene and Toxicology, 59, 261– 270.
- Food Agriculture Organization (FAO) (2014). Fishery and aquaculture statistics 2014. Statistics and Information Service of the Fisheries and Aquaculture Department/Service.

2014, p. xvii. FAO, Rome, Roma. http://www.fao.org/3/a-i5716t.pdf.

- Kris-Etherton, P. M., Harris, W.S. and Appel, L.J. (2002). For the Nutrition Committee AHA scientific statement 2002 Fish consumption, fish oil omega-3 fatty acids and cardiovascular disease. *Circulation*, 106: 2747–2757.
- Law, R. J., Kelly, C., Baker., K., Jones, J., Mcintosh, A. D. and Moffat, C. F. (2002). Toxic equivalency factors for PAH and their applicability in shellfish pollution monitoring studies. *Journal of Environmental Monitoring*, 4:383–388.
- Lee, B. M. and Shim, G. A. (2007). Dietary Exposure Estimation of Benzo[a]pyrene and Cancer Risk Assessment. Journal of Toxicology and Environmental Health, Part A. 70: 1391–1394.
- Meador, J. P., Stein, J. E., Reichert, W. L., and Varanasi, U. (1995). Bioaccumulation of polycyclic aromatic hydrocarbons by marine organisms. *Rev. Environ. Contam. Toxicol.* 143:79–165.
- Nisbet, I. and LaGoy, P. (1992). Toxic equivalency factors (TEFs) for polycyclic aromatic hydrocarbons (PAHs). Regulatory Toxicology and Pharmacology, 16: 290–300.
- Nkpaa, K. W., Essien, K. B. and Wegwu,
 M. O. (2013). Evaluation of Polycyclic Aromatic Hydrocarbon (PAH) concentrations in Crabs and Shrimps from Crude Oil Polluted Waters of Ogoniland in Rivers State, Nigeria. *IOSR Journal of Environmental Science, Toxicology and Food Technology*, 4(6) 73-80.

Isioma T. and Emamoke E. E.: Estimation of Human Health Risk from Exposure to Polycyclic Aromatic Hydrocarbons...

- Nwaichia, E. O. and Ntorgbob, S. A. (2016). Assessment of PAHs levels in some fish and seafood from different coastal waters in the Niger Delta. *Toxicology Reports* 3:167–172.
- Papadakis, E.N., Vryzas, Z., Kotopoulou,
 A., Kintzikoglou, K., Makris, K.C. and Papadopoulou-Mourkidou, E. (2015). A pesticide monitoring survey in rivers and lakes of northern Greece and its human and ecotoxicological risk assessment. *Ecotoxicology and Environmental Safety* 116: 1–9.
- Qu, C., Qi, S., Yang, D., Huang, H., Zhang, J., Chen, W., Yohannes, H., Sandy, E., Yang, J. and Xing, X. (2015). Risk assessment and influence factors of organochlorine pesticides (OCPs) in agricultural soils of the hill region: a case study from Ningde southeast China. *Journal of Geochemical Exploration* 149: 43–51.
- Tongo, I., Ezemonye, L. and Akpeh, K. (2017). Distribution, characterization, and human health risk assessment of polycyclic aromatic hydrocarbons PAHs in Ovia River, Southern Nigeria *Environ Monit Assess*, 189:247.
- US Environmental Protection Agency (USEPA) (1986). Analysis of Polynuclear aromatic hydrocarbons. Method 8100. US Environmental Protection Agency.
- Environmental Protection Agency US (1993). Provisional (USEPA) Quantitative Guidance for Risk Assessment of Polycyclic Aromatic EPA/600/R-93/089. Hydrocarbons. U.S. Environmental Protection Agency. Washington, DC: Office of Research and Development.

- US Environmental Protection Agency (USEPA) (1996). Quantitative Uncertainty Analysis of Superfund Residential Risk Pathway Models for Soil and Ground water: White Paper. Office of Health and Environmental Assessment, Oak Ridge TN USA.
- US Environmental Protection Agency (USEPA) (2000). "Risk-Based Concentration Table," United States Environmental Protection Agency, Philadelphia, 2000. http://www.epa.gov/spc/pdfs/rchandb k.pdf.
- US Environmental Protection Agency (USEPA) (2005). Guidelines for Carcinogen Risk Assessment, EPA/630/P-03/001F, March 2005.
- Wu, W., Ning Q. N., He, W., He, Q., Ouyang, H. & Xu, F (2012). Levels, Distribution, and Health Risks of Polycyclic Aromatic Hydrocarbons in Four Freshwater Edible Fish Species from the Beijing Market. *The Scientific World Journal*, 2012, 1–12. doi:10.1100/2012/156378.
- Yender, R, Michel, J. and lord, C. (2002).
 Managing Seafood Safety after an Oil Spill. Seattle, WA: Hazardous Materials Response Division, Office of Response and Restoration, National Oceanic and Atmospheric Administration.

http://response.restoration.noaa.gov/b ook_shelf/963_seafood2.pdf.

Zhang, Z., Huang, J., YU, G. and Hong, H. (2004). Occurrence of PAHs, PCBs and Organochlorine pesticides in the Tonghui River of Beijing. *China*, *Environmental Pollution*, 130:249– 261.