# The Efficient Synthesis of 2-Arylamino-2-imidazolines, 2-Heteroaryl-Substituted Benzimidazoles, and Their Morpholin-4-ylmethyl Derivatives

# Süleyman Servi\*

Fırat University, Faculty Science-Art, Department of Chemistry, 23169, Elazığ, Turkey.

Received 1 February 2002; revised 27 June 2002; accepted 16 July 2002.

### ABSTRACT

2-Heteroaryl-substituted 1*H*-benzimidazoles were synthesized in good yields by heating the HSO<sub>3</sub> adducts of heteroaromatic aldehydes with *o*-phenylenediamine in DMF under reflux. This procedure is more general and shorter than earlier methods. 2-Arylamino-2-imidazolines were prepared by heating dimethyl aryldithioimidocarbonates and ethylenediamine under reflux. The imine–enamine tautomerization of 2-arylamino-2-imidazolines was investigated by means of <sup>1</sup>H-NMR spectroscopy. Morpholin-4-ylmethyl derivatives of the benzimidazole and imidazoline products were synthesized regioselectively by treatment with morpholine and formaldehyde.

## KEYWORDS

2-Substituted benzimidazoles, 2-arylamino-2-imidazolines, imine-enamine tautomerization, dimethyl aryldithioimidocarbonates.

# 1. Introduction

The benzimidazole and imidazoline ring systems have an interesting chemistry, and they are also effective pharmacophores in medicinal chemistry. The synthesis of 2-substituted-1*H*-benzimidazoles and 2-substituted-1*H*-imidazoles as well as 2-arylamino-2-imidazoline derivatives has become of recent interest to medicinal chemists owing to the pharmacophoric properties of the heteroaromatic rings.<sup>1-4</sup>

Over the past four decades, a number of methods to produce 2-arylamino-2-imidazoline derivatives from the corresponding arylamines have been reported in the literature.<sup>5-10</sup> A review of the methods available for the synthesis of 2-arylamino-2-imidazolines and their derivatives was not encouraging. The reported synthetic routes are generally laborious, multi-step procedures requiring the synthesis of relatively complicated starting materials. Chapleo et al. have reported the synthesis of 2,6-dichlorophenylamino-2-imidazoline (clonidine) analogues by treating an aromatic amine with 2-methylthio-2-imidazoline in presence of pyridine.<sup>6</sup> One of the most commonly used approaches entails a three-step protocol involving the conversion of an amine into the isothiocyanate, then treatment of the isothiocyanate with ethylenediamine followed by a cyclization step using mercuric oxide or acetate to form the 2-amino-2imidazolines. Munk et al. have reported that yields in the formation of 2-amino-2-imidazolines can be moderately improved over Chapleo's procedure by coupling an aromatic primary amine with an imidazolinesulfonic acid.<sup>10</sup> There have also been reports in which a 2-chloro-2-imidazoline is coupled with an amine.5-10

The synthesis of 2-substituted benzimidazoles was first reported more than a century ago. Benzimidazoles can be synthesized by a number of methods, usually involving formation of the N–C–N unit as the key step.<sup>11–14</sup> One of the formerly utilized general routes to benzimidazoles involves the reaction of alde-

hydes and ketones with *o*-phenylenediamine. Although there are several routes leading to 2-substituted benzimidazoles, a typical procedure involves heating *o*-phenylenediamine with a substituted carboxylic acid in the presence of a mineral acid. In this method, excess carboxylic acid is used to close the ring ( $n_{carboxylic acid}/n_{o-phenylenediamine}$  : 10 / 1). Reaction yields very much depend on the amount of the carboxylic acid used in this method.

This article reports the first synthesis of 2-(1*H*-indol-2-yl)-1*H*-benzimidazole **3b** by this method. Also reported are syntheses of *N*-(morpholin-4-ylmethyl) derivatives of 2-heteroaryl substituted-1*H*-benzimidazoles and 2-arylamino-2-imidazolines, which have not been investigated previously.

## 2. Results and Discussion

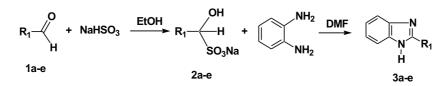
In this study, a series of 2-heteroaryl-substituted 1*H*-benzimidazoles **3a–e** was synthesized in good yield by heating the NaHSO<sub>3</sub> adducts of heteroaromatic and aromatic aldehydes with *o*-phenylenediamine in DMF at reflux (Scheme 1). This method was found to be highly advantageous over the other known methods and suitable for large scale preparations, as it is high-yielding. The yields, melting point and relevant spectroscopic data for compounds **3a–e** are given in Table 1 (see Experimental section).

The chemical shift values of protons in the 2-heteroaryl benzimidazoles **3** are slightly shifted upfield compared to those of benzimidazole itself. Pyrrolyl, indolyl, furyl, thienyl and phenyl substituents have very small but similar effects on the chemical shifts of protons in the benzimidazole ring. All NH signals disappeared upon addition of D<sub>2</sub>O to the solution, indicating that there are acidic protons in <sup>1</sup>H-NMR spectra.

Reaction of carbon disulfide and methyl iodide with aromatic amines in the presence of concentrated aqueous NaOH led to the formation of dimethyl aryldithioimidocarbonates **5a**–**c** which, on treatment with bis-nucleophiles such as ethylenediamine, gave 2-arylamino-2-imidazolines **6a–c** (Scheme 2).

<sup>\*</sup> To whom correspondence should be addressed; Telephone: (0424) 2370009 / 6138; Fax: (0424) 2330062.; E-mail: sservi@firat.edu.tr

#### S. Servi, S. Afr. J. Chem., 2002, **55**, 119–123, <http://journals.sabinet.co.za/sajchem/>.



R<sub>1</sub>= a) 1*H*-Pyrrol-2-yl, b) 1*H*-Indol-2-yl, c) Thien-2-yl, d) Furan-2-yl, e) Phenyl

Scheme 1

Synthesis of 2-heteroaryl-substituted 1H-benzimidazoles 3a-e.

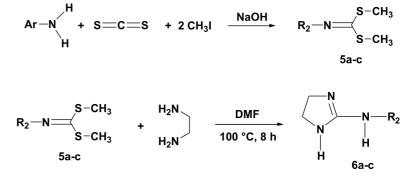
The suggested reaction mechanism for the formation of the aryl-substituted dithioimidocarbonates **5a–c** is shown in Scheme 3.

Imine–enamine tautomerization of 2-arylamino-2-imidazolines **6a–c** was investigated by using <sup>1</sup>H-NMR techniques. In the <sup>1</sup>H-NMR (200 MHz) spectra of **6a–c**, singlets integrating for four hydrogens were observed at  $\delta$  3.78, 3.73 and 3.76 ppm, respectively. These compounds are effectively symmetrical because of imine– enamine dynamic tautomerization, which makes the CH<sub>2</sub> protons equivalent (Scheme 4). At the same time this effect causes lowering of the order of the spectra ( $\Delta v/J = 0$ ).

The imidazoline N–H groups of these compounds are active for the Mannich reaction. 2-[1-(Morpholin-4-ylmethyl)-1H-pyrrol-2-yl]-

1*H*-benzimidazole 7, 1-(morpholin-4-ylmethyl)-2-[1-(morpholin-4-ylmethyl)-1*H*-indol-2-yl]-1*H*-benzimidazole 8, *N*-(1,3-benzothiazol-2-yl)-*N*-[1-(morpholin-4-ylmethyl)-4,5-dihydro-1*H*-imidazol-2-yl]amine 9 and *N*-(1,3-benzothiazol-2-yl)-*N*-(morpholin-4-ylmethyl)-*N*-[1-(morpholin-4ylmethyl)-4,5-dihydro-1*H*-imidazol-2-yl]amine 10 were synthesized from morpholine and formaldehyde (Scheme 5) for the first time in this study. The imidazoline ring CH<sub>2</sub> signals of 9 and 10 compounds appeared as multiplets in the <sup>1</sup>H-NMR spectra, which shows that the effective symmetry of their precursors has been lost.

Mannich reactions are frequently used in indole chemistry, resulting in the formation of  $\beta$ -alkylaminoindoles at high temperature, although *N*,*N*-dialkylaminomethyl products can occasionally be isolated at room temperature. Under neutral conditions and at low temperature, indoles reacts with a mixture of formaldehyde and secondary amine by substitution at the indole nitrogen. It seems likely that this reaction involves a low equilibrium concentration of the indolyl anion. In neutral solu-



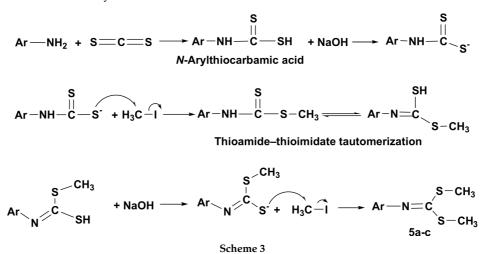
R<sub>2</sub>= a) Phenyl, b) Benzothiazol-2-yl, c) p-Chlorophenyl

#### Scheme 2 Synthesis of aryl-substituted dithioimidocarbonates 5a–c and 2-arylamino-2-imidazolines 6a–c.

tion at higher temperature conversion into the thermodynamically more stable 3-substituted products occurs.<sup>15,16</sup> Compounds **3a** and **3b** possess two different active N–H hydrogens, which can participate in Mannich reaction. The N–H hydrogens in indole and pyrrole rings (pK<sub>a</sub>= –0.27 at 25 °C for pyrrole) are more reactive than those in benzimidazole (pK<sub>a</sub>= 5.532 at 25 °C). Therefore, the Mannich reaction which is conducted with one equivalent of reactant proceeds preferentially through the N–H hydrogens in the pyrrole or indole ring.<sup>15</sup>

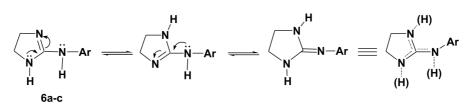
# 3. Experimental

Aromatic amines and hetero-aromatic aldehydes were obtained from commercial sources. Melting points (uncorrected) were determined with a Gallenkamp apparatus. IR spectra were measured on a Mattson model FT-IR spectrometer, and <sup>1</sup>H and <sup>13</sup>C NMR spectra were measured on FX-90 Q JEOL and 200 MHz Bruker AC instruments. Chemical shift values ( $\delta$ ) are reported in ppm relative to TMS. Elemental analyses were performed on a LECO model 932 instrument.



Suggested reaction mechanism for the formation of aryl-substituted dithioimidocarbonates 5a-c.

#### S. Servi, *S. Afr. J. Chem.*, 2002, **55**, 119–123, <http://journals.sabinet.co.za/sajchem/>.



Scheme 4 Imine-enamine tautomerization of 2-arylamino-2-imidazolines 6a–c.

# Synthesis of 2-heteroaryl-substituted 1H-benzimidazoles **3a–e**. General procedure.

A solution of NaHSO<sub>3</sub> (0.01 mol) in water (10 ml) was added in small portions to a solution of the heteroaromatic aldehyde **1a–e** (0.01 mol) in ethanol (10 ml) cooled in an ice-bath within 10 min. The precipitated bisulfite adducts **2a–e** were separated by filtration and dried under reduced pressure. The bisulfite adducts were heated at reflux with *o*-phenylenediamine (0.011 mol) in DMF (30 ml) for 4–5 h (Scheme 1). The reaction mixture was poured into ice-water (250 ml). The precipitate formed was collected by filtration and recrystallized from ethanol. Characteristic data for the products **3a–e** are listed in Table 1.

# *Synthesis of dimethyl aryldithioimidocarbonates* **5a-c***. General procedure*

To a well-stirred cold solution of aromatic amines (0.05 mol) in DMF (20 ml) were added aqueous NaOH (20M, 4 ml), carbon disulfide (15 ml, 0.1 mol), and methyl iodide (0.1 mol) in sequence at intervals of 30 min and stirring was continued for 2–4 h. The mixture was then poured into cold water and the resulting solid was washed with water and recrystallized from ethanol (Schemes 2, 3). The following products were obtained.

*Dimethyl phenyldithioimidocarbonate* **5a**: yield 64%; m.p. 92°C (ethanol); IR (KBr, cm<sup>-1</sup>) 2935 (aliphatic C–H stretching), 1597 (C=N stretching); <sup>1</sup>H-NMR (90 MHz, CDCl<sub>3</sub>, ppm) 2.46 (s, 6H, SCH<sub>3</sub>), 7.4 (s, 5H, Ar-H). Anal. Calcd. for  $C_9H_{11}NS_2$ : C, 54.78; H, 5.62; N, 7.10; S, 32.49. Found: C, 55.42; H, 5.79; N, 7.35; S, 31.53%.

Dimethyl 1,3-benzothiazol-2-yldithioimidocarbonate **5b**: yield 69%, m.p. 101°C (ethanol); IR (KBr, cm<sup>-1</sup>) 2995 (aliphatic C–H stretching), 1592 (C=C stretching), 1510 (C=N stretching); <sup>1</sup>H-NMR (90 MHz, CDCl<sub>3</sub>, ppm): 2.46 (s, 6H, SCH<sub>3</sub>), 6.90–7.30 (m, 2H, Ar-H), 7.50–7.86 (2H, m, Ar-H). Anal. Calcd. for  $C_{10}H_{10}N_2S_3$ : C, 47.21; H, 3.96; N, 11.01; S 37.81. Found: C, 48.39; H, 4.06; N, 11.34; S 38.79%.

Dimethyl 4-chlorophenyldithioimidocarbonate **5c**: yield 71%; m.p. 112°C (ethanol); IR (KBr, cm<sup>-1</sup>) 2932 (aliphatic C–H stretching), 1617 (C=N stretching), 507 (C–CI); <sup>1</sup>H-NMR (200 MHz, CDCl<sub>3</sub>, ppm): 2.46 (s, 6H, SCH<sub>3</sub>), 6.74–7,12 (m, 4H, Ar-H). Anal. Calcd. for  $C_9H_{10}CINS_2$ : C, 46.64; H, 4.35; N, 6.04; S, 27.67. Found: C, 45.24; H, 4.50; N, 6.27; S, 28.56%.

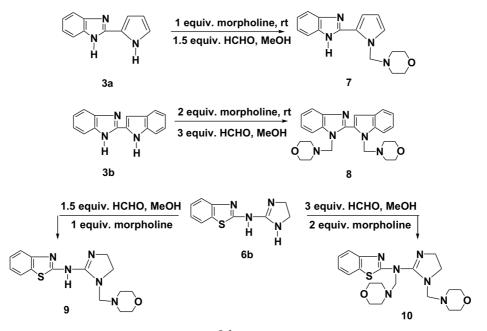
In the <sup>13</sup>C-NMR spectra of compounds **5a–c**, S–CH<sub>3</sub> and C=N signals appeared 16.2 and 142.5 ppm, respectively.

# Synthesis of 2-arylamino-2-imidazolines 6a-c. General procedure

A solution of 5 (0.004 mol) in DMF (15 ml) was added to a solution of ethylenediamine (0.008 mol) in DMF (15 ml) with stirring at room temperature (Scheme 2). The reaction mixture was maintained at  $100^{\circ}$ C for 8 h, cooled, then added to ice-cold water. The resulting solid was washed with water, dried and recrystallized from ethanol. The following products were obtained.

N-Phenyl-N-(4,5-dihydro-1H-imidazol-2-yl)amine **6a**: yield 63%; m.p. 115°C (ethanol); IR (KBr, cm<sup>-1</sup>) 3277 (imidazoline N–H stretching), 3257 (N–H stretching), 1660 (C=N stretching), 1537 (N–H bending); <sup>1</sup>H-NMR (200 MHz, CDCl<sub>3</sub>, ppm): 3.48 (s, 1H, NH), 3.73 (s, 4H, imidazoline CH<sub>2</sub>), 6.30 (broad peak, 1H, imidazoline NH), 7.12–8.20 (m, 5H, Ar-H). Anal. Calcd. for C<sub>9</sub>H<sub>11</sub>N<sub>3</sub>: C, 67.06; H, 6.88; N, 26.07. Found: C, 68.11; H, 7.24; N, 26.83%.

N-(1,3-Benzothiazol-2-yl)-N-(4,5-dihydro-1H-imidazol-2-yl) amine **6b**: yield 66%; m.p. 131°C (ethanol); IR (KBr, cm<sup>-1</sup>) 3281 (imidazoline N–H stretching), 3220 (N–H stretching), 1611 (C=N stretching), 1528 (N–H bending); <sup>1</sup>H-NMR (200 MHz,



Scheme 5 Synthesis of morpholin-4-ylmethyl derivatives of **3a**,**b** and **6b**.

### S. Servi, *S. Afr. J. Chem.*, 2002, **55**, 119–123, <http://journals.sabinet.co.za/sajchem/>.

Table 1 Physical and spectroscopic data for compounds 3a-e.

Compound	Yield (%)	Mp (°C) (lit.)	Molecular formula	Analysis Calcd / Found	1 <i>H</i> -NMR δ (CDCI <sub>3</sub> )	IR cm <sup>-1</sup> (KBr)
2-(1H-Pyrrol-2-yl)-1H- benzimidazole <b>3a</b>	77	279–280 (274–275) <sup>12</sup>	$C_{11}H_9N_3$	C 72.11 / 72.83 H 4.95 / 4.67 N 22.94 / 21.19	6.20–6.93 (3H, m, pyrrole), 7.10–7.51(4H, m, benzimidazole), 11.81 (1H, s, benzimidazole N <i>H</i> ), 12.52 (1H, s, pyrrole N <i>H</i> )	N-H 3100-2500 C=N 1456
2-(1 <i>H</i> -Indol-2-yl)-1 <i>H</i> - benzimidazole <b>3b</b>	73	>340	$C_{15}H_{11}N_3$	C 77.23 / 76.43 H 4.75 / 4.97 N 18.01 / 18.94	7.13–7.35 (4H, m, benzimidazole), 7.57–8.24 (5H, m, indole), 8.02 (1H, s, benzimidazole NH), 9.42 (1H, s, indole NH)	N-H 3100-2500 C=N 1451
2-(2-Thienyl)-1 <i>H-</i> benzimidazole <b>3c</b>	72	327 (311–312) <sup>12</sup>	$\mathrm{C_{11}H_8N_2S}$	C 65.97 / 65.03 H 4.03 / 3.54 N 13.99 / 14.73 S 16.01 / 16.59	7.15–7.54 (4H, m, benzimidazole), 7.21–7.84 (3H, m, thiophene), 10.28 (1H, s, benzimidazole N <i>H</i> )	N-H 3100-2500 C=N 1455
Furan-2-yl-1 <i>H-</i> benzimidazole <b>3d</b>	86	295–297 (285) <sup>12</sup>	$\mathrm{C}_{11}\mathrm{H}_8\mathrm{N}_2\mathrm{O}$	C 71.73 / 72.15 H 4.38 / 4.62 N 15.21/ 15.72	6.70–7.92 (3H, m, furan), 7.17–7.53 (4H, m, benzimidazole), 10.60 (1H, s, NH)	N-H 3100-2500 C=N 1433
2-Phenyl-1 <i>H-</i> benzimidazole <b>3e</b>	79	287 (292) <sup>11</sup>	$C_{13}H_{10}N_2$	C 80.39 / 79.53 H 5.19 / 4.84 N 14.42 / 13.68	7.10–8.10 (5H, m, phenyl), 7.20–7.54 (4H, m, benzimidazole), 12.89 (1H, s, N <i>H</i> )	N-H 3100-2500 C=N 1441

CDCl<sub>3</sub>, ppm): 1.74 (s, 1H, NH), 3.78 (s, 4H, imidazoline CH<sub>2</sub>), 7.09–7.64 (m, 4H, Ar-H), 8.01 (broad peak, 1H, imidazoline NH). Anal. Calcd. for  $C_{10}H_{10}N_4$ S: C, 55.02; H, 4.62; N, 25.67; S, 14.69. Found: C, 55.63; H, 4.96; N, 26.41; S, 15.19%.

N-(4-*Chlorophenyl*)-N-(4,5-*dihydro*-1H-*imidazo*l-2-*y*]*)amine* **6c**: yield 71%; m.p. 147°C (ethanol); IR (KBr, cm<sup>-1</sup>) 3284 (imidazoline N–H stretching), 3245 (N–H stretching), 1681 (C=N stretching), 1594 (N–H bending); <sup>1</sup>H-NMR (200 MHz, CDCI<sub>3</sub>, ppm): 3.67 (s, 1H, NH), 3.76 (s, 4H, imidazoline CH<sub>2</sub>), 6.24 (broad peak, 1H, imidazoline NH), 7.05–7.40 (m, 4H, Ar-H). Anal. Calcd. for C<sub>9</sub>H<sub>10</sub>CIN<sub>3</sub>: C, 55.25; H, 5.15; N, 21.48. Found: C, 56.34; H, 5.74; N, 22.05%.

*Synthesis of morpholin-4-ylmethyl derivatives of benzimidazoles and imidazolines. General procedure.* 

A solution of 2-heteroaryl-substituted 1*H*-benzimidazole or 2-arylamino-2-imidazoline **3a,b** or **6b** (0.01 mol) in methanol (20 ml) was stirred at room temperature for 2 h with aqueous formaldehyde (35%; 0.015 or 0.03 mol) and morpholine (0.01 or 0.02 mol). The solvent was removed on a rotary evaporator. The residue was mixed with methanol, and the precipitate formed was filtered and then recrystallized from methanol (Scheme 5).

2-[1-(Morpholin-4-ylmethyl)-1H-pyrrol-2-yl]-1H-benzimidazole 7: yield 49%; m.p.  $305 \,^{\circ}$ C (methanol); IR (KBr, cm<sup>-1</sup>) 3281 (benzimidazole N–H stretching), 1608 (C=N stretching), 1134 (C–N stretching), 1110 (cyclic ether C–O–C stretching), 741 (disubstituted benzene out-of-plane deformation vibrations); <sup>1</sup>H-NMR (90 MHz, DMSO-d<sub>6</sub>) 2.42 (4H, t, *J* 7.2 Hz, morpholine NCH<sub>2</sub>), 3.50 (2H, s, NCH<sub>2</sub>N), 3.68 (4H, t, *J* 7.1 Hz, morpholine OCH<sub>2</sub>), 6.12–6.97 (3H, m, pyrrole protons), 7.20–723 (4H, m, phenyl protons), 11.81 (1H, broad peak, s, NH). Anal. Calcd. for C<sub>16</sub>H<sub>18</sub>N<sub>4</sub>O: C, 68.06; H, 6.43; N, 19.84. Found: C, 67.53; H, 5.86; N, 19.25%.

1-(Morpholin-4-ylmethyl)-2-[1-(morpholin-4-ylmethyl)-1H-indol-2-yl]-1H-benzimidazole 8: yield 59%; m.p. >325°C (methanol); IR (KBr, cm<sup>-1</sup>) 1602 (C=N stretching), 1150 (C–N stretching), 1112 (cyclic ether C–O–C stretching), 753 (disubstituted benzene out-of-plane deformation vibrations); <sup>1</sup>H-NMR (90 MHz, DMSO-d<sub>6</sub>) 2.42 (8H, t, J 7.2 Hz, morpholine NCH<sub>2</sub>), 3.50 (4H, s, NC $H_2$ N), 3.68 (8H, t, J 7.0 Hz, morpholine OC $H_2$ ), 7.26–8.11 (9H, m, Ar-H). Anal. Calcd. for C<sub>25</sub>H<sub>29</sub>N<sub>5</sub>O<sub>2</sub>: C, 69.58; H, 6.77; N, 16.23. Found: C, 69.13, H, 7.03; N, 15.85%.

N-(1,3-Benzothiazol-2-yl)-N-[1-(morpholin-4-ylmethyl)-4,5-dihyd ro-1H-imidazol-2-yl]amine 9: yield 51%; m.p. > 312°C (methanol); IR (KBr, cm<sup>-1</sup>) 3305 (imidazoline N–H stretching), 1598 (C=N stretching), 1145 (C–N stretching), 1114 (cyclic ether C–O–C stretching), 755 (disubstituted benzene out-of-plane deformation vibrations); <sup>1</sup>H-NMR (200 MHz, CDCl<sub>3</sub>, ppm): 2.58–2.63 (4H, m, imidazoline ring protons) 3.64–3.74 (8H, m, morpholine ring  $CH_2$  protons), 4.15 2H, (s, NCH<sub>2</sub>N), 7.12–7.65 (4H, m, Ar-H), 8.86 (1H, broad peak, s, NH), Anal. Calcd. for C<sub>15</sub>H<sub>19</sub>N<sub>5</sub>OS: C, 56.76; H, 6.03; N, 22.06; S, 10.10. Found: C, 56.32; H, 5.54; N, 21.63; S, 9.48.

N-(1,3-Benzothiazol-2-yl)-N-(morpholin-4-ylmethyl)-N-[1-(morpholin-4-ylmethyl)-4,5-dihydro-1H-imidazol-2-yl]amine **10**: yield 43%, m.p. >338°C (methanol), IR (KBr) cm<sup>-1</sup>: 1605 (C=N stretching), 1155 (C–N stretching), 1120 (cyclic ether C–O–C stretching), 765 (disubstituted benzene out-of-plane deformation vibrations), <sup>1</sup>H-NMR (200 MHz, CDCl<sub>3</sub>, ppm): 2.74–2.83 (4H, m, imidazoline CH<sub>2</sub>) 3.84–3.91 (16H, m, morpholine CH<sub>2</sub>), 4.19 (4H, s, NCH<sub>2</sub>N), 7.12–7.65 (4H, m, Ar-H). Anal. Calcd. for C<sub>20</sub>H<sub>28</sub>N<sub>6</sub>O<sub>2</sub>S: C, 57.67; H, 6.78; N, 20.18, S, 7.70. Found: C, 57.32; H, 6.54; N, 20.63; S, 7.48%.

#### References

- M.L.L Rodriguez, B. Benhamu, M.J. Morcillo, D.I. Tejada, L. Orensaz, M.J. Alfaro and M.I. Martin, J. Med. Chem., 1999, 42, 5020–5028.
- 2 F. Saczewski, T. Debowski, J. Petrusewicz, M. Gdaniec, R.K. Dabrowski and E. Nowa-Kowska, *Farmaco*, 2000, **55**, 56–64.
- 3 T. Roth, M.L. Marningstar, P.L. Boyer, S.H. Hughes, R.W. Buckheit and C.J. Michejda, J. Med. Chem., 1997, 40, 4199–4207.
- 4 M. Matsua, K. Taniguchi, Y. Katsura, T. Kamitani and I. Ueda, *Chem. Pharm. Bull.*, 1985, **33**, 4409–4421.
- 5 R.M. Sreenivasa, J.W. Larry, R.K. Sean, L.S. William and N.N. Nick, Tetrahedron Lett., 2000, 41, 6563–6566.
- 6 C.B. Chapleo, R.C. Butler, D.C. England, P.L. Myers, A.G. Roach, C.F. Smith, M.R. Stillings and I.F. Tulloch, J. Med. Chem., 1989, 32, 1627–1630.
- 7 A.A.F. Wasfy, S.A. Nassar and A.M.F. Eissa, Indian J. Chem., 1996, 35B, 1218–1220.
- 8 H.P. Harter, H. Lichti, U. Stauss and O. Schindler, *Helv. Chim. Acta*, 1976, **59**, 1203–1212.

- 9 A.M. Dave, K.N. Bhatt, N.K. Undavia and P.B. Trivedi, *J Indian Chem. Soc.*, 1988, **65**, 294–296.
- 10 S.A. Munk, D. Harcourt, G. Ambrus, L. Denys, C. Gluchowski, J.A. Burke, A.B. Kharlamb, C.A. Manpalaz, E.U. Padillo, E. Runde, L. Williams, L.A. Wheeler and M.E. Garst, J. Med. Chem., 1996, 39, 3533–3538.
- 11 D.W. Hein, R.J. Alheim and J.J. Leavitt, J. Am. Chem. Soc., 1957, 79, 427-429.
- 12 A.O. Abdelhamid, C. Parkanyi, S.M.K. Rashid and W.D. Lloyd,

J. Heterocycl. Chem., 1988, 25, 403-405.

- 13 B. George and E.P. Papadopoulos, J. Org. Chem., 1977, 42, 441-443.
- 14 S. Uzunoglu, A.U. Tosun, T. Ozden, E. Yesilada and R. Berkem, Farmaco, 1997, 52, 619–623.
- 15 G.R. Newkome and W.F. Paudler, *Contemporary Heterocyclic Chemistry*, John Wiley & Sons, New York, USA, 1982.
- 16 J.A. Joule, K. Mills and G.F. Smith, *Heterocyclic Chemistry*, Third Edition, Chapman & Hall, London, England, 1995.