Date received: August 14, 2021; Date revised: September 05, 2021; date accepted: 09 September *DOI*: https://dx.doi.org/10.4314/sinet.v44i2.4

Seasonal variation of non-volant small mammals in Gibe Sheleko national park, Southwestern Ethiopia

Seyoum Kiros ^{1,*} and Afework Bekele²

Addis Ababa, University, Addis Ababa, Ethiopia. E-mail: kirosseyoum@yahoo.com

ABSTRACT: The species composition and abundance of small mammals can vary within space and time. The main objective of this study was to assess seasonal variation of non-volant small mammals from randomly selected Acacia woodland, bushland, farmland, grassland, riverine forest and wooded grassland habitats in Gibe Sheleko National Park, southwestern Ethiopia. Data were collected using 49 Sharman live traps in 70 x 70 m sized square girds from December, 2018 to August, 2020. Capture mark recapture technique was applied to estimate population size of the existing small mammals and the data were analyzed using a chi-square test. A total of 1160 individual small mammals belonging to 10 species and 2 families were recorded. Three noncaptured species: Hystrix cristata, Xerus rutilus and Tachyoryctes splendens were also identified. There was a significant (χ^{2} = 31.12, df = 1, P < 0.05) difference in the total abundance of small mammals between seasons. Of the total individuals captured, 675(58.19%) were trapped during the wet season while 485(41.81%) individuals were during the dry season. Significant seasonal variation was also observed in the total abundance of both sexes, i.e. males (χ^2 = 11.99, df = 1, P < 0.05) and females (χ^2 = 20.24, df = 1, P < 0.05). Among age groups, significant statistical seasonal variation was shown in adults (χ^2 =15.14, df = 1, P < 0.05) and young (χ^2 =44.61, df = 1, P < 0.05) but not significant in sub-adults (χ^2 =0.75, df = 1, P > 0.05). The identified small mammals exhibited seasonal changes in their abundance associated with changes in climatic and environmental conditions. However, a long-term and annual based study is required to see the overall dynamics of existing small mammals.

Key words/phrases: Abundance, age structure, Gibe Sheleko, seasonal variation, sex distribution, small mammals

INTRODUCTION

Small mammals have high reproductive potential and rapid turn-over rate to invade new environment and wide range of habitats (Agerie Addisu and Afework Bekele, 2015; Akpan et al., 2015; Li et al., 2015; Ofori et al., 2015). The rapid turn-over rate in small mammals may be associated with their small body size, short breeding period and the ability to consume different food items (Akpan *et al.,* 2015; Adugnaw Admas and Mesele Yihune, 2016). Inter and intra-specific small mammals have different biotic potentials associated with geographical location, habitat heterogeneity and productivity, season and size of the female animals as well (Happold, 2013).

Species composition and abundance of small mammals vary within space and time. They exhibit notable seasonal and inter-annual differences in species composition and abundance (Sintayehu Workeneh *et al.*, 2011; Agerie Addisu and Afework Bekele, 2015; Ofori Population dynamics of small mammals is also affected by the amount and pattern of rainfall in space and time, as rainfall is the main driving force of food availability which enhances the breeding potential of small mammals (Ejigu Alemayehu and Afework Bekele, 2013; Getachew Bantihun and Afework Bekele, 2015; Ofori *et al.*, 2015). In the savanna ecosystem type, for

et al., 2015). Changes in species composition or population size of small mammals in a particular is mainly determined by habitat area heterogeneity and productivity, climatic variation, availability of natural resources, natural predators, overgrazing, fire and the extent of invasive exotic species (Sintayehu Workeneh et al., 2011; Ofori et al., 2015). Occasionally, deforestation, habitat fragmentation and other anthropogenic activities such as agricultural management techniques have also a significant impact on the diversity and population dynamics of small animals (Gentili et al., 2014; Gezahegn Getachew et al., 2016).

^{*}Author to whom correspondence should be addressed.

instance, *Mastomys natalensis* commonly breeds during the wet and early dry seasons of the year due to the presence of sufficient food availability and abundance (Happold, 2013). Overgrazing by domestic animals may also affect the abundance and species richens of herbivorous small mammals of a given area, resulting in food competition, habitat disturbance and exposure to natural predators (Addishiwot Fekadu *et al.*, 2015; Gezahegn Getachew *et al.*, 2016).

Protected areas are established throughout the globe to conserve wildlife with special emphasis on large mammals and birds from being extinct. According to Caro (2001), in East Africa, protected areas are established primarily to conserve large mammals especially umbrella or flagship species considering their tourism revenue, but the importance and exploration of small mammals are poorly known. The same is true in some National Parks of Ethiopia including Gibe Sheleko National Park. Exploration on the species composition and dynamics population of small mammal communities is mandatory to enhance the effectiveness of the existing conservation and management strategies of the Park (Loeb et al., 1999; Lavrenchenko and Afework Bekele, 2017).

some developing nations including In Ethiopia, some rodents are considered as a major challenge of human food security. Seasonal rodent pest outbreaks can cause human starvations due to considerable crop damage and yield losses by rodents. Ecological investigation on species composition and seasonal variation of small mammals of a particular area is very essential to identify economic importance of the species of that area and to develop effective rodent pest management strategies (Lavrenchenko and Afework Bekele, 2017). Understanding the species composition and seasonal variation of small mammals from Gibe Sheleko National Park deserves paramount importance for the documentation of the existing the small mammals and to strengthen conservation efforts of other co-occurring wildlife species. Therefore, this study was conducted to investigate the seasonal variations of small mammals in Gibe Sheleko National Park.

MATERIALS AND METHODS

Study Area

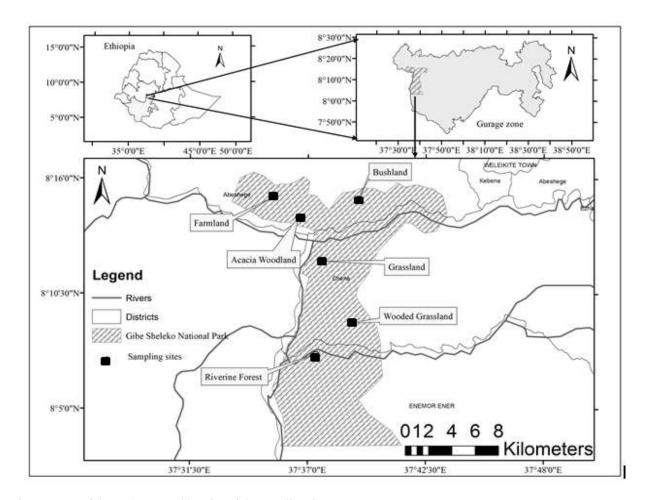
Gibe Sheleko National Park (GSNP) is located in Gurage zone, Southern Nations, Nationalities and Peoples' Region (SNNPR) at 178 and 18 km away from Addis Ababa and Wolkite town, respectively. It is geographically located at 8°5' 00''N to 8°16'00''N latitude and 37°26'00''E to 37°48′00′′E longitude (Fig. 1). The Park is bordered by three districts of the zone namely Abeshege, Cheha and Enemorener, and the Gibe River along the western side bordering the Oromia Regional State. The Park was established in 2009 considering its conservation significance for wildlife with special emphasis for birds. It covers 360 km² with variable altitudinal ranges 1050 to 1835 m asl (Alemneh Amare, 2015; Kassahun Abie et al., 2019).

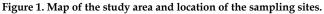
The Park possesses diverse topographic features such as flat terrain, plateau, gorges, relatively undulating and rocky steep slopes (Hadis Tadele *et al.*, 2020). The area is also endowed with streams, rivers and hot springs within and its surrounding. For instance, Wabe and Nekem rivers flow inside the Park.

The study area is recognized by having relatively hot weather condition. It receives a rainfall between 960 and 1400 mm per annum with average annual precipitation of 1163 mm. The heaviest rainfall concentration is recorded during the summer season (June to August) of the year. Monthly average maximum and minimum temperature of the area is about 29.1°C and 8.9°C, respectively, with average annual temperature of 19.6°C. The maximum temperature of the area is recorded during the dry season (December to February) of the year.

The study area is mainly covered by acrisol, nitisol and vertisol soil types derived from Eocene-Palaeocene basaltic rock type (Solomon Tadesse *et al.*, 2003 as cited in Johansson *et al.*, 2021). The Park is covered by savannah woodland vegetation type. Relatively flatlands of the Park are covered by *Acacia* species such as *Acacia abyssinica*, *Acacia etbaica*, *Acacia nilotica*, *Acacia polyacantha* and *Acacia seyal*. Broad leaved species such as *Combretum molle*, *Combretum collinum*, *Cussonia holstii* and *Ficus sycomorus* cover most of the escarpment area of the Park. *Dicrostachys cinerea*, *Fluegga virosa* and *Searsia* *natalensis* are the dominant and widely distributed shrub species found in the study area. Among the existing grass species, *Hyparrhenia dregeana*, *Hyparrhenia filipendula* and *Bothriochloa insculpta* are the most common and widely distributed grasses. The surrounding area of streams and rivers of the Park are mainly covered by patches of evergreen woodland and gallery forest vegetation types, respectively (Johansson *et al.*, 2021).

According to archives of Gibe Sheleko National Park, the study area is endowed with different species of vertebrates such as mammals, reptiles, birds and fishes. Among mammals, ungulates such as bohor reedbuck (*Redunca redunca*), common bushbuck (*Tragelaphus scriptus*) bush pig (*Potamochoerus*) larvatus), hippopotamus (Hippopotamus amphibious), warthog (Phacochoerus africanus) and waterbuck (*Kobus ellipsiprymnus*), carnivores such as civet (Civettistis civetta), honey badger (Mellivora capensis), leopard (Panthera pardus) and spotted hyaena (Crocuta crocuta), primates such as colobus monkey (Colobus guereza), olive baboon (Papio Anubis) and vervet monkey (*Chlorocbus pygerythrus*) and, others like aardvark (Orycteropus afer), porcupine (Hystirx cristata), and rock hyrax (Procavia capensis) occur. Reptiles such as the African rock python, Nile crocodile and Nile monitor are also found within the Park. According to Kassahun Abie et al. (2019) and Hadis Tadele et al. (2020), GSNP supports more than 110 bird species including endemic, near endemic, rare, threatened and migratory species.





METHODS

During this study, six habitat types were randomly selected based on the dominant vegetation type, altitudinal zonation, topographical feature and accessibility of the area. The identified habitat types were: wooded grassland (1634 m asl), bushland (1570 m asl), riverine forest (1490 m asl), farmland (1358 m asl), *Acacia* woodland (1300 m asl) and grassland (1100 m asl). Data collection was carried out for two successive years having two dry and two wet seasons from December, 2018 to August, 2020. Dry and wet season data collections were conducted between December to February and June to August, respectively. Data were collected using Sherman live traps, naked eye or binoculars aid visual surveys and using indirect evidence such as presence of quills, burrows and soil mounds for non-captured small mammals.

Capture mark recapture method was applied to estimate the population size of the existing small mammals (Afework Bekele and Leirs, 1997). In all habitats, 70 x 70 m sized permanent square grid was randomly established. In each gird, a total of 49 Sherman live traps at 10 m intervals were placed for five consecutive days to make sure maximum chances of capturing rare and shy species. Trap stations were marked using yellow coloured plastic tag. In each trapping session, all traps were baited with a mixture of peanut butter, crushed maize and chickpea. To avoid small mammal mortality due to harsh temperature during the dry season and to minimize stealing from natural predators, traps were covered by the existing grasses or plant leaves. In each trapping session, traps were checked and refreshed in the morning (7:00-9:00 a.m) and late afternoon (4:00–6.00 p.m.) per day.

In all trapping sessions, information such as body weight, sex, approximate age structure and reproductive condition of each live trapped small mammal were assessed. Approximate age structure was determined by considering the pelage colour, body weight, and developmental status of external body parts as well as reproductive organs of the animal (Gezahegn Getachew et al., 2016). Reproductive condition of each live trapped small mammal was identified following Afework Bekele and Leirs (1997), Monadjem and Perrin (2003), and Tsegaye Gadisa and Kitessa Hundera (2015). Thus, sexually matured males are determined by considering position of their testes either abdominal or scrotal. Body weight, vaginal orifice, abdominal and nipple sizes were used to determine the reproductive condition of female small mammals. Sex of young small mammals was determined by considering the distance between the anus and genital papilla, and the presence of scrotal septum between the penis and anus in males (Aplin et al., 2003). Each live trapped small mammal was toe clipped and then released into its natural habitat. Scientific names of the live trapped small mammals were identified using standard literature and taxonomic keys (Yalden *et al.*, 1976; Kingdon, 1997; Afework Bekele and Yalden, 2013; Happold, 2013; Happold and Happold, 2013).

Data analyses

Trap success and relative abundance of small mammals were calculated by the following formulae:

$$TS = \frac{Nm}{Ntn} x100$$

Where, TS= trap success, Nm = the number of individuals trapped and Ntn = the number of trap nights.

$$Ra = \frac{n}{Ns} x100$$

Where, Ra = relative abundance, n = the total number of captured individuals of a single species and Ns = the total number of individuals of the whole species.

Density was calculated as follows:

$$D = \frac{N}{A}$$

Where, D = density, N = the total number of individuals per gird, A= area of the trapping gird (4900 m² = 0.49 ha) for each tapping season.

Chi-square test was applied to compare seasonal variations in small mammal species abundance, sex distribution and age structure. All statistical data were analyzed using SPSS version 24 computer software.

RESULTS

Seasonal variation

A total of 1160 live trapped small mammals belonging to 10 species were recorded from the six habitat types in Gibe Sheleko National Park. Hystrix cristata, Xerus rutilus and Tachyoryctes splendens were also documented through direct observation and using indirect evidences. Of these, 675(58.19%) individuals were trapped during the wet season, while 485(41.81%) were trapped during the dry season. There was a significant (χ^2 = 31.12, df = 1, P < 0.05) difference in the abundance of small mammals between seasons. Of the total 2940 trap nights, overall trap success was higher during the wet season (22.96%) than the dry season (16.5%). Except population of Mus tenellus and Rattus rattus, more than 50% of the total populations of other species were recorded during the wet season of

the study period (Fig. 2). However, significant seasonal variation was observed only in the abundance of three species; *Aroicanthis niloticus* (χ^{2} = 14.10, df = 1, P<0.05), *Lemniscomys striatus* (χ^{2} = 26.04, df = 1, P<0.05) and *Stenocephalemys albipes* (χ^{2} = 12.52, df = 1, P<0.05).

Sex distribution and seasonal variation

In the present study, a total of 646(55.69%) male and 514(44.31%) female small mammals were recorded. There was a significant ($\chi^{2=}$

15.02, df =1, P < 0.05) difference in the abundance of small mammals between sexes. Males had higher (10.99%) capture rate than females (8.74%) within 5880 trap nights. In *Grammomys dolichurus*, nearly equal numbers of male and female individuals were recorded. In other species, the total captured males were significantly higher than females. However, except in *Mastomys natalensis* (χ^2 = 5.65, df =1, P < 0.05), no statistical significant difference was observed in the abundance of sexes (Fig. 3).

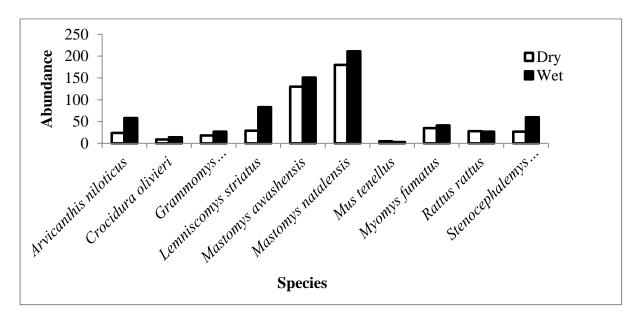


Figure 2. Seasonal variation in the abundance of small mammal species.

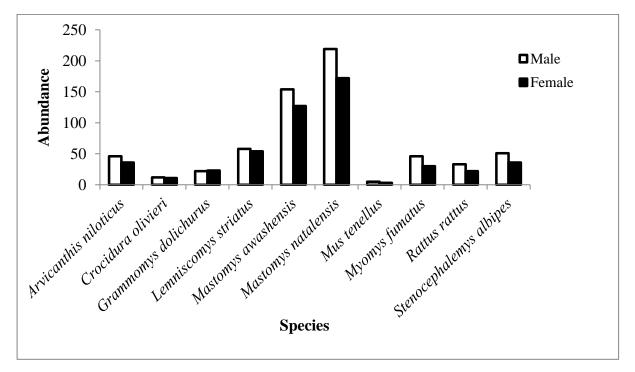


Figure 3. Abundance of male and female small mammals.

Seasonally, the overall abundance of male and female small mammals varied. Out of the total 646 male and 514 female small mammals, 367(56.81%) males and 308(59.92%) females were recorded during the wet season with capture rate of 12.48% and 10.48%, respectively in 2940 trap nights. While the remaining 279(43.19%) males and 206 (40.08%) females were registered during the dry season of the study period with 9.49% and 7.01% capturing rates, respectively (Table 1). Seasonal variation was observed in the total abundance of both sexes, i e. males (χ^2 = 11.99, df = 1, P < 0.05) and females (χ^2 = 20.24, df = 1, P < 0.05). In some species, the ratio of male to female showed some fluctuations within seasons. In Crocidura olivieri, 1:1 male to female ratio was recorded during the wet season. In most species, the numbers of females were higher during the wet season (Table 1).

 Table 1. Seasonal variation and sex distribution of small mammals.

	Dry season		Wet s	Wet season		
Species	Mal	Femal	Mal	Femal	Male:	
1	e	e	e	e	Female	
					ratio	
Arvicanthis	15	9	31	27	46:36	
niloticus						
Crocidura	5	4	7	7	12:11	
olivieri						
Grammomys	10	8	12	15	22:23	
dolichurus						
Lemniscomys	16	13	42	41	58:54	
striatus						
Mastomys	69	61	85	66	154:127	
awashensis						
Mastomys	102	78	117	94	219:172	
natalensis			•			
Mus tenellus	3	2	2	1	5:3	
Myomys	24	11	22	19	46:30	
fumatus D	10	0	14	10	22.22	
Rattus rattus	19	9	14	13	33:22	
Stenocephalem	16	11	35	25	51:36	
<i>ys albipes</i> Total	270	201	0.47	200		
	279	206	367	308	646:514	
Relative	24.0	17.76	31.6	26.55	55.69:44.3	
abundance	5		4		1	
(%) Taran	0.40	7.01	10.4	10.40	10.00.0 74	
Trap success	9.49	7.01	12.4	10.48	10.99:8.74	
(%)			8			

Age structure and seasonal variation

During the present study, a total of 785(67.67%), 262(22.59%) and 113(9.74%) adult, sub-adult and young mammals, respectively were recorded. A statistically significant ($\chi^{2=}$ 644.24, df = 2, P < 0.05) difference was observed in the total abundance of small mammals among the three age groups. Overall, adults had high (13.35%) capture rates, followed by sub-adults (4.46%) and young (1.92%) in 5880 trap nights. Seasonally, higher, 447(56.94%), 138(52.67%) and 92(81.42%) adult, sub-adult and young small mammals, respectively were recorded during the wet season (Fig. 4). Statistical seasonal variation was shown in adults (χ^2 =15.14, df = 1, P < 0.05) and young ones (χ^2 =44.61, df = 1, P < 0.05), but not in sub-adults ($\chi^2=0.75$, df = 1, P > 0.05). During the wet season, the number of trapped young ones increased by more than four times compared to the dry season (Fig. 4).

Seasonal variation in density and trap success

The overall small mammal density and trap success of the study area was 98.64/ha and 19.73%, respectively. Small mammal density and trap success also varied among habitat types and between seasons. Highest mean small mammal density was recorded in wooded grassland (152.04/ha) followed by farmland (147.96/ha) during the wet season. While the lowest mean small mammal density was 50/ha recorded in *Acacia* woodland during the dry season (Table 2). Overall, the highest (30.41%) and lowest (10%) trap success was recorded in wooded grassland and *Acacia* woodland habitats during the wet and dry seasons, respectively.

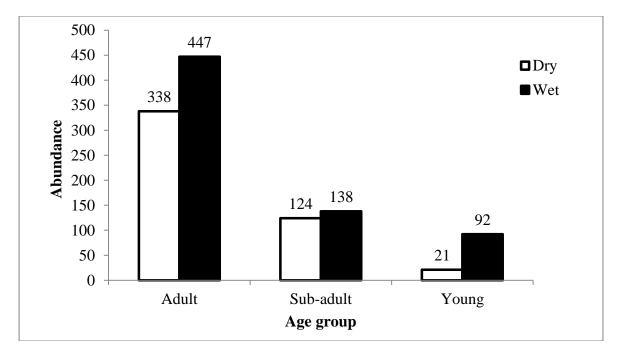


Figure 4. Seasonal variation in age groups of small mammals.

Table 2. Seasonal variation in small mammal density and trap success in six habitats.

	Season	Total	Density	Trap	Trap	
Habitat		captured	(ha-1)	Nights	success (%)	
Acacia woodland	Dry	49	50	490	10	
	Wet	86	87.76	490	17.55	
Bushland	Dry	75	76.53	490	15.31	
	Wet	89	90.82	490	18.16	
Farmland	Dry	134	136.74	490	27.35	
	Wet	145	147.96	490	29.59	
Grassland	Dry	76	77.55	490	15.51	
	Wet	107	109.18	490	21.84	
Riverine forest	Dry	61	62.25	490	12.45	
	Wet	99	101.02	490	20.20	
Wooded grassland	Dry	90	91.84	490	18.37	
	Wet	149	152.04	490	30.41	

DISCUSSION

Having a scientific knowledge about the seasonal change of small mammals is very essential to determine the small mammals' life history, patterns of population fluctuation and density occurrences as well as the population regulatory factors involved (Massawe *et al.*, 2011; Fischer *et al.*, 2012; Ofori *et al.*, 2015). It also helps to predict the rodent pest outbreak season and to apply appropriate rodent pest management strategies in a particular area (Massawe *et al.*, 2011).

In this study, higher number of individual small mammals was recorded during the wet than the dry seasons. This result goes in line with Tilahun Chekol *et al.* (2012), Redwan Mohammed *et al.* (2017), and Alembrhan Assefa and

Srinivasulu (2019). Capturing more individuals during the wet season is associated with the availability and quality of food and shelter. The presence of diverse herbaceous plants during the wet season may serve as a source of food and shelter for non-volant small mammals (Li *et al.*, 2015). Microhabitat features of a given area such as grass height and density, tree/shrub type and density and other features may also determine the species richness and abundance of small mammals during the dry season (Delcros *et al.*, 2015).

In contrast, Demeke Datiko *et al.* (2007), Tadesse Habtamu and Afework Bekele (2008), Sintayehu Workeneh *et al.* (2011), Demeke Datiko and Afework Bekele (2014), Delcros *et al.* (2015) and Gezahegn Getachew *et al.* (2016) reported more number of individual small mammals were documented during the dry season. This variation may be related with the differences in the degree of human induced disturbances, overgrazing, fire, diversity and abundance of natural predators and timing of the study period (Tilahun Chekol *et al.*, 2012; Alemrhan Assefa and Srinivasulu, 2019).

According to Mulatu Osie *et al.* (2010) and Kiros Welegerima *et al.* (2020), high individual small mammals were recorded at the early dry season due to the presence of sufficient food and shelter following the rainfall patterns. However, as the dry season progressed, the availability and abundance of natural resources such as food and water become scarce and hence, species richness and abundance of small mammals decline as a result of starvation and increasing mortality rate (Happold and Happold, 1990).

In the study area, seasonal human induced fire, deforestation, overgrazing and presence of natural predators particularly snakes may affect the species richness and abundance of small mammals. According to Mulatu Osie *et al.* (2010), due to the absence and/or reduction of plant ground cover during the dry season, small mammals may be exposed to natural predators and food starvation. Burned areas during the dry season may support few numbers of small mammal species and individuals (Happold and Happold, 1990).

In the present study, sex ratio was male biased during both seasons. This is in line with Afework Bekele (1996), Getachew Bantihun and Afework Bekele (2015), Gezahegn Getachew et al. (2016) and Shilereyo et al. (2020). Capturing of more males may be related to larger home range utilization behaviour of males to search for food or receptive females. Lower number of trapped females may also be associated with reproductive costs of females such as in parental care, pregnancy and lactation periods (Shilereyo et al., 2020). In contrast, Tadesse Habtamu and Afework Bekele (2008) and Alembrhan Assefa and Srinivasulu (2019) reported that the number of captured females was higher than the males, this may be associated with the variations in ecological conditions of the study areas such as variations in natural resources. According to the Trivers-Willard hypothesis, maternal diet status of female small mammals plays an important role in sex ratio bias, that is, females inhabited nutritionally deficient areas such as caloric content can produce more female offspring and then, female skewed sex ratio may occur (Rosenfeld and Roberts, 2004; Shilereyo *et al.*, 2020).

In this study, during both seasons, the abundance of adult small mammals was higher than the number of sub-adult and young small mammals. This is in agreement with the studies of Redwan Mohammed *et al.* (2017) and Alembrhan Assefa and Srinivasulu (2019), where capturing of more adult small mammals may be associated with their body size making it suitable for trappings or adults may have higher smelling capacity to human induced food items such as mixed peanut butter bait, as well as utilization of relatively larger home ranges.

In this study, the abundance of young increased during the wet season of the study period. Reproductive potential of females may be enhanced with the availability and quality of food items. According to Afework Bekele and Leirs (1997), Demeke Datiko et al. (2007), Tadesse Habtamu and Afework Bekele (2008), Sintayehu Workeneh et al. (2011), Tilahun Chekol et al. (2012), Getachew Bantihun and Afework Bekele (2015), Gezahegn Getachew et al.(2016), Redwan Mohammed et al. (2017), Alemrhan Assefa and Srinivasulu (2019), and Shilereyo et al. (2020), increasing in the abundance of lactating, pregnant and young of most small mammals during the wet season could be assisted by the availability of sufficient and nutritious food items and sufficient vegetation cover. Capturing low abundance of young during the dry season may be due to their vulnerability towards natural predators and harsh weather condition as a result of reduction in ground cover (Redwan Mohammed *et al.*, 2017).

Overall, trap success was higher during the wet season than the dry season. Among the six habitat types, the highest and lowest trap success and small mammal density were recorded in wooded grassland and Acacia woodland habitats during the wet and dry seasons, respectively. According to Afework Bekele and Leirs (1997), Mulatu Osie et al. (2010), Tilahun Chekol et al. (2012), Dawd Yimer and Solomon Yirga, (2013), and Redwan Mohammed et al. (2017), trap success and density in a given area and time may be attributed to several factors including habitat heterogeneity and productivity, availability of food and shelter, reproductive pattern, diversity and abundance of natural predators and degree of anthropogenic factors.

The study provided baseline information on the small mammal species composition and their temporal variations in Gibe Sheleko National Park. From the present study, it is clear that the small mammal species composition and abundance varied spatially and temporally. the identified Among species, Arvicanthis niloticus, Lemniscomys striatus, Mastomys awashensis, Mastomys natalensis, Rattus rattus along with Hystrix cristata and Tachyoryctes splendens were listed as the crop pests of the study area. Hence, understanding the dynamics of these species has a significant impact for rodent pest management planning and implementation. However, frequent ecological assessments are needed to see the overall seasonal variations of small mammals, as well as the causal factors involved.

ACKNOWLEDGEMENTS

The authors greatly acknowledge Addis Ababa and Wolkite Universities for their logistic and financial support. Moreover, the authors wish to thank all staff particularly field guides of Gibe Sheleko National Park for their kind support.

REFERENCES

- 1. Addishiwot Fekadu, Afework Bekele and Demeke Datiko (2015). Comparative study of species composition, relative abundance and distribution of rodents between exclosure and control sites in the Web Valley of the Bale Mountains National Park, Ethiopia. *Punjab Uni. J. Zool.* **30**:57–64.
- 2. Adugnaw Admas and Mesele Yihune (2016). Species composition, relative abundance and habitat association of rodents in Yekoche Forest, East Gojjam, Ethiopia. Int. J. Biodi. Cons. 8:216–223.
- 3. Afework Bekele (1996). Population dynamics of the Ethiopian endemic rodent, *Praomys albipes* in the Menagesha State Forest. *J. Zool. Lond.* **238**:1–12.
- Afework Bekele and Leirs, H. (1997). Population ecology of rodents of maize fields and grassland in central Ethiopia. *Belg. J. Zool.* 127:39–48.
- Afework Bekele and Yalden, D.W. (2013). The Mammals of Ethiopia and Eritrea. Addis Ababa University Press, Addis Ababa.
- Agerie Addisu and Afework Bekele (2015). Population structure of rodents in Alage, southern Ethiopia. J. Ecol. Nat. Envi. 7:7-13.
- Akpan, A. U., Esenowo, I. K., Egwali, E. C. and James, S. (2015). The checklist and abundance of small mammals in Idu, Akwa Ibom State, Nigeria. J. Appl. Sci. Envi. Mngt. 19:71–75.

- Alembrhan Assefa and Srinivasulu, C. (2019). Species composition and abundance of rodents in Kafta Sheraro National Park, Ethiopia: preliminary results. *J. Threat. Taxa* 11:13680–13689.
- 9. Alemneh Amare (2015). Conservation challenges of Gibe Sheleko National Park, Southwestern Ethiopia. *Nat. Res.* **6**:286–289.
- Aplin, K. P., Brown, P. R., Jacob, J., Krebs, C. J. and Singleton, G. (2003). Field methods for rodent studies in Asia and the Indo-Pacific. ACIAR Monograph No. 100, Pp 223.
- 11. Caro, T. M. (2001). Species richness and abundance of small mammals inside and outside an African National Park. *Biol. Cons.* **98**: 251– 257.
- Dawd Yimer and Solomon Yirga (2013). Mammals of the Mazie National Park, Southern Nations, Nationalities and Peoples Regional State, Ethiopia. SINET: Ethiop. J. Sci. 36:55–61.
- 13. Delcros, G., Taylor, P. J. and Schoeman, M. C. (2015). Ecological correlates of small mammal assemblage structure at different spatial scales in the savannah biome of South Africa. *Mammalia* **79**:1–14.
- 14. Demeke Datiko and Afework Bekele (2014). Habitat association and distribution of rodents and insectivores in Chebera Churchura National Park, Ethiopia. *Trop. Ecol.* **55**:221–229.
- 15. Demeke Datiko, Afework Bekele and Gurja Belay (2007). Species composition, distribution and habitat association of rodents from Arbaminch forest and farmlands, Ethiopia. *Afr. J. Ecol.* **45**:651–65.
- 16. Ejigu Alemayehu and Afework Bekele (2013). Species composition, distribution and habitat association of rodents in bir farm development and nearby natural habitat area, Ethiopia. *Int. J. Ecol. Envi. Sci.* **39**:195–202.
- Fischer, C. M. G., Baldi, G., Codesido, M. and Bilenca, D. (2012). Seasonal variations in small mammal-landscape associations in temperate agroecosystems: a study case in Buenos Aires province, central Argentina. *Mammalia* 76: 399–406.
- Gentili, S., Sigura, M. and Bonesi, L. (2014). Decreased small mammal species diversity and increased population abundance along a gradient of agricultural intensification. *Hystrix. Ital. J. Mammal.* 25:39-44.
- 19. Getachew Bantihun and Afework Bekele (2015). Diversity and habitat association of small mammals in Aridtsy forest, Awi Zone, Ethiopia. *Zool. Res.* **36**: 88–94.
- 20. Gezahegn Getachew, Balakrishnan, M. and Afework Bekele (2016). Species composition habitat association of rodents in Yetere Forest Central Ethiopia. *Int. J. E. Sci.* **42**:193–200.

- 21. Hadis Tadele, Afework Bekele, Solomon Wagaw and Simeneh Admasu (2020). Assessment of avifaunal assemblage and their distribution pattern across different habitat types of Gibe Sheleko National Park, South western Ethiopia. *Int. J. Biodi. Cons.* **12**:59–70.
- 22. Happold, D. C. D. and Happold, M. (1990). An ecological study of small rodents in the woodland savanna of Liwonde National Park, Malawi. J. Zool., Lond. **221**:219–235.
- 23. Happold, D. C. D. (2013). *Mammals of Africa. Volume III: Rodents, Hares and Rabbits.* Bloomsbury, London.
- 24. Happold, M. and Happold, D. C. D. (2013). Mammals of Africa. Volume IV: Hedgehogs, Shrews and Bats. Bloomsbury, London.
- Johansson, M. U., Abebe, F. B., Nemomissa, S., Bekele, T. and Hylander, K. (2021). Ecosystem restoration in fire managed savanna woodlands: Effects on biodiversity, local livelihoods and fire intensity. *Ambio* 50 :190– 202.
- Kassahun Abie, Belete Tilahun, Abel Feyisa, Tewodros Kumssa and Alemneh Amare (2019). Bird species diversity and distribution in case of protected area. *Species* 20:90–100.
- 27. Kingdon, J. (1997). *The Kingdon Field Guide to African Mammals*. Academic Press, London.
- Kiros Welegerima, Meheretu Yonas, Tsegazeabe H. Haileselassie, Brhane Gebre, Dawit Kidane, Massawe, A. W., Mbije, N. E. and Makundi, R. H. (2020). Abundance and microhabitat use of rodent species in crop fields and bushland in Ethiopia. J. Vert. Biol. 69: 20054.
- 29. Lavrenchenko, L. A. and Afework Bekele (2017). Diversity and conservation of Ethiopian mammals: What have we learned in 30 years? *Ethio. J. Biol.Sci.***16**:1–20.
- 30. Li, B., Ran, J., Yue, B., Zhang, M. and Wu, Y. (2015). Non-volant small mammals in landslides caused by the Wenchuan Earthquake in a fragmented forest of Sichuan, China. *Pakis. J. Zool.* 47:535–544.
- Loeb, S. C., Chapman, G. L. and Ridley, T. R. (1999). Sampling small mammals in Southeastern Forests: The importance of trapping in trees. *Proc. Annu. Conf. Southeast. Assoc. Fish. Wildl. Agen.* 53:415–424.
- Massawe, A. W., Mulungu, L. S., Makundi, R. H., Dlamini, N., Eiseb, S. J., Kirsten, F., Mahlaba, T., Malebane, P., Von Maltitz, E., Monadjem, A., Taylor, P., Tutjavi, V. and Belmain, S. R. (2011). Spatial and temporal population dynamics of rodents in three geographically different regions in Africa: Implication for ecologically-based rodent management. *Afri. Zool.* 46: 393–405.

- 33. Mesele Yihune and Afework Bekele (2012). Distribution, diversity and abundance of rodent community in Afro-alpine habitats of the Seimien Mountains National Park, Ethiopia. *Int. J. Zool. Res.* **8**:137–149.
- Monadjem, A. and Perrin, M. (2003). Population fluctuations and community structure of small mammals in a Swaziland grassland over a three year period. *Afr. Zool.* 38:127– 137.
- 35. Mulatu Osie, Afework Bekele and Balakrishnan, M. (2010). An ecological study on rodents of natural vegetation and farm lands in Siltie, Central Ethiopia. SINET: Ethiop. J. Sci. 33:59– 66.
- 36. Ofori, B.Y., Attuquayefio, D. K., Owusu, E. H., Musah, R. K., Quartey, J. K. and Ntiamoa-Baidu, Y. (2015). Seasonal changes in small mammal assemblage in Kogyae Strict Nature Reserve, Ghana. Int. J. Biodi. Cons.7:238–244.
- Redwan Mohammed, Afework Bekele and Balakrishnan, M. (2017). Species composition and pest status of rodents in Tendaho Sugarcane Plantation, Afar Region, Ethiopia. *Mammal Study* 42:31–38.
- 38. Rosenfeld, C. S. and Roberts, R. M. (2004). Maternal diet and other factors affecting offspring sex ratio: a review. *Biol. Repro.***71**:1063–1070.
- Shilereyo, M., Magige, F. J., Ogutu, J. O. and Røskaft, E. (2020). Small mammal community demography and reproductive seasonality under protection, pastoralism and agriculture in the Serengeti Ecosystem, Tanzania. Int. Biodi. Cons. 12:253–269.
- Sintayehu Workeneh, Afework Bekele and Balakrishnan, M. (2011). Species diversity and abundance of small mammals in Nechisar National Park, Ethiopia. *Afr. J. Ecol.* 50:102–108.
- 41. Tadesse Habtamu and Afework Bekele (2008). Habitat association of insectivores and rodents of Alatish National Park, northwestern Ethiopia. *Trop. Ecol.* **49**:1–11.
- 42. Tilahun Chekol, Afework Bekele and Balakrishnan, M. (2012). Population density, biomass and habitat association of rodents and insectivores in Pawe area, northwestern Ethiopia. *Trop. Ecol.* **53**:15–24.
- 43. Tsegaye Gadisa and Kitessa Hundera (2015). The reproductive and feeding ecology of rodents in Sekoru district, Southwest Ethiopia. *J. Ecol. Nat.Envi*.**7**:188–195.
- 44. Yalden, D. W., Largen, M. J. and Kock, D. (1976). Catalogue of the mammals of Ethiopia. *Mon. Zool. Italian. (Suppl)* **8**:1–118.