Effect of Natural, Aerial Crown Connections, between Leaves and Branches of Coconut Palms and Interplanted Citrus Trees on Interactions between Pheidole megacephala Fabricius and Oecophylla longinoda Latreille.

and anna gu

Seguni*, Z. S. K.; W. Mwaiko; C. Materu and V. Nyange and Sources and Sources

1. CONTRACTOR CONTRACTOR 2 2 To Barret - Course to S. L. am 19° -Abstract ograda boseta, la bas tele e t The Mullion action " 70 II. 1 23

The effect of natural aerial crown interconnections between coconut palms and interplanted citrus on survival and movements of Oecophylla longinoda colonies between the trees was studied in a coconut-citrus plantation at Kilmbwanindi in Tanzania. The overlapping leaves and branches of coconut and citrus trees facilitated movements of O. longinoda from the citrus trees to coconut palms and effected autor convito a statu a citad poi s anca. control of the coconut bug Pseudotheraptus wayi.

Crown connections also enabled Q. longinoda to forage between citrus trees and coconut palms aerially by by-passing the ground nesting inimical ant, Pheidole megacephala. In the absence of crown connections P. megacephala normally, prevented establishment of O. longinoda. Moreover when crown con-. nections were lost an O. longinoda colony became isolated and was easily displaced by P. megacephala. Interplanting coconut with citrus is economically useful and is also a sustainable way of managing P. wayi through the encouragement of O. longinoda. Smallholder farmers are strongly advised to adopt the cultural practice in order to effect protection of their coconut from P. wayi. It is a cost. effective method because farmers do not have to use insecticides to reduce populations of P.

megacephala. The color: Willion 2001 and

L AL MAN & COL TO LART IN

Key words: Oecophylla longinoda, Pheidole megacephala, Pseudotheraptus wayi, colony, forage, ಳ್ಳಿಕ ಡಲ್ವೆಟ್ ಕಿ¥್ರಿಟಿಂಗ್ ಕೆಲ್ ಕ್ರಾಂಟಿಂಗ್ ಗ 1.1. •202

-1.35 7 7 7 7 7 7

WITH SHOT

Shi to and the state

· . . . -ver as firm the state and state and

i stran in the realises g Introduction and said the set a Property in the analysis of the second second

In Tanzania, coconut is a smallholder crop cultivated mainly along a coastal strip 50 km wide. It is the backbone of the economy of most of the inhabitants of the coast and it provides food and shelter. Coconut production in Tanzania and elsewhere in Eastern Africa, with the exception of the Mozambique, is seriously affected by the coreid bug Pseudotheaptus wayi Brown (Heteroptera, Coreidae) (Way 1953). The insect pierces young nutlets between the ages of 1 and 4 months, causing abortion and falling of nutlets within two weeks of the attack: Such: nutlets bear several characteristic lesions and can easily be distinguished from those falling. from normal physiological causes such as water. stress, etc. Serious P. wayi damage can cause total loss of the potential crop due to premature . nutfall. In medium infestations losses can be as high as 50-80% (Way, 1953, 1954; Vanderplank, 1959a). In some cases, attacked, nuts may survive and develop into mature nuts, but they are often significantly undersized and highly contorted and fissured. Such nuts may be discarded or when they are collected dehusking" becomes very difficult (Way, 1953; 1983). They are also not very suitable for seednuts because the hard exocarp hinders smooth emergence of the plumule and roots. Sustainable con-

get of a grade mean of the toget 2.2.1. Tanzania J. Agric. Sc. (1999) Vol.2 No.1, 107-113.

trol of P wayr is by its naturally occurring predator ants Oecophila longinoda Latreille Hymenoptera, Formicidae)-which nests on various broad leaf host trees notably citrus, mango, "" clove, jackfruit, soursop, Syzigium spp and several other cultivated and wild trees (Seguni, 1997; Varela, 1992). Coconut farmers are therefore advised to interplant coconut with suitable host trees to encourage the presence of O. longinoda. The host trees are favoured by the ants because they harbour the necessary homoptera which produce honeydew necessary as a supplementary diet for O. longinoda. Secondly, the broad-leaves are suitable nesting sites. - <u>-</u> for the ants which are therefore able to build strong colonies. Thus O. longinoda gains access to palms by moving from the host trees in pursuit of prey and in this way offer protection by either distracting P. wayi feeding on inflorescences or by preying on nymphs (Mainush, 1991; Varela, 1992). In this study, investigations are made on the role of crown interconnections between host trees and coconut in facilitating survival and movements of O. longinoda between trees. Advantage was taken of a mixed coconut-citrus plantation in which there were natural aerial connections between leaves and branches of the interplanted trees and many of which were colo-... nised by O. longinoda and foraged by P. megacephala. The objective of the investigation --was to determine how the natural aerial connections affected the viability of colonies of O... longinoda in the tree crowns, in the presence of inimical ants, *P. megacephala*, on the ground.

Materials and Methods

Later Triget in Later in Later

The chosen plot of 90'trees was part of a 15 ha coconut plantation interplanted with citrus' trèes in the approximate ratio of three citrus trees to one coconut palm at Kiimbwanindi; about 70km south of Dar es Salaam city. The citrus trees, of an undetermined local variety, and the East African Tall palms were both about 14 years old and six and seven metres tall, respectively. They were grown either as rows of? citrus only or citrus and coconut alternating in ' the row, at 8 m apart in the row and 9 m between the rows. The low shrub vegetation in the plot was controlled periodically by hand slashing using a bush knife and the grass on the

ground was heavily grazed by cattle and remained sparse much of the year, sometimes leaving the soil almost bare. The proximity of the trees and their similar height enabled older coconut fronds to rest on and make crown contacts with adjoining citrus trees. Initial records of P. megacephala and of O. longinoda were made visually in October 1994 to determine their distribution and numbers at the tree bases, on the trunks and in the crowns of each tree in the plot and repeated at approximately six month intervals. The presence and abundance of P. megacephala was recorded on each tree using visual scores ranging from 0 to 5, where 0 = no ants seen during a five minute inspection; 1 = 1-20; 2 = 21-50; 3 = 51-100; 4 =101-200; and 5 = 201-500 ants. The scores were then converted into numbers by taking the averages of the score-ranges thus, 1 = 10.5(1-20); 2 = 35.5 (21-50); 3 = 75.5 (51-100); 4 $3^{\circ} = 175.5$ (101-250) and 5 = 375 (251-500). Observations were made at the bases and on the branches and crowns of each tree. The number -1of active O: longinoda nests were also counted and scores made of worker ants foraging on the branches. The scores were as follows: $0 \cong$ no ants seen during a five minute inspection; 1 = 3(1-5); 2 = 8 (6-10); 3 = 15.5 (11-20); 4 =35.5 (21-50); and 5 = 75.5 (51-100).

Colony differentiation was achieved by interacting worker ants from adjacent trees and observing whether fighting took place (Varela, 1992). Ants of different colonies fight aggressively. A detailed record was also made of incidences of coconut fronds making crown connections to neighbouring citrus trees. The records were repeated at approximately six month intervals for 36 months. A Lip the second as

us no nata first to book anatas Donal Results of the and the suball of the

4

. 19 . 12

•

The room is grant to be ready with

Table 1 shows the status of the two species of ants during the study period. In October 1994, P, megacephala occupied the bases of . most of the citrus trees and about half of the trunks in abundant numbers at tree bases and moderate numbers foraged the trunks and into the crowns. In March 1995, P. megacephala had occupied all citrus tree bases and most of their trunks. In October 1995, occupation of citrus tree bases by P. megacephala and numbers

P. megacephala	Citrus	October	March	October	March	Septembe
т		1994	1995	1 995	1996	1996
	▶% of tree bases	93.5	100 "	96.8	100	100
÷	occupied	10.0			·	
			92	72.6	100	85
:	% of tree trunks	51.6	92	/2.0	100	65
	occupied			. ,		
	Numbers/ tree base	188.5	309.3	306	359 ·	363
					· ·	
	Numbers/ tree	100.2	247.2	209	282	295.3
· · · · ·	trunk					
	Coconut .	· · ·	· ·			
	% of tree bases	96.7	100	100	92.3 ·	100
,	occupied					
	% of tree trunks	80	86.7	93.3	84.6	85
	occupied					
	Numbers/ tree base	194.1	195.5	355	360.6	375
			120	186.6	181	198
-	Numbers/ tree	87.5	120	100.0	101	190
	trunks				,	_
P. longinoda	Citrus		:		2,	
	% occupied trees	86.7	82.5	81.7	76.9	87
	Numbers/ tree	·30.2	37.6	38.7	28.7	23.9
	trunk	•				
	Nests per tree	4.9	5.48	4	5.1	3.1
	Coconut	1			- ,	
<u> </u>	% occupied trees	83.3	90	100	83.5	86.7
	Numbers/ tree	20.5	9	20	8.6	10
	trunk `				· .	
	Nests per tree	1.1	0.9	1.4	0.9	0.5

Cable 1. Occupation by P. megacephala and O. longinoda of interplanted coconut and citrus trees in a plot atKiimbwanindi .

per tree base and trunk remained high although the percentage of foraged trunks had decreased (Table 1). In March and September 1996, *P. megacephala* continued to occupy citrus in large numbers. In October 1994 most of the coconut bases and the majority of the trunks were foraged by large or moderate numbers of *P. megacephala*. In March 1995, occupation of palm bases and trunks by *P. megacephala* had increased (Table 1). In October 1995, *P. megacephala* occupied all coconut tree bases and foraged on most of the trunks in large numbers. In March and September 1996, coconut tree bases and trunks remained heavily foraged by *P.megacephala*. In both citrus and coconut trees occupation by *O. longinoda* remained high and fairly constant throughout the study period.

The distribution of the two species of ants in the citrus and coconut trees and the incidence of crown connections between the trees are shown in figures 1 a-e. In October 1994, (Fig. 1a) 68% of tree crowns were interconnected involv-

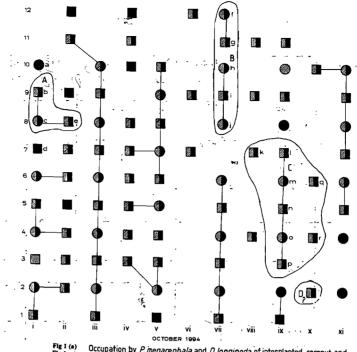


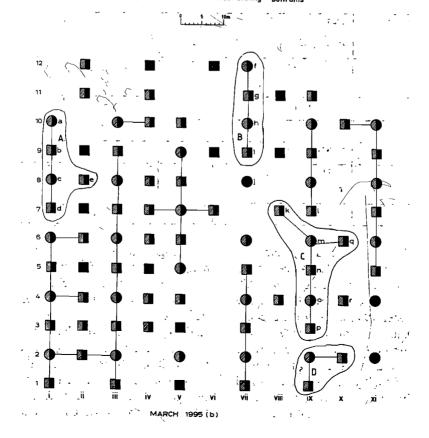
Fig 1 (a) Fig 1a-e:

-

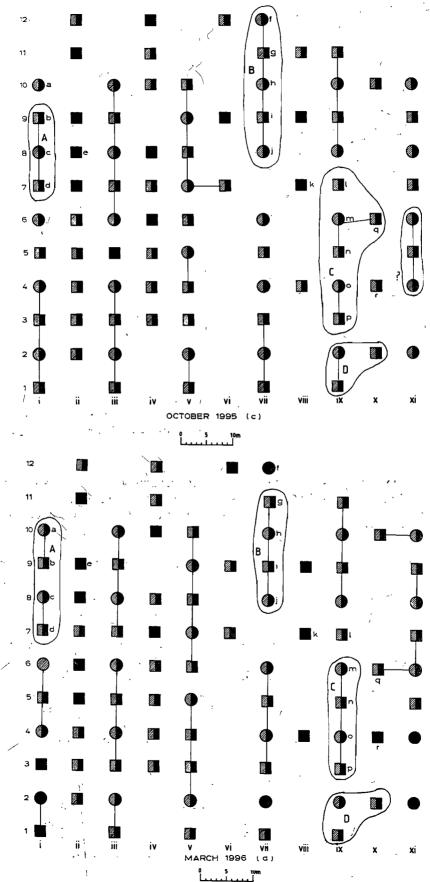
1.4

Occupation by *P. megacephala* and *O. longinoda* of interplanted coconut and citrus trees and the incidence of crown inter-connections in a plot at Kiimbwanindi.

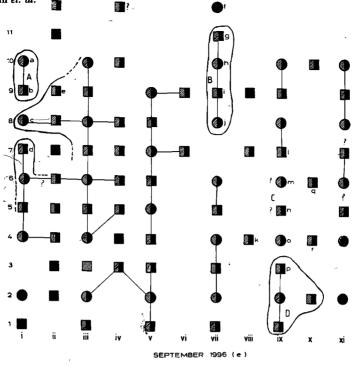
Squares represent citrus and circles represent coconut trees, cross hatching = 0.longinoda, Solid colour = P.megacephala and solid + cross hatching = both ants



Connections between leaves and branches 111



Reproduced by Sabinet Gateway under licence granted by the Publisher (dated 2012)



تلاسسنات Figure 1a - e: Occupation by *P. megacephala* and *O. longinoda* of interplanted coconut and citrus trees and the incidence of crow inter-connections in a plot Kiimbwanindi.

ing 83% of the coconut palms with fronds extending to 60% of citrus trees. Of the interconnected trees, only one pair (row ix, tree 1 and 2) (Fig. 1a) lacked O. longinoda. In March 1995, the number of crown contacts remained similar although some were in different trees. All the interconnected trees had O. longinoda (Fig. 1b). Crown interconnections decreased in October 1995 and involved 77% of coconut and 42% of citrus trees (Fig. 1c). In March 1996, (Fig. 1d) 83% of the coconut crowns were interconnected to 44% of citrus, and only one place (row 1, trees 1 and 2) that lacked O. longinoda. In September 1996, 67% of the total trees were interconnected involving 80% of coconut palms and 59% of citrus trees (Fig. 1e).

The interactions of three colonies of O. longinoda A, B and C were followed. In October 1994, colony A occupied citrus trees b and e (rows i and ii) (Fig. 1a) interconnected via coconut palm c. In March 1995 (Fig. 1b), there were interconnections between trees a,b,c, and d and trees a and d became occupied by the O. longinoda colony A. At the same time, the in-

terconnection with tree e was lost and the O. longinoda became isolated. One year later in October 1995 (Fig 1c), the interconnection to tree e remained severed and P. megacephala had displaced the O. longinoda. The interconnection to tree a was severed again but the O. longinoda persisted (Fig. 1c). In March 1996 (Fig. 1d), interconnections were restored between trees a and b, c and d but not with e which did not regain the O. longinoda (Fig./ 1e). In September 1996, tree c lost connection to trees a and b (Fig. 1e) but formed new connections with new trees on rows ii and iii which were seemingly taken over and foraged by a seemingly new colony. Tree d also became separated from the original O. longinoda colony in trees a and b and formed new connections with trees in the same row (Fig. 1e) and those of an adjoining row. This tree therefore, must have had its original O. longinoda colony taken over by the new colony. In October 1994, colony B was in interconnected with trees f,g,h,i and j (row vii) (Fig. 1a). In March 1995 (Fig. 1b), tree j was disconnected to f,g,h and i and consequently P. megacephala displaced the O. longinoda. In October 1995, the interconnection to tree j was restored and O. longinoda re-occupied the tree (Fig. 1c). In March and September 1996, interconnections to f had been lost together with the O. longinoda in it (Figs. 1d-e). Colony C occupied six citrus and two coconut trees in rows viii ix and x (Fig. 1a). In March 1995, only six trees were covered by the colony as the connections to trees l and r had been severed. Tree I formed new connections in the same row and possibly became foraged by a different O. longinoda colony. Tree r became isolated but O. longinoda remained (Fig. 1b). In October 1995, the connections of trees k to m, n, o, and p were cut off and subsequently P. megacephala eliminated the O. longinoda (Fig. 1c). The connections of tree I and r were severed but retained their O. longinoda. In March 1996, trees m,n,o and p were still connected to each other but trees k, l and r remained isolated and k and r lost their O. longinoda (Fig. 1d). By September 1996, most of the trees in row ix lost their interconnections while tree p formed new connections to trees with probably a new O. longinoda colony (Fig. 1e).

Discussion and Conclusions

The results demonstrate that the interplanting of coconut palms with citrus trees enables O. longinoda to spread aerially between the coconut palms and the citrus trees which usually contains high numbers of ants. In such cases P. megacephala prevents workers of O. longinoda from reaching neighbouring trees along the ground. Since O. longinoda was totally cut off from the ground by P. megacephala, the crown interconnections were critically important. This was evident when a connection was lost, when the isolated tree was taken over by P. megacephala. In contrast, when a new connection was made, O. longinoda was able to colonise it despite presence of P. megacephala. Crown interconnections would not be expected to be permanent as shown by variations during the present study. Wind and moisture stress which make palm fronds fold downwards and probably chance, may be involved in determining the abundance of crown connections. In the long term, the increasing height of palm trees will probably permanently separate the crowns from the adjoining citrus trees.

The results of the current study demonstrate the value of interplanting coconut with citrus trees in which the strong colonies of ants built can spread via the interconnecting branches and crowns of trees aerially, avoiding the competitor ant *P. megacephala* on the ground. Intercropping with citrus trees reduces the need to control the inimical *P. megacephala* with chemical baits such as Amdro, which is expensive, especially for low income smallholder farmers. Intercropping the coconut with citrus trees is therefore promising strategy for sustainable management of *P. wayi* in smallholder coconut cropping systems in Tanzania.

Acknowledgement

We are grateful to the Government of the Federal Republic of Germany through the German Agency for Technical Co-operation (GTZ) for supporting this research. We also would like to mention names of the following Pest Control staff members who contributed significantly to field activities; they are Mr K. Lema, and G. B. L Mwingira.

References

- Mainusch, R. 1991. Final technical report on research on the biology and ecology of *Pseudotheraptus wayi* (Brown) Heteroptera: Coreidae). Annual Report National Coconut Development Programme (NCDP), Pest Control Section, Zanzibar, Tanzania.
- Seguni, Z. 1997. Biology and control of Pheidole megacephala (Hymenoptera:Formicidae, Myrmicinae) especially in relation to use of Oecophylla longinoda (Formicidae, Formicinae) for biological control of Pseudotheraptus wayi (Heteroptera:Coreidae) in Tanzanian coconut cropping systems. PhD thesis, University of London, 246pp (Unpublished)
- Vanderplank, F. L. 1959a. Studies on the coconut pest *Pseudotheraptus wayi* Brown (Coreidae) in Zanzibar. II. Some data on the yields of coconut in relation to damage caused by the insect. *Bulletin of Entomological Research* 50: 135-149
- Varela, A. M. 1992. Role of Oecophylla longinoda (Formicidae) in control of Pseudotheraptus wayi (Coreidae) on coconuts in Tanzania. PhD thesis, University of London, 231pp
- Way, M. J. 1953. Studies on *Theraptus sp* (Coreidae), the cause of gumming disease of coconuts in East Africa. *Bulletin of Entomological Research* 44:657-668.
- Way, M. J. 1954. Studies of the life history and ecology of the ant Oecophylla longinoda Latreille, Bulletin of Entomological Research 45(1): 93-112.