Vol. 39(2), pp. 227-245, Dec. 2020 ISSN 1821-536X (print) ISSN 2619-8789 (electronic) **Tanzania Journal of Engineering and Technology** Copyright © 2020 College of Engineering and Technology, University of Dar es Salaam

#### Review Paper

### Potential for Increased Rural Electrification Rate in Sub-Saharan Africa using SWER Power Distribution Networks

#### Michael E. Irechukwu and Aviti T. Mushi

Department of Electrical Engineering, University of Dar es Salaam, Tanzania. \*Corresponding Author E-mail: aviti.bahati@gmail.com

#### ABSTRACT

Rural electrification rate (RER) in Africa is still low to date. Several countries in Sub-Saharan Africa have tried to address this problem using conventional singlephase two-wire or three-phase three-wire systems, however at large costs due to the nature of dispersed rural load centres, low load demand, and low population density. Another solution of off-grid generation creates associated health problems. Therefore, this paper undertakes a review of a single wire earth return (SWER) network as a RER improvement solution. The paper undertakes intensive literature review to elucidate challenges and solutions to the implementation of SWER technology. Advantages of SWER technology discussed make it the choice for RER improvement in Sub-Saharan African countries. After that, a case study is selected in rural Tanzania, and a preliminary SWER network design is undertaken.

*Keywords:* Single wire earth return (SWER), power distribution networks, rural electrification rate (RER).

#### INTRODUCTION

Majority of grid-connected rural electrification (RE) technology in Africa are the single-phase two-wire (SPTW) distribution system and the three-phase three wire (TPTW) distribution system, conventional technologies. called Mahanthege (2015) cited a study that presented data of rural electrification rate (RER) in Sub-Saharan Africa at about 14.2%. This is an alarming situation that suggests of existence of barriers to achieving higher RER in some perspective. The literature suggests that the first barrier to be high investment cost of installing SPTW and TPTW because of using two or more conductors which necessitate erecting large number of poles to support these heavy lines. For example, the

governments of South Africa and Zimbabwe invested huge amounts of money to rural electrification projects using these conventional technologies (Davidson and Mwakasonda, 2004). The second barrier is the scattered rural population which results in low demand connection, thus producing low per benefit-cost-ratio  $(B_{CR})$ . The third barrier is low population density in rural areas with low-income levels, thus resulting to small sized electricity demand. These three are thought to discourage utilities in increasing RER in Sub-Saharan Africa (Golumbeanu and Barnes, 2013). As such to reverse this trend, for these poor countries the access to electricity must preferably be planned as one component of a rural development process (Zoomers, 2014). One might suggest the local

generation of electricity using available fossil fuels to effectuate RER improvement, as a solution. However, local generators that produce electricity thermally have been shown to cause health problems - diseases of several kinds, in Sri Lanka (SLEMA, 2020). This is due to the fumes, emissions, etc. that are produced as by-products of the electricity generation process. Other places of Africa have proposed RER improvement through solar minigrids such as those found in Kenya, and Uganda (Bahaj et al., 2020). This improved RER act as a bringer of improvements to economic the populations. since technological developments happen with reliable power (Ferguson et al., 2000).

However, there is a technology that uses single wire that can effectively supply scattered rural populations at a supposedly cost-effective method. This technology is called single wire earth return (SWER) distribution system. The technology calls for stringent voltage and current limits observance so that the dangers arising from touch and step potential are alleviated. It was developed and first implemented in New Zealand around 1925 (Mandeno, 1947), then it spread to Australia (Nobbs, 2012). Further, it has implemented in Sri been Lanka (Mahanthege, 2015), Brazil (Luciano et al., 2012), Namibia (Himmel and Huysen, 2002), South Africa (Kessides et al., 2007), Tunisia (Cecelski et al., 2005), Ghana (Iliceto et al., 1989) and Uganda (Bakkabulindi et al., 2012; Bakkabulindi et al., 2009; Da Silva et al., 2001). Realizing the potential of SWER, some researchers suggested it as a feasible electrification for a settlement in Rwanda (Solange, 2017); Tanzania (Irechukwu, 2020; Irechukwu and Mushi, 2021; Meijer, 1995); a minigrid extension in Uganda (Bakkabulindi, 2012); and a future rural electrification plan for Nigeria (FMPWH, 2016). These are very few literatures that elucidate the technical and economic

aspect of SWER technology in Africa. This lack of literature causes lack of comprehensive understanding of the benefits and/or drawbacks of SWER technology for Africa, especially the rural applications. For example, a proposed SWER design in Botswana showed drastic cost reduction of about 17.83% the cost of 2002). 33 kV TPTW (Anderson, Therefore, this paper is an attempt to address this literature and knowledge gap by providing a systemic analysis of available literature and document all benefits and drawbacks that have been or can be accrued by the African countries by utilizing SWER technology.

#### CHALLENGES LIMITING WORLDWIDE APPLICATIONS OF SWER

This section presents challenges that plague and as a result limit pervasive applicability of SWER technologies globally and especially Sub-Sahara Africa. These challenges include, but not limited to, high benefit-cost-ratio; low load capacity; high reactive losses (Momoh *et al.*, 2019); more than average energy losses of the conventional technologies; and voltage regulation.

### High Benefit-Cost-Ratio

Rural electrification rate can be measured using a metric called benefit-cost-ratio  $(B_{CR})$ . The ratio should be  $B_{CR} \ge 1$  to deliver net value to the utility's project. Others denote it as BCR (Karki, 2004), while others call it benefit cost analysis factor (Parmar, 2016; Sidhu et al., 2018). The RER in Sub-Saharan Africa has slightly increased from 5% in 2002 (Davidson and Mwakasonda, 2004) to 22% in 2017 (IEA, IRENA, UNSD, WB, WHO, 2019) due to the costly nature of distribution system installation faced by the utilities. On utilities side, this high  $B_{CR}$ is undesirable. On the other hand, rich countries such as US has achieved wider

access to electricity in the scattered rural communities by subsidizing companies or utilities which install electricity distribution infrastructures (Yuan, 2015), and as such it has provided low-cost technologies for rural electrification, one being the SWER. This has been achieved, for these projects, by realizing low  $B_{CR}$  defined as follows (NER, 2001).

$$B_{CR} = \frac{P_{vfs}K_{s}K_{val}}{D_{l} + D_{o}m^{+}(P_{vfl}L_{rmc}K_{L})} \qquad \dots \dots \dots \dots (1)$$

Benefit-cost-ratio in (1) incorporates the following variables: the present value for electricity sales denoted as  $P_{vfs}$ , the amount of electricity in kWh sold in a year denoted as  $K_s$ , the value of electricity in kWh denoted as  $K_{val}$ , the discounted value of investment stream denoted as  $D_{I}$ , the discounted value of operations and maintenance costs each year denoted as  $D_{om}$ , the present value of losses denoted as  $P_{vfl}$ , the long range marginal cost for distribution denoted as  $L_{rmc}$ , the kWh losses in a year denoted as  $K_{I}$ . However, this is easy to plan for but harder to implement because other factors challenge cheap SWER technology implementation

in rural areas because of low consumption (Karki, 2004; Maunsell Limited, 2006; Rudnick *et al.*, 2014). Despite these challenges, Cuba has achieved 28.8%  $B_{CR}$  for its SWER implementation compared if they used the conventional TPTW (Monteagudo, 2014).

#### Voltage Regulation and Transmission Loss Issues

Second challenge that faces applicability of SWER system is voltage regulation (VR) and transmission losses. This system can efficiently supply loads connected within 25 km from the distribution transformers (Louie et al., 2015), thus it can be modelled as a short transmission line. Consider Figure 1 showing a model of this short transmission line of length  $l \leq$ 80 km. The variables are: sending end voltage denoted by  $V_s$ , sending end current denoted by  $I_s$ , resistance and reactance expressed as R and X both measured in  $\Omega$ /m. Therefore, for line of length l forms line impedance Z = R + jX, receiving end current and voltage denoted by  $I_R$  and  $V_R$ respectively.

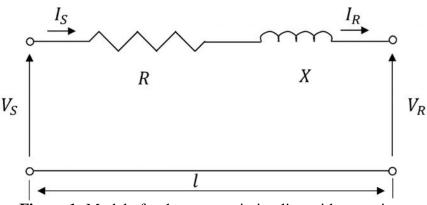


Figure 1: Model of a short transmission line with two wires.

Therefore, using Kirchhoff's current and voltage laws (KVL and KCL) with *ABCD* parameters, equation (2) is obtained (Grainger and Stevenson, 1994).

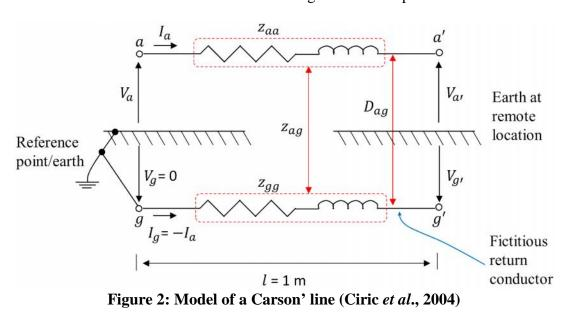
Equation (2) has the following parameters: A = D = 1,  $B = Z\Omega$ , and C = 0 S. Therefore, line regulation (*VR*) and line loss (*P*<sub>loss</sub>) are defined by Equation (3) and (4), respectively.

$$P_{loss} = |V_S||I_S|\cos\varphi_S - |V_R||I_R|\cos\varphi_R$$
.....(4)

These equations contain the following variables:  $\varphi_s$  and  $\varphi_s$  are the power factor angle of the sending end and receiving end respectively. The single line design of SWER in Figure 1 poses a challenge to maintain these (3) - (4) in acceptable limits. Here, the deciding factor is the impedance and power factor. Voltage fluctuation (or regulation) is reported to challenge the high penetration of solar photovoltaic (PV) energy into the SWER distribution system (Guinane et al., 2012). Results show voltage rises across the low voltage (LV)network exceeding regulatory standards with the high penetration of PV in SWER networks. These networks could also be fed on both ends using PV and SWER, backed up by a diesel generator in a bidirectional setup, such as the one in Philippines (Sumaya et al., 2019). Technology advances e.g., efficient transformers, better cable design, etc. have enabled the reduction of distribution network losses from 16% in 1926 to 7%, globally (ETSAP, 2014).

#### **Carson's Line Model**

Carson (1926) pioneered the derivations that computed the impedances of overhead conductors with earth return. Other researchers (Ciric et al., 2004; Kersting, 2005; Kersting and Green, 2011) used the inspiration of Carson's work to compute the impedances using numerical methods. They considered the Carson's line to be a modification of Figure 1 in the following way. A single return conductor with a selfgeometric mean radius (GMR) of unit length conductor a - a' running parallel to the ground (earth), carrying current  $I_a$ , with its return circuit g - g' beneath the earth (also known as the fictitious conductor). The return conductor is located at a distance  $D_{ag}$  below the overhead line, shown in Figure 2. This  $D_{ag}$  depends on the soil resistivity ( $\rho_{e}$ ), thus different soils will have different characteristics shown in Table 1 (Samra, 1972). The variable  $Z_{aa}$  is the self-impedance of the line,  $z_{ag}$  is the ground mutual impedance, and Z<sub>a</sub> is the ground self-impedance.



100

	U X	, ,		
Ground type	Organic wet soil	Moist soil	Dry soil	Bedrock

 Table 1: Soil Resistivity (Source: Samra, 1972)

10

Using the KVL, the Carson's line equations are obtained as equation (5), which is a modification of equation (2) because of the ground return effect. Where the potential drops  $V_a$ ,  $V_{a'}$ ,  $V_g$ , and  $V_{g'}$  are all measured with respect to same reference ( $V_g = 0$ ).

Resistivity (p)

$$\begin{bmatrix} V_a - V_{a'} \\ V_g - V_{g'} \end{bmatrix} = \begin{bmatrix} z_{aa} & z_{ag} \\ z_{ag} & z_{gg} \end{bmatrix} \begin{bmatrix} I_a \\ -I_a \end{bmatrix} \quad \dots \dots \dots (5)$$

Further manipulation of equation (5) yields the potential  $V_a$  as the function of line selfimpedance, ground correction factors and the line current, see equation (6). The ground correction factor is approximated by ground self and mutual impedances  $as(z_{gg} - 2z_{ag})$  in equation (7). Further computations pertaining to equation (7) are outlined by Ciric *et al.* (2004).

$$V_a = (z_{aa} + z_{gg} - 2z_{ag})I_a \equiv Z_{aa}I_a \dots (6)$$
$$Z_{aa} \cong z_{aa} + z_{gg} - 2z_{ag} \dots (7)$$

#### **Ground Resistance**

Design challenge faced in the installation of SWER system is ensuring that the earth resistance (r) isolation at the and distribution transformer is within acceptable limits (Nebi et al., 2017; Solange, 2017). The isolation transformer is very important because it is often used to prevent the SWER ground currents from causing earth current faults on the main medium voltage (MV) network. There have been cases of burning of earthing electrodes and wooden poles due to poor earthing (Catriz et al., 2019; Nobbs, 2012), and this is expensive as this hardware has to be replaced after every burning. To avoid such dangers and costs, the installation site must possess low or

medium earth resistivity  $(P_{i})$ , because this allows cheap cost of grounding the earthing electrodes and protection of equipment (Iliceto et al., 1989). Therefore, it is of utmost importance to prevent dry out soil by fast evaporation near the electrodes, as this will cause an uncontrolled increase in resistance and cause thermal instability, which is checked by employing Ollendorff formula (Iliceto et al., 1989).

10.000

1.000

Unit

 $\Omega m$ 

Where  $V_{\epsilon}$  is potential of electrode above that of earth;  $\lambda$  is heat conductivity of the soil; and  $\theta_{\epsilon}$  is the temperature rise of the electrodes and contiguous soil above the ambient. Soil resistivity is affected by  $\theta_{e}$ , moisture, and percentage of salts in the soil. Practically, for 50 Hz currents, the earth path that allows the current to flow is limited by the skin depth (<u>ð</u>). Conservatively, the current density should not exceed 200  $A/m^2$ , in the vicinity of the grounded electrode for more than one second (Meijer, 1995). The efficient grounding was experimentally shown to result to maximum and efficient power transfer (Neste et al., 2016), albeit that was a wireless system.

#### Limited Power Handling Capability

Power is supposed to flow with minimal losses in a SWER network, as was previously shown by equation (4). Using Figure 2 and taking node *i* to enclose point *a* and node *j* to enclose point *a'* then the power flow can be computed by Equations (9) – (11) observing the power mismatch criteria equations (12) – (13). The variables are explained as following: -  $I_{ia}$  and  $I_{ia}$  are current injections at node *i*;

 $S_{ia}$  and  $S_{ig}$  are the scheduled power injection at node i;  $Y_{ia}$  is the admittance of all shunt elements at node i;  $Y_{iag}$  is the admittance of all ground mutual shunt elements;  $V_{ia}$  and  $V_{ig}$  are phase voltage and ground voltage at node i;  $J_{ia}$  and  $J_{ig}$ are current flowing on a section l of the SWER line;  $m \in M$  is the set of line sections connected downstream to node j; and  $\Delta S_{ia}$  and  $\Delta S_{ig}$  are power mismatches at node l.

$$\begin{bmatrix} I_{ia} \\ I_{ig} \end{bmatrix} = \begin{bmatrix} S_{ia}/V_{ia}^* \\ -I_{ia} \end{bmatrix} - \begin{bmatrix} Y_{ia} & Y_{iag} \\ Y_{iag} & 0 \end{bmatrix} \begin{bmatrix} V_{ia} \\ V_{ig} \end{bmatrix} ..(9)$$

$$\begin{bmatrix} V_{ja} \\ V_{jg} \end{bmatrix} = \begin{bmatrix} V_{ia} \\ V_{ig} \end{bmatrix} - \begin{bmatrix} Z_{aa} & Z_{ag} \\ Z_{ag} & Z_{gg} \end{bmatrix} \begin{bmatrix} J_{la} \\ J_{lg} \end{bmatrix} \dots \dots (11)$$

$$\Delta S_{ia} = V_{ia} (I_{ia})^* - Y_{ia}^* |V_{ia}|^2 - S_{ia} \dots (12)$$

Single wire earth return networks can reach their power and voltage design capacity due to unprecedented electrical demand brought about by proliferation of end user loads. When this happens, switched capacitors can be employed to provide voltage support (Shammah et al., 2013). This solution was also deployed by Ergon Energy (Lowry et al., 2012). Ergon implemented it in the Queensland's 64,000 km of SWER networks and its efficacy was verified experimentally. In addition, charging they alleviate reduce or capacitance current associated with Ferranti effect on long SWER lines. Distribution static compensators discussed (DSTATCOM) by Mirazimiabarghouei (2017)and Mirazimiabarghouei et al. (2016) are installed to regulate the flow of reactive power by injecting or absorbing it from the distribution networks, when the need be, to

improve voltage profile, power factor, and voltage stability of the network.

#### **Improving Voltage Profile**

Voltage profile of a SWER line can be improved using single phase voltage regulators. However, these may not function so well if a large increase on load demand on SWER line happens with accompanied voltage distortions or VR (Hosseinzadeh et al., 2011). In this case an upgrading of a SWER system to handle this VR problem is proposed using either switched reactors. saturable reactors (Mayer et al., 2006) or DSTATCOMS. However, this comes at a high cost to the installation (Mirazimiabarghouei, 2017). The DSTATCOMS works better whenever they are installed on the customer side to provide the needed voltage support, rather than upstream in the network. The DSTATCOMS can cause peak value of line voltage limit at the customer terminal by injecting active (P) and reactive (Q)power at constant apparent power (S). This action ensures stable operation of the line.

Other studies (Kashem and Ledwich, 2004: Kashem and Ledwich, 2002)proposed installation of distributed generators (DG) in the SWER network to aid in improving voltage profiles, reduce the system losses as well as costs (Hosseinzadeh and Rattray, 2008; Vo et al., 2013). These DGs control system is set to respond very fast to system changes, thus performs power factor correction and correct any VR while at the same time helping to reduce power losses in the SWER system. System reliability is improved as well. The reliability improvement is due to the SWER design being able to carry less reactive and active losses in the system compared to the conventional technologies (Bank, 2018).

#### THE DESIGN OF SWER **DISTRIBUTION SYSTEM**

Single wire earth return (SWER) system is composed of the following components (Brooking et al., 1992): (1) isolation transformer with rated voltage 11 kV/ 6.35 kV and power rating 25 - 300 kVA; (2) distribution primary 6.35 kV and two secondary low voltages of 230 V or 240 V; (3) aluminium steel clad steel reinforced (ACSR) conductor; (4) earthing system which also is the return path; (5) support poles - either stainless steel or wooden; and (6) the transformer secondary is protected by a standard high-rupture (HRC) fuse or low voltage capacity circuit breaker. Figure 3 shows the complete SWER distribution system from the grid to the customer supply side.

### **Safety Feature of SWER Line**

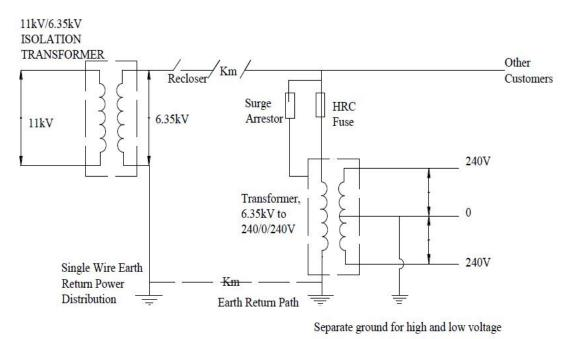
The SWER line does not use the common electrical safety feature - since it lacks a traditional metallic return to a neutral shared by the generator. Instead, the safety is assured from its design of isolation transformers. These isolate the ground both the generator and user. from However, still there is possibility of stray voltages injuring people and livestock in the vicinity of the line. Therefore, grounding is critical to ensure that only 8 A is the limit of ground current flowing (Grad, 2014). These earth grounds are duplicated to assure increased safety.

Duplication of the ground points assures that the system is still safe if either of the grounds is damaged. In fact, the duplicated ground in SWER leads to zeroing (Bank, 2012) because the resistance on the ground between them is much greater than the resistance of the wire.

#### Cost Structure of SWER Network Comparing with Conventional Technologies

The SWER network attracts capital costs at around 55.5% of an equivalent SPTW network (EU Energy Initiative, 2015). In addition, SWER cost is about 40% of a TPTW network costs. One might ask, how does the cost saving occur? The answer is the massive reduction in the hardware to be used in SWER erection as compared to those conventional methods. Pragmatically, it can be looked at as follows: TPTW requires seven (07) poles per km with spans of 100 to 150 m; while SWER requires spans of about 400 m thus reducing the poles per km to 2.5 poles (The World Bank, 2006).

On its entirety, SWER distribution system is a very simple structure to construct because it only requires one live wire and the earth as return conductor. However, this is easier said than what the actual construction takes, since lack of technical know-how limits its applicability in Sub-Sahara region.



# Figure 3: Configuration of SWER distribution system –isolation transformer rated 11 kV/6.35 kV, distribution transformer rated 6.35 kV/240V, and customer side

#### The limited technical know-how

Despite the envisaged low investment costs required for SWER implementation, the technology has not been widely incorporated into power distribution planning in Sub-Saharan Africa, thereby rendering vast regions un-electrified. This is thought to be brought about by limited or lack of sufficient technical know-how that is prevalent in many utilities in the region. In 2010, it was estimated that some 2.5 million new engineers and technicians would be needed in sub-Saharan Africa alone if that region is to achieve some of Millennium Development Goals the 2010). (UNESCO, For example, in Tanzania, the University of Dar es Salaam currently graduates about 60 electrical engineering students per year. The situation in other regions of sub-Saharan Africa is not very much different. That number of skilled engineering graduates is not enough to allow fully devotion to work on SWER technology, to reap its benefits. However, with time and proper investment in engineering education, this trend might change for the better (The World Bank, 2014).

#### SWER TECHNOLOGIES IN AFRICAN COUNTRIES

Australia has always been a leader in application of SWER technology. For example, by year 2012 she had installed total of 64,000 km of SWER lines (Lowry *et al.*, 2012). This is a big contrast to the few African countries that have installed few km of SWER technology to increase RER so that they may improve quality of life (Karki, 2004). African countries that have successfully installed SWER are Namibia (Momoh *et al.*, 2019), Tunisia, and South Africa. In this section, the paper will present the implications of the SWER on RER of these mentioned countries.

#### Namibia

Prior to 1998, Namibia power utility, namely NamPower used to connect to the grid about 5,700 rural households annually at a cost of US\$ 923 per connection (Himmel and Huysen, 2002; AEI, 2012). This trend changed when the utility adopted SWER technology, for whence the connections rose to 14,800 rural households connected annually at a cost of US\$ 384.6 per connection. Table 1 shows this 260% connection increment at a

reduction of 40% of the cost per connection scenario comparing to before SWER, which is thus an improved RER.

# Table 1: Costs and connections before and after SWER adoption in Namibia (AEI,2012; Himmel and Huysen, 2002)

Period	Cost (US\$/Connection)	Connections/Year	
Before 1998– conventional	923	5,700	
After 1998 – adoption of SWER	384.6	14,800	

#### South Africa

Eskom, the power utility of South Africa adopted SWER applications in the year 1992 (Eskom, 1996). This move boosted the RER from 28% to 42% by 2001 (AEI, 2012). Consider this, before the year 1992, about 80,000 rural connections were made per year. With SWER adoption, this number changed to 390,000 rural connections per year (NER, 2001). This was possible because the connection costs dropped from US\$ 1,000 per connection to US\$ 445, and as a result the SWER's cost per km became US\$ 3,650 a very low  $B_{CR}$ , therefore, profitable to the utility and thus Table 2 displays this improvement scenario.

# Table 2: Costs and connections before and after SWER adoption in South Africa (AEI,2012; Eskom, 1996; NER, 2001)

Period	Cost (US\$/Connection)	Connections/Year	
Before 1992 – conventional	1,000	80,000	
After 1992 – adoption of SWER	445	390,000	

#### Tunisia

The progressive Tunisian government had made increased RER one of its development goal in the mid-1970s, reaching a 6% RER. Through her utility company, Tunisian Electricity and Gas Company (Société de l'Electricité et du Gaz – STEG) the country invested massively in rural electrification (Cecelski et al., 2005). The company decided to use different technology а from the conventional - SPTW and TPTW, called Mise A La Terre (MALT) which is a three phase-phase/single-phase technology (Karhammar et al., 2006). Between 1977 to 1986, MALT enabled to raise the RER because to 28% of dramatic costs reduction, thus exceeding targets repeatedly. learning about After advantages realized with **SWER** 

installation, STEG gave it a shot in the 1990s so that they could increase the RER. During the SWER implementation, a cost reduction of 26-30% as compared to MALT was realized (Cecelski et al., 2005). STEG electrified about 425 villages in a span of six years. Further implementation of SWER up to year 2000s, achieved an 88% RER - about 600,000 rural connections per year. Then consistent efforts realized 97% RER by year 2012 (AEI, 2012). The World Bank reported a 37% cost reduction when using SWER as opposed to conventional technologies (World Bank, 2006). The information discussed in this section is encapsulated by Table 3, showing the RER increment and massive cost reduction by implementing SWER.

Period	Cost (US\$/Connection)	Connections/Year
Before 1990s – conventional and MALT	1,350	28,500
After 1990s – adoption of SWER	670	135,000

## Table 3: Costs and connections before and after SWER adoption in Tunisia (Cecelski *et al.*, 2005; World Bank, 2006)

#### RURAL ELECTRIFICATION IN SOUTHERN AFRICAN COUNTRIES

In Southern African Development (SADC), cost of rural Community electrification by grid extension to small, remote and dispersed loads is expensive, featuring high  $B_{CR}$  thus leading to energy poverty (Gonzalez-Eguino, 2015). This has acted as the main barrier for financing projects that will increase RER, thereby, forcing these countries governments to rely heavily on foreign aid (Kimambo and Nielsen, 2012). However, in 2009, these countries resolved to tackle the RER

improvement issues on Member States level (SADC, 2010). One proposed strategy put forth by SADC is the use of SWER. Table 4 shows the RER discrepancy between Southern Africa Development Community (SADC) countries that had adopted SWER and those who didn't by the year 2006. Those few who had not adopted SWER exhibited less than 10% RER. This shows the promise held by application of SWER technology the overall to rural electrification of SADC countries.

Table 4: Rural electrification levels in SADC Countries in year 2006 (Kapika and<br/>Oguah, 2018; Kimambo and Nielsen, 2012; SADC Statistical Yearbook, 2015)

Country	Population (millions)	Rural population (millions)	RER (%)
Tanzania <sup>1</sup>	40.63	30.28	49.3 <sup>2</sup>
Angola	20.2	9.1	4
Botswana	1.8	0.8	9
DRC	55.6	37.4	2
Lesotho	1.9	1.5	1
Malawi	12.8	10.5	1
Mozambique	20.1	13.8	2
Namibia	2	1.3	12
South Africa	48.2	19.4	50
Zambia	11.6	7.5	3
Zimbabwe	12	7.6	8
Eswatini	1.2	0.8	5

<sup>1</sup> Tanzania was not a SADC member in year 2006

<sup>2</sup> Tanzania RER for 2006 was not obtained, therefore authors used the data of 2013

#### CASE STUDY IN TANZANIA

Up to this point, the authors have reviewed the applications of SWER, its challenges, and its advantages in the SADC countries. It was shown that it is possible to assist other development efforts to improve RER through the technology. In the outset, up to 2016, Tanzania's 46% power consumption of rural areas comes from off-grid generators (Eberhard *et al.*, 2016). To avoid planning RE as an emergency, it is better to partake normal conditions planning as suggested by Khator and Leung (1997) because of its advantages. This is suggested because of the activities involved – planning for the power flow, feeder and substation installation, and others. Therefore, this section selects a model rural location in Tanzania and design the electrification scheme from the grid, using SWER (Irechukwu, 2020; Irechukwu and Mushi, 2020; Irechukwu and Mushi, 2021). This village is called Homboza, located in Pwani (Coast) Region of Tanzania at coordinates: and  $38.8205^{\circ}$ E. It has a  $7.3238^{\circ}S$ population of about 1,565 people, where the economic activities are small scale agriculture. The reason to select this location impart benefits is to of electrification to the community, which were shown in another similar location in Tanzania (Ngowi et al., 2019), India (Jamasb et al., 2015), and Zimbabwe (Davidson and Mwakasonda, 2004). Further, grid connection feasibility depends on community size and the distance from the closest grid point (Juanpera et al., 2020; Karhammar, 2006), and for the case study of this paper, the community size is sparse populated, about 20 km from the grid, and rural location. Da Silva et al. (2001) showed a cost saving of 29% for a RE in Uganda, if SWER is used to connect about 200,000 inhabitants of rural remote areas. It should be noted that Uganda and Tanzania are geographical neighbours, so a solution working in one can be applied with little adaptation to another, case in point the Ntenjeru village (Bakkabulindi et al., 2009). This is interesting, because few years back in the 1990s, Meijer (1995) had already proposed electrifying Tanzania rural areas using SWER technology. Current task here is cementing that work started those times back and working out a possible implementation, starting with load demand estimation.

### Load Demand of Homboza

Field data were collected for 24-hour electrical power usage by fittings and appliances used in typical houses, and those that the villagers wanted to use, but did not have at the moment (Figure 4). The estimated peak load was about 139.7 kW.

This data was used to design and size the transformer shown by Table 5 followed by a SWER line design shown in Table 6 for the 20 km length. This design is based on consultations with Rural Energy Authority (REA) engineers and the data they provided. Further, note that instead of using single 200 kVA transformer, the design has chosen two transformers rated 100 kVA each (Table 6). Bakkabulindi et al. (2013) specified ACSR for Uganda SWER network, similarly this paper chooses the same for Homboza. All these specifications and other materials are displayed in Table 6. The grounding is proposed using readily available materials such as animal dung and wood coal to fasten the attainment of results and minimizing cost, similar to what Adesina and Akinbulire (2020) proposed in Nigeria. Earth resistance tests are planned to be carried out annually on all the transformers using earth resistance tester (Agugharam et al., 2020), so that if any problems are present, they can be arrested before they can cause damage.

### Possible Future Expansion due to Increased Demand

The 20 km long SWER line designed for the Homboza village can be expanded to increase its capacity (Wolfs, 2005) or convert to TPTW system, if and when the load demand warrants it. These loads can applications which pump work be efficiently on three-phase power. The conversion can be achieved by a converter technology developed by an engineer named Charles F. Scot in the late 1890s. The technology bears his name - Scot Transformer (Wolfs, 2013). Technical details about how to design the Scot Transformer are covered in detail by Wolfs (2013). The second option to choose from for the case of increased load growth is to upgrade the network to medium voltage SWER network using the customer data (Hosseinzadeh and Mastakov, 2008). This method will provide real time solution to

the actual load growth observed giving accurate required capacity upgrades. The third capacity enhancement technique is to employ controllable reactors which can increase the capacity to about 85% as was the case for the North Jericho SWER line (Wolfs, 2005; Wolfs *et al.*, 2007) and Central Queensland line (Hesamzadeh *et al.*, 2008).

The 240–0–240 V distribution transformer may enable the connection of motors rated 480 V at less than 12 kW power demand (Bakkabulindi, 2012; Monteagudo, 2014). These motors would still require the power electronic starters to alleviate the big voltage dip during the starting. In addition,there is demonstrated а technology that uses three-phase-to-singlephase power quality conditioner, that can be used to supply nonlinear loads, and three-phase inductive or capacity loads (Da Silva and Negrao, 2018). This technology adopts a dual compensation strategy, which works by drawing sinusoidal current that is in phase with the voltage thus producing high power factor. further suppresses grid voltage It

harmonics and eliminate (or compensate) for other disturbances such as voltage sags.

To make the SWER network robust, reliable, and make it long living it is possible to monitor it using power line communications (PLC). One technology narrow band communication channels was suggested and tested by several researchers (Nkom, 2017; Nkom et al., 2018). Another is pole mounted monitoring units installed on the SWER feeder (Song et al., 2017). This monitoring will enable regulation and maintenance of this network using dynamic devices (Gay et al., 2009). Further, some algorithms can be used to detect and protect SWER network against faults, such as high impedance faults (Kavi et al., 2016) so that the reliability is preserved. These must go hand in hand by estimation of the costs of proper distribution systems installation, as historically 60% of total power costs is used up in the installation works (Baughman and Bottaro, 1975). The cost allocation must be properly handled so that the SWER connected customers are not heavily charged; rather their life must be improved by low-cost technology.

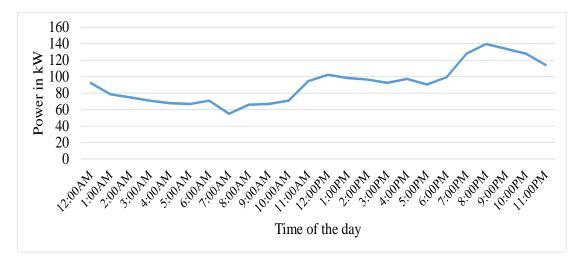


Figure 4: Current load demand projected for Homboza Village in 24 hours

Parameter	Value		
Peak total load for 171 households	139.707 kW		
Power factor	0.91		
Peak apparent power	153.524 kVA		
Multiplying factor	1.3		
Transformer rating	200 kVA		

Table 5: Distribution transformer size for electrifying Homboza village

#### Table 6: Material and equipment to connect SWER from grid to Homboza village

Material	Quantity	Unit
Wooden pole (9 m long)	250	Pieces
Distribution transformer (100kVA, 11 kV/0.23 kV)	2	Pieces
ACSR (50/25 mm <sup>2</sup> )	20	km
Pole-top assembly (pin insulator, bolts, nuts)	250	Pieces
Copper earth rod (4 ft = $1.22 \text{ m}$ )	4	Pieces
Copper earth rod connector	4	Pieces

#### CONCLUSIONS

This paper has reviewed the SWER technology from its inception to its applicability to increase RER in Sub-Saharan Africa countries. Challenges that must be solved by utilities to adopt the SWER technology have been outlined and some solutions discussed. It was shown how few Sub-Saharan Africa countries benefitted from SWER technology. Then technology suggested this was for Homboza village found in Tanzania. A preliminary design was presented. Measures to upgrade and protect this designed SWER network were laid out. Future work might focus to perform detailed design and cost analysis of the Homboza SWER network, and use the result for projections to other rural areas to raise the RER within Tanzania.

#### REFERENCES

Adesina L.M. and Akinbulire, T.O. (2020). Grounding Method for Reliable Operation of Power and Distribution Transformers Susbtations." Chapter 10 in Emerging Issues in Science and Technology, 4: 105–117. DOI: 10.9734/bpi/eist/v4.

- Agugharam T.O., Idoniboyeobu D.C. and Braide S.L. (2020). Improvement of Earthing System for Sub Transmission Station. IRE Journals, 4(4): 62–70.
- AndersonG.O.(2002).RuralElectrification in Botswana–ASingleWire Earth Return Approach.PakistanJournal of Information and Technology,1(2):202–207.DOI:10.3923/itj.2002.202.207
- Bahaj A.S., Alam M., Blunden L.S., James P.A.B. and Kiva I. (2020). Pathways to Universal Electricity Access for Rural Communities in Africa. IOP Conf. Series: Earth and Environmental Science 588, 022047, 1–8. doi:10.1088/1755-1315/588/2/022047.
- Bakkabulindi G. (2012). Planning Models for Single Wire Earth Return Power Distribution Networks. Licentiate Thesis. Royal Institute of Technology, Stockholm, Sweden
- Bakkabulindi G., Da Silva I.P., Lugujjo E. et al., (2009). Rural Electrification Practicalities of Using Single Wire Earth Return as a Low-Cost Method for Grid Extension: The Case of Ntenjeru,

Uganda. International Conference on Energy and Sustainability, 33–38.

- Bakkabulindi G., Hesamzadeh M.R., Amelin M. and Da Silva I.P. (2012).
  Planning Algorithm for Single Wire Earth Return Distribution Networks.
  2012 IEEE Power and Energy Society General Meeting, 1–7. DOI: 10.1109/PESGM.2012.6344816.
- Bakkabulindi G., Hesamzadeh M.R., Amelin M. and Da Silva I.P. (2013). Models for Conductor Size Selection in Single Wire Earth Return Distribution Networks. IEEE Africon, 1–5. DOI: 10.1109/AFRCON.2013.6757773.
- Bank M. (2018). Electrical Energy Transmission by Several Wires and Reactive Power Problems. Engineering, 10: 329–335. .<u>http://www.scirp.org/journal/eng</u>, ISSN Online: 1947-394X, ISSN Print: 1947-3931.
- Bank M. (2012). Single Wire Electrical System. Engineering, 4: 713–722, <u>http://dx.doi.org/10.4236/eng.2012.411</u> 092.
- Baughman M.L. and Bottar, D.J. (1975).
  Electric Power Transmission and Distribution Systems: Costs and Their Allocation. IEEE Transactions on Power Apparatus and Systems, PAS-95(3): 782–790. DOI: <u>10.1109/T-PAS.1976.32161</u>
- Brooking T.R., Van Rensburg J. and Fourie R.J. (1992). The Improved Utilisation of Existing Rural Networks with the Use of Intermediate Voltage and Single Wire Earth Return Systems. 3rd AFRICON Conference, 228–234. DOI:10.1109/AFRCON.1992.624461
- Carson J.R. (1926). Wave Propagation in Overhead Wires with Ground Return. Bell System Technical Journal, 5: 539– 554.
- Catriz R., Ahfock T. and Worden J. (2019). An Investigation into Wooden Pole Fire Inception Threshold in a Single Wire Earth Return System under Drought Conditions. 29<sup>th</sup> Australasian Universities Power Engineering

Conference (AUPEC), 1–6. DOI:10.1109/AUPEC48547.2019.2119 14.

- Cecelski E., Ounalli A., Aisaa M., Dunkerley J. (2005).Rural Electrification in Tunisia: National Commitment, Efficient Implementation and Sound Finances. Energy Sector Management Assistance Programme (ESM 307/05). Washington, DC.: Available World Bank. at https://openknowledge.worldbank.org/h andle/10986/18065 License: CC BY 3.0 IGO.
- Ciric R.M., Ochoa L.F. and Padilha A. (2004). Power Flow in Distribution Networks with Earth Return. Electrical Power and Energy Systems, 26: 373– 380. doi: 10.1016/j.ijepes.2003.11.006.
- Da Silva I.P., Mugisha P., Simonis P., Turyahikayo G.R. (2001). The Use of Single Wire Earth Return (SWER) as a Potential Solution to Reduce the Cost of Rural Electrification in Uganda. Domestic Use of Energy Conference, 78–79.
- Da Silva S.A.O. and Negrao F.A. (2018). Single-Phase to Three-Phase Unified Power Quality Conditioner Applied in Single Wire Earth Return Electric Power Distribution Grids. IEEE Transactions on Power Electronics, 33(5): 3950–3960. DOI: 10.1109/TPEL.2017.2723573.
- Davidson O. and Mwakasonda S.A. (2004). Electricity Access for the Poor: A Study of South Africa and Zimbabwe. Energy for Sustainable Development, 8(4): 26–44. DOI: 10.1016/S0973-0826(08)60511-6
- Eberhard A., Gratwick K., Morella E. and Antmann P. (2016).Independent Power Projects in Sub-Saharan Africa–Lessons from Five Key Countries. Directions in Development. Washington, DC: World Bank. doi:10.1596/978-1-4648-0800-5.
- Energy Technology Systems Analysis Programme (ETSAP). (2014). Electricity Transmission and

Distribution. IEA ETSAP–Technology Brief E12, 1–16.

- Eskom (1996). Annual Report. Sandton: Eskom.
- EU Energy Initiative. (2015). Low-Cost Grid Electrification Technologies: A Handbook for Electrification Practitioners. Eschborn: EU Energy Initiative.
- Federal Ministry of Power, Works and Housing (FMPWH) (2016). Rural Electrification Strategy and Implementation Plan (RESIP). Federal Ministry of Power, Works and Housing–Nigeria.
- Ferguson R., Wilkinson W. and Hill R. (2000). Electricity Use and Economic Development. Energy Policy, 28(13): 923–934. DOI: <u>10.1016/S0301-</u> <u>4215(00)00081-1</u>
- Gay D., Thompson A., Amanulla M.T.O. and Wolfs P. (2009). Monitoring of Single Wire Earth Return Systems using Power Line Communication. 2009 Australasian Universities Power Engineering Conference, 1–5.
- Golumbeanu R. and Barnes D. (2013). Connection Charges and Electricity Access in Sub-Saharan Africa. Policy Research Working Paper No. 6511. Washington, DC.: World Bank. https://openknowledge.worldbank.org/h andle/10986/15871 License: CC BY 3.0 IGO.
- Gonzalez-Eguino M. (2015). Energy Poverty: An Overview. Renewable and Sustainable Energy Reviews, 47: 377– 385.<u>http://dx.doi.org/10.1016/j.rser.201</u> 5.03.013.
- Grad P. (2014). SWER Still Going Strong. https://www.esdnews.com.au/swer-stillgoing-strong/ accessed on 25<sup>th</sup> July 2019.
- Grainger J.J. and Stevenson W.D. (1994). Power System Analysis. New York: McGraw Hill.
- Guinane A., Shafiullah G.M., Oo A.M.T. and Harvey, B.E. (2012). Voltage Fluctuations in PV Penetration on SWER Networks–A Case Study for

Regional Australia. 2012 IEEE Power and Energy Society General Meeting, 1–6. DOI:

10.1109/PESGM.2012.6344630.

- Hesamzadeh M.R., Hosseinzadeh N. and Wolfs P.J. (2008). Design and Study of Switch Reactor for Central a Oueensland SWER System. 43rd International Universities Power Engineering Conference, 1–5. DOI: 10.1109/UPEC.2008.4651481.
- Himmel R. and Huysen R. (2002).Northern Electricity DistributionService in Northern Namibia: A CaseStudy in the Private Provision of RuralInfrastructure. California: EMCONConsulting Group.
- Hosseinzadeh N. And Mastakov S. (2008). Load Modeling for Medium Voltage SWER Distribution Networks. 2008 Australian Universities Power Engineering Conference (AUPEC'08), 1–5.
- Hosseinzadeh N., Mayer J.E. and Wolfs P.J. (2011). Rural Single Wire Earth Return Distribution Networks– Associated Problems and Cost-Effective Solutions. Electrical Power and Energy Systems, 159–170. doi: 10.1016/j.ijepes.2010.08.009.
- Hosseinzadeh N. and Rattray J. (2008). Economics of Upgrading SWER Distribution Systems. 2008 Australasian Universities Power Engineering Conference (AUPEC'08), 1–7.
- IEA, IRENA, UNSD, WB, WHO. (2019). Tracking SDG 7. The Energy Progress Report 2019, Washington DC.
- Iliceto, F., Cinieri, E., Casely-Hayford, L. and Dokyi, G. (1989). New concepts on MV distribution from insulated shield wires of HV lines: Operation results of an experimental system and applications in Ghana. IEEE Transactions on Power Delivery, 4(4): 2130–2144. DOI: 10.1109/61.35640
- Irechukwu M.E. (2020). Feasibility Analysis of Using Single Wire Earth Return Medium Voltage Distribution

Network for Homboza Village Electrification. M.Sc. Dissertation. University of Dar es Salaam, Tanzania.

- Irechukwu M.E. and Mushi A.T. (2020). Feasibility Analysis of Using SWER for Homboza Village Electrification. 6<sup>th</sup> International Conference in Mechanical and Industrial Engineering (MIE2020), 1–6.
- Irechukwu M.E. and Mushi A.T. (2021). Proposal for Single Wire Earth Return Distribution System for Homboza Village Electrification. International Journal of Mechatronics, Electrical and Computer Technology (IJMEC), 11(39): 4837–4842. ISSN: 2305–0543 (Online), ISSN: 2411–6173 (Print).
- Jamasb T., Nepal R. and Timilsina G.R. (2015). A Quarter Century Effort yet to Come of Age: A Survey of Power Sector Reforms in Developing Countries. Working Paper. Washington, D.C., World Bank Group. <u>https://openknowledge.worldbank.org/h</u> andle/10986/22211.
- Juanpera M., Blechinger P., Ferrer-Marti L., Hoffmann M.M. and Pastor R. (2020). Multicriteria-Based Methodology for the Design of Rural Electrification Systems. A Case Study in Nigeria. Renewable and Sustainable Energy Reviews, 133: 1–16. <u>https://doi.org/10.1016/j.rser.2020.1102</u> <u>43</u>.
- Kapika J.M. and Oguah S.K.E. (2018). Project Information Document (PID). Network Reinforcement and Access Project (P166170), The World Bank.
- Karhammar R., Sanghvi A., Fernstrom E., Aissa M., Arthur J., Tulloch J., Davies I., Bergman S. and Mathur S. (2006).
  Sub-Saharan Africa: Introducing Lowcost Methods in Electricity Distribution Networks. ESMAP Technical Paper 104/06.
- Karki N.R. (2004). Reducing the Cost of Rural Electrification: A Key to Improve the Quality of Life in Rural Areas in Developing Countries. 2004 International Conference on Power

System Technology–POWERCON, 447–452.

- Kashem M.A. and Ledwich G. (2004). Distributed Generation as Voltage Support for Single Wire Earth Return Systems. IEEE Transactions on Power Delivery, 19(3): 1002–1011. DOI: 10.1109/TPWRD.2003.822977.
- Kashem M.A. and Ledwich G. (2002). Impact of Distributed Generation on Protection of Single Wire Earth Return Lines. Electric Power Systems Research, 62(1): 67–80. <u>https://doi.org/10.1016/S0378-</u> 7796(02)00031-7
- Kavi M., Mishra Y. and Vilathgamuwa D.M. (2016). Detection and Identification of High Impedance Faults Wire Earth Single Return in Distribution Networks. IEEE Australasian Universities Power Engineering Conference-AUPEC2016, 1-6.DOI:

10.1109/AUPEC.2016.7749341.

- Kersting W.H. (2005). The Modeling and Analysis of Parallel Distribution Lines. IEEE 2005 Rural Electric Power Conference, 1–7. DOI: 10.1109/REPCON.2005.1436300.
- Kersting W.H. and Green R.K. (2011). The Application of Carson's Equation Steady-State Analysis to the of Distribution Feeders. 2011 IEEE/PES Power Systems Conference and Exposition, 1-6.DOI: 10.1109/PSCE.2011.5772579.
- Kessides I.N., Bogetic Z. and Maurer L. (2007). Current and Forthcoming Issues in the South African Electricity Sector. World Bank Policy Research Working Paper 4197.
- Khator S.K. and Leung L.C. (1997). Power Distribution Planning: A Review of Models and Issues. IEEE Transactions on Power Systems, 12(3): 1151–1159. DOI:10.1109/59.630455.
- Kimambo C.Z. and Nielsen T.K. (2012). Potential of Small-Scale Hydropower for Electricity Generation in Sub-

Saharan Africa. ISRN Renewable Energy, 2–3.

- Louie H., O'Grady E., Van Acker V., Szablya S., Kumar N.P. and Podmore R. (2015). Rural Off-grid Electricity Service in Sub-Saharan Africa. IEEE Electrification Magazine, 7–15. DOI: 10.1109/MELE.2014.2380111.
- Lowry S.N., Oo A.M.T. and Robinson G. (2012). Deployment of Low Voltage Switched Capacitors on Single Wire Earth Return Networks. 22nd Australasian Universities Power Engineering Conference (AUPEC), 1– 5.
- Luciano B.A., Inacio R.C. and Silva P.P. (2012). Performance of Single Wire Earth Return Transformers with Amorphous Alloy Core in a Rural Electric Energy Distribution System. Materials Research, 15(5): 801–804. DOI: 10.1590/S1516-14392012005000045.
- Mahanthege S.D. (2015). Technological and Cost-Effective Selection Procedure for Rural Electrification Systems. M.Sc. Dissertation. University of Moratuwa, Sri Lanka.
- Mandeno L. (1947). Rural Power Supply Especially in Back Country Areas. New Zealand Institution of Engineers, 33(1947). New Zealand Institute of Engineers, Wellington, New Zealand.
- Maunsell Limited (2006). Review of Solomon Islands Electricity Act and Rural Electrification Framework – Final Report. Prepared for Pacific Islands Energy Policy and Strategic Action Planning (PIEPSAP) and Solomon Islands Department of Energy.
- Mayer J., Hosseinzadeh N. and Wolfs P. (2006). Reactor Solutions for Voltage Control of SWER Systems. in Kalam,
  A. (ed), Australasian Universities Power Engineering Conference AUPEC 2006. Victoria University, Melbourne, Australia.
- Meijer A.C. (1995). Suitability of Single Wire Earth Return (SWER) Systems for Rural Electrification in Tanzania.

Master Thesis, Eindhoven University of Technology (TUE), The Netherlands.

- Mirazimiabarghouei S.J. (2017). Distributed Static Compensator (DSTATCOM) for Voltage Support in Single Wire Earth Return (SWER) Networks. Doctoral Thesis, University of Southern Queensland, Australia.
- Mirazimiabarghouei S.J., Ahfock A. and Helwig A. (2016). Single Wire Earth (SWER) System Return Voltage Support Using Four Quadrant DSTATCOM. 2016 IEEE International Conference on Power and Energy 228-233. DOI: (PECon). 10.1109/PECON.2016.7951564.
- Momoh I.O., Jibril Y., Jimoh B., Abubakar A.S., Ajavi O., Abubakar A., Sulaiman S.H. and Yusuf S.S. (2019). Effect of an Optimal Conductor Size Selection Scheme for Single Earth Wire Return Power Distribution Networks for Rural Electrification. J. Science Technology and Education, 7(3): 286–295. ISSN: 2277-0011. <u>www.atbuftejoste.com</u>. Accessed on 17th July 2020.
- Monteagudo R.M. (2014). Circuitos de Distribución Monofásicos con Retorno por Tierra. Diploma Work, Departamento de Electroenergética, Facultad de Ingeniería Eléctrica. Santa Clara: Universidad Central Marta Abreu de Las Villas.
- National Electricity Regulator (NER) (2001). Electricity Supply Statistics for South Africa. National Electricity Regulator of South Africa, Pretoria, South Africa.
- Nebi E., Yuksel H., Sagir D., Yilmaz I., Koc M., Cebeci M.E., Tor O.B. and Guven A.N. (2017). Feasibility of Distributing Electric Power through Single-Phase Transformers at Rural Regions of Turkey based on Rural Characteristic Indices. IEEE Power and Energy Conference at Illinois (PECI), 1–6. DOI:10.1109/PECI.2017.7935728.
- Neste C.W., Hull R., Hawk J.E., Phani A., Unsworth J. and Thundat T. (2016). Electrical Excitation of the Local Earth

for Resonant, Wireless Energy Transfer. Wireless Power Transfer, 3(2): 117– 125. doi:10.1017/wpt.2016.8.

- Ngowi J.M., Bangens L. and Ahlgren E.O. (2019). Benefits and Challenges to Productive Use of Off-Grid Rural Electrification: The Case of Mini-Hydropower in Bulongwa-Tanzania. Energy for Sustainable Development, 53: 97–103. <u>https://doi.org/10.1016/j.esd.2019.10.00</u> <u>1</u>.
- Nkom B. (2017). Modelling of Transformer and Medium Voltage Powerline Channels for Data Communication on Single Wire Earth Return Distribution Grids. Doctoral Thesis, School of Engineering of the Auckland University of Technology, Australia.
- Nkom B., Taylor A.P.R. and Baguley C. (2018). Narrowband Modeling of Single-WireEarth Return Distribution Lines. IEEE Transactions on Power Delivery, 33(4): 1565–1575. DOI: 10.1109/TPWRD.2017.2775189.
- Nobbs R.K. (2012). Development of Advanced SWER Models for the Ergon Energy Network. Bachelor Dissertation, University of Southern Queensland, Australia.
- Parmar V. (2016). Benefit Cost Analysis of Solar Power Over On-Grid Electricity for Residential Systems: Is Photovoltaic Technology Really Effective? Master Thesis, Texas A&M University, Australia.
- Rudnick H., Mutale J., Chattopadhyay D. and Saint R. (2014). Studies in Empowerment: Approaches to Rural Electrification Worldwide. IEEE Power and Energy Magazine, 35–41. DOI: 10.1109/MPE.2014.2317960.
- SADC (2010). SADC Regional Energy Access Strategy and Action Plan. SADC Energy Programme, with Support of European Union Energy Initiative (EUEI).
- SADC Statistical Yearbook (2015). Southern African Development

Community: Towards a Common Future. Gaborone: SADC Statistical Yearbook.

- Samra B.S. (1972). An Analysis of Single Wire Earth Return (SWER) System for Rural Electrification. Masters Thesis 506, Department of Electrical and Computer Engineering, University of Missouri--Rolla, USA. <u>https://scholarsmine.mst.edu/masters\_th</u> <u>eses/5062</u>
- Shammah A.A.E., Azmy A.M., Simonds P. and El-Ela A.A. (2013). Optimal Sitting and Sizing of Capacitor Banks in Distribution Networks using Heuristic Algorithms. Journal of Electrical Systems, 9(1): 1–12.
- Sidhu A.S., Pollit M.G. and Anaya K.L. (2018). A Social Cost Benefit Analysis of Grid-Scale Electrical Energy Storage Projects: A Case Study. Applied Energy, 212: 881–894. <u>https://doi.org/10.1016/j.apenergy.2017.</u> 12.085
- Solange N.M. (2017). Design of a Single
  Wire Earth Return (SWER) Power
  Distribution System and Improvement
  of its Voltage Profile Using Capacitors.
  M.Sc. Dissertation. Pan African
  University, Nairobi, Kenya.
- Song R., Lu S., Sirojan T., Phung B.T. and Ambikairajah E. (2017). Power Quality Monitoring of Single-Wire-Earth-Return Distribution Feeders. 2017 International Conference on High Voltage Engineering and Power Systems (ICHVEPS), 404–409. DOI: 10.1109/ICHVEPS.2017.8225879.
- Sri Lanka Energy Managers Association (SLEMA). (2020). Study Report on Estimation of External Cost of Thermal Power Generation. Public Utilities Commission of Sri Lanka, Final Draft Report.
- Sumaya R.J., Nkom B. and Nair N.-K.C. (2019). Island Power Operation with Single-Wire Earth Return (SWER), Solar PV and Diesel Generation– Marinduque, Philippines Case Study. 2019 29th Australasian Universities

Power Engineering Conference (AUPEC), 1–7. DOI:

10.1109/AUPEC48547.2019.214527.

- The Africa Electrification Initiative (AEI) (2012). Institutional Approaches to Electrification: The Experience of Rural Energy Agencies/Rural Energy Funds in Sub-Saharan Africa. Dakar, Senegal.
- The World Bank (2014). Improving the Quality of Engineering Education and Training in Africa. The World Bank Report No. 86062.
- The World Bank. (2006). Sub-Saharan Africa: Introducing Low-Cost Methods in Electricity Distribution Networks. Washington D.C.: World Bank.
- United Nations Educational, Scientific and Cultural Organization (UNESCO) (2010). Engineering: Issues Challenges and Opportunities for Development. UNESCO Report, Paris: UNESCO.
- Vo T.H., Ravishankar J. and Fletcher J.E. (2013). Assessment of Distributed Generation on the Efficiency of Single Wire Earth Return Systems. Advanced Materials Research. 622–623: 1887– 1891. doi:
  - 10.4028/www.scientific.net/AMR.622-623.1887.

Wolfs P. (2013). A Scott Transformer based Single to Three Phase Power Converter for SWER Applications. 2013 Australasian Universities Power Engineering Conference (AUPEC), 1– 6. DOI: 10.1100/11/DEC.2012.0725201

10.1109/AUPEC.2013.6725381.

- Wolfs P.J. (2005). Capacity Improvements for Rural Single Wire Earth Return Systems. 2005 International Power Engineering Conference, 1–8. DOI: 10.1109/IPEC.2005.206925.
- Wolfs P.J., Hosseinzadeh N. and Senini S.T. (2007). Capacity Enhancement for Aging Distribution Systems Using Single Wire Earth Return. 2007 IEEE Power Engineering Society General Meeting, 1–8. DOI: 10.1109/PES.2007.385451.
- Yuan G. (2015). Rural Electrification Goes Local–Recent Innovations in Renewable Generation, Energy Efficiency, and Grid Modernization. IEEE Electrification Magazine, 16–24. DOI: 10.1109/MELE.2014.2380193.
- Zoomers A. (2014). Context, Challenges, and Obstacles in Rural Electrification. IEEE Power and Energy Magazine, 26– 34. DOI: 10.1109/MPE.2014.2315916.