

Copyright © 2023 College of Engineering and Technology, University of Dar es Salaam ISSN 1821-536X (**print**); ISSN 2619-8789 (**electronic**) https://doi.org/10.52339/tjet.v42i2.916

Regular Research Manuscript

Review on Modifications of Sisal Fibers for Textile Applications

Hadija Ngaga¹, Liberato V. Haule^{2*}, and Lutamyo Nambela²

¹Department of Food Science, College of Agriculture and Food Technology, University of Dar es Salaam, P. O. Box 35134 Dar es Salaam, TANZANIA

²Department of Mechanical and Industrial Engineering, College of Engineering and Technology, University of Dar es Salaam, P. O. Box 35131 Dar es Salaam, TANZANIA

 $\textbf{*Corresponding author email: } liberato.haule@udsm.ac.tz \ \& \ liberatohaule@yahoo.co.uk$

ORCID: https://orcid.org/0000-0001-7137-3267

ABSTRACT

Properties of sisal fibers such as high coarseness and poor drapability made the fibers less suitable in production of conventional textiles compared to synthetic fibers. The environmental consciousness and depletion of petrochemical resources have attracted researchers on investigating the use of natural fibers in the industrial production of conventional textiles. Sisal is among highly researched natural fibers due to its features such as strength, recyclability, availability, low processing cost, light weight and ease process ability. This paper reviews possible modifications of sisal fibers to enhance performance in conventional textiles applications.

ARTICLE INFO First submitted: June 29, 2022 Revised: Sep. 29, 2022 Accepted: Mar. 15, 2023 Published: June, 2023

Keywords: Natural fibers, sisal fibers, modifications and conventional textiles.

INTRODUCTION

Sisal is one of the natural fibers extracted from the leaves of sisal plant (Biswabhusan et al., 2019; Sujatha et al., 2018). Sisal fiber is a highly pliable material with high aspect ratio (Ferreira et al., 2018a; Peças et al., 2018). Currently, there is a great attention in maximizing the utilization of leaf-based fibers for conventional and technical textile applications because of their sustainability features (Fan et al., 2021; Ferreira et al., 2018b: Adekunle, 2015; Cruz and Fangueiro, 2016; Salit et al., 2015a). Sisal fibers can be used in textiles for

fabrication of upholstery, curtains, doormats, table mats, carpets, lugs and composites for various technical textiles application (Elanchezhian et al., 2018; Naveen et al., 2018; Fiore et al., 2016). However, sisal fibers suffer from some drawbacks such as coarseness and higher hygroscopic nature. The coarseness causes poor draping and poor handle when formed into fabric, which limits its application in apparel. The higher hygroscopic nature of the fiber makes it susceptible to attack by microorganisms when used in moist and warm environment (Oladele et al., 2014). Due to the above-mentioned drawbacks, most of the sisal fiber applications have been replaced with synthetic fibers. Synthetic fibers can be produced into any desired fineness, hence can be woven into fabrics with high drapability and appealing handle. In addition, synthetic fibers are highly hydrophobic, hence are not easily

attacked by microorganisms. However, the use of synthetic fibers is challenged because thev are derived from nonrenewable resources with significant environmental footprint (Chauhan et al., 2022). Several studies on the modification and utilization of sisal fibers for textiles applications have been reported in order to address the environmental challenges of the synthetic fibers. Nevertheless, major research focus has been on modification of sisal fibers for making composites for technical textiles applications. Similar efforts are required for the modification of sisal fibers in conventional textile applications. This

will not only add value but also increase economic opportunities along the supply chain of the sisal fiber.

Extraction of Sisal Fibers: Sisal fibers can be extracted from the plant leaves via retting or mechanical methods. Retting involves extraction of the fibers from sisal leaf through degradation of the cementing material which surround the fibers by either chemical or biological means (Summerscales et al., 2010). Chemical retting involves boiling of the plant leaves with chemical reagents such as sodium hydroxide or sodium benzoate which facilitate the degradation of non-cellulosic material (Sadrmanesh and Chen, 2019). Biological retting involves the use of enzymes which are naturally secreted by micro-organism due to exposure of plant leaves in moisture or soaking in water for several days (Summerscales, 2021). Due to advancement in biotechnology, the biological retting can be controlled through the use of commercially available enzymes such as pectinase (Tahir et al, 2011). In the mechanical extraction method, the process is achieved through tearing of the plant leaf to detach the fibers from the cementing materials and this process is facilitated by the use of machines such as decorticator (Naveen et al., 2018; Salit et al., 2015b; Santos et al., 2015). The strength and

weaknesses of various methods used for extraction of sisal fibers are reported in the literature, Table 1.

Table 1: Strength and weakness of sisal fiber	
extraction methods	

Extraction method	Strength	Weakness
Chemical retting	Produce fibers with high purity. Enhanced mechanical properties.	Releases effluents to the environment. Requires energy.
Water retting	Produce fibers with high purity.	Releases effluents to the environment. Inconsistence in fiber quality.
Enzymatic retting	Saves time. Convenient method. Consistence in fiber quality.	Poor fiber strength.
Mechanical	High productivity.	Costly. Produce highly variable fiber length. Produce fibers with high impurity.

(Summerscales, 2021; Sadrmanesh & Chen, 2019; Liu et al., 2017)

Properties and Applications of Sisal Fibers: The chemical composition. physical and mechanical properties of sisal fibers vary depending on origin, age and plant location (Ibrahim et al., 2016). Chemically, sisal fiber is composed of cellulose. hemicellulose, lignin and moisture as indicated in Table 2. Good mechanical properties attracts use in different textiles applications especially in areas which demand high mechanical strength (Shahzad et al., 2022; Getu et al., 2020; Kumar et al., 2019; Uppal et al., 2019; Sahu & Gupta, 2017a; Senthilkumar et al., 2018). Sisal fibers are also used in packaging and agriculture applications. In packaging industry, sisal fibers are used for making different packages for food products because the fibers are biodegradable and possess good strength

that can withstand different conditions of storage, handling and transportation of foods (Ali et al., 2021). Also, the high strength properties of sisal fibers make them suitable in fabrication of ropes and twines for various applications (Sabarish et al., 2020). Additionally, due to good dye uptake properties, sisal fibers are used for

making mats, bags, carpet, table mats, door mats and upholstery (Melo et al., 2019; Naveen et al., 2018; Peças et al., 2018; Sahu & Gupta, 2017b ; Basu et al., 2012; Kim & Netravali, 2010). The high cellulose content of the sisal fiber, Table 2 makes it possible for chemical modification to suit in different applications.

Tuble 2. Chemical composition and properties of sisti hoers				
Chemical composition				
Component	Composition (%)			
Cellulose	60-78			
Hemicellulose	10-22			
Lignin	8-14			
Moisture	10-22			
(Naveen et al., 2018; Sent	hilkumar et al., 2018; Rana et al., 2017; Sahu &			
	Gupta, 2017a)			
Physical and mechanical properties				
Property	Value			
Diameter (µm)	25-200			
Density (g/cm ³)	1.45			
Tensile strength (MPa)	400-700			
Young's modulus (GPa)	9-22			
Elongation at break (%)	3-14			

 Table 2: Chemical composition and properties of sisal fibers

(Zhu et al., 2020; Maya et al., 2017; Kalia et al., 2009; Mishra et al., 2004)

Application of Sisal Fibers in Textiles

Uses of sisal in textiles are categorized into non-conventional conventional and applications. Conventional applications include textiles for covering, decorations and aesthetics such as apparels and home furnishing (Umair and Khan, 2020: Elanchezhian et al., 2018; Fiore et al., 2016). Conventional textile products made from sisal fiber suffer strong competition compared to those made from synthetic and other natural fibers such as cotton. This is due to some end use features of sisal fibers such as stiffness, dimensional instability and poor moisture management properties which are inconvenient to some of the applications (Asinyo et al., 2016).

Non-conventional or technical category involves textile applications which are based on the functional requirements. Sisal fibers are utilized as a reinforcing agent in making composites for varieties of technical applications including agro textiles, automotive, aerospace, upholstery, shades, sports, construction and geotextiles (Umair and Khan, 2020; Uppal et al., 2019; Richaud et al., 2017; Desai and Kant, 2016; Qin, 2016; Prabakar and Sridhar, 2002).

Sisal Fibers Vs Synthetic Fibers

Before WW1 and WW2, the use of natural fibers dominated textiles applications. Following high demand of textile fibers during the WW1 and WW2, research focused on alternative sources of fibers. Therefore, most of the synthetic fibers were invented during the middle of the 20th century (Kithiia et al., 2020; Townsend, 2020; Shahzad, 2012; Cruthers et al., 2009). Synthetic fibers are produced from petrochemicals which are non-renewable. Since the late 20th century, pressure on the

depletion of the petrochemical resources and associated environmental footprint encourages the need for natural fibers (Salit et al., 2015b).

Furthermore, synthetic fibers have negative environmental effects since they are nonbiodegradable thus attract needs for further research in natural fibers to replace the synthetic ones (Uppal et al., 2019; Balakrishnan et al., 2016). Sisal is among the most researched leaf fibers in the efforts to replace synthetic fibers (de Klerk et al., 2020; Naveen et al., 2018; Senthilkumar et al., 2018; Kumre et al., 2017; Sahu and Gupta, 2017a; Ibrahim et al., 2016). Research has been conducted on physical and chemical modification of sisal fibers technical applications. However. for research information on modification of sisal fibers for non-technical applications such as apparels and home furnishing products is limited. Since sisal fibers are cellulosic polymers, any chemical or physical modification of cellulose structure can result into modification of sisal fiber.

DISCUSSIONS

Modification of Sisal Fibers for Conventional and Technical Applications

The purpose of fiber modification is to improve or impart new properties for specific application. The modification of sisal fibers can be done through physical, chemical or biological methods. In some cases, more than one method can be applied depending on the targeted properties. Modification of sisal and related cellulosic fibers for textiles applications has been extensively researched and reported elsewhere (Evans et al., 2015; González et al., 2015; Haule et al., 2012; Ristić et al., 2009; Alvarez and Vázquez, 2006; Mitchell et al., 2005; Shekarriz et al., 2003; Mccord et al., 2002; Battistel et al., 2001; Buchert et al., 2001; Johansson et al., 1999; Benerito et al., 1981). The modification methods which can add value in sisal fibers and positively boosts the efforts of intensifying its utilization in varieties of applications are discussed in the subsequent sections.

Physical modification method

Physical modification involves the change in the physical structure and surface properties of fiber without affecting its chemical structure (Adekunle, 2015). Physical modification involves altering either the fiber outer surface, form of the cell. cross-section unit area or supramolecular structure by spinning, drawing, crimping relaxation and treatment.

The most common physical modification techniques include corona treatment, plasma treatment, ultrasound treatment, ultraviolet radiation and alkalization. Although most of the physical modifications can be done through chemical treatments, the use of chemicals is discouraging due to its sustainability challenges. The physical modifications are reported to improve physical features of the fibers to suit into conventional and nonconventional textiles applications. Additionally physical modifications are reported to aid in purification of cellulosic fibers as well as activating the surface properties of fibers (Belgacem and Gandini, 2005).

Corona treatment technique works under atmospheric pressure and uses air as a reagent. The ionized air hits the fiber surface and causes oxidation of the fiber molecules thus increasing polarity and activation of the surface properties of fibers to enable application of different finishes (Izdebska, 2015; Shishoo, 2007). Due to increase in the polarity, the wettability of the material increases. The hitting eliminates the weakly bounded impurities, which affects adhesion properties of the fiber hence the fiber is imparted with textural change. Also the elimination of impurities enhance forces of attractions hence improved mechanical properties of the fiber (Ferreira et al., 2018b; Ragoubi et al., 2010; Pizzi et al., 2009; Gassan et al., 2000).

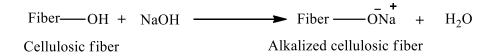
Plasma treatment is similar to the corona treatment except in plasma treatment the substrate interacts with the ionized gas (Cruz and Fangueiro, 2016). Plasma treatment allows modification of the composition of plasma through injecting different gases based on the intended end use (McKeen 2016).

Ultrasound treatment involves application of sound energy to generate pressure and temperature on the fiber surface thus altering the morphological, chemical and mechanical properties (Ferreira et al., 2018b; Mukhopadhyay and Fangueiro, 2009). Ultrasonic vibrations create cavitation bubbles which implode, cause the sonication reactions and form the micro flows which penetrate easily on the surface of the material thus increases the efficiency of modifications process (Qasim et al., 2018; Liu et al., 2007). The ultrasonic treatment on cellulosic fibers are reported to purify the fibers through rupturing of the weak boundary layers of lignin and hemicellulose (Kumar and Sharma, 2017; Mukhopadhyay and Fangueiro, 2009). Ultrasound treatment can be used in combination with other treatments such as chemical or enzyme treatments to enhance the properties of the fibers. The combination of alkaline and ultrasound treatment in sisal fibers are reported to reduce the hydrophilic properties, improve mechanical properties and thermal stability of the fibers (Krishnaiah et al. 2017, 2018; Dittenber and Gangarao 2012).

Ultraviolet treatment involves irradiation of the fibers with the wavelength ranges from 10 to 400 nm which facilitates photo initiation reactions (Ferreira et al., 2018a). Treatment of sisal fibers with ultraviolet radiation facilitates graft co-polymerization for improved mechanical properties (Khan 2007) Moreover, et al., ultraviolet treatment in cellulosic fibers is reported to modify the fiber properties through eliminating the non-cellulosic materials. Furthermore, ultraviolent treatment imparts wettability properties, increases strength and polarity properties of the fibers (Khalid

et al., 2021; Liu et al., 2017; Mukhopadhyay and Fangueiro, 2009).

treatment Alkalization changes the orientation of the cellulose unit cell and the magnitude of the hydrogen bonding network, which results in change in the form of the unit cell. In alkalization treatment the fibers are immersed in alkaline solution preferably sodium hydroxide at a given concentration, temperature and time. Alkalization causes the disruption of hydrogen bonds in cellulosic fibers thus promotes the ionization of the hydroxyl group to the alkoxide, Scheme 1 (Jena et al., 2022). Also, the alkalization process exposes the surface of cellulose through eliminating the non-cellulosic materials such as pectin, wax, lignin, hemicellulose and fatty materials (Kalia et al., 2009). Alkalization of cellulosic fibers reduces stiffness, mechanical properties and improves accessibility by reagents (Kithiia et al., 2020; Haule et al., 2014). Alkalization process is affected by several factors including concentration of alkaline solution, temperature and time. These parameters are reported to be used differently by several authors ranging from 2% to 30% (W/V) of sodium hydroxide, at temperature range of 20 °C to 120 °C and time range of 30 minutes to 48 hours (Sahu and Gupta, 2020; Pickering et al., 2016; Hajiha et al., 2014; Kaushik et al., 2013; Kabir et al., 2012; Kim & Netravali, 2010; Li et al., 2007a). Generally, the alkalization process is reported to increase the thermal and mechanical properties of cellulosic fibers (Tanasă et al., 2020; Sahu & Gupta, 2019; Siakeng et al., 2019; Kumar and Sharma, 2017; Reddy et al., 2013). However, treatment beyond the optimal range can cause defects on the fibers. Thus, probably there is a need for establishing the optimal treatment parameters for the alkalization of sisal fibers for the technical and also non-conventional textile-based applications.



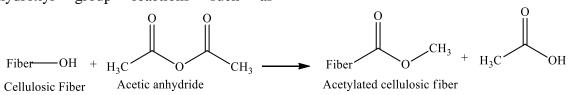
Scheme 1: Alkalization reaction.

The discussed physical treatment techniques are used for pretreatment by either removing the impurities from the fiber surface, altering the surface texture or enhancing surface reactivity for ease of chemical modification.

modification Chemical methods Chemical modification methods allow possibility in engineering of the fibers by imparting functional groups for enhanced specific applications. Certain properties of fiber can be controlled though chemical modification. Properties of sisal fibers such moisture absorption, strength and drivability can be controlled to suit certain applications through modifying the fiber parent structure (Radoor et al., 2020; Kaushik et al., 2013). Taking the advantage of reactive groups of sisal fibers (-OH groups), different functional groups can be introduced to the fiber structure through the hydroxyl group reactions such as

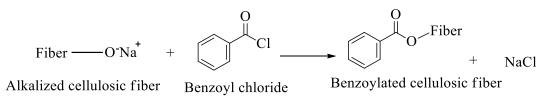
esterification, etherification and coupling. Hence the fiber properties can be modified depending on the nature of the introduced group. For example, high hydrophilic properties of sisal fibers are due to strong interactions between OH group of fiber and hydrogen water through bonding. Therefore, any functional group introduced to the fiber structure which will result into minimizing the OH groups will end into lowering the fiber's hydrophilic nature. Esterification (acetylation) is the common method for reducing the hydrophilic

method for reducing the hydrophilic properties of cellulosic fibers. The acetylation reaction (Scheme 2) induces hydrophobic properties on cellulosic fibers through displacement of hydroxyl group of cellulose with an acetyl group as a result it reduces the swelling tendency (Adekomaya and Majozi, 2019; Ferreira et al., 2018a; Siakeng et al., 2018; Ibrahim et al., 2016; Hajiha et al., 2014).



Scheme 2: Acetylation reaction.

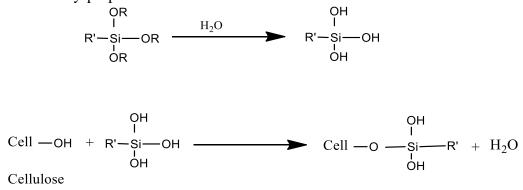
Similarly, benzoylation reaction involves the replacement of the hydroxyl groups of cellulosic fibers with the Benzoyl group mostly from the benzoyl chloride or benzoyl peroxide (Kabir et al. 2012). Benzoylation reaction reduces the hydrophilic tendency of cellulosic fibres and improves the thermal stability property of fibres due to the introduction of the aromatic ring (Thyavihalli Girijappa et al., 2019; Elanchezhian et al., 2018; Naveen et al., 2018; Kaushik et al., 2013; Yuan et al., 2013). For effective benzoylation, the fiber must first be treated with alkaline solution in order to activate the functional group then followed by the treatment with benzoyl chloride, Scheme 3 (Tanasă et al., 2020; Li et al., 2007a).



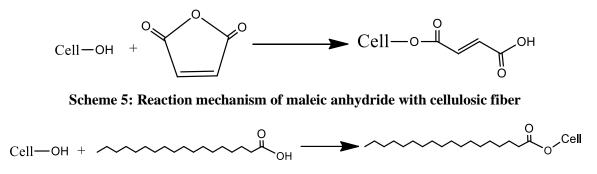
Scheme 3: Benzoylation reaction.

Coupling agents are compounds which possess bifunctional groups thus act as a cross linkers in holding together two dissimilar materials. For instance, coupling agents can bind cellulose with other chemical finishes (Mallakpour and Madani, 2015; Hajiha et al., 2014). The commonly used coupling agents in cellulose modification are silanes, isocyanates, multi-functional carboxylic acids and titanate-based compounds. Silane is the mostly used coupling agent, it induces the hydrophobic properties to the cellulosic fibers due to the presence of high hydrophobic alkoxy group as well as the high affinity of silanol towards the polar functional group of the cellulose (Ferreira et al., 2018b; Hajiha et al., 2014; Xie et al., 2010; Kalia et al., 2009; Li et al., 2007b). During treatment, the silane coupling agent is firstly hydrolyzed to form reactive silanol group which later condenses to forms alkoxy linkage with the cellulose, Scheme 4. Thus reduces the swelling tendency of the fibers and creates bridge between the cellulose and other chemicals (Xie et al., 2010). Additionally, silane observed to improves the mechanical strength and thermal stability properties of sisal fibres.

This is due to the nature of the bonding as well as presence of silica which is inert in nature and thermally stable (Gun'ko, 2018; Głowińska et al., 2017). Maleic anhydride is among the most efficiently used coupling agents, it possesses the dicarboxylic functional groups which can create bridge between cellulose and other chemicals to enhance a certain property onto the fibers, Scheme 5. It has been reported that, the treatment of sisal fibers with maleic anhydride results in increased tensile strength, flexural modulus and reduction in moisture absorption properties of the fibers (Ibrahim et al., 2016; Kalia et al., 2009). Also, treatment of cellulosic fibers with steric acid eliminates the non-crystalline constituent as well as increase the fibrillation of the fibers (Khalid et al., 2021). Steric acid reacts with polar group of cellulosic fibers through esterification reaction (Scheme 6) thus reduces the hydrophilic properties of the material and enhances mechanical strength of the fibers (Kabir et al., 2012). Generally, coupling agents allow modification of cellulosic fibers with different chemicals to achieve different properties.



Scheme 4: Reaction mechanism of silane coupling agent with cellulosic fiber



Scheme 6: Reaction mechanism of steric acid with cellulosic fiber.

Biological modification

Biological modification involves the use of reagents greener and low energy technology in modifying the surface properties of fibers for an intended performance (Darie-Nita et al., 2022). Biological modification is considered to be ecofriendly compared to chemical and physical modification methods because it involves the use of secretions from microorganism and the modified material capable of biodegrading on its disposability (González et al., 2015). The biological modifications improve the surface properties of fibers for various applications through the use of enzymes or bacterial secretions (Boey et al., 2022; Saha et al., 2012). Enzymes are either produced commercially or *insitu* secreted by fungi and bacteria.

Enzymes most preferred are in modification of natural fibers since they are specific in performing the intended function (Norrrahim et al., 2021; Faruk et al., 2012). Treatment of cellulosic fibers with enzymes improves softness. drapability, luster and moisture absorption properties (Shiresha Manyam et al., 2018; Zwane et al., 2019). In some situations, combination of chemical and enzyme treatment is more effective than enzymes alone. For instance, treatment of sisal fibers with combination of alkaline solution and laccase enzymes have been very effective on improving properties of the fibers (Peng et al., 2010).

The major drawbacks associated with biological modifications methods are inconsistence, difficult in reproducibility especially for commercialization and they are time consuming. Therefore, there is a need of establishment of optimized parameters for efficient, consistence and reproducibility of biological modified materials.

Conclusion and Future Outlook

The utilization of sisal fibers for both conventional and non-conventional or technical textiles applications could be maximized through the structural and surface modification of the fibers. The sisal fiber properties can be modified through chemical, physical and biological methods. Thus, with different modifications techniques it is possible to improve or introduce new properties to suit specific applications. This suggests that the limitations of use of sisal fibers which led to replacement with synthetic fibers for some textile applications can be controlled through the discussed modification techniques. Furthering research on the modification of sisal fibers for conventional and non-conventional textile application is the superlative avenue for overcoming the challenges associated with the use of non-renewable synthetic fibers in similar application.

REFERENCES

Adekomaya O. and Majozi T. (2019). Sustainability of surface treatment of natural fibre in composite formation: challenges of environment-friendly option. International Journal of Advanced Manufacturing Technology, **105**(7–8): 3183–3195. DOI:/10.1007/s00170-019-04581-6

- Adekunle K. F. (2015). Surface Treatments of Natural Fibres—A Review: Part 1. Open Journal of Polymer Chemistry, **05**(03): 41–46. DOI: https://doi.org/10.1016/j.proeng.2016.08. 030
- Ali H., Alghtani A., Felemban B., Abd El-Aziz K., Saber D., Ahmed E., Megahed M. and Fotouhi M. (2021). Multivariable analysis for selection of natural fibres as fillers for sustainable food packaging industry. DOI 10.1088/2053-1591/ac17a9
- Alvarez V. A. and Vázquez A. (2006). Influence of fiber chemical modification procedure on the mechanical properties and water absorption of MaterBi-Y / sisal fiber composites. Composites Part A: *Applied Science and Manufacturing*, **37**(10): 1672–1680. DOI: https://doi.org/10.1016/j.compositesa.20 05.10.005
- Asinyo B. K., Frimpong C. and Dowuonahammond D. (2016). Conventional and Non-Conventional Materials in Conceptual Textile Art. December 2016, 116–125.
- Balakrishnan P., John M. J., Pothen L., Sreekala M. S. and Thomas S. (2016). Natural fibre and polymer matrix composites and their applications in aerospace engineering. In Advanced Composite Materials for Aerospace Engineering. Elsevier Ltd. DOI: https://doi.org/10.1016/B978-0-08-100037-3.00012-2
- Basu G., Roy A. N., Satapathy K. K., Abbas S. M. J., Mishra L. and Chakraborty R. (2012). Potentiality for value-added technical use of Indian sisal. Industrial Crops and Products, 36(1): 33–40. DOI: https://doi.org/10.1016/j.indcrop.2011.08 .001
- Battistel E., Morra M. and Marinetti M. (2001). Enzymatic surface modification of acrylonitrile fibers. Applied Surface Science, **177**(1–2): 32–41. DOI: https://doi.org/10.1016/S0169-4332(01)00193-3
- Belgacem M. N. and Gandini A. (2005). The surface modification of cellulose fibres

for use as reinforcing elements in composite materials. Composite Interfaces, **12**(1–2): 41–75. DOI: https://doi.org/10.1163/15685540535421 88

- Benerito R. R., Ward T. L., Soignet D. M. and Hinojosa O. (1981). Modifications of cotton cellulose surfaces by use of radiofrequency cold plasmas and characterization of surface changes by ESCA (electron spectroscopy for chemical analyses). 224–232. DOI: https://doi.org/10.1177/00405175810510 0402
- Biswabhusan P., Sirajudheen C. and Pravat K. P. (2019). Experimental Investigation of Natural Fiber Reinforced Concrete. International Research Journal of Engineering and Technology, 6(5): 7047– 7054.
- Boey J. Y., Yusoff S. B. and Tay G. S. (2022). A review on the enhancement of composite's interface properties through biological treatment of natural fibre/lignocellulosic material. In Polymers and Polymer Composites, 30. DOI: https://doi.org/10.1177/09673911221103 600
- Buchert J., Pere J., Johansson L. S. and Campbell J. M. (2001). Analysis of the surface chemistry of linen and cotton fabrics. *Textile Research Journal*, **71**(7): 626–629. DOI: https://doi.org/10.1177/00405175010710 0710
- Chauhan V., Kärki T. and Varis J. (2022). Review of natural fiber-reinforced engineering plastic composites, their applications in the transportation sector and processing techniques. *In Journal of Thermoplastic Composite Materials* 35(8): 1169–1209. SAGE Publications Ltd. DOI: https://doi.org/10.1177/08927057198890 95
- Cruthers N., Carr D. and Laing R. (2009). The New Zealand flax fibre industry. *Textile History*, 40(1); 103–111. DOI: https://doi.org/10.1179/174329509x4525 77
- Cruz J., and Fangueiro R. (2016). Surface Modification of Natural Fibers: A Review. *Procedia Engineering*, **155**: 285–288. DOI:

https://doi.org/10.1016/j.proeng.2016.08. 030

- Darie-Nita R. N., Ciolacu D. E. and Vlase R. A. (2022). Biological pretreatments of lignocellulosic fibers and their effects on biocomposites performance. In Surface Treatment Methods of Natural Fibres and their Effects on Biocomposites (pp. 147– 186). Woodhead Publishing. DOI: https://doi.org/10.1016/B978-0-12-821863-1.00007-7
- de Klerk M. D., Kayondo M., Moelich G. M., de Villiers W. I., Combrinck R. and Boshoff W. P. (2020). Durability of chemically modified sisal fibre in cementbased composites. *Construction and Building Materials*, **241**, 117835. DOI: https://doi.org/10.1016/j.conbuildmat.20 19.117835
- Desai A. N. and Kant R. (2016). Geotextiles made from natural fibres. Geotextiles: From Design to Applications, 61–87. DOI: https://doi.org/10.1016/B978-0-08-100221-6.00004-8
- Dittenber D. B. and Gangarao H. V. S. (2012). Critical review of recent publications on use of natural composites in infrastructure. In Composites Part A: Applied Science and Manufacturing.
 43(8): 1419–1429, Elsevier Ltd. DOI: https://doi.org/10.1016/j.compositesa.20 11.11.019
- Elanchezhian C., Ramnath B. V., Ramakrishnan G., Rajendrakumar M., Naveenkumar V. and Saravanakumar M. K. (2018). Review on mechanical properties of natural fiber composites. Materials Today: *Proceedings*, **5**(1): 1785–1790. DOI: https://doi.org/10.1016/j.matpr.2017.11.2 76
- Evans, D. J., Ward, R. J., Willis, H. A., George, G. A., Guise, G. B., & Denning, R. J. (2015). Surface Analysis of Wool by X-Ray Photoelectron Spectroscopy and Static Secondary Ion Mass Spectrometry. 362–368.
- Fan F., Zhu M., Fang K., Xie J., Deng Z., Wang X., Zhang Z. and Cao X. (2021).
 Comparative study on enhanced pectinase and alkali-oxygen degummings of sisal fibers. Cellulose, 28(13): 8375–8386.
 DOI: https://doi.org/10.1007/s10570-021-04090-4

M. (2012). Biocomposites reinforced with natural fibers: 2000-2010. Progress in Polymer Science, **37**(11): 1552–1596. DOI:

https://doi.org/10.1016/j.progpolymsci.2 012.04.003

- Ferreira D. P., Cruz J., and Fangueiro R. (2018a). Surface modification of natural fibers in polymer composites. In Green Composites for Automotive Applications 3–41, Elsevier Ltd. DOI: https://doi.org/10.1016/B978-0-08-102177-4.00001-X
- Ferreira, D. P., Cruz, J., and Fangueiro, R. (2018b). Surface modification of natural fibers in polymer composites. In *Green Composites for Automotive Applications*. Elsevier Ltd. https://doi.org/10.1016/B978-0-08-102177-4.00001-X
- Fiore V., Scalici T., Nicoletti F., Vitale G., Prestipino M. and Valenza A. (2016). A new eco-friendly chemical treatment of natural fibres: Effect of sodium bicarbonate on properties of sisal fibre and its epoxy composites. Composites Part B: Engineering, **85**, 150–160. https://doi.org/10.1016/j.compositesb.20 15.09.028
- Gassan J., Gutowski V. S. and Bledzki A. K. (2000). About the surface characteristics of natural fibres. Macromolecular Materials and Engineering, 283, 132–139. https://doi.org/10.1002/1439-2054(20001101)283:1%3C132::AID-MAME132%3E3.0.CO;2-B
- Getu D., Nallamothu R. B., Masresha M., Nallamothu S. K. and Nallamothu A. K. (2020). Production and characterization of bamboo and sisal fiber reinforced hybrid composite for interior automotive body application. Materials Today: Proceedings, 38(xxxx): 2853–2860. https://doi.org/10.1016/j.matpr.2020.08.7 80
- Głowińska E., Datta J. and Parcheta P. (2017). Effect of sisal fiber filler on thermal properties of bio-based polyurethane composites. Journal of Thermal Analysis and Calorimetry **130**(1): 113–122. https://doi.org/10.1007/s10973-017-6293-5
- González J. T. C., Dillon, A. J. P., Pérez-Pérez A. R., Fontana R., and Bergmann C. P.
- Faruk O., Bledzki A. K., Fink H. P. and Sain

Tanzania Journal of Engineering and Technology (Tanz. J. Engrg. Technol.), Vol. 42 (No. 2), Apr. 2023

(2015). Enzymatic surface modification of sisal fibers (Agave Sisalana) by Penicillium echinulatum cellulases. Fibers and Polymers, **16**(10): 2112–2120. https://doi.org/10.1007/s12221-015-4705-3

- Gun'ko, V. M. (2018). Polymer Composites With Functionalized Silica. In Polymer Composites with Functionalized Nanoparticles: Synthesis, Properties, and Applications. Elsevier Inc. https://doi.org/10.1016/B978-0-12-814064-2.00004-4
- Hajiha H., Sain M., and Mei L. H. (2014).
 Modification and Characterization of Hemp and Sisal Fibers. *Journal of Natural Fibers*, June 2014, 37–41. https://doi.org/10.1080/15440478.2013.8 61779
- Haule L. V., Carr C. M. and Rigout M. (2014). Investigation into the removal of an easycare crosslinking agent from cotton and the subsequent regeneration of lyocelltype fibres. Cellulose, **21**(3): 2147–2156. https://doi.org/10.1007/s10570-014-0225-3
- Haule L. V., Rigout M., Carr C. M., and Jones C. C. (2012). Surface and bulk chemical analysis of the durability of an easy care finish on cotton. *Cellulose*, **19**(3): 1023–1030. https://doi.org/10.1007/s10570-012-9672-x
- Ibrahim I. D., Jamiru T., Sadiku E. R., Kupolati W. K., Agwuncha S. C., and Ekundayo G. (2016). Mechanical properties of sisal fibre-reinforced polymer composites: A review. *Composite Interfaces*, 23(1): 15– 36.https://doi.org/10.1080/09276440.201 6.1087247
- Izdebska J. (2015). Corona Treatment. In Printing on Polymers: Fundamentals and Applications. William Andrew. https://doi.org/10.1016/B978-0-323-37468-2.00008-7
- Jena P. K., Mohanty J. R. and Nayak S. (2022). Effect of Surface Modification of Vetiver Fibers on Their Physical and Thermal Properties. *Journal of Natural Fibers*, **19**(1):25–36.

https://doi.org/10.1080/15440478.2020.1 726249

Johansson L. S., Campbell J. M., Koljonen K., and Stenius P. (1999). Evaluation of surface lignin on cellulose fibers with XPS. Applied Surface Science, 144–145; 92–95. https://doi.org/10.1016/S0169-4332(98)00920-9

- Kabir M. M., Wang H., Lau K. T. and Cardona F. (2012). Chemical treatments on plantbased natural fibre reinforced polymer composites: An overview. Composites Part B: Engineering, 43(7): 2883–2892. https://doi.org/10.1016/j.compositesb.20 12.04.053
- Kalia S., Kaith B. S. and Kaur I. (2009). Pretreatments of Natural Fibers and their Application as Reinforcing Material in Polymer Composites—A Review. Polymer Engineeering and Science. https://doi.org/10.1002/pen.21328
- Kaushik V., Kumar A. and Kalia, S. (2013). Effect of Mercerization and Benzoyl Peroxide Treatment on Morphology, Thermal Stability and Crystallinity of Sisal Fibers. International Journal of Textile Science, **1**(6): 101–105. DOI: 10.5923/j.textile.20120106.07
- Khalid M. Y., Imran R., Arif Z. U., Akram N., Arshad H., Rashid A. Al and Márquez F. P. G. (2021). Developments in chemical treatments, manufacturing techniques and potential applications of natural-fibersbased biodegradable composites. In Coatings, 11(3): 293. https://doi.org/10.3390/coatings1103029 3
- Khan M. A., Hassan M. M., Ara J. and Mustafa A. I. (2007). Surface modification of sisal (Agave sisalana) fiber by photocuring: Effect of Additives. Polymer - Plastics Technology and Engineering, **46**(5): 447– 453. https://doi.org/10.1080/03602550701242

https://doi.org/10.1080/03602550701242 869

- Kim J. T. and Netravali A. N. (2010). Composites: Part A Mercerization of sisal fibers: Effect of tension on mechanical properties of sisal fiber and fiber-reinforced composites. *Composites Part A*, **41**(9): 1245–1252. https://doi.org/10.1016/j.compositesa.20 10.05.007
- Kithiia M. W., Munyasi M. D. and Mutuli M. S. (2020). Strength Properties of Surface Modified Kenyan Sisal Fibres. Journal of Natural Fibers, **19**(6): 2277-2287. https://doi.org/10.1080/15440478.2020.1 807446
- Krishnaiah P., Ratnam C. T. and Manickam S.

(2017). Enhancements in crystallinity, thermal stability, tensile modulus and strength of sisal fibres and their PP composites induced by the synergistic effects of alkali and high intensity ultrasound (HIU) treatments. Ultrasonics Sonochemistry, **34**: 729–742. https://doi.org/10.1016/j.ultsonch.2016.0 7.008

- Krishnaiah P., Thevy Ratnam C. and Manickam S. (2018). Morphology Water Absorption and Biodegradable Properties of Polylactide Biocomposites Reinforced with Sisal Fibers. Materials Today: Proceedings, **5**(10): 22506–22516. https://doi.org/10.1016/j.matpr.2018.06.6 22
- Kumar A. K. and Sharma S. (2017). Recent updates on different methods of pretreatment of lignocellulosic feedstocks: a review. Bioresources and Bioprocessing,4(1). https://doi.org/10.1186/s40643-017-0137-9
- Kumar R., Ul Haq M. I., Raina A. and Anand A. (2019). Industrial applications of natural fibre-reinforced polymer composites-challenges and opportunities. International Journal of Sustainable Engineering,12(3):212–220. https://doi.org/10.1080/19397038.2018.1 538267
- Kumre A., Rana R. S. and Purohit R. (2017). A Review on mechanical property of sisal glass fiber reinforced polymer composites. Materials Today: Proceedings, **4**(2): 3466–3476. https://doi.org/10.1016/j.matpr.2017.02.2 36
- Li X., Tabil L. G. and Panigrahi S. (2007). Chemical treatments of natural fiber for use in natural fiber-reinforced composites: A review. Journal of Polymers and the Environment, **15**(1): 25-33. https://doi.org/10.1007/s10924-006-0042-3
- Liu L., Ding Z., Chang L., Ma R. and Yang Z. (2007). Ultrasonic enhancement of membrane-based deoxygenation and simultaneous influence on polymeric hollow fiber membrane. Separation and Purification Technology, 56(2): 133–142. https://doi.org/10.1016/j.seppur.2007.01. 023

Liu M., Thygesen A., Summerscales J. and Meyer A. S. (2017). Targeted pretreatment of hemp bast fibres for optimal performance in biocomposite materials: A review. Industrial Crops and Products, **108**,660-683. https://doi.org/10.1016/j.indcrop.2017.07

https://doi.org/10.1016/j.indcrop.2017.07 .027

- Mallakpour S. and Madani M. (2015). A review current coupling agents of for modification of oxide metal nanoparticles. Progress in Organic Coatings, 86: 194-207. https://doi.org/10.1016/j.porgcoat.2015.0 5.023
- Maya M. G., George S. C., Jose T., Sreekala M. S. and Thomas S. (2017). Mechanical properties of short sisal fibre reinforced phenol formaldehyde eco-friendly composites. Polymers from Renewable Resources, **8**(1): 27–42. DOI:10.1177/204124791700800103
- Mccord M. G., Hwang Y. J., Qiu Y., Hughes L.
 K., Bourham M. A. and Carolina N. (2002). Surface Analysis of Cotton Fabrics Fluorinated in Radio- Frequency Plasma. Journal of applied polymer science, 88(8); 2038-2047. https://doi.org/10.1002/app.11896
- McKeen L. W. (2016). Powder Coating and Films. Fluorinated Coatings and Finishes Handbook,2nd ed., 185–209, McKeen LW, Ed. https://doi.org/10.1016/B978-081551522-7.50014-5
- Melo K. M. De Dos Santos T. F., Santos C. M. D. S., Fonseca R. T. Da Lucena N. D. De Medeiros J. I. De and Aquino M. S. De. (2019). Study of the reuse potential of the sisal fibers powder as a particulate material in polymer composites. Journal of Materials Research and Technology, 8(5):4019–4025. https://doi.org/10.1061/(ASCE)MT.1943 -5533.0004727
- Mishra S., Mohanty A. K., Drzal L. T., Misra M. and Hinrichsen G. (2004). A Review on Pineapple Leaf Fibers, Sisal Fibers and Their Biocomposites. Macromolecular Materials and Engineering, 289(11): 955-974. https://doi.org/10.1002/mame.20040013 2
- Mitchell R., Carr C. M., Parfitt M., Vickerman J. C. and Jones C. (2005). Surface chemical analysis of raw cotton fibres and

associated materials. Cellulose, **12**(6): 629-639. https://doi.org/10.1007/s10570-005-9000-9

- Mukhopadhyay S. and Fangueiro R. (2009). Physical modification of natural fibers and thermoplastic films for composites -A review. Journal of Thermoplastic Composite Materials, **22**(2): 135–162. DOI: 10.1177/0892705708091860
- Naveen J., Jawaid M., Amuthakkannan P. and Chandrasekar M. (2018). Mechanical and physical properties of sisal and hybrid polymer sisal fiber-reinforced composites. In Mechanical and Physical Testing of Biocomposites, Fibre-Reinforced Composites and Hybrid Composites. 427-440, Woodhead Publishing.

https://doi.org/10.1016/B978-0-08-102292-4.00021-7

- Norrrahim M. N. F., Huzaifah M. R. M., Farid M. A. A., Shazleen S. S., Misenan M. S. M., Yasim-Anuar T. A. T., Naveen J., Nurazzi N. M., Rani M. S. A., Hakimi M. I., Ilyas R. A. and Jenol M. A. (2021). Greener pretreatment approaches for the valorisation of natural fibre biomass into bioproducts. Polymers, **13**(17): 2971. https://doi.org/10.3390/polym13172971
- Oladele I. O., Daramola O. O. and Fasooto S. (2014). Effect of chemical treatment on the mechanical properties of sisal fibre reinforced polyester composites. Leonardo Electronic Journal of Practices and Technologies, **13**(24): 1–12. http://lejpt.academicdirect.org
- Peças P., Carvalho H., Salman H. and Leite M. (2018). Natural fibre composites and their applications: A review. Journal of Composites Science, 2(4): 1–20. https://doi.org/10.3390/jcs2040066
- Peng X., Zhong L., Ren J. and Sun R. (2010). Laccase and alkali treatments of cellulose fibre: Surface lignin and its influences on fibre surface properties and interfacial behaviour of sisal fibre/phenolic resin composites. Composites Part A: Applied Science and Manufacturing, **41**(12): 1848–1856. https://doi.org/10.1016/j.compositesa.20

10.09.004 https://doi.org/10.1016/j.compositesa.20

Pickering K. L., Efendy M. G. A. and Le T. M. (2016). A review of recent developments in natural fibre composites and their mechanical performance. Composites

262

Part A: Applied Science and Manufacturing, **83**: 98–112. https://doi.org/10.1016/j.compositesa.20 15.08.038

- Pizzi A., Kueny R., Lecoanet F., Massetau B., Carpentier D., Krebs A., Loiseau F., Molina S. and Ragoubi M. (2009). High resin content natural matrix-natural fibre biocomposites. Industrial Crops and Products, **30**(2): 235–240. https://doi.org/10.1016/j.indcrop.2009.03 .013
- Prabakar J.and Sridhar R. S. (2002). Effect of random inclusion of sisal fibre on strength behaviour of soil. Construction and Building Materials, **16**(2): 123–131. https://doi.org/10.1016/S0950-0618(02)00008-9
- Qasim M., Darwish N. N., Mhiyo S., Darwish N. A. and Hilal N. (2018). The use of ultrasound to mitigate membrane fouling in desalination and water treatment. Desalination, 443: 143–164. https://doi.org/10.1016/j.desal.2018.04.0 07
- Qin Y. (2016). An overview of medical textile products. In *Medical Textile Materials* 13–22. DOI:10.1016/B978-0-08-100618-4.00002-9
- Radoor S., Karayil J., Rangappa S. M., Siengchin S. and Parameswaranpillai J. (2020). A review on the extraction of pineapple, sisal and abaca fibers and their use as reinforcement in polymer matrix. Express Polymer Letters, **14**(4): 309–335. https://doi.org/10.3144/expresspolymlett. 2020.27
- Ragoubi M., Bienaimé D., Molina S., George B. and Merlin A. (2010). Impact of corona treated hemp fibres onto mechanical properties of polypropylene composites made thereof. Industrial Crops and Products, **31**(2): 344–349. https://doi.org/10.1016/j.indcrop.2009.12 .004
- Rana R. S., Kumre A., Rana S. and Purohit R. (2017). Characterization of Properties of epoxy sisal / Glass Fiber Reinforced hybrid composite. Materials Today: Proceedings, 4(4): 5445–5451. https://doi.org/10.1016/j.matpr.2017.05.0 56
- Reddy K. O., Maheswari C. U., Shukla M., Song J. I. and Rajulu A. V. (2013). Composites : Part B Tensile and structural

characterization of alkali treated Borassus fruit fine fibers. Composites Part B, **44**(1): 433–438.

https://doi.org/10.1016/j.compositesb.20 12.04.075

- Richaud M., Vermeersch O. and Dolez P. I. (2017). Specific testing of textiles for transportation. In Advanced Characterization and Testing of Textiles. ElsevierLtd. https://doi.org/10.1016/B978-0-08-100453-1.00015-5
- Ristić N., Jovančić P., Canal C. and Jocić D. (2009). One-bath one-dye class dyeing of PES/cotton blends after corona and chitosan treatment. Fibers and Polymers, **10**(4):466–475. https://doi.org/10.1007/s12221-009-0466-1
- Roy S. and Lutfar L. B. (2020). Bast fibres: Jute. In Handbook of Natural Fibres: 2nd ed, Elsevier Ltd.
- Sabarish K. V., Paul P., Bhuvaneshwari and Jones J. (2020). An experimental investigation on properties of sisal fiber used in the concrete. Materials Today: Proceedings, 22(xxxx): 439–443. https://doi.org/10.1016/j.matpr.2019.07.6 86
- Sadrmanesh V. and Chen, Y. (2019). Bast fibres: structure, processing, properties, and applications. International Materials Reviews, **64**(7): 381–406. https://doi.org/10.1080/09506608.2018.1 501171
- Saha P., Manna S., Sen R., Roy D. and Adhikari B. (2012). Durability of lignocellulosic fibers treated with vegetable oil-phenolic resin. Carbohydrate Polymers, **87**(2): 1628– 1636. https://doi.org/10.1016/j.carbpol.2011.09

.070 Sahu P. and Gupta M. K. (2017a). Sisal (Agave sisalana) fibre and its polymer-based composites: A review on current

developments. Journal of Reinforced Plastics and Composites, **36**(24): 1759– 1780. https://doi.org/10.1177/07316844177255 84

Sahu P. and Gupta M. K. (2017b). Sisal (Agave sisalana) fibre and its polymer-based composites: A review on current developments. In Journal of Reinforced Plastics and Composites **36**(24): 1759-1780.

https://doi.org/10.1177/07316844177255 84

Sahu P. and Gupta M. K. (2019). Effect of ecofriendly coating and treatment on mechanical, thermal and morphological properties of sisal fibre. Indian Journal of Fibre & Textile Research (IJFTR), **44**(2): 199-204.

DOI: 10.1177/0731684417725584 Sahu P. and Gupta M. K. (2020). A review on

the properties of natural fibres and its biocomposites: Effect of alkali treatment. Proceedings of the Institution of Mechanical Engineers, Part L: Journal of Materials: Design and Applications, **234**(1):198–217.

https://doi.org/10.1177/14644207198751 63

- Salit, M. S., Jawaid, M., Yusoff, N. Bin, & Hoque, M. E. (2015). Manufacturing of natural fibre reinforced polymer composites. In Manufacturing of Natural Fibre Reinforced Polymer Composites. https://doi.org/10.1007/978-3-319-07944-8
- Santos J. D. G., Vieira I. J. C., Braz-Filho R. and Branco A. (2015). Chemicals from agave sisalana biomass: Isolation and identification. *International Journal of Molecular Sciences*, **16**(4): 8761–8771. https://doi.org/10.3390/ijms16048761
- Senthilkumar K., Saba N., Rajini N., Chandrasekar M., Jawaid M., Siengchin S. and Alotman O. Y. (2018). Mechanical properties evaluation of sisal fibre reinforced polymer composites: A review. *In Construction and Building Materials* 174: 713-729. https://doi.org/10.1016/j.conbuildmat.20 18.04.143
- Shahzad A. (2012). Hemp fiber and its composites A review. Journal of Composite Materials, **46**(8): 973–986. DOI: 10.1177/0021998311413623
- Shahzad S., Hussain M., Munir H. and Arfan M. (2022). Proximate composition and spatio-temporal heterogeneity of phytochemicals in Agave sisalana Perrine (sisal) adapted in different agroecological zones of Punjab, Pakistan. Environmental Science and Pollution

Research, **29**(32): 48869–48879. https://doi.org/10.1007/s11356-022-19260-5

- Shekarriz S., Cohen P., Carr C. M., Mitchell R. and Jones C. (2003). Surface chemical analysis of 1,2,3,4-butanetetracarboxylic acid modified cotton. Journal of Materials Science, **38**(13): 2945–2951. https://doi.org/10.1023/A:102446941 0216
- Shiresha Manyam et al., S. M. et al. (2018).
 Eco-Friendly Sisal Union Fabric -Suitability Assessment. International Journal of Educational Science and Research, 8(3): 77–84. Paper Id.: IJESRJUN201811
- Shishoo R. (2007). Plasma technologies for textiles.Elsevier.
- Siakeng R., Jawaid M., Ariffin H. and Salit M. S. (2018). Effects of Surface Treatments on Tensile, Thermal and Fibre-matrix Bond Strength of Coir and Pineapple Leaf Fibres with Poly Lactic Acid. Journal of Bionic Engineering, **15**(6): 1035–1046. https://doi.org/10.1007/s42235-018-0091-z
- Siakeng R., Jawaid M., Ariffin H., Sapuan S. M., Asim M., and Saba N. (2019). Natural fiber reinforced polylactic acid composites: A review.Polymer Composites **40**(2): 446-463. https://doi.org/10.1016/B978-0-08-102292-4.00021-7
- Sujatha E. R., Lakshmipriya E., Sangavi A. R. and Poonkuzhali K. V. (2018). Influence of random inclusion of treated sisal fibres on the unconfined compressive strength of highly compressible clay. Scientia Iranica, **25**(5A): 2517–2524. https://doi.org/10.24200/sci.2017.4208
- Summerscales J. (2021). A review of bast fibres and their composites: Part 4 ~ organisms and enzyme processes. Composites Part A: Applied Science and Manufacturing, **140**:106149.

https://doi.org/10.1016/j.compositesa.20 20.106149

Summerscales J., Dissanayake N. P. J., Virk A. S. and Hall W. (2010). A review of bast fibres and their composites. Part 1 - Fibres as reinforcements. In *Composites Part A: Applied Science and Manufacturing* **41**(10):1329–1335).

https://doi.org/10.1016/j.compositesa.20

10.06.001

Tanasă F., Zănoagă M., Teacă C. A., Nechifor M. and Shahzad A. (2020). Modified hemp fibers intended for fiber-reinforced polymer composites used in structural applications—A review. I. Methods of modification. In Polymer Composites 41(1);5-31.

https://doi.org/10.1002/pc.25354

- Thyavihalli Girijappa Y. G., Mavinkere Rangappa S., Parameswaranpillai J. and Siengchin S. (2019). Natural Fibers as Sustainable and Renewable Resource for Development of Eco-Friendly Composites: A Comprehensive Review. Frontiers in Materials 6: 226. https://doi.org/10.3389/fmats.2019.0022 6
- Townsend T. (2020). World natural fibre production and employment. In Handbook of Natural Fibres: 2nd ed, Elsevier Ltd. https://doi.org/10.1016/B978-0-12-818398-4.00002-5
- Umair M. and Khan R. M. W. U. (2020). Fibers for Sports Textiles. *In Topics in Mining, Metallurgy and Materials Engineering*. 93-115, Springer, Cham. https://doi.org/10.1007/978-3-030-49224-3 5
- Uppal N., Pappu A., Patidar R. and Sorna Gowri V. (2019). Synthesis and characterization of short sisal fibre polyester composites. *Bulletin of Materials Science*, **42**(3):1–8. DOI:10.1007/s12034-019-1792-6
- Xie Y., Hill C. A. S., Xiao Z., Militz H. and Mai C. (2010). Silane coupling agents used for natural fiber/polymer composites: A review. Composites Part A: *Applied Science and Manufacturing*, **41**(7): 806– 819.

https://doi.org/10.1016/j.compositesa.20 10.03.005

- Yuan T. Q., Zhang L. M., Xu F. and Sun R. C. (2013). Enhanced photostability and thermal stability of wood by benzoylation in an ionic liquid system. *Industrial Crops and Products*, **45**: 36–43. https://doi.org/10.1016/j.indcrop.2012.11.044
- Zhu Z., Hao M. and Zhang N. (2020). Influence of contents of chemical compositions on the mechanical property of sisal fibers and

sisal fibers reinforced PLA composites. *Journal of Natural Fibers*, **17**(1): 101–112.

https://doi.org/10.1080/15440478.2018.1 469452

Zwane P. E., Ndlovu T., Mkhonta T. T., Masarirambi M. T. and Thwala J. M. (2019). Effects of enzymatic treatment of sisal fibres on tensile strength and morphology. *Scientific African*, **6**, e00136. https://doi.org/10.1016/j.scief.2010.c001

https://doi.org/10.1016/j.sciaf.2019.e001 36

265