Effects of Sewage Discharge on Polychaete Communities in East African Peri-urban Equatorial and Subtropical Mangroves

Gil Penha-Lopes^{1,2,3}, Pedro Fidalgo e Costa^{1,4}, João Gil⁵, Miguel Costa Leal⁶, Stefano Cannicci⁷, Adriano Macia⁸, Stephen Mwangi⁹ and José Paula¹

¹Centro de Oceanografia - Faculdade de Ciências da Universidade de Lisboa; ²Center for Ecology, Evolution and Environmental Change - Faculdade de Ciências da Universidade de Lisboa; ³Institute of Biology, University of Southern Denmark, DK-5230 Odense M, Denmark; ⁴Escola Superior de Educação João de Deus, Av. Alvares Cabral, 69, P - 1269-094 Lisboa, Portugal; ⁵Centre d'Estudis Avançats de Blanes, CEAB-CSIC, Carrer d'accés a la Cala Sant Francesc, 14, E-17300 Blanes (Girona), Spain; ⁶Departamentio de Biologia & CESAM, Universidade de Aveiro, Campus Universitário de Santiago, 3810-193 Aveiro, Portugal; ⁷Dipartimento di Biologia Evoluzionistica, Università degli Studi di Firenze, via Romana 17, I-50125, Firenze, Italy; ⁸Departamento de Ciências Biológicas, Faculdade de Ciências, Universidade Eduardo Mondlane, C.P. 257 Maputo, Moçambique; ⁹Kenya Marine and Fisheries Research Institute, P.O. Box 81651, Mombasa, Kenya

Keywords: Polychaeta, diversity, sewage, mangroves, East Africa

Abstract-Mangrove ecosystems are of great socioeconomic and ecological importance but are adversely affected by anthropogenic activities. Benthic infaunal community studies, particularly of polychaetes, are useful indicators of the health of an ecosystem. An unbalanced After Control/Impact (ACI) design was used to compare the polychaete infaunal community in polluted peri-urban mangrove swamps with nearby mangroves unaffected by sewage in Kenya and Mozambique. Differences were detected in the polychaete community between the peri-urban and un-impacted mangroves in both countries. In Kenya, the results showed that periurban mangroves are subjected to more severe human impact, leading to a decrease in polychaete diversity and a shift to more opportunistic species. In contrast, in Mozambique, the polluted peri-urban system had higher polychaete diversity when compared with the control sites. This was probably due to domestic sewage making more organic matter available in the foodweb. Among the polychaete families found in this study, the most tolerant to sewage were the Nereididae and Capitellidae, with Dendronereides zululandica, Perinereis vancaurica and a Mediomastus sp. the main representatives.

INTRODUCTION

Mangrove ecosystems are of great socioeconomic and environmental importance (Nagelkerken et al., 2008; Walters et al., 2008) but have been adversely anthropogenic affected bv activities deforestation including and disposal activities, particularly of wastewater (Duke et al., 2007; Kruitwagen et al., 2008). East African peri-urban mangroves are subject to significant pressures caused by human activity, such as the disposal of large amounts of untreated sewage (Kruitwagen et al., 2008; Mohammed, 2002). The disposal of such effluent is considered one of the most common anthropogenic disturbances of marine benthic communities, and has long been recognized as one of the main causes of faunal change in estuarine and coastal environments (Pearson & Rosenberg, 1978). Moreover, sewage effluent can lead to severe habitat degradation in marine environments (Diaz & Rosenberg, 2008; Savage et al., 2002; Wu, 2002). Considerable work has been undertaken on organic enrichment in aquatic systems and its temporal and spatial effects on benthic community dynamics (Chambers et al., 2006; Frouin, 2000; Morris & Keough, 2001; Pearson & Rosenberg, 1978). Studies on polluted peri-urban East African mangrove systems (compared to mangroves in rural areas) have shown that sewage can have significant (Cannicci et al., 2009; Machiwa & Hallberg, 1995; Penha-Lopes et al., in submitted; Penha-Lopes et al., 2010a; Penha-Lopes et al., 2010b) or no effect (Yu et al., 1997) on faunal diversity and biomass.

Polychaetes are amongst the most useful marine organisms for the detection of pollution and are considered as the taxonomic group with the highest level of sensitivity to perturbation of the soft substrata (Markert *et al.*, 2004). The presence, absence or relative biomass of specific polychaetes in marine sediments may provide an excellent indication of the condition or health of the benthic environment.

The present study formed part of the PUMPSEA Project (Peri-urban mangrove

forests as filters and potential phytoremediators of domestic sewage in East Africa; funded by European Commission: FP6, INCO-CT2004-510863), the global aim of which was to demonstrate the potential ecosystem service of mangroves in filtering discharged wastewater to limit coastal sewage pollution. This study aimed to investigate possible differences in the polychaete community between mangroves affected by sewage (peri-urban sites) and mangroves unaffected by sewage (non-urban sites), in East Africa, using basic metrics that can be adopted by developing countries. The study was intended to provide baseline information for the future development of biological indicators to monitor and manage mangrove environments.

MATERIALS and METHODS

Study area and sampling design

The mangrove sites and sampling design were described by Cannicci et al. (2009) but will again be briefly covered here. Three sampling sites were chosen along the Kenya coast (Fig. 1): Mikindani (impacted site), Gazi Bay and Shirazi Creek (sites unaffected by sewage). The Mikindani mangrove system is located within Tudor Creek, which surrounds the city of Mombasa. This mangrove stand has been exposed to sewage effluent for more than a decade, primarily from Mikindani residential estate and also the city of Mombasa (Mohammed, 2008). The sewage runs through the upper mangrove fringes in canals and is discharged directly into the mangrove forest at Mikindani in Tudor Creek. The mangroves receive sewage every tidal cycle, the loading being exponentially diluted with distance from the source (PUMPSEA, 2008).

Appropriately replicated before/after sampling designs are perhaps the most reliable method to detect environmental impact (Underwood, 1992; 1994). However, in the absence of previous impact data, it is still possible to assess differences between disturbed and control locations after a "disturbance" with appropriate spatial and temporal replication (Chapman *et al.*, 1995).

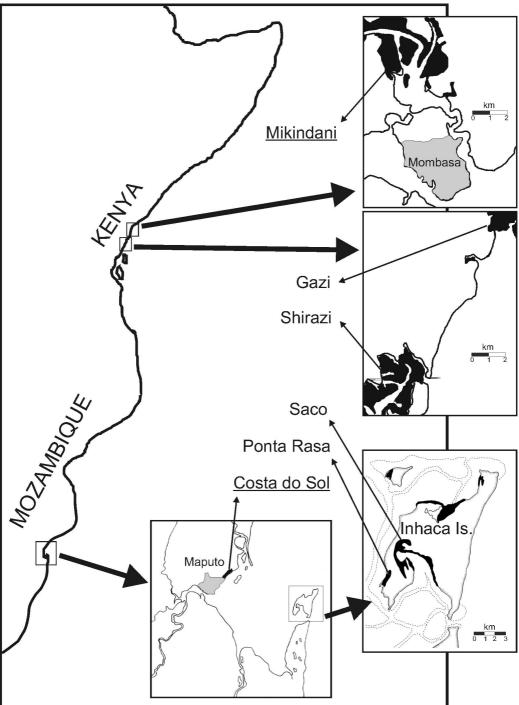


Figure 1. Map of sampling sites in Kenya and Mozambique.

For this reason, we followed an unbalanced After Control/Impact (ACI) design, comparing the ecological features recorded in an contaminated mangrove swamp with those characteristic of nearby mangroves with similar ecological traits but unaffected by sewage, in Kenya and Mozambique.

Mozambique, In sampling was conducted in three mangrove ecosystems: a peri-urban mangrove at Costa do Sol and two unpolluted mangroves, the Saco and Ponta Rasa, at Inhaca Island (Fig. 1). Costa do Sol mangrove lies about 7 km north of Maputo city in Maputo Bay. Quinhenganine River discharges seasonally into the swamp after passing through the city. The mangrove is bordered by a residential area, and has been receiving domestic sewage, aquaculture effluent and solid waste from various sources over the past few decades (PUMPSEA, 2008). Costa do Sol has higher concentrations of nutrients, especially nitrites and nitrates, relative to the Saco and Ponta Rasa mangroves (PUMPSEA, 2008).

A stratified random sampling approach was used at each site since the mangroves under study manifested clear zonation, with obvious vegetation belts that are known to be characterized by ecologically different and, thus, colonized by different faunal assemblages (Hogarth, 2007; Macnae, 1968). The belts under consideration were a landward sandy belt dominated by Avicennia marina (Forssk.) Vierh. in a zone flooded only at spring tides (hereafter referred to as the Avicennia belt), and a seaward muddy belt dominated by Rhizophora mucronata Lam. trees, flooded twice daily at high tide (hereafter referred to as the Rhizophora belt). Only a wide Avicennia belt was present at Costa do Sol and we concentrated our efforts here, comparing it with the corresponding landward Avicennia belts at the Mozambican control sites.

Sampling

Two *A. marina* and two *R. mucronata* study areas were selected (50 m apart) at each Kenyan sampling site. Two sub-areas

(1 m of diameter) were delineated in each area, separated by more than 5 m. In each sub-area, three macrofauna samples were collected using a 15 cm Ø corer driven to a depth of 20 cm. Macrofauna were extracted from the sediment by passing through a 500 µm sieve. They were preserved in 10% buffered formalin. Polychaetes were identified in the laboratory to species level and counted. Temporal replicates were collected during the dry season in the months of July and August 2005 at the Mozambican locations and October 2005 at the Kenyan locations, and during the wet season, in February 2006 in Mozambique and April 2006 in Kenya.

Data analysis

The data were analysed using univariate and non-parametric multivariate techniques contained in the PRIMER 6 package (Clarke & Gorley, 2006a) and Prism 5 software. Generic diversity was assessed using the Shannon-Wiener diversity index (H'), Pielou's evenness index (R'), and Margalef's species richness index (d). These indices were generated using two-way ANOVA. ANOSIM (analysis of similarities) randomization tests were performed to assess differences in assemblage structure derived from MDS ordination. If the global value of R calculated from the ANOSIM was significant, pairwise comparisons were made between treatment levels. ANOSIM generates a global value of R which is scaled to lie between -1 and +1, a value of zero representing the null hypothesis (no difference between a set of samples). A comparison of pair-wise R values ensued, measuring the extent of separation between groups on a scale of 0 (indistinguishable) to 1 (similarities within groups are less than the similarity between groups), providing an interpretable number reflecting the difference between groups. R-values >0.75 were interpreted as being indicative of wellseparated groups, R>0.5 as overlapping but clearly different, and R<0.25 as barely separable (Clarke & Gorley, 2006b).

RESULTS

Polychaeta

A list of all polychaete species found in both Kenya and Mozambique is presented in the Appendix. Species diversity was much higher in the Rhizophora belt in Kenya, followed by the Avicennia belt in the same country. Very few species were found in Mozambique. In terms of abundance (Figs 2-4), there was a clear distinction in the polychaete communities between rural and peri-urban mangroves. In Kenya, Gazi had the highest species diversity in the Rhizophora belt (Table 1) but the highest abundance of the most dominant species in the Avicennia belt (Fig. 2). Polychaete species were less abundant at Mikindani and, in the Rhizophora belt (Fig. 3), only two species were encountered, Dendronereides zululandica and Perinereis vancaurica. These occurred in greater abundance in the peri-urban mangrove than the rural mangroves. All other species tended to decrease in abundance or even disappear from the peri-urban mangroves.

In Mozambique, a much lower polychaete diversity and abundance was encountered at all locations in the *Avicennia* belt. While *Dendronereides zululandica* was found at Ponta Rasa and Costa do Sol, *Phyllodoce* sp. was only observed at Costa do Sol.

The diversity indices calculated for both the *Avicennia* and *Rhizophora* belts in Kenya (Table 1) indicated that the periurban mangrove site (Mikindani – the grey lines) had null species richness, and lower species evenness and diversity than the rural mangroves. In Mozambique, the number of species and their abundance was very low, and many of the samples lacked polychaetes, precluding any meaningful diversity index comparison.

K-dominance plots (Fig. 5) were calculated for the *Rhizophora* belt in Kenya due to the low abundance and diversity of polychaetes species in the *Avicennia* belts in both countries. The dominance-plots showed that the Mikindani mangrove sediment had very few species in this belt (*Rhizophora*), and only one of them occurred with more than

Table 1. Comparison of average polychaete species (±SE) richness (d), evenness (J') and diversity (H') in peri-
urban and rural Avicennia and Rhizophora mangroves in the dry and wet seasons in Kenya ($p < 0.05$). Different
superscript letters indicate significant differences between seasons for the same site (vertical comparison); different
superscript numbers indicate significant differences between sites for the same season (horizontal comparison).

Avicennia marina	Season	Margalef's index (d)	Pielou's evenness index (J')	Shannon diversity index (H')
Mikindani	Dry			
	Wet			
Shirazi	Dry	0.11±0.122,a	0.21±0.212	0.15±0.152
	Wet	0.00±0.001,b	0.25±0.252	0.17±0.172
Gazi	Dry	1.70±0.632	0.64 ± 0.222	0.71±0.242
	Wet	0.76 ± 0.462	0.32±0.212	0.36±0.232
Rhizophora mucronata	Season	Margalef's index (d)	Pielou's evenness index (J')	Shannon diversity index (H')
Mikindani	Dry	0.78±0.161	0.26±0.051	0.27±0.061
	Wet	0.55±0.391	0.44 ± 0.101	0.21±0.151
Shirazi	Dry	2.24±0.572	0.69 ± 0.082	1.03±0.252
	Wet	2.59±0.212	0.72±0.082	1.41±0.222
Gazi	Dry	3.30±0.322	0.78±0.042	1.73±0.092
	Wet	2.99±0.722	0.72±0.102	1.23±0.322

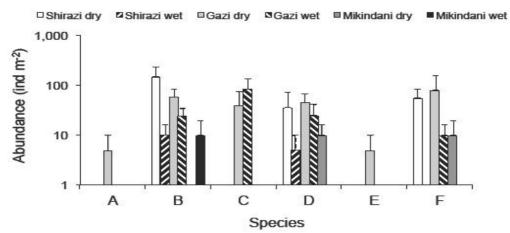


Figure 2. Abundance (log n) of the most dominant polychaetes recorded in the *Avicennia* belt in peri-urban and rural mangroves in Kenya. Species: A – *Armandia* sp.; B - *Dendronereides zululandica*; C – *Exogone* sp.; D – *Fabriciola mossambica*; E – *Namlycastis* sp.; F – *Nematonereis* cf. *Unicornis*.

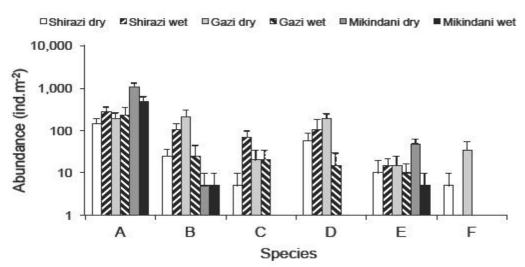


Figure 3. Abundance (log n) of the most dominant polychaetes recorded in the *Rhizophora* belt in periurban and rural mangroves mangroves in Kenya. A - *Dendronereides zululandica*; B – *Mediomastus* sp.; C – *Melinna* sp.; D – *Notomastus* sp.; E – *Parinereis vancaurica*; F – *Schyphoproctus* sp.

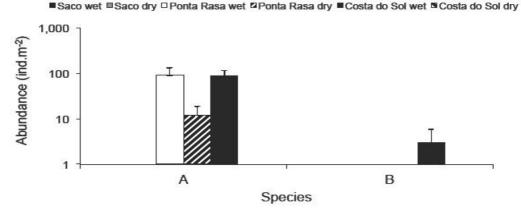


Figure 4. Abundance (log n) of the most dominant polychaetes recorded in the *Avicennia* belt in peri-urban and rural mangroves mangroves in Mozambique. Species: A - Dendronereides zululandica; B - Phyllodoce sp.

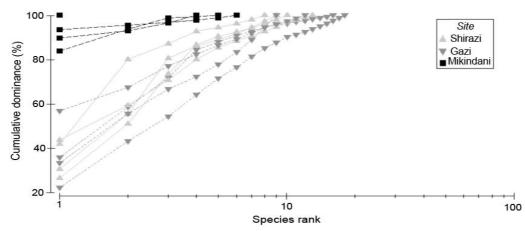


Figure 5. K-dominance curves for species number and relative abundance of polychaetes in the *Rhizophora* belt in Kenyan mangroves (data for both seasons pooled).

80% relative frequency. At the rural locations, the number of species was much higher and the most abundant had a relative frequency of below 60%.

Data for the different seasons were pooled (within each country and belt type) for the multivariate analyses, as no significant differences were found between seasons in either Kenya or Mozambique. In Mozambique, multivariate analysis revealed higher differences between the rural sites than between Costa do Sol and both rural locations (Table 2 -A). In Kenya a similar result was observed but was less pronounced (Table 2 - B).

Table 2. Results of global ANOSIM and pair-wise tests using Bray–Curtis, comparing polychaetes in A) the Mozambican *Avicennia* belt and B) the Kenyan *Rhizophora* and *Avicennia* belts.

A)		
	Avicennia	
Mozambique	Between seasons	
_	Global R=0.286	
	(P= 0.044)	
	Avicennia	
Pair-wise	Both seasons	
	Global R=0.47	
	(P= 0.002)	
Saco vs Ponta Rasa	R=0.750	
Sueo vși i olită Răsă	(P= 0.005)	
Saco vs Costa do Sol	R=0.000	
	(P= 0.148)	
Costa do Sol vs Ponta Rasa	R=0.206	
	(P= 0.119)	
	· · · · · · · · · · · · · · · · · · ·	

B)

Kenya	Rhizophora Between seasons Global R=0.11	Avicennia Between seasons Global R=0.15	
Pair-wise	Rhizophora Between seasons Global R=0.11 (P= 0.130)	Avicennia Between seasons Global R=0.15 (P= 0.084)	
Gazi vs Mikindani	Rhizophora Both seasons Global R=0.24 (P= 0.023)	Avicennia Both seasons Global R=0.39 (P= 0.001)	
Mikindani vs Shirazi	R=0.373 R= 0.453 (P= 0.001) (P= 0.007)		
Gazi vs Shirazi	R=0.264 (P= 0.084)	R= 0.544 (P= 0.007)	

DISCUSSION

Macrobenthos comprise a target component for ecosystem health assessment and polychaetes are widely used for this purpose (Giangrande *et al.*, 2005). Effects of stress on this group include, amongst others, an increase in production, especially linked to eutrophication and reduced diversity with increased dominance by opportunistic species. Since opportunistic forms are typically smallsized species with short life cycles, the biomass also decreases (Giangrande *et al.*, 2005). The present study was intended to provide baseline information to answer the question: "Are polychaete communities similar between periurban and less anthropogenically impacted mangroves?" Although the results were different in each country, it was observed that polychaete communities inhabiting periurban mangroves had a species composition, diversity and abundance different from the control sites which were considered relatively pristine and distant from urban development. In general, the *Avicennia* belt in Gazi had the highest polychaete species diversity. This was followed by Shirazi, Mikindani, Costa do Sol and Ponta Rasa. No polychaetes were found in the Saco. Overall, a much more diverse polychaete community was found in the

.

Rhizophora belt, there being more than 26 taxa at Gazi, 17 at Shirazi and 8 at Mikindani.

The discrepancy between the species diversity in the belts can be explained by differences in their biotic and abiotic properties (Metcalfe & Glasby, 2008). Rhizophora belts usually have a higher number of polychaete species, reflecting the frequency of tidal effects providing more food and, in consequence, new recruits (Metcalfe & Glasby, 2008). Differences between locations may also be due to many other factors, including local sediment and hydrological conditions, local ecological foodwebs and anthropogenic pressure, ranging from pollution to intensive fisheries and mangrove extraction. However, determination of these parameters fell beyond the scope of this study. Nevertheless, examination of polychaete populations to species level in peri-urban and rural areas may allow identification of the types of human pressure in mangrove ecosystems, by monitoring the disappearance or profusion of indicator species (potential indicators).

Polychaete species diversity (regardless of diversity index) was lower with a much higher abundance of certain species (reaching more than 1000 ind.m⁻², such as Dendronereides zululandica) in the periurban mangroves of Kenya (Mikindani) when compared with the control ecosystems (Gazi and Shirazi). In the Kenyan Rhizophora belt, good separation was demonstrated between the peri-urban and non-urban polychaete communities in the dominance-plots (Figure 5), with all the Mikindani samples appearing at the top left, indicating low diversity and evenness. A clear reduction in diversity has been noted by other authors in the Rhizophora belt at ecologically stressed locations (Cardell et al., 1999; Giangrande et al., 2005; Nordhaus et al., 2009), with an increase in dominance by resistant species belonging to the families Nereididae and Capitellidae. Capitellid polychaetes are reported to increase in abundance and promote organic matter decomposition in eutrophic sediments (Cardell et al., 1999; Chareonpanich et al., 1993; Nordhaus et al., 2009). Nereid polychaetes manifest high physiological tolerance to extreme variations

in environmental factors, and can grow and reproduce in different sediment types and also in stressed environments (Bartel-Hardege & Zeeck, 1990; Cheggour *et al.*, 1990; Miron & Kristensen, 1993; Scaps, 2002; Zubillaga & Salina, 1997).

As indicated in Table 1, seven of the eight species present in Mikindani were also present at the rural locations (Dendronereides zululandica. Lepidonotus tenuisetosus. Marphysa cf. mossambica, Mediomastus sp., Perinereis cf. vancaurica, Potamilla sp. and Sigambra sp.), showing that they are tolerant species instead of opportunistic. These species comprised about 25% of the total polychaete population in the rural locations. On the other hand, nine species present in both the rural Rhizophora controls were absent from Mikindani (Armandia sp., Capitella sp., Fabriciinae sp., Melinna sp., Micronephthys Namlycastis sp., Notomastus sp., sp., Scyphoproctus sp. and Syllis sp.). These species may be indicators of pristine environment, however further studies are needed to elucidate the biology of these species and possible causeeffect relationships.

In Mozambique we found a different situation, where factors other than urban sewage apparently have more influence on the distribution and abundance of the polychaetes. A species additional to those present at Ponta Rasa was found at the peri-urban site (Costa do Sol) but the abundances were otherwise similar. No polychaetes were found in the Saco, in contrast with results recorded more than a decade ago (Guerreiro *et al.*, 1996), possibly indicating degradation in this area due to recent increases in population and infrastructure. These last contrasting results may be attributable to sampling limitations.

Studies on other mangrove macrofauna in the PUMPSEA Project yielded similar results (Penha-Lopes *et al.*, 2010b). An increase in the diversity, abundance/biomass and productivity of organisms was encountered at anthropogenically impacted sites in Mozambique (Costa do Sol), and a decrease of all faunal parameters in Kenyan periurban locations (Mikindani), when compared with the regional controls. In considering the macro-epifauna in Mozambique, fiddler and sesarmid crab community analysis also indicated that Costa do Sol was richer than the unpolluted mangroves due to a higher abundance of benthic microalgae and bacteria on the substratum and leaf litter (Cannicci et al., 2009). Crustacea (crabs and shrimps) were bigger, more fertile and produced more viable embryos at Mozambican peri-urban sites when compared with control sites, probably for the same reason (Penha-Lopes et al., 2010a; Penha-Lopes et al., 2009). In Kenya, mangrove macro-infauna abundance decreased, mainly in the following groups: Oligochaeta, Polychaeta, Halacaroidea and Turbellaria (Penha-Lopes et al., 2010b), which was probably indicative of higher organic loading and other anthropogenic pollution known to affect these communities (e.g. Danovaro et al., 1995; Gillet et al., 2008).

This study thus contributed to the knowledge on the polychaete community in several peri-urban and non-urban mangroves in East Africa. Mangroves in the different belts and at the levels of perturbation examined in this study could be differentiated using a variety of univariate, multivariate and diversity analyses, although the polychaete community response differed in each country. While the sites chosen were deemed typical in terms of their biotic and abiotic variables, it is known that mangrove ecosystems are patchy and dynamic and manifest a high degree of temporal and spatial variability at different scales (Chapman & Tolhurst, 2004). This may account for some of the differences between the Mozambican and Kenyan mangroves, as well as between some of the systems within each country. However, a clear distinction between the infaunal communities (using diversity and multivariate indexes) at peri-urban and rural sites was indicative of perturbation, discernible at species or a higher taxonomic level. While in Kenya it was possible to state that peri-urban mangroves undergo a decrease in polychaete diversity and a shift to more resistant species, it seems that domestic sewage discharged into the peri-urban system in Mozambique had no effect on polychaete diversity when compared with the control sites. Further research is needed to elaborate on these findings.

Acknowledgements-The authors would like to thank the Kenya Marine and Fisheries Research Institute (KMFRI)and Universidade Eduardo Mondlane (UEM) team that helped in the field, as well as João Ferreira and Sónia Monteiro for assistance with sorting the specimens. We would also like to thank Fundação para a Ciência e a Tecnologia, Portugal (scholarship SFRH/BD/25277/2005 and SFRH/BPD/65977/2009 - GPL) and the European Union research project PUMPSEA (INCO-CT2004-510863) for their financial support. The present study complied with the current laws of Kenya and Mozambique, concerning experimental procedures.

		Kenya				
Avicennia				Rhizophora		
Gazi	Shirazi	Mikindani	Gazi	Shirazi	Mikindani	
Armandia. sp.	Dendronereides zululandica	Dendronereides zululandica	<i>cf. Aphelochaeta.</i> sp.	Armandia. sp.	Dendronereides zululandica	
Dendronereides zululandica	Namlycastis. sp.	Namlycastis sp.	Armandia sp.	<i>Capitella sp.</i> sp.	Lepidonotus tenuisetosus	
Fabriciola mossambica			Branchiocapitella sp.	Dendronereides zululandica	Marphysa cf. mossambica	
Namlycastis sp.			<i>Capitella</i> sp.	FABRICIINAE sp.	Mediomastus. sp.	
Nematonereis cf. unicornis			Dendronereides zululandica	cf. Genetyllis sp.	Perinereis cf. vancaurica	
Perinereis cf. vancaurica			Exogone. (Exogone) sp	cf. Kefersteinia sp.	<i>cf. Potamilla</i> sp.	
			FABRICIINAE sp. sp.	Mediomastus. sp.	SABELLIDAE sp.	
			Fabriciola mossambica	Melinna sp.	<i>Sigambra</i> sp.	
			Heteromastus sp.	Micronephthys sp.		
			Lepidonotus tenuisetosus	Namlycastis sp.		
			Leiocapitellides sp.	Neanthes sp.		
			Leiochrides sp.	Notomastus sp.		
			Marphysa cf. mossambica	Perinereis cf. vancaurica		
			Mediomastus sp.	cf. Potamilla sp.		
			Melinna sp.	Scyphoproctus sp.		
			Micronephthys sp.	Syllis sp.		
			Namlycastis sp.	TEREBELLIDAE sp.		
			Nematonereis cf. unicornis			
			Notomastus sp.			
			Odontosyllis sp.			
			Perinereis cf. vancaurica			
			Phyllodoce sp.			
			<i>cf. Potamilla</i> sp.			
			Scyphoproctus sp.			
			Sigambra sp.			
			Syllis sp.			

Appendix. List of polychaete species (or higher taxonomic level) found at mangrove sampling locations in Kenya and Mozambique.

Mozambique			
Avicennia			
Saco	Ponta Rasa	Costa do Sol	
	Dendronereides zululandica	Dendronereides zululandica	
		Phyllodoce sp.	

-

References

- Bartel-Hardege HD, Zeeck E (1990) Reproductive behaviour of *Nereis diversicolor* (Annelida: Polychaeta). Marine Biology (Berlin) 106: 409-412
- Cannicci S, Bartolini F, Dahdouh-Guebas F, Fratini S, Litulo C, Macia Jr A, Mrabu E, Penha-Lopes G, Paula J (2009) Effects of urban wastewater impact on crab and mollusc assemblages in equatorial and subtropical mangroves of East Africa. Estuarine Coastal and Shelf Science 84: 305-317
- Cardell MJ, Sarda R, Romero J (1999) Spatial changes in sublittoral soft-bottom polychaete assemblages due to river inputs and sewage discharges. Acta Oecologica 20: 343-351
- Chambers PA, Meissner R, Wrona FJ, Rupp H, Guhr H, Seeger J, Culp JM, Brua RB (2006) Changes in nutrient loading in an agricultural watershed and its effects on water quality and stream biota. Hydrobiologia 556: 399-415
- Chapman MG, Tolhurst TJ (2004) The relationship between invertebrate assemblages and bio-dependant properties of sediment in urbanized temperate mangrove forests. Journal of Experimental Marine Biology and Ecology 304: 51-73
- Chapman MG, Underwood AJ, Skilleter GA (1995) Variability at different spatial scales between a subtidal assemblage exposed to the discharge of sewage and two control assemblages. Journal of Experimental Marine Biology and Ecology 189: 103-122
- Chareonpanich C, Montani S, Tsutsumi H, Matsuoka S (1993) Modification of chemical characteristics of organically enriched sediment by *Capitella* sp. Marine Pollution Bulletin 26: 375-379

- Cheggour M, Texier H, Moguedet G, Elkaim B (1990) Metal exchanges in the faunasediment system. The case of *Nereis diversicolor* and *Scrobicularia plana* in the Bou Regreg estuary (Morocco). Hydrobiologia 207: 209-219
- Clarke KR (1993) Nonparametric multivariate analyses of changes in community structure. Australian Journal of Ecology 18: 117-143
- Clarke KR, Gorley RN (2006a) Primer v6. Primer-E Ltd, Plymouth
- Clarke KR, Gorley RN (2006b) PRIMER v6: User Manual/Tutorial, PRIMER-E, Plymouth UK
- Danovaro R, Fabiano M, Vincx M (1995) Meiofauna response to the Agip Abruzzo oil spill in subtidal sediments of the Ligurian Sea. Marine Pollution Bulletin 30: 133-145
- Diaz RJ, Rosenberg R (2008) Spreading dead zones and consequences for marine ecosystems. Science 321: 926-929
- Duke NC, Meynecke JO, Dittmann S, Ellison AM, Anger K, Berger U, Cannicci S, Diele K, Ewel KC, Field CD, Koedam N, Lee SY, Marchand C, Nordhaus I, Dahdouh-Guebas F (2007) A world without mangroves? Science 317: 41-42
- Frouin P (2000) Effects of anthropogenic disturbances of tropical soft-bottom benthic communities. Marine Ecology Progress Series 194: 39-53
- Giangrande A, Licciano M, Musco L (2005) Polychaetes as environmental indicators revisited. Marine Pollution Bulletin 50: 1153-1162
- Gillet P, Mouloud M, Durou C, Deutsch B (2008) Response of *Nereis diversicolor* population (Polychaeta, Nereididae) to the pollution impact - Authie and Seine estuaries (France). Estuarine, Coastal and Shelf Science 76: 201-210

- Guerreiro J, Freitas S, Pereira P, Paula J, Macia Jr A (1996) Sediment macrobenthos of mangrove flats at Inhaca Island, Mozambique. Cahiers de Biologie Marine 37: 309-327
- Hogarth PJ (2007) The biology of mangroves and seagrasses, 2nd Edition. Oxford University Press, New York, 274 pp
- Kruitwagen G, Pratap HB, Covaci A, Wendelaar Bonga SE (2008) Status of pollution in mangrove ecosystems along the coast of Tanzania. Marine Pollution Bulletin 56: 1022-1031
- Machiwa JF, Hallberg RO (1995) Flora and crabs in a mangrove forest partly distorted by human activities, Zanzibar. Ambio 24: 492-496
- Macnae W (1968) A general account of the fauna and flora of mangrove swamps and forests in the Indo-West-Pacific region. Advances in Marine Biology 6: 73-270
- Markert BA, Breure AM, Zechmeister HG (2004) Bioindicators & Biomonitors, 2nd Edition. Elsevier, Oxford, UK, 997 pp
- Metcalfe KN, Glasby CJ (2008) Diversity of Polychaeta (Annelida) and other worm taxa in mangrove habitats of Darwin Harbour, northern Australia. Journal of Sea Research 59: 70-82
- Miron G, Kristensen E (1993) Factors influencing the distribution of nereid polychaetes: The sulfide aspect. Marine Ecology Progress Series 93: 143-153
- Mohammed MOS (2008) Are peri-urban mangrove forests viable? Effects of domestic sewage pollution on the structure and development of the mangroves of Mombasa (Kenya). PhD thesis, Vrije Universiteit Brussel, 193 pp

Mohammed SM (2002) Review of water quality and pollution studies in Tanzania. Ambio 31: 617-620

13

- Morris L, Keough MJ (2001) Vertical migration of infaunal invertebrates in response to dosing with secondary treated sewage effluent: A microcosm experiment. Journal of Aquatic Ecosystem Stress and Recovery 9: 43-65
- Nagelkerken I, Blaber SJM, Bouillon S, Green P, Haywood M, Kirton LG, Meynecke JO, Pawlik J, Penrose HM, Sasekumar A, Somerfield PJ (2008) The habitat function of mangroves for terrestrial and marine fauna: A review. Aquatic Botany 89: 155-185
- Nordhaus I, Hadipudjana F, Janssen R, Pamungkas J (2009) Spatio-temporal variation of macrobenthic communities in the mangrove-fringed Segara Anakan lagoon, Indonesia, affected by anthropogenic activities. Regional Environmental Change 9: 291–313
- Pearson TH, Rosenberg R (1978) Macrobenthic succession in relation to organic enrichment and pollution of the marine environment. Oceanography and Marine Biology Annual Review 16: 229-311
- Penha-Lopes G, Marques J, Leal M, Carvalho AF, Paula J (2012) Population Structure and Reproduction of *Pseudione elongata africana* (Bopyridae, Isopoda). Western Indian Ocean Journal of Marine Science 11: 27-39
- Penha-Lopes G, Torres P, Narciso L, Cannicci S, Paula J (2009) Comparison of fecundity, embryo loss and fatty acid composition of mangrove crab species in sewage contaminated and pristine mangrove habitats in Mozambique. Journal of Experimental Marine Biology and Ecology 381: 25-32

- Penha-Lopes G, Torres P, Cannicci S, Narciso L, Paula J (2010a) Monitoring anthropogenic sewage pollution on mangrove creeks in sourthern Mozambique: A test of *Palaemon concinnus* Dana, 1852 (Palaemonoidae) as a biological indicator. Environmental Pollution 159: 636-645
- Penha-Lopes G, Xavier S, Okondo J, Cannicci S, Fondo EN, Ferreira S, Macamo C, Macia Jr A, Mwangi S, Paula J (2010b) Effects of urban wastewater loading on macro and meioinfauna assemblages in equatorial and subtropical mangroves of East Africa. Western Indian Journal of Marine Science 9: 29-48
- Pumpsea (2008) Peri-urban mangrove forests as filters and potential phytoremediators of domestic sewage in East Africa. Final activity report. European Comission: FP6, INCO-CT2004-510863. Instituto de Ciências Aplicadas e Tecnologia, Lisbon, Portugal, 447 pp
- Savage C, Elmgren R, Larsson U (2002) Effect of sewage-derived nutrients on an estuarine macrobenthic community. Marine Ecology Progress Series 243: 67-82
- Scaps P (2002) A review of the biology, ecology and potential use of the common ragworm *Hediste diversicolor* (O.F. Müller) (Annelida: Polychaeta). Hydrobiologia 470: 203-218
- Underwood AJ (1992) Beyond BACI: The detection of environmental impacts on populations in the real, but variable, world. Journal of Experimental Marine Biology and Ecology 161: 145-178
- Underwood AJ (1994) On beyond BACI: Sampling designs that might reliably detect environmental disturbances. Ecological Applications 4: 3-15

- Walters BB, Rönnbäck P, Kovacs JM, Crona B, Hussain SA, Badola R, Primavera JH, Barbier E, Dahdouh-Guebas F (2008) Ethnobiology, socio-economics and management of mangrove forests: A review. Aquatic Botany 89: 220-236
- Wu RSS (2002) Hypoxia: From molecular responses to ecosystem responses. Marine Pollution Bulletin 45: 35-45
- Yu RQ, Chen GZ, Wong YS, Tam NFY, Lan CY (1997) Benthic macrofauna of the mangrove swamp treated with municipal wastewater. Hydrobiologia 347: 127-137
- Zubillaga GF, Salina JIS (1997) Ciclo de vida de Nereis diversicolor O.F.
 Müller (Annelida, Polychaeta) en dos estuarios de norte de España com diferente carga de contaminación.
 Publicaciones Especiales. Instituto Espanol de Oceanografia 23: 207-215