Arthrospira (Spirulina) in tannery wastewaters. Part 2: Evaluation of tannery wastewater as production media for the mass culture of Arthrospira biomass

Kevin Dunn, Brenton Maart and Peter Rose*

Department of Biochemistry, Microbiology and Biotechnology, Rhodes University, Grahamstown, South Africa

ABSTRACT

Mass blooms of *Arthrospira* (*Spirulina*) have been reported in waste stabilisation ponds treating tannery wastewaters and have been linked to a reduction in odour emissions in these systems. However, these blooms are unstable and unreliable, forming and disappearing in an apparently unpredictable manner, and they have remained poorly understood. Controlled production of *Arthrospira* biomass in this medium could not only be used to enable a more predictable control of odour in these systems (as detailed in Part 1 of this report), but could also provide a biomass product with external value. Techno-economic studies of microalgal biomass production have identified the cost of growth media formulation as a critical driver in the profitability of the algal biotechnology enterprise. Apart from the potential feed value of *Arthrospira* biomass as a product, the renewed interest in, and possibly marginal economics of, biofuels production from the microalgae has refocused attention on the possible advantages of wastewater use as low-cost production media.

Part 2 of this study reports the investigation of factors regulating *Arthrospira* growth in the tannery wastewater medium and thus requiring active control in order to optimise biomass production. It was shown that *Arthrospira* growth in this high-protein, low-carbonate medium is under ammonia control, rather than nutrient limitation, as may previously have been thought. It was also shown that an effective mass culture strategy in this medium would require a maximum effluent loading rate that operates as a function of the optimised ammonia removal rate. Growth optima were demonstrated for ammonia and bicarbonate levels of 20 mg· ℓ^{-1} and 12–17 g· ℓ^{-1} , respectively, and inhibition of growth was demonstrated at ammonia levels above 60 mg· ℓ^{-1} . Both autotrophic and mixotrophic growth of *Arthrospira* was observed and organic uptake may contribute to a stimulation of biomass production compared to growth in defined inorganic media. Heavy metal accumulation may present a toxicity hazard where biomass is targeted for use in animal feed rations. A heavy metals removal step was investigated involving the passage of the tannery effluent through an anaerobic sulphide-generating compartment in a primary pond, prior to its use in *Arthrospira* production. An acceptable *Arthrospira* feed-grade biomass was produced in this way. These results indicate potential cost-benefit advantages in the use of tannery effluent-based growth media for *Arthrospira* biomass production, and waste nutrient recovery may mitigate negative energy yield problems where the biomass is further processed in biofuels manufacture.

Keywords: Spirulina; Arthrospira; microalgal biomass; biofuels; tannery; wastewater; waste stabilisation ponds

INTRODUCTION

Massive blooms of microalgal growth and, in particular, of near mono-species blooms of *Arthrospira*, have been observed to occur in tannery waste stabilisation ponds (WSP) from time to time. However, these blooms are unstable and unreliable, forming and disappearing in an apparently unpredictable manner (Rose et al., 1996). Although zero-discharge evaporative WSP have been applied in the treatment of tannery wastewaters since the 1950s, particularly in water-stressed regions, little has been reported on factors controlling the growth and performance of microalgae in these systems (Shuttleworth, 1978; Rowswell et al., 1984), and these blooms have remained poorly understood.

The role of *Arthrospira* in the control of odour emissions from WSP has been described in Part 1 of this report (Dunn and Rose, 2013) and the effective use of this system to engineer more predictable management of the problem has been shown to depend, in part, on being able to optimise *Arthrospira* growth in the tannery wastewater medium. Additional opportunity exists for *Arthrospira* biomass production in these

* To whom all correspondence should be addressed.

Received 29 May 2012; accepted in revised form 27 March 2013.

systems, with the demonstration that, under certain circumstances, an acceptable animal feed grade product may be produced that meets toxicological assessment criteria (Maart, 1993). Sporadically harvested biomass from a tannery WSP was also used in the development of a novel artificial feed ration in algae-based diets for the cultivation of the South African abalone *Haliotus midae* (Britz, 1996).

The input cost of production medium formulation was identified, early on, as a critical factor determining economic viability of the algal biotechnology enterprise (Oswald, 1995). This stricture contributes in part, at least, to the relatively low number of microalgal species production systems that have emerged as commercially viable mass culture operations, notwithstanding a period of intensive research over several decades. Media cost remains an important driver in the currently renewed focus on the feasibility and profitability potential of algal biomass in biofuels production (Chisti, 2007; Harun et al., 2010). The particular sensitivity of this factor in production profitability analysis has refocused interest in the use of wastes as possible sources of nutrients and, where possible, the linkage of waste treatment and algal production to achieve reductions in both operational and capital costs (Christensen and Sims, 2011). Use of waste nutrients may also mitigate the problem of negative energy yields in biofuels production.

^{+27 82 801-1353;} e-mail: p.rose@ru.ac.za

This report describes factors which regulate *Arthrospira* growth in tannery effluent and also attempts to explain the growth distribution patterns observed and the dynamics of microalgal blooms in the WSP system. Where successful, this might inform process development applications and the engineering of full-scale biomass production operations and/or odour control functions using the tannery wastewater substrate as a growth medium. Understanding factors regulating *Arthrospira* growth in these systems could also benefit the management and overall performance of the tannery WSP as an effective waste treatment operation.

EXPERIMENTAL

Characteristics of the 15 pond zero-discharge evaporative tannery WSP cascade used as the basis of this study have been described in Part 1 (Dunn and Rose, 2013). Growth studies were performed in 500 m ℓ glass flasks using either Zarrouk's inorganic medium (Vonshak, 1997) or tannery effluent diluted in distilled water.

Analytical procedures followed APHA Standard Methods (APHA, 2005). Salinity was measured using an Atago salinity refractometer. Biomass production was measured gravimetrically and chlorophyll *a* was measured following the method of Lichtenthaler (1987). Measurements of photosynthetic productivity used the [¹⁴C]-sodium bicarbonate CO₂ fixation method modified by Oren (1992) and sample measurement was undertaken in a Beckman LS3150T scintillation counter.

Radio-labelled organic nutrition studies were conducted by addition of [14C]glycine (3.81 GBq·mmol1) and D[14C]glucose (10.9 GBq·mmol¹) (Amersham), to suspensions of washed Arthrospira cells in Zarrouk's inorganic medium (Vonshak, 1997) in 250 ml glass flasks, and containing a concentration range of either unlabelled glycine or glucose (Merck). One set of control flasks contained no added glycine or glucose. Flasks were incubated at 25°C in a constant environment room. One set of cultures for each treatment was exposed to continuous illumination at 160 µmol·m²·s¹, while the other set was incubated in the dark. At time intervals of 5 min, 3 h and 6 h, 1 ml of culture medium was removed, filter washed (x3) with sterile defined medium and the cells transferred to aqueous scintillant (Packard). Culture supernatant was likewise transferred in 1 ml aliquots to aqueous scintillant. An insert tube containing ethanolamine (Merck) was placed in the flasks to trap generated CO₂, the contents of which were also transferred to aqueous scintillant. All samples were counted

in a Beckman LS3150T scintillation counter and values adjusted to disintegrations per minute (dpm). Results reflect a mean of triplicate flasks and triplicate radio-labelled measurements from each flask. Total colony forming units (cfu) on nutrient agar (Difco) were determined for each flask at the commencement of each experiment to eliminate the possibility of bacterial mineralisation of the carbon source and, hence, the release of labelled CO₂ unrelated to *Arthrospira* metabolism.

Nutritional constituent analyses were undertaken by the Animal and Poultry Science Laboratory, University of KwaZulu-Natal. The heavy metal feed standard used here followed that set out in the German Ministry of Agriculture Law Collection No 117 (German Ministry of Agriculture, 1987) and subsequently

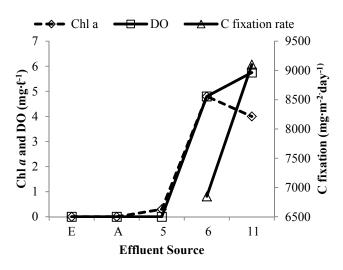


Figure 1

Distribution of microalgal biomass across the waste stabilisation pond cascade as indicated by chlorophyll a and dissolved oxygen levels, and carbon fixation rates, and comparing untreated effluent (E) and ponded effluent (Ponds A, 5, 6, 11).

consolidated in the European Union. Regulation (EC) No 882/2004 of the European Parliament and of the Council of 7 May 2002 on undesirable substances in animal feeds.

RESULTS AND DISCUSSION

Microalgal growth in the WSP (Fig. 1) was restricted to the latter ponds in the cascade (Ponds C–11) and was composed largely of near mono-species blooms of *Arthrospira* sp., provisionally identified as *A. platensis. Dunaliella* spp. occurred in small numbers with *D. viridis*, *D. parva* and later *D. salina* appearing in correlation with rising salinity values across the system (Table 1). *Rhodobacterium* spp. provided the dominant component of the bacterial population and, in the absence of microalgal growth, gave a strong purple colour to those ponds. Biomass production in the system occurred against the background of a dynamic wastewater treatment environment which was characterised by sharply rising salinity, alkalinity and pH gradients, and with the removal of around 70% soluble chemical oxygen demand (sCOD) in both the anaerobic and facultative compartments (see Table 1, Part 1).

Identification of factors regulating the appearance of *Arthrospira* blooms in the WSP are important in understanding

TABLE 1						
Analysis of effluent feed and ponded effluent at various points across the						
zero-discharge aste stabilisation ponding system						
(mg·ℓ⁻¹)	Effluent	Pond A	Pond 5	Pond 6	Pond 11	
Total alkalinity as CaCO ₃	525	_	1 246	1 615	2 585	
Dissolved Oxygen	< 0.005	< 0.005	< 0.005	3.98	4.71	
Chemical Oxygen	3 173	1 722	522	450	1 677	
Demand						
Sulphide as Na ₂ S	1 192	500	28	<1	6	
Sulphate as SO ₄	364	<1	715	1 365	943	
Ammonia as NH ₃	925	764	119	14	30	
Phosphate as PO ₄	15	7	7	7	12	
рН	7.40	8.30	8.60	9.20	9.50	
Total dissolved inorganic	8	12	18	19	58	
solids (g·ℓ ⁻¹)						

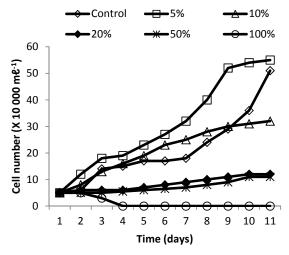
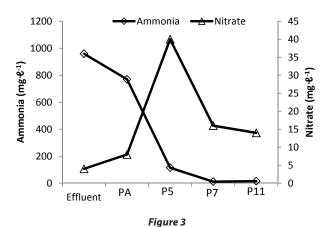


Figure 2

Growth of Arthrospira in a dilution range of untreated tannery effluent and in Zarrouk's defined mineral medium (control), measured by cell count.



Reduction in ammonia levels across the tannery pond with a rise in nitrate indicating active nitrification and comparing effluent with Ponds A, 5, 7 and 11.

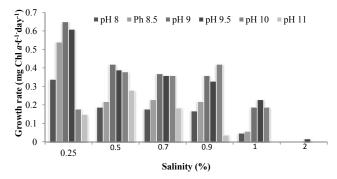


Figure 4

Growth performance of Arthrospira in a 5% dilution of untreated tannery effluent comparing the effects of increasing pH and salinity concentration.

the possible use of tannery effluent as growth media for industrial-scale biomass production. Growth regulation in the effluent medium was shown to be concentration-related in a series of shaker flask studies (Fig. 2). While undiluted effluent did not support growth, as may be anticipated from pond observations, dilutions of effluent from 50% showed increasing production potential. Interestingly, growth at the 5% and 10%

TABLE 2 Composition of untreated tannery wastewater, waste stabilisation pond effluents and Zarrouk's defined inorganic growth medium					
(mg·ℓ⁻¹)	Defined Medium	Effluent	Pond 5	Pond 7	Pond 11
Calcium	13.3	226	-	-	-
Carbon	2 800	957	1 246	1 615	2 585
Chloride	527	4048	7 157	11 651	24 184
Iron	0.4	10.7	6.2	0.65	6.14
				4.04	

191 190 Magnesium 7.0 260 171 500 125 63 54 Nitrogen 717 Phosphorus 62 19 28 23 24 Potassium 125 127 118 276 259 3 800 3 0 9 0 2 890 6 7 9 0 8 6 9 0 Sodium 209 Sulphur 195 151 167 316

effluent dilutions showed higher yields than in the Zarrouk's defined medium control alone, thus indicating the possibility of an organic mixotrophic, as well as an inorganic autotrophic, nutritional component to *Arthrospira* growth in this medium (Chen and Yang, 1997; Vonshak et al., 2000).

Inorganic nutrition

The inorganic constituents of the undiluted effluent and of the WSP water are compared to defined Zarrouk's medium in Table 2. This shows that while carbon (as CaCO₂) may have been limiting in the untreated effluent, concentrations rose through the ponding system and correlated with increasing photosynthetic activity. While nitrogen was clearly not limiting in the undiluted effluent, its reduction in the latter ponds appeared to be related to nitrification and to ammonia stripping as pH rose across the system (Fig. 3). Phosphorus appeared to be limiting and may require supplementation, but reversible calcium binding may account for a rise in soluble phosphate seen in the latter ponds (Table 2). Sodium levels, from salt used in hide preservation, are high in these wastewaters, and Richmond (1986) has noted that Arthrospira growth may not be inhibited as long as the potassium:sodium ratio remains below 5, which obtained here. Neither calcium nor magnesium exceeded toxic levels reported by Mitchell and Richmond (1988).

The above assumptions were tested in a grid matrix shaker flask study series in which the 5% effluent dilution was adjusted over a range for salinity, pH, ammonia and bicarbonate status (Figs. 4–6). The salinity/pH matrix (Fig. 4) showed that while growth is optimal at lower salinities, and pH values between 9 and 9.5 that obtain in the untreated effluent, growth is still possible at salinities around 1% and at pH 11, which occurred in the latter ponds.

While a 5-fold stimulation of *Arthrospira* growth by bicarbonate addition (Fig. 5) confirms carbon limitation in the effluent medium, the addition of phosphate made little difference until growth was stimulated by the higher levels of bicarbonate added. Thereafter, phosphate addition up to 86 mg· ℓ^{-1} gave best growth response at a maximum bicarbonate addition of 12 g· ℓ^{-1} . Levels of phosphate addition higher than that appear to be inhibitory.

Figure 6 indicates that ammonia is used directly as a nitrogen source by *Arthrospira*, particularly when growth is stimulated by bicarbonate addition (Soletto et al., 2005). While the best response was observed with the addition of 20 mg· ℓ^{-1}

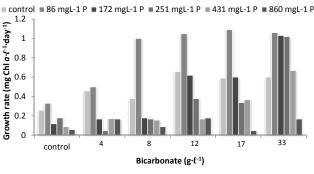


Figure 5

Growth performance of Arthrospira (mg·U⁻¹ Chl a) in a 5% dilution of untreated tannery effluent comparing increasing concentrations of bicarbonate and phosphate and with 5% untreated tannery effluent as the control.

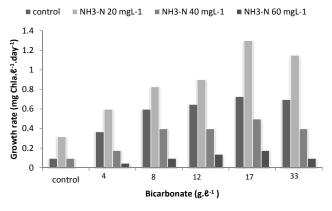


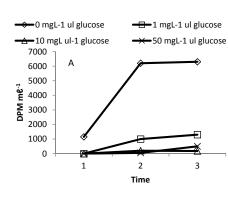
Figure 6

Growth performance of Arthrospira (mg/l Chl a) in a 5% dilution of untreated tannery effluent comparing increasing concentrations of bicarbonate and ammonia and with 5% untreated tannery effluent as the control. No growth occurred in the 80 mg·l⁻¹ and 100 mg·l⁻¹ ammonia concentration series.

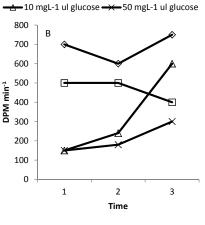
ammonia at the 12 g· ℓ^{-1} bicarbonate addition, ammonia toxicity increased and was found to completely inhibit growth above 60 mg· ℓ^{-1} . This value is somewhat lower than the 100 mg· ℓ^{-1} maximum previously reported by Abeliovitch (1983). The shift of ammonia to the ionised form, that may be anticipated as alkalinity rises across the system, is observed in the flask study to some extent but, together with ammonia stripping in the open ponds, may also account for the reduction in growth inhibition seen in the latter ponds.

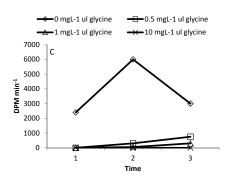
Organic nutrition

A possible role for organic nutrition in this system was investigated in radio-labelled nutrient uptake shaker flask studies (Fig. 7). Washed inocula of the WSP *Arthrospira* isolate were incubated in Zarrouk's medium, in both the presence and absence of light, together with [⁴C]-glucose and [¹⁴C]-glycine. This was done to simulate possible nutritional uptake by *Arthrospira* from carbohydrate and amino acid sources derived from the hide substrate. Substantial binding of the radio-labelled glucose and glycine in the light was reduced with the addition of increasing concentrations of the unlabelled substrate and suggested a competitive quenching effect. While label uptake was lower in the dark, similar trends were observed, and the presence of the label in ethanolamine insert tubes in the flasks indicated that these substrates had been



O mgL-1 ul glucose → 1 mgL-1 ul glucose





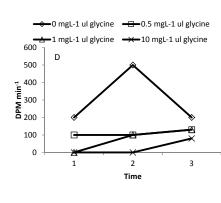


Figure 7A

Uptake of . D-[¹⁴C]-qlucose (degradations/ minute) by Arthrospira incubated in the light in defined medium, without the addition of unlabelled glucose and also with the addition of increasing concentrations of unlabelled glucose at Time 1 = 5 min, Time 2 = 3 h and Time 3= 6 h.

Figure 7B

Uptake of D-[¹⁴C]-glucose (degradations/ minute) by Arthrospira incubated in the dark in defined medium, without the addition of unlabelled glucose and also with the addition of increasing concentrations of unlabelled glucose at Time 1 = 5 min, Time 2 = 3 h and Time 3= 6 h.

Figure 7C

Uptake of [¹⁴C]-glycine (degradations/ minute) by Arthrospira incubated in the light in defined medium, without the addition of unlabelled alycine and also with the addition of increasing concentrations of unlabelled glycine at *Time 1 = 5 min, Time* 2 = 3 h and Time 3= 6 h.

Figure 7D

Uptake of [¹⁴C]-glycine (degradations/ minute) by Arthrospira incubated in the dark in defined medium, without the addition of unlabelled glycine and also with the addition of increasing concentrations of unlabelled glycine at Time 1 = 5 min, Time 2 = 3 h and Time 3= 6 h.

actively metabolised to CO_2 . These results suggest that mixotrophic organic nutrition plays some role in this system and may account for the enhanced growth rates observed in Fig. 2 in the 5% and 10% effluent dilutions (Lodi et al., 2005).

Biomass

Photosynthetic productivity during *Arthrospira* blooms in the WSP reached up to 9 000 mg·m⁻²·day⁻¹ carbon fixation (or about 33 t·ha⁻¹·yr⁻¹), which compares with the 8 000–12 000 mg·m⁻²·day⁻¹ reported for *Arthrospira* produced under controlled production conditions in sewage wastes (Fox, 1988) and an average yield of 26 t·ha⁻¹·yr⁻¹ for *Arthrospira* grown in sewage for poultry feed (Saxena, 1983).

Arthrospira biomass was harvested from the tannery WSP, sundried and the analysis of cell constituents is reported in Tables 3 and 4. While sun drying is associated with some protein and pigment loss in the dried biomass, the results are roughly comparable with heat-dried material (Vonshak, 1997), and indicate the broad nutritional potential of tannery effluent-grown *Arthrospira* biomass as a ration in animal feeds. Alternatively, its potential value for biofuels production can also be estimated from these results (Christensen and Sims, 2011).

Heavy metal contamination

Production of microalgal biomass in effluent-based growth media is vulnerable to toxicity effects, which is of particular importance where an animal feed-grade product may be targeted (Yi-Chao Lee and Chang, 2011). Heavy metal accumulation is a potential problem in wet-blue leather production and removal of metals from the *Arthrospira* growth medium was investigated by passing the effluent through an anaerobic compartment in the WSP prior to feeding to the HRP (Maart, 1993). Removal is reported in Table 5 with nickel being the only metal analysed showing levels slightly above the feed standard. Metal sulphide precipitation and adsorption are possible mechanisms accounting for the removal effect observed. Chromium in all samples analysed over a 3-year period was in the chromium III form. Chromium VI was not found in the system.

CONCLUSIONS

• Wastewaters generated in wet-blue tanning operations can support dense blooms of *Arthrospira*, making this a potentially attractive growth medium for biomass production

used in odour control in WSP systems, and as a valueadded product in its own right.

• Mixotrophic organic nutrition was observed to provide a growth stimulatory effect compared to defined mineral media and, if this is translated to mass culture production, commercially attractive yields may be attained in this system.

TABLE 3 Analysis of sundried <i>Arthrospira</i> biomass harvested from the tannery WSP			
Cell component	Composition		
Protein (%)	57		
Carbohydrate (%)	14.9		
Lipid (%)	7.6		
Phycobiliprotein (g·kg-1)	4.51		
Chl a (g·kg ⁻¹)	1.68		
Carotenoids (g·kg-1)	2.9		
Xanthophyll (g·kg ⁻¹)	1.68		
Ash (%)	17		

TABLE 4
Amino acid composition of sundried Arthrospira biomass
harvested from the tannery WSP and compared with results
reported by Richmond (1986) and Saxena et al. (1983)
(g amino acid∙ 16 g N ⁻¹)

(g amino acid· 16 g N ⁻)					
Amino acid	This study	Richmond	Saxena		
Alanine	3.5	5.82	9.76		
Aspartate	4.9	6.3	12.51		
Arginine	3.26	5.98	4.06		
Glutamate	8.83	8.94	10.44		
Glycine	2.43	3.46	7.78		
Histidine	0.69	1.08	1.87		
Isoleucine	2.61	4.13	3.91		
Leucine	4.25	5.8	8.3		
Lysine	2.38	4	3.94		
Methionine	0.95	2.17	1.52		
Phenylalanine	2.06	3.95	2.76		
Proline	2.01	2.97	5.35		
Serine	2.24	4	7.21		
Threonine	2.5	4.17	5.41		
Tyrosine	1.94	4.6	2.1		
Valine	3.12	6	6.86		
Total protein	57.1	71	50-55		

TABLE 5 Heavy metal concentrations in tannery effluent before and after treatment in the anaerobic compartment of a facultative pond unit located prior to the high rate pond, and also in <i>Arthrospira</i> biomass grown before and after the anaerobic treatment step. Standard deviation in brackets. (* German Ministry of Agriculture, 1987).						
	Untreated effluent (mg·ℓ⁻¹)	effluent (mg·ℓ·i) treatment treatment (mg·kg				
Chromium	4.68 (0.1)	0.25 (0.02)	25.8 (0.5)	<1	10-15	
Cadmium	0.08 (0.02)	0.02 (0.01)	5.96 (0.23)	<1	1.0	
Cobalt	0.35 (0.03)	0.18 (0.01)	22.4 (0.6)	3.3 (0.2)	4-6	
Iron	39.9 (2.1)	0.41 (0.03)	2 012 (12.2)	795 (13.4)	1 250-2 500	
Lead	0.76 (0.03)	0.11 (0.01)	219 (2.3)	2.3 (0.2)	10	
Nickel	0.41 (0.01)	0.21 (0.01)	49.2 (1.5)	17.5 (0.8)	10-15	
Zinc	1.51 (0.1)	<0.1	218.5 (2.8)	22.5 (1.1)	250-500	

- Arthrospira growth in the tannery wastewater was shown to operate under direct ammonia control; this was concentration dependent and could be relieved by at least three routes, including direct uptake by Arthrospira as a nitrogen source, nitrification/denitrification and ammonia stripping. Optimum growth was achieved at ammonia and bicarbonate concentrations of around 20 mg·ℓ⁻¹ and 12–17 g·ℓ⁻¹ respectively and inhibition of growth at ammonia levels above 60 mg·ℓ⁻¹.
- Follow-up studies involved the construction of a 2 500 m² HRP unit alongside the tannery WSP. Loading rates to the HRP were based on the demonstration of ammonia toxicity levels in the current study and required the determination of a maximum effluent loading rate that operates as a function of the optimised ammonia removal rate. A biomass productivity of 12.87 g·m⁻²·day⁻¹ (dry mass) with an average yield of around 46.8 t-ha⁻¹·yr⁻¹ was measured for the optimised HRP system. The details of this scale-up study are reported elsewhere (Rose and Dunn, 2013).
- Heavy metal contamination may be mitigated by pre-treatment of the tannery effluent growth medium in a sulphidegenerating anaerobic compartment of the WSP.
- While the studies detailed in this investigation relate to a particular site, the broad trends in *Arthrospira* growth were observed in a number of comparable tannery ponding systems operating elsewhere. It seems that these observations could be reasonably generalised to the WSP treatment of wet-blue tannery wastewaters at those, and possibly other, sites.
- Follow-up process development studies and scale-up application of *Arthrospira* production in tannery wastewaters has been undertaken and is reported elsewhere (Rose and Dunn, 2013).

ACKNOWLEDGEMENTS

The authors acknowledge the support of Messrs. RE Newson and R Smith formerly of Mossop-Western Leathers Co. Pty. Ltd., Rhodes University, and the Water Research Commission for support grants and permission to use data from WRC Report No. TT 188/02 (Rose et al., 2002).

REFERENCES

- ABELIOVITCH A (1983) The effects of unbalanced ammonia and BOD concentrations on oxidation ponds. *Water Res.* **17** (3) 299–301.
- APHA (2005) Standard Methods for the Examination of Water and Wastewater (21st edn.). APHA, Washington.
- BRITZ PJ (1996) An investigation into the sustainability of selected protein sources for inclusion in artificial diets for the South African abalone *Haliotus midae*. Aquaculture **140** 63–73.
- CHEN F and ZHANG Y (1997) High cell density mixotrophic culture of *Spirulina platensis* on glucose for phycocyanin production using a fed-batch system. *Enzyme Microb. Tech.* **20** 221–224.
- CHISTI Y (2007) Biodiesel from microalgae. *Biotechnol. Adv.* **25** 294–306.
- CHRISTENSEN L and SIMS R (2011) Production and harvesting of microalgae for wastewater treatment, biofuels, and bioproducts. *Biotechnol. Adv.* **29** (6) 686–702.
- DUNN KM and ROSE PD (2013) Arthrospira (Spirulina) in tannery wastewaters. Part 1: The microbial ecology of tannery waste

stabilization ponds and the management of noxious odour emissions using microalgal capping. *Water SA* **39** (2) 271-278.

- EUROPEAN UNION (2004) Regulation (EC) No 882/2004 of the European Parliament and of the Council of 7 May 2002 on undesirable substances in animal feed.
- FOX R (1988) Nutrient preparation and low cost basin construction for village production of *Spirulina*. In: Stadler T, Mollion J, Verdus MC, Karamanous Y, Morvan H and Christiaen D (eds.) *Algal Biotechnology*. Elsevier, Amsterdam.
- GERMAN MINISTRY OF AGRICULTURE (1987) German Ministry of Agriculture Law Collection No 117, 1987.
- HARUN M, SINGH M, FORDE GM and DANQUAH MK (2010) Bioprocess engineering of microalgae to produce a variety of consumer products. *Renew. Sust. Energ. Rev.* **14** 1037–1047.
- LICHTENTHALER HK (1987) Chlorophylls and carotenoids: Pigments of photosynthetic biomembranes. *Methods Enzymol.* **148** 350–371.
- LODI A, BINAGHI L, DE FAVERI D, CARVALHO JCM and CONVERTI A (2005) Fed-batch mixotrophic cultivation of *Arthrospira (Spirulina) platensis* (Cyanophycea) with carbon source pulse feeding. *Anal. Microbiol.* **55** (3) 181–185.
- MAART BA (1993) The biotechnology of effluent grown *Spirulina* and applications in aquaculture nutrition. MSc thesis, Rhodes University, Grahamstown, South Africa.
- MITCHELL SA and RICHMOND A (1988) Optimisation of a growth medium for *Spirulina* based on cattle waste. *Biol. Waste* **25** 41–50.
- OREN A (1992) Bacterial activities in the Dead Sea, 1980–1991: survival at the upper limits of salinity. *Int. J. Salt Lake Res.* 1 7–20.
- OSWALD WJ (1995) Ponds in the twenty-first century. *Water Sci. Technol.* **31** (12) 1–8.
- ROSE PD, MAART BA, DUNN KM, ROWSWELL RA and BRITS P (1996) High rate algal oxidation ponding for the treatment of tannery effluents. *Water Sci. Technol.* 33 219–227.
- ROSE PD, DUNN KM, MAART BA and SHIPIN O (2002) Integrated Algal Ponding Systems and the Treatment of Saline Wastewaters. Part 1 – Meso-saline Wastewaters: The *Spirulina* Model. WRC Report No. TT 188/02. Water Research Commission, Pretoria.
- ROSE PD and DUNN KM (2013) A high rate ponding unit operation linking treatment of tannery effluent and *Arthrospira (Spirulina)* biomass production. 1: Process development. *Biomass Bioenerg.* 51 183–188.
- ROWSWELL RA, COOPER DA and SHUTTLEWORTH SG (1984) Evaporation ponds: A solution for tannery effluent disposal. *J Soc. Leather. Technol. Chem.* **69** 123–129.
- RICHMOND A (1986) Outdoor mass cultures of microalgae. In: Richmond A (ed.) *CRC Press Handbook of Microalgal Mass Culture*. CRC Press, Boca Raton.
- SAXENA PN, AHMAD MR, SHYAM R and AMLA DV (1983) Cultivation of *Spirulina* in sewage for poultry feed. *Experientia* **39** 1077–1083.
- SHUTTLEWORTH SG (1978) The evaluation of tannery effluent treatment – guidelines for further investigations. J. Soc. Leather Technol. Chem. 62 87.
- SOLETTO D, BINAGH L, LODI A, CARVALHO JCM and CON-VERTI A (2005) Batch and fed-batch cultivations of *Spirulina platensis* using ammonium sulphate and urea as nitrogen sources. *Aquaculture* **243** (1–4) 217–224.
- VONSHAK A (1997) (ed.) Spirulina platensis (Arthrospira): Physiology, Cell Biology and Biotechnology. Taylor and Francis, London.
- VONSHAK A, CHEUNG SM and CHEN F (2000) Mixotrophic growth modifies the response of Spirulina (Arthrospira) platensis (Cyanobacteria) cells to light. J. Phycol. 36 (4) 675–679.
- YI-CHAO LEE Y-C and CHANG S-P (2011) The biosorption of heavy metals from aqueous solution by Spirogyra and Cladophora filamentous macroalgae. *Bioresour. Technol.* **102** 5297–5304.